A nonasymptotic law of iterated logarithm for general *M*-estimators

Victor-Emmanuel Brunel, Arnak Dalalyan, Nicolas Schreuder CREST, ENSAE Palaiseau, FRANCE nicolas.schreuder@ensae.fr

Abstract

M-estimators are ubiquitous in machine learning and statistical learning theory. They are used both for defining prediction strategies and for evaluating their precision. In this paper, we propose the first non-asymptotic "any-time" deviation bounds for general M-estimators, where "any-time" means that the bound holds with a prescribed probability for every sample size. These bounds are non-asymptotic versions of the law of iterated logarithm. They are established under general assumptions such as Lipschitz continuity of the loss function and (local) curvature of the population risk. These conditions are satisfied for most examples used in machine learning, including those ensuring robustness to outliers and to heavy tailed distributions. As an example of application, we consider the problem of best arm identification in a parametric stochastic multi-arm bandit setting. We show that the established bound can be converted into a new algorithm, with provably optimal theoretical guarantees. Numerical experiments illustrating the validity of the algorithm are reported.

1 Introduction

Perhaps the most fundamental theorems in statistics are the law of large numbers (LLN) and the central limit theorem (CLT). Morally, they state that a sample average converges almost surely or in probability to the population average, and if one zooms in by multiplying by a square root factor, a much weaker form of stochastic convergence still holds, namely, convergence in distribution towards a Gaussian law. A fine intermediate result shows what happens in between the two scales: the law of iterated logarithm (LIL). By zooming in slightly less than in the CLT, *i.e.*, by rescaling the sample average with a slightly smaller factor than in the CLT, it is possible to gain a guarantee for infinitely many sample sizes, almost surely. In practice, however, the LIL has limited applicability, since it does not specify for which sample sizes the guarantee holds. The goals of the present work are (a) to lift this limitation, by proving a LIL valid for every sample size, and (b) to extend the LIL (known to be true for sample averages) to general *M*-estimators.

The precise statement of the LIL, discovered by Khintchine (1924); Kolmogoroff (1929) almost a century ago, is as follows: For a sequence of iid random variables $\{Y_i\}_{i \in \mathbb{N}}$ with mean θ and variance $\sigma^2 < \infty$, the sample averages $\bar{Y}_n = (Y_1 + \ldots + Y_n)/n$ satisfy the relations

$$\liminf_{n \to \infty} \frac{\sqrt{n} (Y_n - \theta)}{\sigma \sqrt{2 \ln \ln n}} = -1 \quad \text{and} \quad \limsup_{n \to \infty} \frac{\sqrt{n} (Y_n - \theta)}{\sigma \sqrt{2 \ln \ln n}} = 1, \quad \text{almost surely.}$$

This provides a guarantee on the deviations of the sample average as an estimator of the mean θ , since it yields that with probability one, there is a $n_0 \in \mathbb{N}$ such that $|\bar{Y}_n - \theta| \leq \sigma (2 \ln \ln n/n)^{1/2}$ for every $n \geq n_0$. As compared to the deviation guarantees provided by the central limit theorem, the one of the last sentence has the advantage of being valid for any sample size large enough. This

Preprint. Under review.

advantage is gained at the expense of a factor $(\ln \ln n)^{1/2}$. Akin for the classic version of the CLT, the applicability of the LIL is limited by the fact that it is hard to get any workable expression of n_0 .

In the case of the CLT and its use in statistical learning, the drawback related to n_0 was lifted by exploiting concentration inequalities, such as the Hoeffding or the Bernstein inequalities, that can be seen as non-asymptotic versions of the CLT. For bounded random variables, the aforementioned concentration inequalities imply that for a prescribed tolerance level $\delta \in (0, 1)$, for every $n \in \mathbb{N}$, the event¹ $\mathcal{A}_n = \{|\bar{Y}_n - \theta| \leq C(\ln(1/\delta)/n)^{1/2}\}$ holds with probability at least $1 - \delta$. Such a deviation bound is satisfactory in a batch setting, when all the data are available in advance. In contrast, when data points are observed sequentially, as in on-line learning, or when the number of acquired data points depends on the actual values of the data points, the event of interest is $\bar{\mathcal{A}}_N = \mathcal{A}_1 \cap \ldots \cap \mathcal{A}_N$ or even a version of it in which N can be replaced by ∞ . One can use the union bound to ensure that $\bar{\mathcal{A}}_N$ has a probability at least $1 - N\delta$ but this is too crude. Furthermore, replacing in \mathcal{A}_n the confidence δ by δ/n^2 , we get coverage $1 - \frac{\pi^2}{6}\delta$, valid for any sample size n for an interval of length $O((\ln n/n)^{1/2})$. This result, obtained by a straightforward application of the union bound, is sub-optimal. A remedy to such a sub-optimality—in the form of a nonasymptotic version of the LIL—was proposed by Jamieson et al. (2014) and further used by Kaufmann et al. (2016); Kaufmann and Koolen (2018); Howard et al. (2018). In addition, its relevance for online learning was demonstrated by deriving guarantees for the best arm selection in a multi-armed bandit setting. Note that these recent results apply exclusively to the sample mean; there is no equivalent of these bounds for other types of estimators.

In this work, we establish a non-asymptotic LIL in a general setting encompassing many estimators, far beyond the sample average. More precisely, we focus on the class of (penalized) M-estimators comprising the sample average but also the sample median, the quantiles, the least-squares estimator, etc. Of particular interest to us are estimators that are robust to outliers and/or to heavy tailed distributions. This is the case of the median, the quantiles, the Huber estimator, etc. (Huber et al., 1964; Huber and Ronchetti, 2009). It is well known that under mild assumptions, M-estimators are both consistent and asymptotically normal, *i.e.*, a suitably adapted version of the LLN and the CLT applies to them (van der Vaart, 1998; Portnoy, 1984; Collins, 1977). Moreover, some versions of the LIL were also shown for M-estimators (Arcones, 1994; He and Wang, 1995), with little impact in statistics and machine learning, because of the same limitations as those explained above for the standard LIL. Our contributions complement these studies by providing a general non-asymptotic LIL for M-estimators.

We apply the developed methodology to the problem of multi-armed bandits when the rewards are heavy tailed or contaminated by outliers. In such a context, Altschuler et al. (2018) tackled the problem of best median arm identification; this corresponds to replacing the average regret by the median regret. The relevance of this approach relies on the fact that even a small number of contaminated samples obtained from each arm may make the corresponding means arbitrarily large. The method proposed in Altschuler et al. (2018) is a suitable adaptation of the well-known upper confidence band (UCB) algorithm. In that setup, would it be possible to improve the upper bounds on the sample complexity of their algorithm—similarly to Jamieson et al. (2014)—by using some version of the uniform LIL for empirical medians or, more generally, for robust estimators? Our main results yield a positive answer to this question.

The rest of the paper is organized as follows. The next section contains the statement of the LIL in a univariate setting and provides some examples satisfying the required conditions. A multivariate version of the LIL for penalized M-estimators is presented in Section 3. An application to on-line learning is carried out in Section 4, while a summary of the main contributions and some future directions of research are outlined in Section 5. Detailed proofs are deferred to the supplementary material.

2 Uniform law of iterated logarithm for *M*-estimators

In this section, we focus on the case of univariate M-estimators, which are a natural extension of the empirical mean, especially in robust setups (see Huber et al. (1964); Maronna (1976) as well as the recent work by Loh (2017) and the references therein). We consider a sequence Y, Y_1, Y_2, Y_3, \ldots

¹Here C is a universal constant.

of i.i.d. random variables in some arbitrary space \mathcal{Y} with probability distribution \mathbb{P}_Y and we let $\phi : \mathcal{Y} \times \Theta \to \mathbb{R}$ be a given loss function, where Θ is an open interval in \mathbb{R} . We make the two following assumptions on the loss ϕ .

Assumption 2.1. For all $\theta \in \Theta$, the random variable $\phi(Y, \theta)$ has a finite expectation.

Assumption 2.2. The function $\phi(Y, \cdot)$ is convex \mathbb{P}_Y -almost surely and $\phi(Y, \theta) \to \infty$ as θ approaches the boundary of Θ , \mathbb{P}_Y -almost surely (we say that the $\phi(Y, \cdot)$ is convex and coercive).

We define the population risk $\Phi(\theta) = \mathbb{E}[\phi(Y, \theta)]$ and, for all integers $n \ge 1$, the empirical risk $\widehat{\Phi}_n(\theta) = \frac{1}{n} \sum_{i=1}^n \phi(Y_i, \theta)$. We denote by θ^* a minimizer of Φ on Θ , and by $\widehat{\theta}_n$ a minimizer of $\widehat{\Phi}_n$ on Θ , for all $n \ge 1$. Assumption 2.2 requires from the loss ϕ to approximately have a U-shape in order to guarantee that the quantities θ^* and $\widehat{\theta}_n$ are well defined. We need two more assumptions to state our result.

Assumption 2.3. The minimizer θ^* of Φ is unique and there exist two positive constants r and α such that for all $\theta \in \Theta$ with $|\theta - \theta^*| \le r$, $\Phi(\theta) \ge \Phi(\theta^*) + (\alpha/2)(\theta - \theta^*)^2$.

Assumption 2.4. There exists a positive constant σ^2 such that the random variables $\phi(Y, \theta) - \phi(Y, \theta^*)$ are $\sigma^2(\theta - \theta^*)^2$ -sub-Gaussian² for all $\theta \in \Theta$.

Assumption 2.3 requires from Φ to have a positive curvature in a neighborhood of the oracle θ^* . It is weaker than the local strong convexity of Φ . Assumption 2.4 is a smoothness condition on $\phi(Y, \cdot)$. In particular, it is fulfilled if $\phi(Y, \cdot)$ is η -Lipschitz with a sub-Gaussian variable η . We stress that the function ϕ is not assumed differentiable and that Y is not necessarily sub-Gaussian. We are now ready to state our first theorem on the uniform concentration of M-estimators.

Theorem 1. Let Assumptions 2.1 to 2.4 hold. Then, for any $\delta \in (0, 1)$,

$$\mathbb{P}\left(\forall n \ge n_0, \quad |\widehat{\theta}_n - \theta^*| \le t_{n,\delta}^{\text{LIL}} := \frac{3.4\sigma}{\alpha} \sqrt{\frac{\ln \ln 2n + 0.72 \ln(10.4/\delta)}{n}}\right) \ge 1 - \delta, \qquad (1)$$

where $n_0 = n_0(\alpha, r, \delta)$ is the smallest integer $n \ge 1$ for which $t_{n,\delta}^{\text{LIL}} \le r$.

Remark 1. In the definition of Φ and $\widehat{\Phi}_n$, one can replace $\phi(Y, \theta)$ with $\phi(Y, \theta) - \phi(Y, \theta_0)$ for any arbitrary $\theta_0 \in \Theta$, without changing the values of θ^* and $\widehat{\theta}_n$. Then, Assumption 2.1 becomes less restrictive for Y in general, since it only requires $\phi(Y, \theta) - \phi(Y, \theta_0)$ to have a finite expectation. For instance, for median estimation, $\phi(Y, \theta) = |Y - \theta|$, yet the median should be defined even if Y does not have an expectation. Taking $\theta_0 = 0$ yields $\phi(Y, \theta) - \phi(Y, \theta_0) = |Y - \theta| - |Y|$, which is bounded, hence, always has an expectation.

We now give some natural examples for which all the assumptions presented above are satisfied.

Mean estimation Let $\mathcal{Y} = \Theta = \mathbb{R}$ and $\phi(x, \theta) = (x - \theta)^2$. Assume that Y is s^2 -sub-Gaussian. Then, it is easy to see that Assumptions 2.1 to 2.4 are all satisfied with $r = +\infty$, $\alpha = 2$ and $\sigma = 2s$. The standard deviation is doubled because of Assumption 2.4, it is the cost for the generality of our result. However it is not a problem since we want to focus on other M-estimators, the mean of sub-Gaussian variables being already well studied (see, e.g., Howard et al. (2018)).

Median and quantile estimation Let $\mathcal{Y} = \Theta = \mathbb{R}$ and $\phi(x, \theta) = |x-\theta| - |x|$. Assume that Y has a unique median θ^* and that its cumulative distribution function F satisfies $|F(\theta) - 1/2| \ge (\alpha/2)|\theta - \theta^*|$, for all $\theta \in [\theta^* - r, \theta^* + r]$, where r > 0 is a fixed number. Then, θ^* is the unique minimizer of Φ and for all $\theta \in [\theta^* - r, \theta^* + r]$,

$$\Phi(\theta) - \Phi(\theta^*) = 2 \int_{(\theta^*, \theta]} x \, \mathrm{d}F(x) - (\theta - \theta^*) + 2(\theta F(\theta) - \theta^* F(\theta^*))$$
$$= 2 \int_{(\theta^*, \theta]} F(x) \, \mathrm{d}x - (\theta - \theta^*) \ge \frac{\alpha}{2} (\theta - \theta^*)^2,$$

²See, e.g., (Koltchinskii, 2011, Section 3.1) for a definition of centered sub-Gaussian random variables and their properties. A non-zero mean random variable is sub-Gaussian if its centered version is sub-Gaussian.

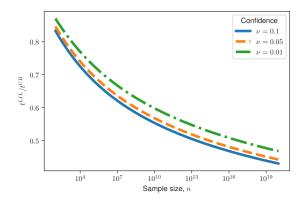


Figure 1: Ratio $t_{n,\delta'}^{\text{LIL}}/t_{n,\delta'}^{UB}$ for different sample sizes n and confidence levels ν .

yielding Assumption 2.3. Moreover, since $\phi(Y, \theta)$ is bounded almost surely and 1-Lipschitz, for all $\theta \in \mathbb{R}$, Assumptions 2.1 and 2.4 are automatically true (with $\sigma = 1$).

The same arguments hold true if $\phi(x,\theta) = \tau_{\alpha}(x-\theta) - \tau_{\alpha}(x)$, where $\tau_{\alpha}(x) = \alpha x$ if $x \ge 0$, $\tau_{\alpha}(x) = (\alpha - 1)x$ otherwise, for which θ^* is the α -quantile of Y, for $\alpha \in (0, 1)$.

Huber's *M*-estimators Let $\mathcal{Y} = \Theta = \mathbb{R}$ and let c > 0. Denote by $g_c(x) = x^2$ if $|x| \le c$, $g_c(x) = c(2|x| - c)$ if |x| > c and let $\phi(x, \theta) = g_c(x - \theta) - g_c(x)$. This function g_c being 2*c*-Lipschitz, Assumption 2.4 is satisfied with $\sigma = 2c$. Assume that *Y* has a positive density *f* on \mathbb{R} . Then, it is easy to check that Φ is twice differentiable, with $\Phi''(\theta) = 2(F(\theta + c) - F(\theta - c)) > 0$, for all $\theta \in \mathbb{R}$, where *F* is the cumulative distribution function of *Y*. Hence, θ^* is well-defined and unique, and if there exists m > 0 such that $f(x) \ge m$ for $x \in [\theta^* - 2c, \theta^* + 2c]$, then Assumption 2.3 is satisfied with r = 2c and $\alpha = 4cm$.

Comparison between union bound and LIL Let Y_1, \ldots, Y_n be i.i.d. random variables and let $\phi : \mathbb{R} \times \mathbb{R} \to \mathbb{R}$ be a loss such that assumptions of Theorem 1 are satisfied. Let $\hat{\theta}_n$ be the *M*-estimator associated with the samples Y_1, \ldots, Y_n and the loss ϕ . Lemma 1 in Section 6 gives the following tail bound : $\forall n \ge 1, \mathbb{P}(|\hat{\theta}_n - \theta^*| > \frac{2\sigma}{\alpha} \sqrt{2 \ln(2/\delta)/n}) \le \delta$. A naive union bound then gives

$$\mathbb{P}\left(|\widehat{\theta}_n - \theta^*| \le t_{n,\delta}^{\mathrm{UB}} \coloneqq \frac{2\sigma}{\alpha} \sqrt{\frac{2\ln(2n^{1+\varepsilon}/\delta)}{n}} \text{ for all } n \ge 1\right) \ge 1 - \sum_{n=1}^{\infty} \frac{\delta}{n^{1+\varepsilon}} \ge 1 - \zeta(1+\varepsilon)\delta.$$
(2)

Figure 1 shows the ratio of the LIL upper bound $t_{n,\delta}^{\text{LIL}}$ provided by Theorem 1 over the sub-Gaussian upper bound $t_{n,\delta'}^{\text{UB}}$ for different levels of global confidence. The parameters δ and δ' are chosen to guarantee that the right hand sides in both (1) and (2) are equal to the prescribed confidence level. For $t_{n,\delta'}^{\text{UB}}$, we chose $\varepsilon = 0.1$, the results for other values of ε being very similar. We observe that the LIL bound is always better than the one obtained by the union bound. In addition, the gap between the bounds widens as the sample size grows.

3 Uniform LIL for *M*-estimators of a multidimensional parameter

We consider here a standard setting in supervised learning, in which the goal is to predict a real valued label using a *d*-dimensional feature. More precisely, we are given *n* independent label-feature pairs $(\mathbf{X}_1, Y_1), \ldots, (\mathbf{X}_n, Y_n)$, with labels $Y_i \in \mathbb{R}$ and features $\mathbf{X}_i \in \mathbb{R}^d$, drawn from a common probability distribution *P*. Let $\phi : \mathbb{R} \times \mathbb{R} \to \mathbb{R}$ be a given loss function and $\rho_n : \mathbb{R}^d \to \mathbb{R}$ a given penalty. For a sample $(\mathbf{X}_1, Y_1), \ldots, (\mathbf{X}_n, Y_n)$, we define the penalized empirical and population risks

$$\widehat{\Phi}_n(\boldsymbol{\theta}) = \frac{1}{n} \sum_{i=1}^n \phi(Y_i, \boldsymbol{\theta}^\top \boldsymbol{X}_i) + \rho_n(\boldsymbol{\theta}) \quad \text{and} \quad \Phi_n(\boldsymbol{\theta}) = \mathbb{E} \big[\phi(Y_1, \boldsymbol{\theta}^\top \boldsymbol{X}_1) \big] + \rho_n(\boldsymbol{\theta}).$$

Note that the penalty ρ_n is allowed to depend on the sample size n. Since our results are non-asymptotic, this dependence will be reflected in the constants appearing in the law of iterated logarithm stated below. We also define the penalized M-estimator $\hat{\theta}_n$ and its population counterpart θ^* by

$$\widehat{\boldsymbol{\theta}}_n \in \arg\min_{\boldsymbol{\theta} \in \mathbb{R}^d} \widehat{\Phi}_n(\boldsymbol{\theta}) \quad \text{and} \quad \boldsymbol{\theta}^* \in \arg\min_{\boldsymbol{\theta} \in \mathbb{R}^d} \Phi_n(\boldsymbol{\theta}).$$
(3)

Typical examples where such a formalism is applicable are the maximum a posteriori approach and penalized empirical risk minimization. Our goal is to establish a tight non-asymptotic bound on the error of $\hat{\theta}_n$, that is, with high probability, valid for every $n \in \mathbb{N}$. To this end, we consider a unit vector $\boldsymbol{a} \in \mathbb{R}^d$ and we are interested in bounding the deviations of the random variable $\boldsymbol{a}^{\top}(\hat{\theta}_n - \boldsymbol{\theta}^*)$. One can think of \boldsymbol{a} as the feature vector of a new example, the label of which is unobserved. We aim at providing uniform non-asymptotic guarantees on the quality of the predicted label $\hat{y} = \boldsymbol{a}^{\top} \hat{\theta}_n$.

The main result of this section is valid under the assumptions listed below. We will present some common examples in which all these assumptions are satisfied.

Assumption 3.1. (Finite expectation) The random variables $\phi(Y_1, \theta^{\top} X_1)$ has a finite expectation, for every θ , with respect to the probability distribution P.

Assumption 3.2. (Convex and Lipschitz loss) *The function* $u \mapsto \phi(y, u)$ *is L-Lipschitz and convex for any* $y \in \mathbb{R}$.

Assumption 3.3. (Convex penalty) The penalty $\theta \mapsto \rho_n(\theta)$ is a convex function.

Remark 2. Assumptions 3.2 and 3.3 can be replaced by the assumption that the function $\widehat{\Phi}_n$ is convex almost surely.

Assumption 3.4. (Curvature of the population risk) There exists a positive non-increasing sequence (α_n) such that, for any $n \in \mathbb{N}^*$, for any $w \in \mathbb{R}^d$, $\Phi_n(\theta^* + w) - \Phi_n(\theta^*) \ge (\alpha_n/2) ||w||_2^2$.

Assumption 3.5. (Boundedness of features) *There exists a positive constant* B such that $||X_1||_2 \leq B$ almost surely.

We will use the notation $\kappa_n = L/\alpha_n$ and refer to this quantity as the condition number. Note that all the foregoing assumptions are common in statistical learning, see for instance (Sridharan et al., 2009; Rakhlin et al., 2012). They are helpful not only for proving statistical guarantees but also for designing efficient computational methods for approximating $\hat{\theta}_n$.

For instance, if $\rho_n(\theta) = \lambda_n \|\theta\|_2^2$ is the ridge penalty (Hoerl and Kennard, 2000) and ϕ is either the absolute deviation $(\phi_{abs}(y, y') = |y - y'|)$, see for instance (Wang et al., 2014)), the hinge $(\phi_{abs}(y, y') = (1 - yy')_+$ with $y \in [-1, 1]$) or the logistic $(\phi_{log}(y, y') = \ln(1 + e^{-yy'}))$ with $y \in [-1, 1]$) loss, the aforementioned assumptions are satisfied with L = 1 and $\alpha_n = \lambda_n$. One can also consider the usual squared loss $\phi(y, y') = (y - y')^2$ under the additional assumption that Y is bounded by a known constant B_y . In this condition, if the minimization problems in (3) are constrained to the ball of radius R, Assumptions 3.2 and 3.4 are satisfied with $\alpha_n = 1$ and $L = 2B_y + BR$. It should be noted that Assumption 3.4 is satisfied, for instance, when Φ_n is strongly convex. Importantly, as opposed to some other papers (Hsu and Sabato, 2016), we need this assumption for the population risk only.

Theorem 2. Let Assumptions 3.1 to 3.5 be satisfied for every $n \in \mathbb{N}$. Assume, in addition, that the sequence $\ln \ln n/n\alpha_n^2$ is decreasing. Then, for any vector $\mathbf{a} \in \mathbb{R}^d$ and any $\delta \in (0, 1)$,

$$\mathbb{P}\left(\forall n \ge 1, \quad \boldsymbol{a}^{\top}(\widehat{\boldsymbol{\theta}}_n - \boldsymbol{\theta}^*) \le \frac{10B\kappa_n}{\sqrt{3}} \|\boldsymbol{a}\|_2 \sqrt{\frac{1.2\ln\ln n + \ln(3/\delta) + 3}{n}}\right) \ge 1 - \delta.$$

Conditions under which Theorem 2 holds can be further relaxed. We have namely in mind the following three extensions. First, Assumption 3.5 can be replaced by sub-Gaussianity of X. Second, the curvature condition can be imposed on a neighborhood of θ^* only, by letting Φ_n grow linearly outside the neighborhood. Third, the Lipschitz assumption on ϕ can be replaced by the following one: for a constant β and a sub-Gaussian random variable η , the function $u \mapsto \phi(Y, u) - \beta u^2$ is η Lipschitz. This last extension will allow us to cover the case of squared loss without restriction to a bounded domain. All these extensions are fairly easy to implement, but they significantly increase

the complexity of the statement of the theorem. In this work, we opted for sacrificing the generality in order to get better readability of the result.

Another interesting avenue for future research is the extension of the presented results to highdimensional on-line setting, *i.e.*, when the dimension might be larger than the sample size, see (Negahban et al., 2012) for an in-depth discussion of the batch setting.

4 Application to Bandits

In this section, we apply the univariate uniform law of iterated logarithm that we proved in Section 2 to a problem of multi-armed bandits in the fixed confidence setting. The Best Arm Identification (BAI) problem in the fixed confidence setting usually consists in identifying, as fast as possible, which arm produces the highest expected outcome, see e.g. (Audibert et al., 2010; Gabillon et al., 2012; Kaufmann et al., 2016). A more probabilistic formulation of the problem is the following: we are able to collect data by sampling from K unknown distributions P_1, \ldots, P_K , the goal is to identify the distribution having the largest expectation. Naturally, the same problem can be formulated for finding the distribution with the largest median, or the largest quantile of a given order. In particular, such a formulation of the problem might be of interest in cases where the expectations of the outcomes of each arm may not be defined (rewards are heavy tailed) or are not meaningful (rewards are subject to some arbitrary contamination). Such a problem under consideration is to find the maximum point in a quantile regression problem (Chernozhukov, 2005). The theoretical results of previous sections allow us to adapt the LIL'UCB algorithm of Jamieson et al. (2014) to this general framework.

Robust BAI We consider a robust version of BAI, which we call Robust BAI (RBAI). Let $(P_{\theta})_{\theta \in \mathbb{R}}$ be a family of distributions on \mathbb{R} with a location parameter θ (i.e., P_{θ} is the distribution of $Y + \theta$, where $Y \sim P_0$). Suppose there are K arms, each arm $k \in [K]$ producing i.i.d. rewards $Y_{1,k}, Y_{2,k}, Y_{3,k}, \ldots \in \mathbb{R}$ with distribution P_{θ_k} , for some $\theta_k \in \mathbb{R}$. At each round $n = 1, 2, \ldots$, the player chooses an arm $I_n \in [K]$ and receives the corresponding reward $Y_{T_{I_n}(n-1),I_n}$, where $T_k(n-1) = \mathbb{1}(I_1 = k) + \ldots + \mathbb{1}(I_{n-1} = k)$ is the number of times the arm k was pulled during the rounds $1, \ldots, n-1$. We let $\phi : \mathbb{R} \times \mathbb{R} \to \mathbb{R}$ be of the form $\phi(y, \theta) = \tilde{\phi}(y - \theta)$ and we assume that 0 is the minimizer of $\mathbb{E}[\phi(Y - \theta)], \theta \in \mathbb{R}$, where $Y \sim P_0$. Therefore, for each arm $k \in [K]$, θ_k coincides with the population counterpart of the M-estimator defined in Section 2. In the rest of this section, we let Assumptions 2.1, 2.3 and 2.4 hold for P_0 , which implies that they automatically hold for each $P_{\theta}, \theta \in \mathbb{R}$. For every arm $k \in [K]$ and every sample size $n \ge 1$, we let $\hat{\theta}_{k,n}$ be a minimizer over $\theta \in \mathbb{R}$ of $\frac{1}{n} \sum_{i=1}^n \phi(Y_{i,k}, \theta)$. With this notation, after n rounds, we are able to compute the quantities $\hat{\theta}_{k,T_k(n)}$ for $k \in [K]$. These quantities, combined with the confidence bounds furnished by the LIL of Theorem 1, lead to Robust lil'UCB algorithm described in Algorithm 1^3.

```
input: Confidence \nu > 0, parameters \lambda, \gamma > 0, n_0 \in \mathbb{N}

initialization: Sample each arm n_0 times and set n \leftarrow Kn_0

Set \delta = ((\sqrt{11\nu + 9} - 3)/11)^2

for k in 1 : K do

| Set T_k(n) \leftarrow n_0

while \max_{k \in [K]} (T_k(n) - \lambda \sum_{\ell \neq k} T_\ell(n)) < 1 do

| Sample arm I_n \leftarrow \arg \max_{k \in [K]} \left[ \hat{\theta}_{k, T_k(n)} + \gamma \sqrt{\frac{\ln \ln 2T_k(n) + 0.72 \ln(10.4/\delta)}{T_k(n)}} \right]

for k in 1 : K do

| if I_n = k then

| T_k(n + 1) \leftarrow T_k(n) + 1

else

| T_k(n + 1) \leftarrow T_k(n)

n \leftarrow n + 1

output: \arg \max_{k \in [K]} T_k(n).

Algorithm 1: M-estimator lil'UCB.
```

 $^{{}^{3}\}lambda, \gamma$ and n_{0} should be seen as tuning parameters for which our theoretical results give some guidance.

To state the theoretical results, let $k^* = \operatorname{argmax}_{k \in [K]} \theta_k$ be the subscript corresponding to the best arm. We assume k^* to be unique, and for $k \neq k^*$, define the sub-optimality gaps $\Delta_k = \theta_{k^*} - \theta_k$. We also introduce the quantities

$$\mathbf{H}_1 = \sum_{k \neq k^*} \frac{1}{\Delta_k^2} \quad \text{and} \quad \mathbf{H}_2 = \sum_{k \neq k^*} \frac{\ln \ln(c/\Delta_k^2)}{\Delta_k^2}$$

where $c > e^2 \max_{k \in [K]} \Delta_k^2$ is a constant that appears in mathematical derivations.

Theorem 3. For any $\nu \in (0, 1)$ and $\beta \in (0, 2/(\sqrt{2} - 1))$, there exist positive constant λ , C_1 , C_2 such that with probability at least $1 - \nu$, Algorithm 1 used with parameters ν , λ , $\gamma = 3.4(1 + \beta)\sigma/\alpha$ and n_0 stops after at most $Kn_0 + C_1\mathbf{H}_1 + C_2\mathbf{H}_2$ steps and returns the best arm.

The proof of this theorem, building on the proof of (Jamieson et al., 2014, Theorem 2) is provided in the supplementary material. Note that the order of magnitude of the number of steps, $O(\mathbf{H}_1 + \mathbf{H}_2)$, is optimal, as demonstrated by the following result.

Theorem 4. Consider the RBAI framework with fixed confidence $\delta \in (0, 1/2)$ described above and assume K = 2. Let $\theta_1, \theta_2 \in \mathbb{R}$ with $\theta_1 \neq \theta_2$. Let $\tilde{\phi}$ be symmetric and the arm distributions be $\mathcal{N}(\theta_1, 1)$ and $\mathcal{N}(\theta_2, 1)$. Then, the gap between the two arms is given by $\Delta = |\theta_1 - \theta_2|$ and any algorithm that finds the best of the two arms with probability at least $1 - \delta$, for all values of $\Delta > 0$, must satisfy

$$\limsup_{\Delta \to 0} \frac{\mathbb{E}[T]}{\Delta^{-2} \ln \ln(\Delta^{-2})} \ge 2 - 4\delta.$$

To complete this section, we report the results of some basic numerical experiments.

Numerical experiments The values of θ_k 's in our experiments were chosen according to the " α -model" from (Jamieson et al., 2014) with $\alpha = 0.3$. It imposes an exponential decrease on the means, that is $\theta_k = 1 - (k/K)^{\alpha}$. Along with these means, we consider three reward generating processes : Gaussian rewards, where $Y_{i,k} \stackrel{\text{iid}}{\sim} \mathcal{N}(\theta_k, \sigma^2)$, Huber contaminated rewards, where $Y_{i,k} \stackrel{\text{iid}}{\sim} (1 - \varepsilon)\mathcal{N}(\theta_k, \sigma^2) + \varepsilon Cauchy(\theta_k)$ for $\varepsilon = 5\%$ and finally Student rewards, where $Y_{i,k} \stackrel{\text{iid}}{\sim} Student_2(\theta_k)$ (i.e. Student distribution with 2 degrees of freedom). Note that all of these processes are mean and median centered around the θ_k 's. To test the robustness of the compared algorithm, we tuned their parameters to fit the Gaussian reward scenario.

In this set-up, we compared the original lil'UCB algorithm from (Jamieson et al., 2014)—see also (Jamieson and Nowak, 2014) for a more comprehensive experimental evaluation—and our version described in Algorithm 1 where $\hat{\theta}_{k,n}$ is the empirical median of rewards from arm k up to time n (this corresponds to the M-estimator associated with the absolute loss). In order to lead a fair comparison we assigned the same values to parameters shared by both procedures and set the values as in (Jamieson et al., 2014) : $\beta = 1$, $\lambda = (1 + 2/\beta)^2$, $\sigma = 0.5$, $\varepsilon = 0.01$ and confidence $\nu = 0.1$. Note that, as underlined by the authors of the paper, the choice of λ does not fit the theoretical result from (Jamieson et al., 2014). This choice is justified by the fact that λ should theoretically be proportional to $(1 + 2/\beta)^2$ with a constant converging to 1 when the confidence approaches 0. For our algorithm we chose r = 0.5 which implies $\alpha = 0.97$, $n_0 = 423$. The confidence level of our procedure is set to $\delta = (\sqrt{11\nu+9}-3/11)^2$ to get a global confidence level of $1 - \nu$.

The results, obtained by 200 independent runs of each algorithm on both settings, over several number of arms values, are depicted in Figure 2 and Table 1. The confidence of each procedure was adapted to reach a global confidence at least 90%. Table 1 shows the proportion of times that each algorithm returned the correct best arm. We observe, that lil'UCB performed poorly on the non-Gaussian models. The performance of lil'UCB deteriorates as the number of arms grow in the Huber scenario while it does not seem to be affected by the number of arms in the Student scenario. In contrast, median lil'UCB performs well in all three scenarios.

Figure 2 displays the number of pulls for each algorithm when reaching its stopping criterion as a function of the number of arms K. The curves represent the average number of pulls over the 200 runs while the colored areas around the curves are delimited by the maximum and the minimum number of pulls over the 200 runs. We observe that the number of pulls of lil'UCB increases for non-Gaussian

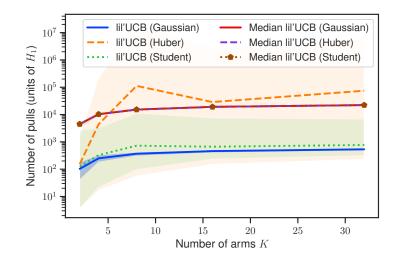


Figure 2: Total number of pulls in units of the complexity $H_1 \approx 3/2n$.

Scenario	Algorithm	K=2	K=4	K=8	K=16	K=32
Gaussian	lil'UCB Median lil'UCB	1.000 1.000	1.000 1.000	1.000 1.000	$\begin{array}{c} 1.000\\ 1.000\end{array}$	1.000 1.000
Huber	lil'UCB	0.915	0.820	0.750	0.745	0.645
	Median lil'UCB	1.000	1.000	1.000	1.000	1.000
Student	lil'UCB	0.915	0.975	0.915	0.965	0.950
	Median lil'UCB	1.000	1.000	1.000	1.000	1.000

Table 1: Proportion of correct best arm identification (over 200 runs per scenario/algorithm).

models and that the curves for median lil'UCB are almost identical for the three scenarios. The number of pulls for median lil'UCB is higher than the number of pulls for lil'UCB in the Gaussian and Student models. However, in the Huber model lil'UCB requires more pulls when the number of arms is higher. Note that the lil'UCB curve in the Gaussian model and the three median lil'UCB curves have the same shape hence the same dependence in the problem complexity H_1 .

These basic numerical experiments illustrate the lack of robustness of lil'UCB against heavy tail scenario and the effective robustness of median lil'UCB. However, this robustness comes with a higher number of pulls which is superfluous in sub-Gaussian scenario. Therefore median lil'UCB should be preferred to vanilla lil'UCB only if one suspects heavy-tailed rewards.

5 Conclusion and further work

We have proved nonasymptotic law of iterated logarithm for general M-estimators both in one dimensional and in multidimensional setting. These results can be seen as off-the-shelf deviation bounds that are uniform in the sample size and, therefore, suitable for on-line learning problems and problems in which the sample size may depend on the observations. There are several avenues for future work. For simplicity, in the multi-dimensional case, the population risk is assumed to be above an elliptic paraboloid on the whole space. First in our agenda is to replace this condition by a local curvature one. A second interesting line of future research is to prove the LIL for sequential estimators such as the on-line gradient descent. It would also be of interest to obtain "in-expectation" bounds of the same type as those established for the mean in (Shin et al., 2019). Regarding applications, the multi-dimensional LIL could be used to obtain theoretical guarantees in bandit problems with covariates.

References

- J. Altschuler, V.-E. Brunel, and A. Malek. Best Arm Identification for Contaminated Bandits. *arXiv e-prints*, art. arXiv:1802.09514, Feb. 2018.
- M. A. Arcones. Some strong limit theorems for m-estimators. *Stochastic Processes and Their Applications*, 53(2):241–268, 1994.
- J. Audibert, S. Bubeck, and R. Munos. Best arm identification in multi-armed bandits. In COLT 2010 The 23rd Conference on Learning Theory, Haifa, Israel, June 27-29, 2010, pages 41–53, 2010.
- S. Boucheron, G. Lugosi, and P. Massart. *Concentration inequalities: A nonasymptotic theory of independence*. Oxford university press, 2013.
- V. Chernozhukov. Extremal quantile regression. Ann. Statist., 33(2):806–839, 2005.
- J. R. Collins. Upper bounds on asymptotic variances of *M*-estimators of location. *Ann. Statist.*, 5(4): 646–657, 1977.
- R. H. Farrell. Asymptotic behavior of expected sample size in certain one sided tests. *The Annals of Mathematical Statistics*, pages 36–72, 1964.
- V. Gabillon, M. Ghavamzadeh, and A. Lazaric. Best arm identification: A unified approach to fixed budget and fixed confidence. In Advances in Neural Information Processing Systems 25: 26th Annual Conference on Neural Information Processing Systems 2012. Proceedings of a meeting held December 3-6, 2012, Lake Tahoe, Nevada, United States., pages 3221–3229, 2012.
- X. He and G. Wang. Law of the iterated logarithm and invariance principle for m-estimators. *Proceedings of the American Mathematical Society*, 123(2):563–573, 1995.
- A. E. Hoerl and R. W. Kennard. Ridge regression: Biased estimation for nonorthogonal problems. *Technometrics*, 42(1):80–86, 2000.
- S. R. Howard, A. Ramdas, J. McAuliffe, and J. Sekhon. Uniform, nonparametric, non-asymptotic confidence sequences. *arXiv preprint arXiv:1810.08240*, 2018.
- D. Hsu and S. Sabato. Loss minimization and parameter estimation with heavy tails. *Journal of Machine Learning Research*, 17(18):1–40, 2016.
- P. J. Huber and E. M. Ronchetti. *Robust statistics*. Wiley Series in Probability and Statistics. John Wiley & Sons, Inc., Hoboken, NJ, second edition, 2009.
- P. J. Huber et al. Robust estimation of a location parameter. *The annals of mathematical statistics*, 35 (1):73–101, 1964.
- K. Jamieson, M. Malloy, R. Nowak, and S. Bubeck. lil'ucb: An optimal exploration algorithm for multi-armed bandits. In *Conference on Learning Theory*, pages 423–439, 2014.
- K. G. Jamieson and R. D. Nowak. Best-arm identification algorithms for multi-armed bandits in the fixed confidence setting. In 48th Annual Conference on Information Sciences and Systems, CISS 2014, Princeton, NJ, USA, March 19-21, 2014, pages 1–6, 2014.
- E. Kaufmann and W. M. Koolen. Mixture martingales revisited with applications to sequential tests and confidence intervals. CoRR, abs/1811.11419, 2018.
- E. Kaufmann, O. Cappé, and A. Garivier. On the complexity of best-arm identification in multiarmed bandit models. *Journal of Machine Learning Research*, 17:1:1–1:42, 2016. URL http: //jmlr.org/papers/v17/kaufman16a.html.
- A. Khintchine. Über einen satz der wahrscheinlichkeitsrechnung. *Fundamenta Mathematicae*, 6(1): 9–20, 1924.
- A. Kolmogoroff. Über das gesetz des iterierten logarithmus. *Mathematische Annalen*, 101:126–135, 1929.

- V. Koltchinskii. Oracle inequalities in empirical risk minimization and sparse recovery problems, volume 2033 of Lecture Notes in Mathematics. Springer, Heidelberg, 2011. Lectures from the 38th Probability Summer School held in Saint-Flour, 2008.
- G. Lecué and P. Rigollet. Optimal learning with *Q*-aggregation. Ann. Statist., 42(1):211–224, 02 2014.
- P.-L. Loh. Statistical consistency and asymptotic normality for high-dimensional robust *M*-estimators. *Ann. Statist.*, 45(2):866–896, 04 2017.
- O.-A. Maillard. Sequential change-point detection: Laplace concentration of scan statistics and non-asymptotic delay bounds. In A. Garivier and S. Kale, editors, *Proceedings of the 30th International Conference on Algorithmic Learning Theory*, volume 98 of *Proceedings of Machine Learning Research*, pages 610–632, Chicago, Illinois, 22–24 Mar 2019. PMLR. URL http://proceedings.mlr.press/v98/maillard19a.html.
- R. A. Maronna. Robust m-estimators of multivariate location and scatter. *The Annals of Statistics*, 4 (1):51–67, 1976.
- S. N. Negahban, P. Ravikumar, M. J. Wainwright, and B. Yu. A unified framework for highdimensional analysis of *m*-estimators with decomposable regularizers. *Statist. Sci.*, 27(4):538–557, 11 2012.
- S. Portnoy. Asymptotic behavior of *M*-estimators of *p* regression parameters when p^2/n is large. I. Consistency. *Ann. Statist.*, 12(4):1298–1309, 1984.
- A. Rakhlin, O. Shamir, and K. Sridharan. Making gradient descent optimal for strongly convex stochastic optimization. In *ICML 2012, Edinburgh, Scotland, UK, June 26 July 1, 2012.* icml.cc / Omnipress, 2012.
- J. Shin, A. Ramdas, and A. Rinaldo. On the bias, risk and consistency of sample means in multi-armed bandits. *CoRR*, abs/1902.00746, 2019. URL http://arxiv.org/abs/1902.00746.
- K. Sridharan, S. Shalev-shwartz, and N. Srebro. Fast rates for regularized objectives. In Advances in Neural Information Processing Systems 21, pages 1545–1552. Curran Associates, Inc., 2009.
- A. W. van der Vaart. Asymptotic statistics, volume 3 of Cambridge Series in Statistical and Probabilistic Mathematics. Cambridge University Press, Cambridge, 1998.
- J. Wang, P. Wonka, and J. Ye. Scaling SVM and least absolute deviations via exact data reduction. In *ICML 2014, Beijing, China, 21-26 June 2014*, volume 32 of *JMLR Workshop and Conference Proceedings*, pages 523–531. JMLR.org, 2014.

6 Proofs

This section contains the proofs of the main theorems stated and discussed in the main body of the paper. Some technical lemmas used in the proofs of this section are postponed to Section 7.

6.1 Proof of Theorem 1

Let $\delta \in (0, 1)$. Define the sequence t(n) by setting

$$t(n) = \frac{3.4\sigma}{\alpha} \sqrt{\frac{\ln \ln 2n + 0.72 \ln(10.4/\delta)}{n}}$$
(4)

for any integer $n \ge 1$ and define $n_0 = n_0(\alpha, r, \delta)$ to be the smallest integer $n \ge 1$ for which $t(n) \le r$. We intentionally omit the dependence of t(n) in δ to lighten notations. We only detail the proof for the upper bound of the probability of the event

$$\mathcal{A} := \left\{ \exists n \ge n_0 \text{ such that } \widehat{\theta}_n - \theta^* > t(n) \right\},$$

the proof for upper bounding the probability of the event $\mathcal{A}' \coloneqq \{\exists n \ge n_0, \theta^* - \hat{\theta}_n > t(n)\}$ is very similar. Our proof can be decomposed into two steps : first, we show that we can reduce the problem of upper bounding the probability of the event \mathcal{A} to the problem of uniformly bounding a sum of sub-Gaussian random variables ; then we employ a tight uniform concentration inequality for the sum of sub-Gaussian random variables.

Lemma 1. Under Assumptions 2.2 to 2.4, for any integer $n \ge n_0$ and positive real $t \in (0, r]$, there exist n Ni.i.d. σ^2 -sub-Gaussian random variables $Z_1(t), \ldots, Z_n(t)$ such that

$$\mathcal{A}_n(t) \coloneqq \left\{\widehat{\theta}_n > \theta^* + t\right\} \subset \mathcal{B}_n(t) = \left\{\sum_{i=1}^n Z_i(t) \ge \frac{\alpha}{2}nt\right\}.$$

Proof For any integer $n \ge n_0$ and real $t \in (0, r]$, we set

$$S_n(t) = n(\widehat{\Phi}_n(\theta^*) - \Phi(\theta^*)) - n(\widehat{\Phi}_n(\theta^* + t) - \Phi(\theta^* + t))$$

= $n(\widehat{\Phi}_n(\theta^*) - \widehat{\Phi}_n(\theta^* + t)) + n(\Phi(\theta^* + t) - \Phi(\theta^*)).$ (5)

Assumption 2.2 ensures that the empirical risk $\widehat{\Phi}_n$ is convex and coercive, thus,

$$\mathcal{A}_n(t) \subset \left\{ \widehat{\Phi}_n(\theta^*) \ge \widehat{\Phi}_n(\theta^* + t) \right\},\$$

see Figure 3 for an illustration of this implication. Using (5) and the lower-boundedness of the population risk Φ by a quadratic function (Assumption 2.3), we arrive at

$$\mathcal{A}_n(t) \subset \left\{ S_n(t) \ge n \left(\Phi(\theta^* + t) - \Phi(\theta^*) \right) \right\} \subset \left\{ S_n(t) \ge \frac{\alpha}{2} n t^2 \right\} \subset \left\{ \frac{S_n(t)}{t} \ge \frac{\alpha}{2} n t^2 \right\}.$$

Finally, using the definition of $\widehat{\Phi}_n$, we can write $S_n(t)$ as follows

$$\frac{S_n(t)}{t} = \sum_{i=1}^n t^{-1} \left\{ \underbrace{\phi(Y_i, \theta^*) - \phi(Y_i, \theta^* + t) - \mathbb{E}[\phi(Y_i, \theta^*) - \phi(Y_i, \theta^* + t)]}_{:= tZ_i(t)} \right\}.$$

The random variables $Z_i(t)$ are clearly centered and i.i.d. Furthermore, it follows from Assumption 2.4 that $Z_i(t)$ is sub-Gaussian variables with variance proxy σ^2 . This completes the proof. \Box

Lemma 1 tells us that, in order to bound the probability of the event

$$\mathcal{A} = \bigcup_{n=n_0}^{\infty} \mathcal{A}_n(t(n))$$

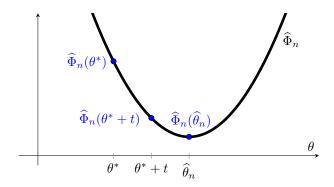


Figure 3: Illustration of the shape of the function $\widehat{\Phi}_n$.

Table 2: Uniform upper bounds for sum of t i.i.d. 1-sub-Gaussian random variables.

Reference	Bound	Confidence
Jamieson et al. (2014)	$1.57 \left[t \left(\ln \ln(1.01t) + \ln(1/\delta) \right) \right]^{1/2}$	$21154\delta^{1.01}$
Howard et al. (2018)	$1.44 \left[t \left(1.4 \ln \ln(2t) + \ln(5.19/\delta) \right) \right]^{1/2}$	δ
Maillard (2019)	$1.42 \left[(t+1) \left(\ln(\sqrt{t+1}) + \ln(1/\delta) \right) \right]^{1/2}$	δ

it suffices to bound the probability of the event

$$\mathcal{B} \coloneqq \bigcup_{n=n_0}^{\infty} \mathcal{B}_n\big(t(n)\big) = \left\{ \exists n \ge n_0 \text{ such that } \sum_{i=1}^n Z_i\big(t(n)\big) \ge \frac{\alpha}{2} n t(n) \right\}.$$

Thus, we need a uniform in sample size upper bound on the sum of sub-Gaussian random variables. We will use a special case of (Howard et al., 2018, Theorem 1) which we now state (see Eq. (7) in the original paper).

Theorem 5 (Howard et al., 2018, Theorem 1). Let Z_1, Z_2, \ldots be independent, zero-mean, σ^2 -sub-Gaussian random variables. It holds that, for any confidence $\delta \in (0, 1)$,

$$\mathbb{P}\left(\exists n \ge 1 : \sum_{i=1}^{n} Z_i \ge 1.7\sigma \sqrt{n\left(\ln\ln(2n) + 0.72\ln(5.2/\delta)\right)}\right) \le \delta.$$

Combining Lemma 1 with Theorem 5, and taking into account the definition (4) of t(n), we get

$$\mathbb{P}(\mathcal{A}) \leq \mathbb{P}\left(\exists n \geq n_0 \text{ such that } \sum_{i=1}^n Z_i(t(n)) \geq \frac{\alpha}{2} n t(n)\right) \leq \delta/2$$

One can easily check that an identical upper bound for the probability of the event

$$\mathcal{A}' = \left\{ \exists n \ge n_0 \text{ such that } \theta^* - \widehat{\theta}_n > t(n) \right\}$$

can be obtained using the same arguments.

Remark 3. Several uniform bounds on the sum of sub-Gaussian random variables have been proved (see, e.g. (Jamieson et al., 2014; Maillard, 2019) and the other theorems from (Howard et al., 2018)). Figure 4 and Table 2 shows a comparison between those bounds. The bound from (Jamieson et al., 2014) is loosest for any sample size. The bound from (Maillard, 2019) is the tightest for small sample size while the one from Howard et al. (2018) becomes the tightest when the sample size increases.

6.2 Proof of Theorem 2

Without loss of generality, we assume hereafter that a is a unit vector. Let $\beta \in (1, 2)$ and $\varepsilon > 0$ be two constants that we will choose to be equal to 1.1 and 0.2, respectively. Throughout the proof we

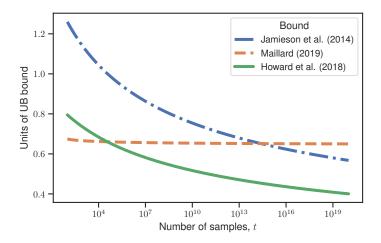


Figure 4: Comparison of uniform, high-probability, upper tail bounds for the sum of i.i.d. sub-Gaussian random variables scaled by $c_{n,\delta}^{UB}$ bound (see Section 2). Jamieson et al. (2014, Lemma 3) with $\varepsilon = 0.02$, Maillard (2019, Lemma 15) and Howard et al. (2018, Theorem 1) with $\eta = 2.04$, s = 1.4. Global confidence is set to $\nu = 0.1$.

consider, for $k \in \mathbb{N}$, the sequence of integers, $n_0 = 4$, $n_{k+1} = \lceil \beta n_k \rceil$ and the sequence of integer intervals $I_k = [n_k, n_{k+1}) \cap \mathbb{N}$. We define the sequence $(t(n))_{n \in \mathbb{N}}$ by setting

$$t(n) = \frac{10\varrho_n B}{\sqrt{3}} \sqrt{\frac{(1+\varepsilon)\ln\ln_\beta n + \ln(1/\delta) + 5/8}{n}}, \quad \text{ for } n \ge 1.$$

For readability we write $t(n_k) = t_k$ for any integer k. We wish to upper bound the probability of the event

$$\mathcal{A} = \bigcup_{n=4}^{\infty} \mathcal{A}_n, \quad \text{where} \quad \mathcal{A}_n = \{ \boldsymbol{a}^\top (\boldsymbol{\theta}^* - \widehat{\boldsymbol{\theta}}_n) > t(n) \}.$$

Define the set $\mathcal{V} = \left\{ \boldsymbol{v} \in \mathbb{R}^d, \boldsymbol{v}^{ op} \boldsymbol{a} = 1 \right\}$ and the random variable

$$S_n(\boldsymbol{w}) = n\left(\widehat{\Phi}_n(\boldsymbol{\theta}^*) - \Phi_n(\boldsymbol{\theta}^*)\right) - n\left(\widehat{\Phi}_n(\boldsymbol{\theta}^* - \boldsymbol{w}) - \Phi_n(\boldsymbol{\theta}^* - \boldsymbol{w})\right).$$

We have the following lemma resulting from the convexity assumptions. **Lemma 6.1.** Under Assumptions 3.2 to 3.4, for any integers $k \in \mathbb{N}$, $n \in I_k$, the event \mathcal{A}_n is included in the event

$$\mathcal{B}_n \coloneqq \left\{ \sup_{\boldsymbol{w} \in t_{k+1} \mathcal{V}} \left[S_n(\boldsymbol{w}) - (\alpha_n/2)n \|\boldsymbol{w}\|^2 \right] \ge 0 \right\}.$$

The proofs of the lemmas stated in this section are postponed to Section 7. Combining Lemma 6.1 with a union bound gives

$$\mathbb{P}(\mathcal{A}) \leq \mathbb{P}\left(\bigcup_{k\geq 0} \bigcup_{n\in I_k} \mathcal{B}_n\right) \leq \sum_{k\geq 0} \mathbb{P}\left(\bigcup_{n\in I_k} \mathcal{B}_n\right).$$

Let k be an integer. Since the sequence $(\alpha_n)_n$ is non-increasing we have, for any integer $n \in I_k$, $\alpha_n \ge \alpha_{n_{k+1}}$. Setting $\beta = 1.1$ we have $n_k/n_{k+1} \ge 4/5$ for $n \ge 4$. Thus, for any positive real λ ,

$$\mathbb{P}\left(\bigcup_{n\in I_{k}}\mathcal{B}_{n}\right) \leq \mathbb{P}\left(\sup_{n\in I_{k}}\sup_{\boldsymbol{w}\in t_{k+1}\mathcal{V}}\left[S_{n}(\boldsymbol{w})-\frac{\alpha_{n}}{2}n_{k}\|\boldsymbol{w}\|_{2}^{2}\right]\geq 0\right) \\
\leq \mathbb{P}\left(\sup_{n\in I_{k}}\sup_{\boldsymbol{w}\in t_{k+1}\mathcal{V}}\left[S_{n}(\boldsymbol{w})-\frac{2\alpha_{n_{k+1}}}{5}n_{k+1}\|\boldsymbol{w}\|_{2}^{2}\right]\geq 0\right) \\
\leq \mathbb{P}\left(\sup_{n\in I_{k}}\sup_{\boldsymbol{w}\in t_{k+1}\mathcal{V}}\exp\left\{\lambda\left(S_{n}(\boldsymbol{w})-\frac{2\alpha_{n_{k+1}}}{5}n_{k+1}\|\boldsymbol{w}\|_{2}^{2}\right)\right\}\geq 1\right)$$

The stochastic process $\left(\sup_{\boldsymbol{w}\in t_{k+1}\mathcal{V}}\exp\left\{\lambda\left(S_n(\boldsymbol{w})-2\alpha_{n_{k+1}}n_{k+1}\|\boldsymbol{w}\|_2^2/5\right)\right\}\right), n \in \mathbb{N}^*$, is a submartingale with respect to its natural filtration, therefore, Doob's maximal inequality for submartingales yields,

$$\mathbb{P}\left(\bigcup_{n\in I_k}\mathcal{B}_n\right) \leq \inf_{\lambda>0} \mathbb{E}\left[\sup_{\boldsymbol{w}\in t_{k+1}\mathcal{V}} \exp\left\{\lambda\left(S_{n_{k+1}}(\boldsymbol{w}) - \frac{2\alpha_{n_{k+1}}}{5}n_{k+1}\|\boldsymbol{w}\|_2^2\right)\right\}\right].$$
 (6)

The next lemma uses classic tools from empirical processes theory such as the symmetrization trick and the contraction principle to bound the expectation from (6).

Lemma 6.2. Under Assumption 3.2, given a positive integer m and three positive real numbers t, α and λ , letting $t' = (2m\alpha/L)t$, we have,

$$\inf_{\lambda>0} \mathbb{E}\left[\sup_{\boldsymbol{w}\in t\mathcal{V}} \exp\left\{\lambda\left(S_m(\boldsymbol{w}) - \alpha m \|\boldsymbol{w}\|_2^2\right)\right\}\right] \leq \inf_{\lambda>0} \mathbb{E}\left[\sup_{\boldsymbol{w}\in t'\mathcal{V}} \exp\left\{\lambda\left(\boldsymbol{w}^\top \mathbf{X}\boldsymbol{\varepsilon} - \|\boldsymbol{w}\|_2^2/2\right)\right\}\right].$$

Applying Lemma 6.2 with $m = n_{k+1}, \alpha = 2\alpha_{n_{k+1}}/5$ and $t = t_{k+1}$ gives

$$\mathbb{P}\left(\bigcup_{n\in I_k}\mathcal{B}_n\right) \leq \inf_{\lambda>0} \mathbb{E}\left[\sup_{\boldsymbol{w}\in s_{k+1}\mathcal{V}} \exp\left\{\lambda(\boldsymbol{w}^{\top}\mathbf{X}\boldsymbol{\varepsilon} - \|\boldsymbol{w}\|_2^2/2)\right\}\right], \quad s_{k+1} = \frac{4n_{k+1}}{5\varrho_{n_{k+1}}}t_{k+1}.$$
(7)

For fixed **X** and ε , define the concave quadratic function $G(w) \coloneqq w^{\top} \mathbf{X} \varepsilon - ||w||_2^2/2$. The next lemma results from explicitly computing the supremum inside the expectation in (7) and bounding the resulting moment generating function. For the next lemma, we denote by $B_{a^{\top} \mathbf{X}}$ the smallest constant B for which $\mathbb{P}(|a^{\top} \mathbf{X}_1| \leq B) = 1$. It is clear that $B_{a^{\top} \mathbf{X}} \leq B_{||\mathbf{X}||}$. Nevertheless, we prefer to use the constant $B_{a^{\top} \mathbf{X}}$ for this lemma in order to keep the inequality as tight as possible.

Lemma 6.3. Let I be a finite set of cardinality $m \in \mathbb{N}$. Let $(\mathbf{X}_i)_{i \in I}$ be i.i.d. random vectors in \mathbb{R}^d satisfying Assumption 3.5 and let $(\varepsilon_i)_{i \in I}$ be i.i.d. Rademacher variables, independent of $(\mathbf{X}_i)_{i \in I}$. Then, for any positive constants s, μ such that $8\mu mB^2 \leq 1$,

$$\mathbb{E}\left[\sup_{w\in s\mathcal{V}}e^{\mu G(\boldsymbol{w})}\right] \le \exp\left\{(ms^2 B_{\boldsymbol{a}^\top \boldsymbol{X}}^2)\mu^2 + (5mB^2 - s^2/2)\mu\right\}.$$
(8)

Applying Lemma 6.3 with $m = n_{k+1}, \mu = \lambda = \frac{1}{8n_{k+1}B^2}$ and $s = s_{k+1}$ gives

$$\mathbb{E}\left[\sup_{\boldsymbol{w}\in s_{k+1}\mathcal{V}}e^{\lambda G(\boldsymbol{w})}\right] \leq \exp\left\{-\frac{3s_{k+1}^2 - 40n_{k+1}B^2}{64n_{k+1}B^2}\right\}.$$

The choice of t_{k+1} ensures that $\frac{3s_{k+1}^2 - 40n_{k+1}B^2}{64n_{k+1}B^2} \ge (1+\varepsilon) \ln \ln_\beta n_{k+1} + \ln(1/\delta)$. It follows that

$$\mathbb{E}\left[\sup_{\boldsymbol{w}\in s_{k+1}\mathcal{V}}e^{\lambda G(\boldsymbol{w})}\right] \leq \frac{\delta}{(k+15)^{1+\varepsilon}}$$

Finally, summing over all integer $k \ge 0$ and setting $\varepsilon = 0.2$, we get

$$\mathbb{P}(\mathcal{A}) \le \delta \sum_{k \ge 0} \frac{1}{(k+15)^{1+\varepsilon}} \le 3\delta$$

6.3 Proof of Theorem 3

In this section, we provide the proof of the upper bound established for the proposed algorithm in the problem of the best arm identification in the multi-armed bandit problem. We start with two technical lemmas, then we provide two other lemmas that constitute the core technical part of the proof of Theorem 3. Finally, in Section 6.3.3, we put all the pieces together and present the proof of the theorem.

6.3.1 Preliminary lemmas

We state and prove two elementary lemmas which we will need for the proof of Theorem 3.

Lemma 6.4. *For* $t \ge 1, c > 0$ *and* $0 < \omega \le 0.15$ *, we have*

$$\frac{1}{t}\ln\left(\frac{\ln(2t)}{\omega}\right) \ge c \implies t \le \frac{1}{c}\ln\left(\frac{2\ln(1/(c\omega))}{\omega}\right).$$

Proof. Let $f(t) = \frac{1}{t} \ln\left(\frac{\ln(2t)}{\omega}\right)$, defined for any $t \ge 1$ and $t_* = \frac{1}{c} \ln\left(\frac{2\ln(1/(c\omega))}{\omega}\right)$. It suffices to show that $f(t_*) \le c$. Indeed, since the function f is decreasing, it implies that f(t) < c for any $t > t_*$ which is the contrapositive of the claimed implication. Using the definition of f and t_* we have,

$$f(t_*) \le c \iff \ln\left(\frac{\ln(2t_*)}{\omega}\right) \le t_*c$$
$$\iff t_* \le \frac{1}{2(c\omega)^2}$$
$$\iff \ln\left(\frac{2\ln(1/(c\omega))}{\omega}\right) \le \frac{1}{2c}$$

 $\frac{1}{c\omega^2}$

The last inequality is clearly true since $\ln(x) \le \frac{x}{2}$ on $(0, \infty)$ and this proves our claim.

Lemma 6.5. For $t \ge 1$, $s \ge e$, $c \in (0, 1]$, $0 < \omega \le \delta \le e^{-e}$, we have,

$$\frac{1}{t}\ln\left(\frac{\ln(2t)}{\omega}\right) \geq \frac{c}{s}\ln\left(\frac{\ln(s)}{\delta}\right) \implies t \leq \frac{s}{c}\frac{\ln(2/\omega) + \ln\ln(1/c\omega)}{\ln(1/\delta)}.$$

Proof. Lemma 6.4 immediately implies that

$$\frac{ct}{s} \leq \frac{\ln(2/\omega) + \ln\left[\ln(s) + \ln(1/c\omega) - \ln\ln(\ln(s)/\delta)\right]}{\ln(1/\delta) + \ln\ln(s)}.$$

Using the fact that $\ln \ln(\ln(s)/\delta) \ge 1$ and the following fact

$$\begin{split} s \geq e &\implies \ln s - 1 \geq 0 \\ &\implies \ln s - 1 \leq e(\ln s - 1) \\ &\implies \ln s - 1 \leq (\ln s - 1) \ln(1/c\omega) \\ &\implies \ln s + \ln(1/c\omega) - 1 \leq \ln s \ln(1/c\omega) \\ &\implies \ln s + \ln(1/c\omega) - \ln \ln(\ln(s)/\delta) \leq \ln s \ln(1/c\omega), \end{split}$$

we have

$$\frac{ct}{s} \le \frac{\ln(2/\omega) + \ln\ln(1/c\omega) + \ln\ln s}{\ln(1/\delta) + \ln\ln s}$$

We conclude by applying the inequality $a \ge b, x > 0 \implies \frac{x+a}{x+b} \le \frac{a}{b}$ with $a = \ln(\frac{2}{\omega}) + \ln \ln(\frac{1}{c\omega})$, $b = \ln(\frac{1}{\delta})$ and $x = \ln \ln s$.

6.3.2 Main lemmas

Without loss of generality, we assume hereafter that the arms' parameters are ranked in decreasing order : $\theta_1 \ge \theta_2 \ge \ldots, \theta_K$. We define the function

$$U(n,\omega) = \frac{3.4\sigma}{\alpha} \sqrt{\frac{1}{n} \ln\left(\frac{\ln(2n)}{\omega}\right)}, \quad n \in \mathbb{N}^*, \ \omega \in (0,1),$$

and the events

$$\mathcal{E}_k(\omega) = \{ \forall n \ge n_0(\omega) \text{ it holds that } |\theta_{k,n} - \theta_k| \le U(n,\omega) \}.$$

Note that, according to Theorem 1, $\mathbb{P}(\mathcal{E}_k(\omega)^{\complement}) = O(\omega)$. The proof of Theorem 3 is essentially the combination of two lemmas. The first lemma states that with high probability the number of times each sub-optimal arm is pulled is not too large. The second lemma shows that the algorithm indeed stops at some time and returns the best arm with high probability.

Lemma 6.6. Let $\beta \in (0, \frac{2}{\sqrt{2}-1})$, $\delta \in (0, e^{-e})$ and $\varkappa = (2 + \beta)^2 (3.4\sigma/\alpha)^2$. Then we have, with probability at least $1 - 11\delta$ and any integer $n \ge 1$,

$$\sum_{k=2}^{K} T_k(n) \le n_0(\delta)(K-1) + 104\varkappa \mathbf{H}_1 \ln(1/\delta) + \sum_{k=2}^{K} \varkappa \frac{\ln(2\max\{1, \ln(\varkappa/(\Delta_k^2 \delta))\})}{\Delta_k^2}$$

Proof. The proof is carried out in two steps. In the first step, we upper bound the number of pulls on events for which the rewards are well behaved. In the second step we resort on standard concentration arguments to show that the events considered in the first step happen with high probability.

Step 1. Let k > 1. Assuming that $\mathcal{E}_1(\delta)$ and $\mathcal{E}_k(\omega)$ hold true and $I_n = k$, one has, for $n \ge Kn_0(\delta)$ (i.e. after warm-up stage),

$$\begin{split} \theta_k + U(T_k(n), \omega) + (1+\beta)U(T_k(n), \delta) &\geq \theta_{k, T_k(n)} + (1+\beta)U(T_k(n), \delta) & (\mathcal{E}_k(\omega) \text{ holds}) \\ &\geq \widehat{\theta}_{1, T_1(n)} + (1+\beta)U(T_1(n), \delta) & (I_n = k) \\ &\geq \theta_1. & (\mathcal{E}_1(\delta) \text{ holds}) \end{split}$$

Since the function U is decreasing in its second argument, we have

$$(2+\beta)U(T_k(n),\min(\omega,\delta)) \ge \Delta_k \coloneqq \theta_1 - \theta_k$$

Setting $\varkappa = (2+\beta)^2 (3.4\sigma/\alpha)^2$ and using Lemma 6.4 with $c = \frac{\Delta_k^2}{\varkappa}$, one obtains that, for $n \ge Kn_0(\delta)$, if $\mathcal{E}_1(\delta)$ and $\mathcal{E}_i(\omega)$ hold true and $I_n = k$ then

$$T_{k}(n) \leq \frac{\varkappa}{\Delta_{k}^{2}} \ln\left(\frac{2\ln(\varkappa/(\Delta_{k}^{2}\min(\omega,\delta)))}{\min(\omega,\delta)}\right)$$
$$\leq \tau_{k} + \frac{\varkappa}{\Delta_{k}^{2}} \ln\left(\frac{\ln(e/\omega)}{\omega}\right)$$
$$\leq \tau_{k} + \frac{2\varkappa}{\Delta_{k}^{2}} \ln\left(1/\omega\right).$$

with $\tau_k = \frac{\varkappa}{\Delta_k^2} \ln \left((2/\delta) \max\{1, \ln(\varkappa/\Delta_k^2 \delta)\} \right)$. Since $T_k(n)$ increases only when k is pulled, the above argument shows that the following inequality is true for any time $n \ge 1$:

$$T_k(n)\mathbb{1}\{\mathcal{E}_1(\delta) \cap \mathcal{E}_k(\omega)\} \le n_0(\delta) + \tau_k + \frac{2\varkappa}{\Delta_k^2} \ln\left(1/\omega\right).$$
(9)

Remark 4. Indeed, if arm k is pulled at time $n \ge Kn_0(\delta)$ then

$$T_k(n+1) - 1 = T_k(n) \le \tau_k + \frac{2\varkappa}{\Delta_k^2} \ln(1/\omega),$$

and if arm k is pulled before time $Kn_0(\delta)$, i.e. during the warm-up stage, then

$$T_k(n) \le n_0(\delta) \le n_0(\delta) + \tau_k + \frac{2\varkappa}{\Delta_k^2} \ln(1/\omega).$$

Step 2. We define the random variable $\Omega_k \coloneqq \max\{\omega \in [0,1] : \mathcal{E}_k(\omega) \text{ holds true}\}$. Theorem 1 guarantees that it is well defined and that $\mathbb{P}(\Omega_k < \omega) \le c\omega$ with $c = 10.4^4$. Furthermore, one can rewrite eq. (9) as

$$T_k(n)\mathbb{1}\{\mathcal{E}_1(\delta)\} \le n_0(\delta) + \tau_k + \frac{2\varkappa}{\Delta_k^2}\ln\left(1/\Omega_k\right)$$

⁴Theorem 1 gives a slightly tighter bound but we chose to loosen it for simplicity of the proof.

Therefore, for any x > 0,

$$\mathbb{P}\left(\sum_{k=2}^{K} T_{k}(n) > x + \sum_{k=2}^{K} (\tau_{k} + n_{0}(\delta))\right) \leq \mathbb{P}\left(\mathcal{E}_{1}(\delta)^{\complement}\right) \\ + \mathbb{P}\left(\left\{\sum_{k=2}^{K} T_{k}(n) > x + \sum_{k=2}^{K} (\tau_{k} + n_{0}(\delta))\right\} \bigcap \mathcal{E}_{1}(\delta)\right) \\ \leq c\delta + \mathbb{P}\left(\sum_{k=2}^{K} \frac{2\varkappa}{\Delta_{k}^{2}} \ln\left(1/\Omega_{k}\right) > x\right)$$

Define the random variables $Z_k = \frac{2\varkappa}{\Delta_k^2} \ln(1/\Omega_k)$, for $k \in [K] \setminus \{1\}$. Observe that these are independent non-negative random variables and since $\mathbb{P}(\Omega_k < \omega) \le c\omega$, it holds that $\mathbb{P}(Z_k > x) \le c \exp(-x/a_k)$ with $a_k = 2\varkappa/\Delta_k^2$. Observing that

$$\mathbb{E}Z_k = \int_0^{+\infty} \mathbb{P}\left(Z_k > x\right) dx \le c \int_0^{+\infty} e^{-x/a_k} = ca_k$$

and applying a basic concentration inequality for the sum of sub-exponential random variables (see Lemma 7.2), we have,

$$\mathbb{P}\left(\sum_{k=2}^{K} (Z_k - ca_k) > z\right) \le \mathbb{P}\left(\sum_{k=2}^{K} (Z_k - \mathbb{E}Z_k) > z\right)$$
$$\le \exp\left(-\min\left\{\frac{z^2}{8c\|a\|_2^2}, \frac{z}{4\|a\|_{\infty}}\right\}\right)$$
$$\le \exp\left(-\min\left\{\frac{z^2}{8c\|a\|_1^2}, \frac{z}{4\|a\|_1}\right\}\right).$$

Putting everything together with $z = 4c ||a||_1 \ln(1/\delta)$, $x = z + c ||a||_1$ one obtains, for $n \ge 1$

$$\mathbb{P}\left(\sum_{k=2}^{K} T_k(n) > \sum_{k=2}^{K} \left(\frac{10\varkappa c \ln(1/\delta)}{\Delta_k^2} + \tau_k + n_0(\delta)\right)\right) \le 11\delta$$

and the claim of the lemma follows.

Lemma 6.7. Let
$$\beta \in (0, (2/\sqrt{2}-1)), \delta \in (0, 0.01)$$
 and $c_{\beta} = \left(\frac{2+\beta}{\beta}\right)^2$. If

$$\lambda \geq \frac{\varrho}{1 - 10.4\delta - \sqrt{\delta^{1/4}\ln(1/\delta)}}, \quad \text{with} \quad \varrho = c_{\beta} \frac{\ln\left(2\ln(c_{\beta}/2\delta)/\delta\right)}{\ln(1/\delta)},$$

then, for all k = 2, ..., K and n = 1, 2, ... we have $T_k(n) < n_0(\delta) + \lambda \sum_{\ell \neq k} T_\ell(n)$ with probability at least $1 - 6\sqrt{\delta}$.

Proof. Let $k > \ell$. Assuming that $\mathcal{E}_k(\omega)$ and $\mathcal{E}_\ell(\delta)$ hold true and that $I_n = k$, one has, for $n \ge Kn_0(\delta)$,

$$\begin{aligned} \theta_k + U(T_k(n), \omega) + (1+\beta)U(T_k(n), \delta) &\geq \widehat{\theta}_{k, T_k(n)} + (1+\beta)U(T_k(n), \delta) \\ &\geq \widehat{\theta}_{\ell, T_\ell(n)} + (1+\beta)U(T_\ell(n), \delta) \\ &\geq \theta_\ell + \beta U(T_\ell(n), \delta) \end{aligned}$$

This implies $(2 + \beta)U(T_k(n), \min(\omega, \delta)) \ge \beta U(T_\ell(n), \delta)$. Applying Lemma 6.5 with $c = 2c_{\beta}^{-1}$ one obtains that if $\mathcal{E}_k(\omega)$ and $\mathcal{E}_\ell(\delta)$ hold true and $I_n = k$ then

$$T_k(n) \le c_\beta \frac{\ln\left(2\ln(c_\beta/2\min(\omega,\delta))/\min(\omega,\delta)\right)}{\ln(1/\delta)} T_\ell(n).$$
(10)

Since $T_k(n)$ only increases when k is played, then, for all $n \ge 1$,

$$(T_k(n) - n_0(\delta))\mathbb{1}\left(\mathcal{E}_k(\omega) \cap \mathcal{E}_\ell(\delta)\right) \le c_\beta \frac{\ln\left(2\ln(c_\beta/2\min(\omega,\delta))/\min(\omega,\delta)\right)}{\ln(1/\delta)} T_\ell(n).$$

Using (10) with $\omega = \delta^{k-1}$ we see that

$$\mathbb{1}\{\mathcal{E}_{k}(\delta^{k-1})\}\frac{1}{k-1}\sum_{\ell=1}^{k-1}\mathbb{1}\{\mathcal{E}_{\ell}(\delta)\} > 1-\alpha \implies (1-\alpha)(T_{k}(n)-n_{0}(\delta)) \le \varrho \sum_{\ell \ne k} T_{\ell}(n).$$

The above implication leads to the following inequalities

$$\mathbb{P}\left(\exists (k,n) \in \{2,\ldots,K\} \times \mathbb{N}^* : (1-\alpha)(T_k(n)-n_0(\delta)) \ge \varrho \sum_{\ell \neq k} T_\ell(n)\right)$$
$$\leq \mathbb{P}\left(\exists k \in \{2,\ldots,K\} : \mathbb{1}\{\mathcal{E}_k(\delta^{k-1})\}\frac{1}{k-1}\sum_{\ell=1}^{k-1}\mathbb{1}\{\mathcal{E}_\ell(\delta)\} \le 1-\alpha\right)$$
$$\leq \sum_{k=2}^K \mathbb{P}\left(\mathcal{E}_k(\delta^{k-1})^{\mathsf{C}}\right) + \sum_{k=2}^K \mathbb{P}\left(\frac{1}{k-1}\sum_{\ell=1}^{k-1}\mathbb{1}\left(\mathcal{E}_\ell(\delta)\right) \le 1-c\delta-(\alpha-c\delta)\right).$$

Since $\mathbb{E}\mathbb{1}(\mathcal{E}_{\ell}(\delta)) \ge 1 - c\delta$ with c = 10.4, using *separately* a union bound and Hoeffding's inequality, we get

$$\mathbb{P}\left(\frac{1}{k-1}\sum_{\ell=1}^{k-1}\mathbb{1}\left(\mathcal{E}_{\ell}(\delta)\right) \le 1 - c\delta - (\alpha - c\delta)\right) \le \min\left(c(k-1)\delta, \exp(-2(k-1)(\alpha - c\delta)^2)\right).$$

Define $R = e^{-2\delta^{1/4}\ln(1/\delta)}$ and $j = \lceil \ln\{2\delta^{3/4}(1-R)\}/\ln R \rceil$. One can check that $1-R = 1 - e^{2\delta^{1/4}\ln\delta} \ge 0.64\delta^{1/4}\ln(1/\delta)$, which leads to

$$j-1 \le -\frac{\ln\{2\delta^{3/4}(1-R)\}}{2\delta^{1/4}\ln(1/\delta)} \le -\frac{\ln\{1.28\delta\ln(1/\delta)\}}{2\delta^{1/4}\ln(1/\delta)} \le (1/2)\delta^{-1/4}.$$

Setting $\alpha = c\delta + \sqrt{\delta^{1/4} \ln(1/\delta)}$, we have

$$\mathbb{P}\left(\exists (k,n) \in \{2,\ldots,K\} \times \mathbb{N}^* : (1 - c\delta - \sqrt{\delta^{1/4} \ln(1/\delta)}) (T_k(n) - n_0(\delta)) \ge \varrho \sum_{\ell \neq k} T_\ell(n)\right) \\
\le \sum_{k=2}^K \left\{ c\delta^{k-1} + \min\left(c(k-1)\delta, e^{-2(k-1)\delta^{1/4} \ln(1/\delta)}\right) \right\} \\
\le c \frac{\delta}{1-\delta} + \frac{c\delta}{2}j^2 + \frac{R^j}{1-R} \le 10.6\delta + 5.2\delta j^2 + 2\delta^{3/4} \le 6\sqrt{\delta}.$$

This completes the proof of the lemma.

6.3.3 Putting all lemmas together

Let ν be the confidence level from Theorem 3 and let δ satisfy the relation $\nu = 11\delta + 6\sqrt{\delta}$. Note that this implies $\sqrt{\delta} = (\sqrt{11\nu + 9} - 3)/11$, which is the value of δ given in Algorithm 1. On the one hand, Lemma 6.6 states that, with probability at least $1 - 11\delta$, the total number of times the suboptimal arms are sampled does not exceed $(K - 1)n_0(\delta) + \varkappa (104\mathbf{H}_1 \ln(1/\delta) + \mathbf{H}_2)$ where $\varkappa = ((2+\beta)3.4\sigma/\alpha)^2$. On the other hand, Lemma 6.7 states that with probability at least $1 - 6\sqrt{\delta}$, if the parameter λ is large enough, only the optimal arm will meet the stopping criterion and therefore, the number of pulls from the optimal arm is equal to $n_0(\delta) + \lambda \sum_{k\geq 2} T_k(n)$. Combining those two lemmas, we have that with probability at least $1 - 11\delta - 6\sqrt{\delta}$, the optimal arm meets the stopping criterion and the total number of pulls does not exceed $(1 + \lambda)Kn_0(\delta) + (1 + \lambda)\varkappa (104\mathbf{H}_1 \ln(1/\delta) + \mathbf{H}_2)$.

6.4 Proof of Theorem 4

Since $\tilde{\phi}$ is symmetric, the means of the two arms θ_1 and θ_2 coincide with the parameters of interest and so, the gap Δ coincides with the difference in means, i.e., $\Delta = |\theta_1 - \theta_2|$. Therefore, finding the best arm amounts to finding the arm with the best mean and the result follows from (Jamieson et al., 2014, Corollary 1), which in turn is a consequence of (Farrell, 1964, Theorem 1) which we recall here for completeness

Theorem 6. *Farrell, 1964, Theorem 1 Let* $X_1, X_2, ...$ *be i.i.d. Gaussian random variables with unknown mean* $\Delta \neq 0$ *and variance 1. Consider testing whether* $\Delta > 0$ *or* $\Delta < 0$ *. Let* $Y \in \{-1, 1\}$ *be the decision of any such test based on* T *samples (possibly a random number) and let* $\delta \in (0, 1/2)$ *. If* $\sup_{\Delta \neq 0} \mathbb{P}(Y \neq sign(\Delta)) \leq \delta$ *, then*

$$\limsup_{\Delta \to 0} \frac{\mathbb{E}_{\delta}[T]}{\delta^{-2} \ln \ln \Delta^{-2}} \ge 2 - 4\delta.$$

7 Proofs of postponed lemmas

Proof of Lemma 6.1 Let k be a positive integer and let $n \in I_k$. We define the vectors

$$oldsymbol{v}_n^* = rac{oldsymbol{ heta}^* - \widehat{oldsymbol{ heta}}_n}{oldsymbol{a}^ op (oldsymbol{ heta}^* - \widehat{oldsymbol{ heta}}_n)} \in \mathcal{V} \quad ext{and} \quad ar{oldsymbol{ heta}}_n = oldsymbol{ heta}^* - t_{k+1} oldsymbol{v}_n^*$$

Since the sequence $(t(n))_n$ is non-increasing, if \mathcal{A}_n is realized then $p_n = \frac{t_{k+1}}{a^{\top}(\theta^* - \hat{\theta}_n)} \in (0, 1)$. Furthermore, since $\hat{\Phi}_n$ is a convex function (Assumptions 3.2 and 3.3) we have,

$$\inf_{\boldsymbol{w}\in t_{k+1}\mathcal{V}}\widehat{\Phi}_n(\boldsymbol{\theta}^*-\boldsymbol{w}) \leq \widehat{\Phi}_n(\bar{\boldsymbol{\theta}}_n) = \widehat{\Phi}_n(p_n\widehat{\boldsymbol{\theta}}_n + (1-p_n)\boldsymbol{\theta}^*) \\ \leq p_n\widehat{\Phi}_n(\widehat{\boldsymbol{\theta}}_n) + (1-p_n)\widehat{\Phi}_n(\boldsymbol{\theta}^*) \leq \widehat{\Phi}_n(\boldsymbol{\theta}^*).$$

Therefore, on the event \mathcal{A}_n ,

$$\sup_{\boldsymbol{\theta} \in t_{k+1} \mathcal{V}} \left[\widehat{\Phi}_n(\boldsymbol{\theta}^*) - \widehat{\Phi}_n(\boldsymbol{\theta}^* - \boldsymbol{w}) \right] \ge 0.$$

We conclude the proof by noting that the curvature of the population risk (Assumption 3.4) implies that for any vector $w \in \mathbb{R}^d$,

$$\mathbb{E}\left[\widehat{\Phi}_{n}(\boldsymbol{\theta}^{*}) - \widehat{\Phi}_{n}(\boldsymbol{\theta}^{*} - \boldsymbol{w})\right] = \Phi_{n}(\boldsymbol{\theta}^{*}) - \Phi_{n}(\boldsymbol{\theta}^{*} - \boldsymbol{w}) \leq -\frac{\alpha_{n} \|\boldsymbol{w}\|^{2}}{2}.$$

Proof of Lemma 6.2 A modified version⁵ of the symmetrization inequality yields

$$\mathbb{E}\left[\sup_{w \in t\mathcal{V}} \exp\left\{\lambda\left(S_m(w) - \alpha m \|w\|_2^2\right)\right\}\right] \leq \mathbb{E}\left[\sup_{\boldsymbol{w} \in t\mathcal{V}} \exp\left\{2\lambda(S'_m(\boldsymbol{w}) - \alpha m \|\boldsymbol{w}\|_2^2)\right\}\right],$$

where $S_m'(\boldsymbol{w})$ is the symmetrized version of $S_m(\boldsymbol{w})$, defined by

$$S'_{m}(\boldsymbol{w}) = \sum_{i=1}^{m} \varepsilon_{i} \left\{ \phi(Y_{i}, \boldsymbol{X}_{i}^{\top} \boldsymbol{\theta}^{*}) - \phi(Y_{i}, \boldsymbol{X}_{i}^{\top} (\boldsymbol{\theta}^{*} - \boldsymbol{w})) \right\}.$$

We define the set $R = \{ t \mathbf{X}^\top \boldsymbol{v} : \boldsymbol{v} \in \mathcal{V} \} \subset \mathbb{R}^m$ and the functions $\varphi_i : \mathbb{R} \to \mathbb{R}$ by

$$\varphi_i: r \mapsto \left[\phi(Y_i, \boldsymbol{X}_i^{\top} \boldsymbol{\theta}^*) - \phi(Y_i, \boldsymbol{X}_i^{\top} \boldsymbol{\theta}^* - r)\right] / L, \quad i = 1, \dots, m.$$

These functions φ_i are contractions (Assumption 3.2) such that $\varphi_i(0) = 0$. The contraction principle (Koltchinskii, 2011, Theorem 2.2) gives

$$\mathbb{E}\left[\sup_{\boldsymbol{w}\in t\mathcal{V}}\exp\left\{2\lambda(S'_{m}(\boldsymbol{w})-\alpha m\|\boldsymbol{w}\|_{2}^{2})\right\}\right] \leq \mathbb{E}\left[\sup_{\boldsymbol{w}\in t\mathcal{V}}\exp\left\{2\lambda(L\boldsymbol{w}^{\top}\mathbf{X}\boldsymbol{\varepsilon}-\alpha m\|\boldsymbol{w}\|_{2}^{2})\right\}\right].$$

⁵The version we use here can be found, for instance, in (Lecué and Rigollet, 2014, Eq. (2.3)).

Setting $t' = (2m\alpha/L)t$ and $\lambda' = (L^2/m\alpha)\lambda$, we arrive at

$$\mathbb{E}\left[\sup_{\boldsymbol{w}\in t\mathcal{V}}\exp\left\{2\lambda(S'_{m}(\boldsymbol{w})-\alpha m\|\boldsymbol{w}\|_{2}^{2})\right\}\right] \leq \mathbb{E}\left[\sup_{\boldsymbol{w}\in t'\mathcal{V}}\exp\left\{\lambda'(\boldsymbol{w}^{\top}\mathbf{X}\boldsymbol{\varepsilon}-\|\boldsymbol{w}\|_{2}^{2}/2)\right\}\right].$$

Finally, since the positive real numbers λ and λ' are positively proportional, taking the infimum over all positive λ is exactly the same as taking the infimum over all positive λ' .

Lemma 7.1. Let **X** be a deterministic $d \times m$ matrix and $\boldsymbol{\varepsilon} = (\varepsilon_1, \ldots, \varepsilon_m)$ a *m*-dimensional vector with i.i.d. Rademacher entries. As soon as $\|\mathbf{X}\|_F^2 \leq 1/8$, we have

$$\mathbb{E}\left[\exp\left\{\|\mathbf{X}\boldsymbol{\varepsilon}\|_{2}^{2}\right\}\right] \leq \exp\left\{10\|\mathbf{X}\|_{F}^{2}\right\}.$$

Proof of Lemma 7.1 Using the fact that for any positive random variable η , its expectation can be written as $\mathbb{E}[\eta] = \int_0^\infty \mathbb{P}(\eta > z) dz$, we get

$$\begin{split} \mathbb{E}\left[e^{\|\mathbf{X}\boldsymbol{\varepsilon}\|_{2}^{2}}\right] &\leq e^{2\|\mathbf{X}\|_{F}^{2}} \mathbb{E}\left[e^{2(\|\mathbf{X}\boldsymbol{\varepsilon}\|_{2}-\|\mathbf{X}\|_{F})_{+}^{2}}\right] \\ &\leq e^{2\|\mathbf{X}\|_{F}^{2}} \left(1+\int_{0}^{+\infty} \mathbb{P}\left(\|\mathbf{X}\boldsymbol{\varepsilon}\|_{2} \geq \|\mathbf{X}\|_{F}+\sqrt{(1/2)\ln(1+z)}\right) dz\right) \end{split}$$

We apply the result from (Boucheron et al., 2013, Example 6.3) on the variables $\varepsilon_1 X_1, \ldots, \varepsilon_m X_m$ which are independent zero-mean random variable : setting $c_i = 2 \|X_i\|_2$, we have $\nu = \|X\|_F^2$ and therefore, for any z > 0,

$$\mathbb{P}\Big(\|\mathbf{X}\boldsymbol{\varepsilon}\|_{2} \ge \|\mathbf{X}\|_{F} + \sqrt{(1/2)\ln(1+z)}\Big) \le \exp\left\{-\frac{\ln(1+z)}{4\|\mathbf{X}\|_{F}^{2}}\right\} = (1+z)^{-1/4\|\mathbf{X}\|_{F}^{2}}.$$
 (11)

Assuming that $\|\mathbf{X}\|_F^2 < 1/4$, we can plug this in inequality (11) to get

$$\begin{split} \mathbb{E}\left[e^{\|\mathbf{X}\boldsymbol{\varepsilon}\|_{2}^{2}}\right] &\leq e^{2\|\mathbf{X}\|_{F}^{2}} \left(1 + \frac{4\|\mathbf{X}\|_{F}^{2}}{1 - 4\|\mathbf{X}\|_{F}^{2}}\right) \\ &\leq \exp\left\{2\|\mathbf{X}\|_{F}^{2} + \frac{4\|\mathbf{X}\|_{F}^{2}}{1 - 4\|\mathbf{X}\|_{F}^{2}}\right\} \end{split}$$

The RHS of the inequality can be large when $\|\mathbf{X}\|_F^2$ is close to 1/4. Restricting $\|\mathbf{X}\|_F^2 \leq 1/8$ we arrive at the desired inequality $\mathbb{E}\left[e^{\|\mathbf{X}\boldsymbol{\varepsilon}\|_2^2}\right] \leq \exp\left\{10\|\mathbf{X}\|_F^2\right\}$. \Box

Proof of Lemma 6.3 Let us define $\Pi_{a^{\perp}} = \mathbf{I}_d - aa^{\top}$ to be the projection matrix onto the orthogonal complement of the vector a and set

$$w_* = \Pi_{a^\perp} \mathbf{X} \boldsymbol{\varepsilon} + s \boldsymbol{a}.$$

One checks that $w_* \in s\mathcal{V}$ is the maximizer of the quadratic function $G(w) = w^\top \mathbf{X} \boldsymbol{\varepsilon} - ||w||^2/2$ over the set $s\mathcal{V}$. In addition,

$$G(\boldsymbol{w}_*) = \boldsymbol{w}_*^\top \mathbf{X}\boldsymbol{\varepsilon} - \|\boldsymbol{w}_*\|_2^2 / 2 = \frac{1}{2} \left(\left\| \Pi_{\boldsymbol{a}^\perp} \mathbf{X}\boldsymbol{\varepsilon} \right\|_2^2 + 2s\boldsymbol{a}^\top \mathbf{X}\boldsymbol{\varepsilon} - s^2 \right)$$

Denoting by $T(\mu)$ the left hand side of (8), we arrive at

$$T(\mu) \le e^{-\mu s^2/2} \mathbb{E}\Big[\exp\left\{(\mu \| \Pi_{\boldsymbol{a}^{\perp}} \mathbf{X} \boldsymbol{\varepsilon} \|_2^2 / 2 + \mu s \boldsymbol{a}^{\top} \mathbf{X} \boldsymbol{\varepsilon}\right\}\Big].$$

The fact that $\Pi_{a^{\perp}}$ is a contraction and the Cauchy-Schwarz inequality imply

$$T(\mu) \le e^{-\mu s^2/2} \left(\mathbb{E} \left[\exp \left\{ \mu \| \mathbf{X} \boldsymbol{\varepsilon} \|_2^2 \right\} \right] \mathbb{E} \left[\exp \left\{ 2\mu s \boldsymbol{a}^\top \mathbf{X} \boldsymbol{\varepsilon} \right\} \right] \right)^{1/2}.$$
(12)

We bound separately the two last expectations. For the first one, since $\mu \|\mathbf{X}\|_F^2 \le \mu m B^2 \le 1/8$, we can apply Lemma 7.1, conditionally to \mathbf{X} and then integrate w.r.t. \mathbf{X} , to get

$$\mathbb{E}\left[\exp\left\{\mu \|\mathbf{X}\boldsymbol{\varepsilon}\|_{2}^{2}\right\}\right] \leq \mathbb{E}\left[\exp\left\{10\mu \|\mathbf{X}\|_{F}^{2}\right\}\right] \leq \exp\left\{10m\mu B^{2}\right\}$$

We now bound the second expectation in the right-hand side of (12). Using the fact that $\varepsilon_{1:m}$ are i.i.d. Rademacher random variables independent from X, as well as the inequality $\cosh(x) \le e^{x^2/2}$, we arrive at

$$\mathbb{E}\left[\exp\left\{(2\mu s)\boldsymbol{a}^{\top}\boldsymbol{\mathbf{X}}\boldsymbol{\varepsilon}\right\}\right] \leq \mathbb{E}\left[\exp\left\{2(\mu s)^{2}\|\boldsymbol{\mathbf{X}}^{\top}\boldsymbol{a}\|_{2}^{2}\right\}\right] \leq \exp\left\{2(\mu s)^{2}mB_{\boldsymbol{a}^{\top}\boldsymbol{\mathbf{X}}}^{2}\right\}.$$

Grouping the bounds on these two expectations we obtain the stated inequality.

Bounding the sum of random variables with sub-exponential right tails

Lemma 7.2. Let X_1, \ldots, X_n be independent, non-negative, random variables such that there exists positives constants c and a_1, \ldots, a_n such that

$$\mathbb{P}(X_i > x) \le c e^{-x/a_i}, \qquad x > 0, i = 1, \dots, n.$$

Then, for any real positive t,

$$\mathbb{P}\left(\sum_{i=1}^{n} (X_i - \mathbb{E}X_i) > t\right) \le \exp\left(-\min\left(\frac{t^2}{8\|a\|_2^2}, \frac{t}{4\|a\|_{\infty}}\right)\right).$$

Proof Defining $\psi_i(\lambda) \coloneqq \log \mathbb{E}e^{\lambda(X_i - \mathbb{E}X_i)}, i = 1, \dots, n$, Markov inequality and the independence hypothesis give

$$\mathbb{P}\left(\sum_{i=1}^{n} (X_i - \mathbb{E}X_i) > t\right) \le \inf_{\lambda > 0} e^{-\lambda t} \prod_{i=1}^{n} e^{\psi_i(\lambda)}.$$
(13)

Using the inequality $\ln u \leq u - 1$ valid for any positive real u, we have

$$\psi_i(\lambda) \coloneqq \ln \mathbb{E} e^{\lambda X_i} - \lambda \mathbb{E} X_i \le \mathbb{E} \left[e^{\lambda X_i} - \lambda X_i - 1 \right].$$

Let $\phi(u) = e^u - u - 1$. The monotone convergence theorem guarantees that for any $\lambda > 0$,

$$\mathbb{E}\phi(\lambda X_i) = \sum_{p \ge 2} \frac{\lambda^p}{p!} \mathbb{E}X_i^p$$

Since the X_i 's are non-negative, we have, for any integer $p \ge 2$ and for any index i = 1, ..., n,

$$\mathbb{E}X_i^p = \int_0^{+\infty} \mathbb{P}\left(X_i > t^{1/p}\right) dt \le cp \int_0^{+\infty} t^{p-1} e^{-t/a_i} dt = ca_i^p p!.$$

Therefore, for any $\lambda \in (0, 1/2a_i)$

$$\psi_i(\lambda) \le \mathbb{E}\phi(\lambda X_i) \le 2c(\lambda a_i)^2$$
(14)

Plugging (14) into (13) yields

$$\mathbb{P}\left(\sum_{i=1}^{n} (X_i - \mathbb{E}X_i) > t\right) \le \inf_{\lambda \in (0, 1/2a_i)} \exp\left(2c \|a\|_2^2 \lambda^2 - \lambda t\right).$$

The minimum is attained in $\lambda^* = \min\left(\frac{t}{4c\|a\|_2^2}, \frac{1}{2\|a\|_{\infty}}\right)$ and yields the stated upper bound

$$\mathbb{P}\left(\sum_{i=1}^{n} (X_i - \mathbb{E}X_i) > t\right) \le \exp\left(-\min\left(\frac{t^2}{8\|a\|_2^2}, \frac{t}{4\|a\|_{\infty}}\right)\right).$$

ſ		