

Numerical models of neutrino and gamma-ray emission from magnetic reconnection in the core of radio-galaxies

J. C. Rodríguez-Ramírez*, E. M. de Gouveia Dal Pino & R. Alves Batista

Instituto de Astronomia, Geofísica e Ciências Atmosféricas (IAG-USP), Universidade de São Paulo

R. do Matão, 1226, Cidade Universitária, 05508-090, São Paulo-SP, Brasil

E-mail: juan.rodriguez@iag.usp.br

Non-blazar radio-galaxies emitting in the very-high-energy (VHE; >100 GeV) regime offer a unique perspective for probing particle acceleration and emission processes in black hole (BH) accretion-jet systems. The misaligned nature of these sources indicates the presence of an emission component that could be of hadronic origin and located in the core region. Here we consider turbulent magnetic reconnection in the BH accretion flow of radio-galaxies as a potential mechanism for cosmic-ray (CR) acceleration and VHE emission. To investigate if this scenario is able to account for the observed VHE data, we combine three numerical techniques to self-consistently model the accretion flow environment and the propagation of CRs plus electromagnetic cascades within the accretion flow zone. Here we apply our approach to the radio-galaxy Centaurus A and find that injection of CRs consistent with magnetic reconnection power partially reproduce the VHE data, provided that the accretion flow makes no substantial contribution to the radio-GeV components. The associated neutrino emission peaks at $\sim 10^{16}$ eV and is two orders of magnitude below the minimum IceCube flux.

International Conference on Black Holes as Cosmic Batteries: UHECRs and Multimessenger Astronomy - BHCB2018

12-15 September, 2018 Foz du Iguazu, Brasil

*Speaker.

1. Introduction

Misaligned radio-galaxies emitting at very-high-energies (VHE>100 GeV; Centaurus A [1], M87 [2], IC 310 [3], NGC 1275 [4], 3C 264 [5], PKS 0625-354 [6]¹) offer a unique perspective for probing particle acceleration and emission processes in black hole (BH) accretion-jet systems. The misaligned nature of these sources challenge the interpretation of the VHE data with a single zone synchrotron self-Compton (SSC) jet-emission scenario, as Doppler boosting factors of only a few are allowed to model the observed spectrum. Multi-zone SSC scenarios can explain the SED including the VHE part, but more free parameters have to be introduced. (see e.g., [8], [1]). Larger Doppler factors can be applied assuming a bent jet scenario, i.e., that VHE emission is mainly produced within the zone where the jet is more aligned to the observer line of sight (see e.g., [9]). Alternatively, the VHE emission component of radio galaxies could be of is of hadronic origin² and in the core region ([12], [13], [14], [15], [16]).

Here we consider the scenario where the VHE emission of radio-galaxies is produced by the interactions of CRs with the BH accretion flow, where CRs are accelerated by turbulent magnetic reconnection. We then investigate the conditions of the accretion flow as well as the distribution of injected CRs required to reproduce the observed data. Magnetic reconnection has previously been discussed as an efficient CR acceleration mechanism in turbulent and magnetised plasmas ([17], [18], [19], [20], [21], [22], [23]). A description of the phenomenology and analytical and numerical studies of turbulent magnetic reconnection in BH accretion flows and jets can be found in the contributions by [24] and [25] in these Proceedings.

In this work, we combine three numerical techniques to model the accretion flow environment and propagation of CRs to self-consistently investigate the emission and absorption of VHE γ -rays as well as the production of neutrinos within the accretion flow zone. We then compare the CR power required to reproduce the VHE SED with the magnetic reconnection power of the accretion flow considering the analytical model of [21] for magnetic reconnection in magnetically dominated accretion flows (MDAF). Here we focus our analysis on Centaurus A (Cen A), the closest radiogalaxy emitting in the VHE regime. However, our approach is aimed to be applied in different sources displaying VHE emission and radiative inefficient accretion flows (RIAFs; [26], [27]).

In the next section we describe the numerical accretion flow simulation that we employ to obtain the gas density, magnetic, and photon fields where CRs propagate and interact. In Section 3 we describe the Monte Carlo simulation of CRs plus electromagnetic cascading that we employ to account for gamma-ray and and neutrino emission. Finally, we discuss our results in Section 4.

2. The numerical model for background accretion flow

We adopt a numerical general relativistic (GR) magneto-hydrodynamic (MHD) RIAF approach together with GR synchrotron + inverse Compton radiative transfer to model the gas density, magnetic and photon fields in the BH accretion flow of Cen A. To do this, we employ the

¹The nature of PKS 0625-354 and IC 310 present features of both radio-galaxies and blazars; see also [7].

²Hadronic processes in astrophysics have recently been favoured by simultaneous neutrino and γ -ray detections in the direction of the blazar TXS 0506+056 ([10]) and two more multi-messenger associations of sources not yet identified [11].

axi-symmetric harm code [28], together with the radiative transfer grmonty code [29]. The accretion flow is simulated within a spatial domain of 40 R_g , where the accretion is triggered by magneto-rotational-instability (MRI) on a torus in initial equilibrium having a poloidal magnetic field with a maximum plasma beta $\beta = 25$. We use the dimensionless BH spin parameter a = 0.94, the gas specific heat ratio $\gamma = 4/3$ and a 256×256 resolution for the R and θ spherical coordinates.

Different initial magnetic field configurations are expected to produce different dynamical effects in the accretion flow. For instance, a multi-loop poloidal initial magnetic field can produce, after enough evolution time, suppression of MRI and very efficient jets, forming the so-called magnetically arrested disc [30], [31]). By contranst, an accretion flow solution with turbulent magnetic field can be obtained with an initial magnetic field porfile with a single poloidal loop which produce a less efficient jet [32],[33]. For the case of an initial toroidal magnetic field, a spontaneous dipolar magnetic flux emerge producing transient relativistic jets [31]. These different flow behaviours are also expected to produce different outcomes in the soft photon field emission as well as in the CRs emission. We will explore these possibilities in a future work.

For the simulation employed here, we adopt the mass of $M_{BH} = 5 \times 10^7 \text{ M}_{\odot}$ for the central BH in Cen A to define the spatial and temporal scales³. Thus, we define the gas density scale ρ_0 fixing the mass accretion rate with the value of $\dot{M}_{acc} = 1.3 \times 10^{-3} \text{ M}_{\odot} \text{ yr}^{-1} \simeq 1.17 \times 10^{-3} \text{ M}_{Edd}$ (consistent with the accretion rate obtained by [34] for Cen A). Given the gas density scale, the three-magnetic field scale is defined as $B_0 = c\sqrt{4\pi\rho_0}$.

For a given snapshot, the photon field is obtained calculating the radiation flux with the grmonty code at different radius and polar angles within the accretion flow zone. Here we assume a constant proton-to-electron temperature ratio T_p/T_e along all the spatial domain⁴, where electrons follow a relativistic thermal energy distribution. In Fig. 1 we show the gas number density and magnetic field maps of the simulation snapshot at the integration time of $t=3600R_g/c$. We note that in a time interval $\Delta t \simeq 400R_g/c$ centered in the snapshot showed in Fig. 1, the accretion flow maintains a turbulent magnetic field, with an overall behaviour with no drastic changes. Thus, we choose a sequence of snapshots within this time interval, to mimic a quasi-continuous injection and emission of CRs (see the next section).

In Fig. 2 we plot the associated photon field map obtained with $T_p/T_e = 190$. We use the T_p/T_e ratio as a free parameter to obtain different accretion flow models. These models have the same gas density and magnetic field, but different photon field profiles that correspond to the values of $T_p/T_e = 125$, 190, and 240 (see also Table 1)⁵ The spectral energy distribution of these photon field profiles are represented in Fig. 4 with the histograms in the energy region $< 10^{7.5}$ eV.

³The spatial and temporal scales are defined as $R_g = GM_{BH}/c^2$ and R_g/c , respectively, where G is the gravitational constant, c the speed of light and M_{BH} is the mass of the super massive BH of Cen A.

⁴A more appropriate model for the electron temperature should possibly consider its dependence on the plasma magnetisation, see e.g., [35], [36], [33].

⁵The temperature of thermal protons is obtained assuming a γ -law equation of state $p = (\gamma - 1)u$, where p is the gas pressure and u the gas internal energy and thus, $T_p \propto u/\rho$. These variables are given by the GRMHD numerical simulation output and therefore are function of the spherical radius R and the polar angle θ. For the proton-to-electrom temperature values assumed in this work, the electron temperature T_e take values in the range of 10^{8-10} K, within $20 R_g$.

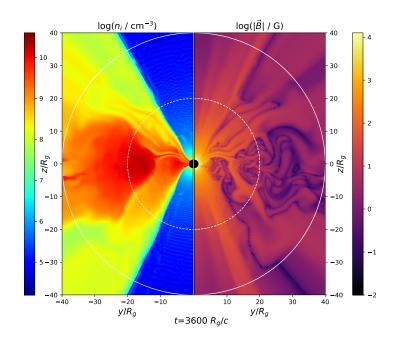


Figure 1: Gas number density and magnetic field intensity of a simulated accretion flow obtained with the GRMHD axi-symmetric harm code. The accretion rate and the BH mass of Cen A are used to normalise the physical variables of the snapshot. The inner dashed circle represents the sphere of CR injection and the outer solid circle the spherical boundary for particle and photon detections (see text).

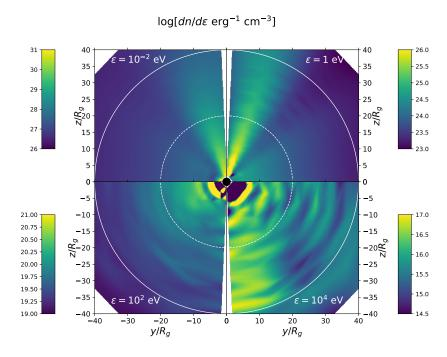


Figure 2: Photon field maps of the accretion flow snapshot shown in Fig. 1. The maps are obtained performing radiative transfer of synchrotron and IC radiation with the grmonty code. In each quadrant we plot the photon field density at the specified energy band.

3. Monte Carlo simulations of CR emission and γ - γ +IC cascading

If magnetic reconnection efficiently accelerates CRs in the accretion flow of Cen A, they could potentially produce gamma-rays and neutrinos due to hadronic interactions with the accretion flow environment. Once they are produced, neutrinos escape practically with no absorption. On the other hand, γ -rays are susceptible to be absorbed and develop electromagnetic cascades due to the soft radiation field of the accretion flow environment. Here we assess if the CR power required to reproduce the VHE data of Cen A, can be produced by the magnetic reconnection power in the accretion flow.

We consider the magnetic field, gas density and photon field given by the GRMHD model described in the previous section, as the target environment for hadronic interactions. We then employ the Monte Carlo CRPropa 3 code [37] to simulate: (i) proton-proton interactions, (ii) photomeson interactions, (iii) γ - γ pair production, (iv) inverse Compton scattering of secondary leptons produced in the previous interactions, and (v) synchrotron cooling to account for energy losses of charged particles. However, to save computational resources we do not follow the photons produced by this last process⁶.

The mean-free-paths (MFPs) of particles and photons used in the CRP ropa 3 simulations are calculated with the gas density and the photon field obtained from the GRMHD simulation. This accretion flow simulation is axi-symmetric and thus, the calculated MFPs of particles and photons vary with the radial and polar positions along their propagation. We show in Fig. 3 the interaction MFPs corresponding to the accretion flow snapshot of Fig. 1 and 2 at different radii from the central BH. In this background environment, CRs with energies $\sim 10^{15-17}$ eV would produce gamma-rays and neutrinos by photon-pion processes and proton-proton interactions. On the other hand, CRs with energies $\lesssim 10^{14}$ eV would produce γ -rays and neutrinos mainly by proton-proton interactions. The strongest absorption by pair creation occurs for gamma-rays with energies of $\sim 10^{14}$ eV. IC scattering of secondary leptons contribute with γ -ray emission principally for energies $<10^{13}$ eV.

If the CR trajectories were ballistic within the accretion flow, proton-proton as well as photopion interactions were highly inefficient as the MFPs for this interactions exceed the spatial domain of the considered model (40 R_g) for most of the energy range (see Fig. 3). We note however that CRs are readily trapped by the magnetic field of background environment (see Fig. 1), which favours the efficiency of CR interactions⁷.

To reproduce the VHE data of Cen A, we consider three accretion flow models, corresponding to the same mass accretion rate but with different photon field profiles, which are obtained using $T_p/T_e=125$, 190, and 240. For each model, we emulate a continuous injection of CRs by simulating four burst-like injection of CRs, each one within the GRMHD snapshots at $t_i=3440$, 3520, 3600, and 3680 ct/R_g (similarly to the CR simulations in [27]). We then calculate the observed fluxes of gamma-rays as $vF_v=(4\pi R_s^2)^{-1}\varepsilon^2\dot{N}_\varepsilon/\Delta\varepsilon$ (erg s⁻¹ cm⁻²), where $R_s=3.8$ Mpc is the distance from CenA to us, $\Delta\varepsilon$ is the size of the energy bin, and \dot{N}_ε is the number of photons

⁶We note that this synchrotron photons have energies < 100 GeV, and in this work we are mainly interested in modelling the VHE region of the SED. Tracking the synchrotron photons to low energies is computationally expensive for CRPropa simulations, where the trajectory of every particle generated within the accretion flow zone is followed.

⁷Consider for instance the Larmor radius of a PeV proton in the presence of a magnetic field of 10^2 G: $R_L \simeq 3.3 \times 10^6 (E_p/\text{GeV})(\text{G/B})$ cm $\simeq 10^{10}$ cm $\simeq 10^{-2} R_p$.

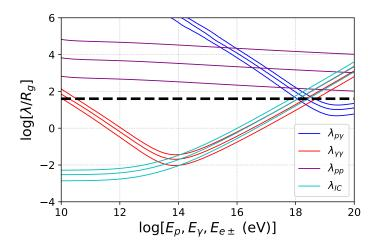


Figure 3: MFPs for interactions of particles and photons as a function of their energy, employed in the simulations performed with the CRPropa 3 code (see text). The MFPs are calculated with the gas density and the photon field of the accretion flow snapshot shown in Figs. 1 and 2. For the photon-pion ($\lambda_{p\gamma}$), pair production ($\lambda_{\gamma\gamma}$), and inverse Compton (λ_{IC}) interactions, the different curves are calculated at the $\theta=45^{\circ}$ polar angle, and at 20 (lower-most), 30 (middle) and 40 R_g (upper-most) from the central BH. For the proton-proton interaction (λ_{pp}) the different curves are calculated with the maximum gas density (lower-most), and with the 0.1 (middle), and 0.01 (upper-most) fractions of the maximum gas density. The black dashed line represents the size of the accretion flow zone ($40~R_g$).

per unit time within the energy bin ε that leave the spherical detection boundary at $40R_g$. The rate of escaping photons is calculated as $\dot{N}_{\varepsilon} = \frac{1}{\Delta t} \sum_{i=1}^{4} N_{\varepsilon,i}$, where $N_{\varepsilon,i}$ are the number of photons within the energy bin ε , arriving at the detection boundary (at $40R_g$), and produced by the burst-like simulation of CRs injected within the snapshot at the time t_i . $\Delta t = 320R_g$ is the time interval during which the code register the arrivals of particles/photons at the spherical boundary, produced by all the burst-like CR injection events.

In all background models, we only consider CR protons for simplicity, injecting them with a power-law energy distribution with exponential cut-off $dN/d\varepsilon \propto \varepsilon^{-\kappa} \exp\{-\varepsilon/\varepsilon_{cut}\}$. According to the analytical calculations of [15], the acceleration rate by magnetic reconnection is balanced by CR energy losses at $\sim 3 \times 10^{17}$ eV for parameters corresponding to Cen A (see their Fig.3). On the other hand, [38] show that a similar acceleration mechanism driven by reconnection can accelerate CRs up to 10 PeV in typical active galactic nuclei hosting hot accretion flows. We then choose the intermediate value of $\varepsilon_{cut} = 5 \times 10^{16}$ eV for the cut-off energy in our models. For the minimum energy of CR injection we choose the value of $\varepsilon_{min} = 10^{13}$ eV, which gives the best results to reproduce, or partially reproduce the VHE data.

The calculated SED of these models is shown in Fig. 4 and the associated neutrino emission in Fig. 5. The power-law index κ , the power of injected CRs W_{CR} , and the power of CRs that escape the spherical detection boundary W_{esc} (at $40R_g$), are listed Table 1 for each emission model. In this table we also compare the CR power W_{CR} with the magnetic reconnection power W_{rec} and with the accretion power $\langle \dot{M}_{acc} \rangle c^2$. The magnetic reconnection power is calculated as a function

Table 1: Model parameters of the calculated VHE SED shown in Fig. 4. All the models correspond to a mass accretion rate of $\langle \dot{M}_{acc} \rangle = 1.3 \times 10^{-3} \ \mathrm{M_{\odot}} \ \mathrm{yr^{-1}}$ and a CR injection spectrum $dN_{CR}/d\varepsilon \propto \varepsilon^{-\kappa} \exp\{-\varepsilon/\varepsilon_{cut}\}$, with $\varepsilon_{min} = 10^{13} \ \mathrm{eV}$ and $\varepsilon_{cut} = 5 \times 10^{16} \ \mathrm{eV}$.

Model	T_p/T_e	W_{CR} [erg s ⁻¹]	K	W_{CR}/W_{rec}	$W_{CR}/\langle \dot{M_{acc}} \rangle c^2$	W_{esc} [erg s ⁻¹]
m1	125	2×10^{43}	1.3	13.2	2.7×10^{-1}	1.9×10^{42}
m2	190	4×10^{42}	1.0	2.4	5.4×10^{-2}	1.2×10^{41}
m3	240	9×10^{41}	1.0	0.3	1.2×10^{-2}	2.6×10^{40}

of the accretion rate and the proton-to-electron temperature of the accretion plasma, following the analytical model of [21]:

$$W_{rec} = 1.52 \times 10^{42} f\left(\frac{\dot{M}_{acc}}{M_{\odot} \text{yr}^{-1}}\right) \left(\frac{T_p}{T_e}\right) \text{erg s}^{-1},$$
 (3.1)

where f is a combination of dimensionless factors⁸ and here we adopt the value f = 5.

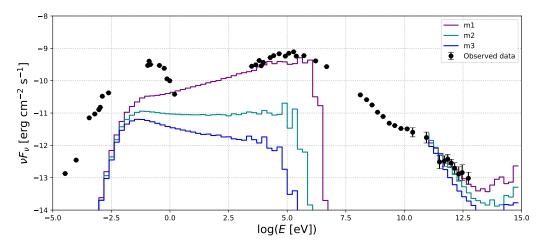


Figure 4: SED of Cen A. The histograms at energies $<10^{7.5}$ eV are calculated with the grmonty code. The histograms at VHE bands are obtained from the CRPropa simulations described in Section 3. The parameters of the SED models are specified in Table 1. The observed points at energies $>10^{7.5}$ eV are taken from [1], which are derived from *Fermi-LAT* and HESS data. The radio to MeV data points are adapted from [1], which are taken at the same time from [39] and [40] (radio to optical), [41] (18 keV-8 MeV) and, [42] (1-30 MeV).

4. Summary and Discussion

We investigate the scenario where the VHE of radio-galaxies is produced by turbulent magnetic reconnection in the BH accretion flow. To do this, we simulate the interaction of CRs with the

⁸We define $f \equiv A\Gamma^{-1}(11.5\alpha^{10/3} + 14.89)^{1/2}$, being *A* the ratio of the height to the radius of the magnetic reconnection zone, $\Gamma^{-1} = [1 + (v_A/c)^2]^{1/2}$ the relativistic correction factor of the Alfven velocity, and α the viscosity parameter. See [21] for details.

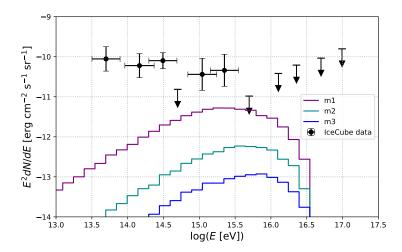


Figure 5: Neutrino emission models associated with the VHE SED models for Cen A in Fig. 4. The IceCube data [43] is shown for comparison.

BH accretion flow combining (i) numerical GRMHD, (ii) leptonic radiative transfer, and (iii) Monte Carlo propagation of CR plus electromagnetic cascades within the accretion flow zone which, based on analytical and numerical results, subject to fast reconnection driven by turbulence (see [25] and [24] for details). We then compare the power of CRs required to reproduce the VHE data, with the magnetic reconnection power given by the analytical model of [21].

Here we apply our approach to model the VHE emission of Cen A and consider three accretion flow models corresponding to a fixed value of the accretion rate and different values of the T_p/T_e ratio giving different photon field profiles (see Table 1 and Fig. 4). Less power of CR injection is required to match data points in the VHE regime for background models with lower photon field densities (see Table 1.). This is naturally expected as weaker radiation fields imply less absorption of VHE γ -rays. From the models presented in this work, only the model m3 is consistent with the magnetic reconnection power (i.e., satisfying the condition $W_{CR}/W_{rec} < 1$). This emission model matches only two points of the VHE data and partially contributes to the rest of the VHE tail. The leptonic soft radiation of this model m3 do not contribute substantially to the radio-GeV emission, which is in agreement with the picture where the radio-GeV data of Cen A is produced in the subparsec jet by SSC of a single electron population ([44], [45], [46]). Furthermore, the neutrino flux associated to the model m3 is well below the upper limits predicted by the IceCube extragalactic diffuse emission, which is more realistic for a single source in comparison with the neutrino fluxes of the models m2 and m3. This is simply because the contribution of photo-pion interactions to neutrino production is diminished as the radiation field is lower. We then conclude that CRs accelerated by magnetic reconnection are able to partially contribute to the current VHE data of Cen A with γ -rays produced within the accretion flow, provided that this accreting plasma makes no substantial contribution to the radio-GeV observed emission.

As described in the previous section, the neutrino and VHE radiation fluxes are calculated by simulating hadronic interactions and electromagnetic cascading inside a spherical boundary at 40 R_g from the BH. Beyond this detection boundary no further emission and absorption processes are

considered. However, further interactions of the CRs that escape this detection boundary might contribute to the observed gamma-ray and neutrinos fluxes. Particularly, interactions with the circumnuclear disk (CND) that surrounds the core of Cen A ([47], [48], [49]), might appear as core emission if these interactions take place along our line of sight. The CND is observed with a projected size of $\sim 200 \times 400$ pc [34], and has regions with densities of $\sim 10^{3-5}$ cm⁻³ ([50]). The mean-free-path of CRs travelling inside the CND could then be of $\sim 10^3$ pc and thus, a nonnegligible fraction the CRs escaping the accretion zone might produce γ -rays within this gaseous structure. This propagation effect will be investigated in a forthcoming paper to complete the study on the VHE emission of Cen A initiated in this proceeding.

5. Acknowledgments

We acknowledge support from the Brazilian agencies FAPESP (grant 2013/10559-5) and CNPq (grant 308643/2017-8). The simulations presented in this lecture have made use of the computing facilities of the GAPAE group (IAG-USP) and the Laboratory of Astroinformatics IAG/USP, NAT/Unicsul (FAPESP grant 2009/54006-4). RAB is supported by the FAPESP grant 2017/12828-4 and JCRR by the FAPESP grant 2017/12188-5.

References

- [1] H.E.S.S. Collaboration, H. Abdalla, A. Abramowski, F. Aharonian, F. Ait Benkhali, E. O. Angüner et al. *The γ-ray spectrum of the core of Centaurus A as observed with H.E.S.S. and Fermi-LAT*, *A&A* **619** A71 (2018) [1807.07375].
- [2] F. Aharonian, A. Akhperjanian, M. Beilicke, K. Bernlöhr, H.-G. Börst, H. Bojahr et al. *Is the giant radio galaxy M 87 a TeV gamma-ray emitter?*, *A&A* **403** L1 (2003) [astro-ph/0302155].
- [3] J. Aleksić, L. A. Antonelli, P. Antoranz, M. Backes, J. A. Barrio, D. Bastieri et al. *Detection of Very High Energy γ-ray Emission from the Perseus Cluster Head-Tail Galaxy IC 310 by the MAGIC Telescopes*, *ApJL* **723** L207 (2010) [1009.2155].
- [4] J. Aleksić, E. A. Alvarez, L. A. Antonelli, P. Antoranz, M. Asensio, M. Backes et al. *Detection of very-high energy γ-ray emission from NGC 1275 by the MAGIC telescopes*, *A&A* **539** L2 (2012) [1112.3917].
- [5] R. Mukherjee VERITAS discovery of VHE emission from the FRI radio galaxy 3C 264, The Astronomer's Telegram 11436 (2018).
- [6] H.E.S.S. Collaboration, H. Abdalla, A. Abramowski, F. Aharonian, F. Ait Benkhali, A. G. Akhperjanian et al. *H.E.S.S. discovery of very high energy γ-ray emission from PKS 0625-354*, *MNRAS* **476** 4187 (2018) [1802.07611].
- [7] F. Rieger and A. Levinson Radio Galaxies at VHE Energies, Galaxies 6 116 (2018) [1810.05409].
- [8] S. Colafrancesco, P. Marchegiani and P. Giommi *Disentangling the gamma-ray emission of NGC 1275 and that of the Perseus cluster*, *A&A* **519** A82 (2010) [1006.2333].
- [9] J. Aleksić, S. Ansoldi, L. A. Antonelli, P. Antoranz, A. Babic, P. Bangale et al. *Contemporaneous observations of the radio galaxy NGC 1275 from radio to very high energy γ-rays*, *A&A* **564** A5 (2014) [1310.8500].

- [10] IceCube Collaboration, M. G. Aartsen, M. Ackermann, J. Adams, J. A. Aguilar, M. Ahlers et al. *Multimessenger observations of a flaring blazar coincident with high-energy neutrino IceCube-170922A*, *Science* **361** 1378 (2018) [1807.08816].
- [11] F. Lucarelli, M. Tavani, G. Piano, A. Bulgarelli, I. Donnarumma, F. Verrecchia et al. AGILE Detection of Gamma-Ray Sources Coincident with Cosmic Neutrino Events, Ap.J 870 136 (2019) [1811.07689].
- [12] M. M. Reynoso, M. C. Medina and G. E. Romero *A lepto-hadronic model for high-energy emission from FR I radiogalaxies*, *A&A* **531** A30 (2011) [1005.3025].
- [13] N. Fraija and A. Marinelli *Neutrino*, *γ-Ray, and Cosmic-Ray Fluxes from the Core of the Closest Radio Galaxies*, *ApJ* **830** 81 (2016) [1607.04633].
- [14] M. Petropoulou, E. Lefa, S. Dimitrakoudis and A. Mastichiadis *One-zone synchrotron self-Compton model for the core emission of Centaurus A revisited*, *A&A* **562** A12 (2014) [1311.1119].
- [15] B. Khiali, E. M. de Gouveia Dal Pino and H. Sol *Particle Acceleration and gamma-ray emission due to magnetic reconnection around the core region of radio galaxies, arXiv e-prints* 1504.07592 (2015) [1504.07592].
- [16] B. Khiali and E. M. de Gouveia Dal Pino High-energy neutrino emission from the core of low luminosity AGNs triggered by magnetic reconnection acceleration, MNRAS 455 838 (2016) [1506.01063].
- [17] E. M. de Gouveia Dal Pino and A. Lazarian *Production of the large scale superluminal ejections of the microquasar GRS 1915+105 by violent magnetic reconnection, A&A* 441 845 (2005).
- [18] E. M. de Gouveia Dal Pino, P. P. Piovezan and L. H. S. Kadowaki *The role of magnetic reconnection on jet/accretion disk systems*, *A&A* **518** A5 (2010) [1005.3067].
- [19] G. Kowal, E. M. de Gouveia Dal Pino and A. Lazarian Magnetohydrodynamic Simulations of Reconnection and Particle Acceleration: Three-dimensional Effects, ApJ 735 102 (2011) [1103.2984].
- [20] G. Kowal, E. M. de Gouveia Dal Pino and A. Lazarian Particle Acceleration in Turbulence and Weakly Stochastic Reconnection, Physical Review Letters 108 241102 (2012) [1202.5256].
- [21] C. B. Singh, E. M. de Gouveia Dal Pino and L. H. S. Kadowaki *On the Role of Fast Magnetic Reconnection in Accreting Black Hole Sources*, *ApJL* **799** L20 (2015) [1411.0883].
- [22] L. H. S. Kadowaki, E. M. De Gouveia Dal Pino and J. M. Stone *MHD Instabilities in Accretion Disks* and Their Implications in Driving Fast Magnetic Reconnection, ApJ 864 52 (2018) [1803.08557].
- [23] M. Petropoulou and L. Sironi *The steady growth of the high-energy spectral cut-off in relativistic magnetic reconnection, MNRAS* **481** 5687 (2018) [1808.00966].
- [24] L. H. S. Kadowaki PoS BHCB2018 (2019).
- [25] E. M. de Gouveia Dal Pino*PoS BHCB2018* (2019).
- [26] J. C. Rodríguez-Ramírez, E. M. de Gouveia Dal Pino and R. Alves Batista *Neutrino and γ-ray Emission from the Core of NGC1275 by Magnetic Reconnection: GRMHD Simulations and Radiative Transfer/Particle Calculations, arXiv e-prints 1811.02812* (2018) [1811.02812].
- [27] J. C. Rodríguez-Ramírez, E. M. de Gouveia Dal Pino and R. Alves Batista *VHE emission from magnetic reconnection in the RIAF of SgrA**, *Submitted to ApJ* (2019).

- [28] C. F. Gammie, J. C. McKinney and G. Tóth *HARM: A Numerical Scheme for General Relativistic Magnetohydrodynamics*, *ApJ* **589** 444 (2003) [astro-ph/0301509].
- [29] J. C. Dolence, C. F. Gammie, M. Mościbrodzka and P. K. Leung *grmonty: A Monte Carlo Code for Relativistic Radiative Transport*, *ApJS* **184** 387 (2009) [0909.0708].
- [30] A. Tchekhovskoy, R. Narayan and J. C. McKinney *Efficient generation of jets from magnetically arrested accretion on a rapidly spinning black hole*, MNRAS **418** L79 (2011) [1108.0412].
- [31] J. C. McKinney, A. Tchekhovskoy and R. D. Blandford *General relativistic magnetohydrodynamic simulations of magnetically choked accretion flows around black holes*, MNRAS **423** 3083 (2012) [1201.4163].
- [32] M. O' Riordan, A. Pe'er and J. C. McKinney *Observational Signatures of Mass-loading in Jets Launched by Rotating Black Holes*, *ApJ* **853** 44 (2018) [1711.04691].
- [33] M. O' Riordan, A. Pe'er and J. C. McKinney *Jet Signatures in the Spectra of Accreting Black Holes*, *ApJ* **819** 95 (2016) [1510.08860].
- [34] D. Espada, S. Matsushita, A. Peck, C. Henkel, D. Iono, F. P. Israel et al. *Disentangling the Circumnuclear Environs of Centaurus A. I. High-Resolution Molecular Gas Imaging*, *ApJ* **695** 116 (2009) [0901.1656].
- [35] S. M. Ressler, A. Tchekhovskoy, E. Quataert, M. Chandra and C. F. Gammie *Electron* thermodynamics in GRMHD simulations of low-luminosity black hole accretion, MNRAS **454** 1848 (2015) [1509.04717].
- [36] M. Mościbrodzka, H. Falcke and H. Shiokawa *General relativistic magnetohydrodynamical simulations of the jet in M* 87, A&A 586 A38 (2016) [1510.07243].
- [37] R. Alves Batista, A. Dundovic, M. Erdmann, K.-H. Kampert, D. Kuempel, G. Müller et al. *CRPropa* 3 a public astrophysical simulation framework for propagating extraterrestrial ultra-high energy particles, *JCAP* 5 038 (2016) [1603.07142].
- [38] S. S. Kimura, K. Tomida and K. Murase *Acceleration and escape processes of high-energy particles in turbulence inside hot accretion flows*, *MNRAS* **485** 163 (2019) [1812.03901].
- [39] R. Ojha, M. Kadler, M. Böck, R. Booth, M. S. Dutka, P. G. Edwards et al. *TANAMI: tracking active galactic nuclei with austral milliarcsecond interferometry*. *I. First-epoch 8.4 GHz images*, *A&A* **519** A45 (2010) [1005.4432].
- [40] K. Meisenheimer, K. R. W. Tristram, W. Jaffe, F. Israel, N. Neumayer, D. Raban et al. *Resolving the innermost parsec of Centaurus A at mid-infrared wavelengths*, A&A 471 453 (2007) [0707.0177].
- [41] H. Steinle, K. Bennett, H. Bloemen, W. Collmar, R. Diehl, W. Hermsen et al. *COMPTEL* observations of Centaurus A at MeV energies in the years 1991 to 1995, A&A 330 97 (1998).
- [42] H. Steinle Centaurus A at Hard X-Rays and Soft Gamma-Rays, PASA 27 431 (2010) [0912.2818].
- [43] M. G. Aartsen, M. Ackermann, J. Adams, J. A. Aguilar, M. Ahlers, M. Ahrens et al. *Observation of High-Energy Astrophysical Neutrinos in Three Years of IceCube Data*, *Physical Review Letters* 113 101101 (2014) [1405.5303].
- [44] M. Chiaberge, A. Capetti and A. Celotti *The BL Lac heart of Centaurus A*, MNRAS **324** L33 (2001) [astro-ph/0105159].
- [45] A. A. Abdo, M. Ackermann, M. Ajello, W. B. Atwood, L. Baldini, J. Ballet et al. *Fermi Large Area Telescope View of the Core of the Radio Galaxy Centaurus A*, *ApJ* **719** 1433 (2010) [1006.5463].

- [46] M. J. Burke, E. Jourdain, J.-P. Roques and D. A. Evans *The Hard X-Ray Continuum of Cen A Observed With INTEGRAL SPI*, *ApJ* **787** 50 (2014) [1404.2287].
- [47] R. Morganti, T. Oosterloo, C. Struve and L. Saripalli *A circumnuclear disk of atomic hydrogen in Centaurus A*, *A&A* **485** L5 (2008) [0805.1627].
- [48] F. P. Israel, R. Güsten, R. Meijerink, A. F. Loenen, M. A. Requena-Torres, J. Stutzki et al. *The molecular circumnuclear disk (CND) in Centaurus A. A multi-transition CO and [CI] survey with Herschel, APEX, JCMT, and SEST, A&A* **562** A96 (2014) [1402.0999].
- [49] D. Espada, S. Matsushita, R. E. Miura, F. P. Israel, N. Neumayer, S. Martin et al. *Disentangling the Circumnuclear Environs of Centaurus A. III. An Inner Molecular Ring, Nuclear Shocks, and the CO to Warm H*₂ *Interface*, *A&A* 843 136 (2017) [1706.05762].
- [50] F. P. Israel, R. Güsten, R. Meijerink, M. A. Requena-Torres and J. Stutzki *The outflow of gas from the Centaurus A circumnuclear disk. Atomic spectral line maps from Herschel/PACS and APEX*, A&A 599 A53 (2017) [1611.05868].