Payoff Dynamics Model and Evolutionary Dynamics Model: Feedback and Convergence to Equilibria

Shinkyu Park, Nuno C. Martins, and Jeff S. Shamma

Abstract—This article puts forth a unifying framework, including new results, to model and analyze the dynamics of the noncooperative strategic interactions among the members of a large population. In doing so, we also provide a wide-ranging survey, using a formalism accessible to a control systems audience, of the most relevant concepts and methods previously published in the economics and evolutionary biology literature. Our technical framework presumes that each member of the population, which we refer to as an agent, selects one strategy at a time out of a finite set. The agents are nondescript, and their strategy choices are described by the so-called population state vector, whose entries are the portions of the population selecting each strategy. Likewise, each entry of the so-called payoff vector is the reward attributed to a strategy.

We consider that a finite-dimensional nonlinear dynamical system, denoted as a payoff dynamics model (PDM), specifies a mechanism that determines the payoff as a causal map of the population state. A bounded-rationality protocol, which is often inspired on evolutionary biology principles, governs how each agent continually revises its strategy based on complete or partial knowledge of the population state and payoff. The population is protocol-homogeneous but is otherwise strategy-heterogeneous considering that the agents are allowed to select distinct strategies concurrently. A stochastic mechanism determines the instants when agents revise their strategies, but we consider that the population is large enough that, with high probability, the population state can be approximated with arbitrary accuracy uniformly over any finite horizon by a so-called (deterministic) mean population state.

We propose an approach that takes advantage of passivity principles to obtain sufficient conditions determining, for a given protocol and PDM, when the mean population state is guaranteed to converge to a meaningful set of equilibria, which could be either an appropriately defined extension of Nash's for the PDM or a perturbed version of it. By generalizing and unifying previous work, our framework also provides a foundation for future work. We specialize our results for well-known protocols and a class of PDM that includes as particular cases the payoff mechanisms proposed in previous work to model learning, inertia, and anticipation.

Index Terms—Population games, game theory, passivity, Nash equilibrium, evolutionary dynamics, Lyapunov stability, optimization

I. INTRODUCTION

We report on a theoretical framework and analytic methods to determine the time-evolution of the strategy choices, out of a finite set with n elements, by the members of a large population in response to a payoff mechanism. Although we assume that there is a single population, the techniques and methods put forth in this article can be readily adapted to the multi-population case [1], [2].

We adopt the evolutionary dynamics paradigm welldocumented in [3]-[5] according to which the members of the population, which we call agents, repeatedly revise their strategy choices according to a given mechanism modeled by a so-called revision protocol (protocol for short). The population is protocol-homogeneous because all of its agents follow the same revision mechanism, but is otherwise strategyheterogeneous considering that the agents are allowed to concurrently select distinct strategies. Although mixed strategies are not allowed as each agent chooses exactly one strategy at every instant, the protocol may be probabilistic when the revision mechanism involves randomization. The identity of each agent is unimportant, and consequently all the information that is relevant, at any given instant, is encapsulated in the so-called population state vector whose entries quantify the portions of the population adopting each strategy. Henceforth, we refer to the set of all possible population states, or equivalently the state space, as the strategy profile set. Hence, every strategy profile is a vector with n nonnegative entries adding up to the so-called population mass m.

In most related prior work, a so-called *population game* [6] determines at any given instant the n-dimensional payoff vector, which quantifies the reward associated with each strategy, as a function of the population state. A population game may represent a pricing scheme that is implemented by a coordinator, or it may model a payoff mechanism resulting from the interactions among the agents and with the environment. Examples include congestion population games for traffic assignment [7], [8] and others, such as with wars of attrition [9], that are obtained by matching of a stage normalform game. The set of Nash equilibria of a population game can be functionally defined in the usual way, and may be interpreted in the mass-action sense discussed in [10], which was originally suggested in [11].

Shinkyu Park is with the Department of Mechanical and Aerospace Engineering, Princeton University, Princeton, NJ 08544, USA. shinkyu@princeton.edu

Nuno Miguel Lara Cintra Martins is with the Department of Electrical and Computer Engineering and the Institute for Systems Research, University of Maryland, College Park, MD 20742, USA. nmartins@umd.edu

Jeff S. Shamma is with King Abdullah University of Science and Technology (KAUST), Computer, Electrical and Mathematical Science and Engineering Division (CEMSE), Thuwal 23955-6900, Saudi Arabia.jeff.shamma@kaust.edu.sa

A. Population games, protocols and stability

Our work focuses on the protocol classes surveyed in [4], [5], which are inspired, to a great extent, on elementary bounded rationality mechanisms of evolutionary biology [12]. As is explained in $[4, \S 2.3]$ and [13], the protocol models how much each agent knows about the payoff vector and the population state, and how it uses the available information to revise its strategy. Consequently, under the widelyused assumption that agents revise their strategies at times determined by a Poisson process, the resulting population state can be viewed as the Markov process associated with the system formed by the feedback interconnection between the evolutionary dynamics specified by the protocol and the population game. The analysis in [14], which shows that the evolutionarily stable strategies (ESS) characterized in [15] are local attractors for the expectation of the population state, motivated the subsequent early work summarized in [6] exploring a Markovian approach to establish in a probabilistic sense that in the long run the population state remains near, and in some cases converges to, certain Nash equilibria. Furthermore, the concept of stochastically stable set was defined and characterized in [16] to account for the effect of persistent stochastic perturbations and [17] extended these notions to examine equilibrium selection.

B. Mean population sate and deterministic payoff

In this article, we consider the case in which the population size is large enough that Khinchin's law of large numbers can be invoked to conclude that realizations of the population state at each instant will remain close to its expected value with high probability. This justifies our decision to focus on the so-called *mean population state*, which akin to the approach in [14] represents the expectation of the population state that can be obtained as the deterministic solution of a system of ordinary differential equations.

Likewise, we restrict our analysis to *deterministic payoffs* that are obtained in terms of the mean population state according to a soon to be described payoff dynamics model (PDM) of which population games are a particular case. As we argue precisely in $\S V$, the deterministic payoff will approximate the payoff of an associated finite population formulation with increasing fidelity as the size of the population tends to infinity.

1) Nash equilibria of population games and long term behavior of the mean population state: Before we outline our main contributions, we proceed to surveying a few existing concepts and convergence results for the particular case in which a population game governs the deterministic payoff. In this context, the set of ordinary differential equations governing the mean population state, and consequently also the payoff, is commonly referred to as *mean dynamic*.

As is discussed in [18] for a general class of protocols and population games, and further refined in [19], results in [20] guarantee that the mean population state approximates the population state with arbitrary accuracy uniformly over any given finite time horizon with probability approaching one as the number of agents tends to infinity, which highlights the importance of analyzing the long-term evolution of the mean population state and characterizing the associated globally attracting sets. Notably, the time horizon in the uniform approximation results reported in [18], [19] can be selected large enough to guarantee that with high probability the population state of a sufficiently large population will tend to the smallest globally attractive set. As noted in [6], this conclusion has special relevance when a subset of Nash equilibria is globally attractive. It demonstrates the interesting fact that, even though the agents follow simple bounded rationality protocols that do not require knowledge of the structure of the population game, the population is still capable of self-organizing in a way that the population state tends to a subset of Nash equilibria. This not only reinforces the importance of the mass-action interpretation of Nash equilibria, but it also justifies regarding the globally attractive subsets of Nash equilibria as reliable predictors of the long-term behavior of the population.

In many cases of interest it is possible to construct a Lyapunov function [21] establishing that the entire set of Nash equilibria is globally asymptotically stable and hence also attractive. The historical perspective and analysis in [22] popularized and fostered very significant work that uses the Lyapunov approach in conjunction with the positive correlation and Nash stationarity concepts, which are particularly insightful in the context of evolutionary dynamics, to establish global attractivity or, in some cases, global asymptotic stability of the Nash equilibrium set for widely-used protocols and population game classes, such as potential [23], [24] and contractive¹ games [26]. Of key importance in [23], [26] is the fact that, for a given constant payoff, the mean population state governed by a Nash stationary protocol is also constant if and only if it is a best response, which establishes an equivalence between the rest points of the mean dynamic and the Nash equilibria of the population game. The concepts of Nash stationarity and positive correlation are also explained in detail in [4, Chapter 5], where they are viewed as properties of the mean dynamic associated with each protocol. Instead, here we adopt the convention, which will be useful later on, of viewing Nash stationarity and positive correlation as properties of the protocol.

Theorems [4, 12.B.3] and [4, 12.B.5], which are derived from work in [27] and [28], offer yet another rationale associating a globally asymptotically stable set of equilibria of the mean dynamic, when one exists, with the long-term behavior of the population state for large populations. More specifically, these results ascertain under unrestrictive conditions that the measure, with respect to the stationary distribution of the population state, tends to one within any open set containing a globally asymptotically stable set as the population size tends to infinity. This implies that as the population grows, the stationary distribution of the population state tends to concentrate around the smallest globally asymptotically stable set.

¹This class of population games is also referred to as "stable" in [25]. Following the recent naming convention in [3], we prefer to use the qualifier "contractive" to avoid confusion with other concepts of stability used throughout the article. Similarly, we will use "strictly contractive" to qualify a population game that would be "strictly stable" according to [25].

C. Outline of key concepts and methods

From a dynamical systems theory perspective [21], [29], a population game would be qualified as *memoryless* because it acts as an instantaneous map from the mean population state to the deterministic payoff vector. Consequently, population games cannot capture dynamics in the payoff mechanism such as when there is inertia or anticipation effects in the agents' perception of the reward for each strategy.

The following are the main contributions of this article:

- (i) In §II-A, we propose a class of payoff dynamics models (PDM) that includes as particular cases the dynamically modified payoffs analyzed in [30], of which the socalled smoothed and anticipatory payoff modifications modeling inertia and anticipatory effects, respectively, are examples. According to our formulation, each PDM is associated with a so-called *stationary* population game that determines the deterministic payoff in the stationary regime characterized by when the mean population state converges as time tends to infinity.
- (ii) Given a PDM and a protocol satisfying Nash stationarity, in §VII we provide sufficient conditions determining when the set of Nash equilibria of the stationary population game is either globally asymptotically stable or globally attractive. We also specialize our results for the classes of integrable excess payoff target and impartial pairwise comparison protocols, of which the Brown-von Neumann-Nash and Smith protocols are, respectively, well-known examples.
- (iii) In §VIII, we obtain sufficient conditions similar to those in (ii) for perturbed best response protocols, for which Nash stationarity does not hold. In this case, the conditions determine when a perturbed equilibrium set, which can be viewed as an approximation of Nash's, is either globally asymptotic stable or globally attractive.
- (iv) In §IX, we determine the parameters of a PDM class, whereof the smoothed and anticipatory dynamically modified payoff considered in [30] are particular cases, under which the sufficient conditions outlined in (i) and (ii) are satisfied. This includes cases in which the stationary population game is either affine, but unlike what is assumed in [30] may not be strictly contractive, or has a strictly concave potential.

Outline of our technical approach: We establish the results in (i) - (iv) by recognizing that in our paradigm the mean population state and the deterministic payoff are governed by the mean closed loop model, which is precisely defined in §II-C as the feedback interconnection between the PDM and the so-called <u>evolutionary dynamics model</u> (EDM) that captures the strategy revision dynamics as specified by the protocol.

As we discussed in §I-B1 for the case in which the payoff is determined by a population game, Lyapunov functions [21] are often used to establish convergence towards certain equilibria of the mean dynamic. The typical argument follows techniques derived from the classical principles in [31]. However, these techniques are not immediately applicable to our formulation because the deterministic payoff is no longer a memoryless function of the mean population state, which can no longer be characterized as a solution of the mean dynamic. Instead we resort to a well-known compositional approach [32] rooted on passivity principles with which convergence properties for the mean closed loop model can be ascertained by separately establishing certain passivity properties of the EDM and the PDM. More specifically, the search for a Lyapunov function, which was central for establishing convergence to equilibria of the mean dynamic, is superseded in our context by the construction of certain types of storage functions for the EDM and the PDM.

Although the aforementioned passivity-based methodology, including the construction of storage functions for the individual blocks of a feedback loop to ascertain its stability [33], has been widely used [34], we propose our own form of passivity inspired on the approach in [30], which is both equilibrium independent and is compatible with the EDM and PDM classes we are interested in. In §VI we introduce the passivity concepts used throughout the article. It includes in §VI-D a comparison with the related concepts of equilibrium independent passivity [32], differential passivity [35], [36] and incremental passivity [37].

Most of the key results presented here date back to [38], and preliminary versions of the results in this article were reported in [39], [40].

D. Structure of the article

Besides the introduction, the article has nine sections briefly described as follows:

- In §II we start by describing key preliminary concepts, including the detailed definitions of PDM, EDM and the mean closed loop model. The section includes 3 examples on decision-making in large populations to which our results is applicable, and it concludes with an overarching problem formulation that motivates the results derived throughout the paper.
- The examples discussed in §III illustrate applications of particular instances of the framework considered here

 such as when the PDM is a population game – to engineering problems.
- In §IV we provide a comparison among evolutionary games, population games – which we generalize here – and mean field games.
- Using an explicit finite population framework, in §V we ascertain that the mean population state and deterministic payoff resulting from solutions of the mean closed loop model indeed approximate the population state and the payoff with arbitrary fidelity over any finite time horizon uniformly, as the number of agents tends to infinity.
- In \S VI we introduce the main concepts used throughout the article to characterize relevant passivity properties for any given PDM and EDM. More specifically, we define δ -passivity allowing a possible surplus and δ antipassivity admitting a possible deficit for an EDM and PDM, respectively. A weak version of δ -antipassivity is also proposed and invoked in Lemma 1 to ascertain sufficient conditions that will be used in \S VII and \S VIII to establish global attractivity results.

- A detailed analysis in §VII for the case in which the EDM satisfies Nash stationarity leads to methods to determine whether the set of Nash equilibria of the stationary game associated with a given PDM is globally attractive or globally asymptotically stable. We also specialize our results for the integrable excess payoff target (EPT) and impartial pairwise comparison (IPC) protocols.
- In \S VIII we present results that are analogous to \S VII for perturbed best response (PBR) protocols. In addition, we establish a fundamental trade-off according to which a perturbed equilibrium set is globally attractive even when the PDM has a δ -antipassivity deficit provided that it is no larger than the δ -passivity surplus of the EDM. This trade-off is not possible in the context of \S VII because, as is shown in [40, Corollary IV.3], any EDM stemming from an EPT or IPC protocols never have a positive δ -passivity surplus.
- In §IX we propose the so-called smoothing-anticipatory PDM class and characterize its δ -antipassivity properties. We also include examples illustrating how the δ -antipassive properties of the aforementioned PDM can be used in conjunction with the results in §VII or §VIII to establish global stability of the Nash equilibria of the stationary game or a perturbed version, respectively.
- In SX, we provide numerical examples and simulations to demonstrate application of our framework and key stability results to large population decision-making problems. In particular, using the examples, we qualitatively examine the effects of payoff anticipation and smoothing on convergence properties of mean closed loop models, and investigate the role of the δ -passivity surplus in establishing stability of Nash equilibria.

II. PRELIMINARY CONCEPTS AND PROBLEM FORMULATION

Before we specify the class of problems considered throughout this article, we proceed to defining and discussing basic properties of the sets and maps needed for our analysis.

In §II-A, we will propose a class of payoff dynamics models (PDM) comprising a state that evolves in (continuous) non-negative real-valued time $\mathbb{T} = \mathbb{R}_+$. In our single-population framework, the strategy profile set is specified as follows:

$$\mathbb{X} \stackrel{\text{def}}{=} \left\{ z \in \mathbb{R}^n_+ \ \left| \ \sum_{j=1}^n z_j = m \right. \right\} \right\}$$

where n is the number of strategies and m is the population mass. Every element of X is interpreted as a n-tuple representing the portions of the population adopting each strategy.

For any vector r in \mathbb{R}^n , we specify the following norm:

$$\|r\| \stackrel{\text{def}}{=} \max_{1 \le i \le n} |r_i|$$

For any trajectory $v: \mathbb{T} \to \mathbb{R}^n$, we adopt the following norm

$$\|v\| \stackrel{\text{def}}{=} \sup_{t \in \mathbb{T}} \|v(t)\|$$

We restrict our analysis to trajectories in the following set:

$$\mathfrak{R}^n \stackrel{\text{def}}{=} \{ \text{All differentiable maps from } \mathbb{T} \text{ to } \mathbb{R}^n \}$$

Definition 1. We reserve $x : \mathbb{T} \to \mathbb{X}$ to denote the so-called mean population state trajectory. At a particular time t the mean population state is represented by x(t). The set of admissible mean population state trajectories \mathfrak{X} is defined as follows:

$$\mathfrak{X} \stackrel{\text{def}}{=} \left\{ x \in \mathfrak{R}^n \mid \|\dot{x}\| < \infty \text{ and } x(\tau) \in \mathbb{X}, \forall \tau \in \mathbb{T} \right\}$$

Definition 2. We use $p: \mathbb{T} \to \mathbb{R}^n$ to denote the so-called deterministic payoff trajectory. The deterministic payoff at time t is represented by p(t), whose entries ascribe a reward to each strategy. The set of possible deterministic payoff trajectories \mathfrak{P} is specified as:

$$\mathfrak{P} \stackrel{\mathrm{def}}{=} \left\{ p \in \mathfrak{R}^n \mid \|p\| < \infty \text{ and } \|\dot{p}\| < \infty \right\}$$

In $\S V$, we describe a scenario in which the mean population state and deterministic payoff are high fidelity approximations of the population state and payoff of a finite population, respectively, provided that the number of agents is sufficiently large.

We now proceed with defining the main models and concepts needed to complete the description of our framework.

A. Payoff Dynamics Model (PDM)

1 0

We start by defining population games as used in the framework described in §I-A.

Definition 3. (Population game) A population game is specified by a continuous map $\mathcal{F} : \mathbb{X} \to \mathbb{R}^n$. It determines the deterministic payoff trajectory as $p(t) = \mathcal{F}(x(t)), t \ge 0$.

An important class of population games is defined below:

Definition 4. (Contractive Population Game) A given population game $\mathcal{F} : \mathbb{X} \to \mathbb{R}^n$ is qualified as contractive if it satisfies the following condition:

$$(z-\bar{z})^T \left(\mathcal{F}(z) - \mathcal{F}(\bar{z}) \right) \le 0, \quad z, \bar{z} \in \mathbb{X}$$

The population game is said to be strictly contractive if the inequality above is strict for $z \neq \overline{z}$.

In contrast with the population game formulation in which p is obtained via a memoryless² map of x, we consider that a payoff dynamics model (PDM), as defined below, governs the deterministic payoff trajectory in terms of the mean population state trajectory.

Definition 5. (PDM) We consider that a payoff dynamics model (PDM) is defined as follows:³

.....

- (()

$$\dot{q}(t) = \mathcal{G}(q(t), u(t)) p(t) = \mathcal{H}(q(t), u(t)), \quad t \ge 0, \ q(0) \in \mathbb{R}^n, \ u \in \mathfrak{X}$$
(1)

where \mathcal{G} : $\mathbb{R}^n \times \mathbb{X} \to \mathbb{R}^n$ is Lipschitz continuous and $\mathcal{H} : \mathbb{R}^n \times \mathbb{X} \to \mathbb{R}^n$ is continuously differentiable and Lipschitz.

²Here we adopt a convention that is common in systems theory, according to which a system is called <u>memoryless</u> when the output is an instantaneous (point-wise in time) function of the input.

³For concise presentation, throughout the paper, we suppose that the dimension of the vector q(t) is set to be *n*, which is same as the number of strategies. However, the domain of q(t) may be any finite-dimensional space of real vectors.

continuous. The state-space representation (1) specifies a map from the input u and the initial condition q(0) to the state q and output p. Henceforth, we identify a PDM by the pair $(\mathcal{G}, \mathcal{H})$ that specifies it.

The PDM is a finite-dimensional dynamical system that, as we will see in §II-C, will be used in a closed loop configuration in which u is set to the mean population state trajectory x.

In addition, we require that the PDM satisfies the following assumption for reasons that will become clear in Proposition 1.

Assumption 1. (PDM Boundedness) In this article we consider that every PDM is a bounded map in the following sense:

$$\sup_{u \in \mathfrak{X}} \|q\| < \infty, \quad q(0) \in \mathbb{R}^n \tag{2}$$

where q is the solution of (1) for input u and initial condition q(0).

Remark 1. Boundedness of a PDM guarantees that for each initial condition q(0) in \mathbb{R}^n there is a finite upper-bound for ||q|| that holds for all inputs u in \mathfrak{X} . In addition, because \mathcal{G} is Lipschitz continuous, \mathcal{H} is continuously differentiable, and the elements of \mathfrak{X} are bounded, we infer that if the PDM is bounded then p, \dot{q} , and \dot{p} are also bounded, for each initial condition q(0).

We also assume that every PDM is associated with a socalled stationary population game according to the following assumption.

Assumption 2. (Stationary Population Game of a PDM)

In this article, we assume that for every PDM there is a continuous map $\overline{\mathcal{F}} : \mathbb{X} \to \mathbb{R}^n$ for which the following implication holds for any initial condition q(0) in \mathbb{R}^n :

$$\lim_{t \to \infty} \|\dot{u}(t)\| = 0 \implies \lim_{t \to \infty} \|p(t) - \bar{\mathcal{F}}(u(t))\| = 0, \quad u \in \mathfrak{X}$$
(3)

in addition, we require that the following set

$$\{(z,s) \in \mathbb{X} \times \mathbb{R}^n \mid \mathcal{H}(s,z) = \bar{\mathcal{F}}(z)\}$$

is either a compact subset of or the entire set $\mathbb{X} \times \mathbb{R}^n$. We refer to $\overline{\mathcal{F}}$ as the stationary population game of the PDM.

The following definition clarifies the way in which population games can be regarded as a particular PDM class.

Definition 6. (Memoryless PDM) Let $\mathcal{F} : \mathbb{X} \to \mathbb{R}^n$ be a continuously differentiable⁴ map that defines a population game. We refer to \mathcal{F} interchangeably as a population game or a memoryless PDM.

It suffices to choose $\mathcal{H}(s, z) = \mathcal{F}(z)$ and, although it is not necessary, adopt $\mathcal{G}(s, z) = \mathcal{F}(z) - s$ to conclude that the memoryless PDM complies with Definition 5. It also follows immediately from this construct that the stationary population game $\overline{\mathcal{F}}$ is \mathcal{F} .

Definition 7. *Given a PDM, the set of Nash equilibria of its stationary population game is defined as follows:*

$$\mathbb{NE}(\bar{\mathcal{F}}) \stackrel{\text{def}}{=} \left\{ z \in \mathbb{X} \mid z^T \bar{\mathcal{F}}(z) \ge \bar{z}^T \bar{\mathcal{F}}(z), \ \bar{z} \in \mathbb{X} \right\}$$

⁴Notice that since X is compact, continuous differentiability of \mathcal{F} implies that it is also Lipschitz continuous.

If a PDM is memoryless then $\mathbb{NE}(\bar{\mathcal{F}})$ is the Nash equilibrium set of the underlying population game \mathcal{F} .

The results in this article are valid for any PDM satisfying the assumptions above, and in §VI-B1 and §IX, we define and analyze in more detail two cases of interest.

B. Evolutionary Dynamics Model (EDM)

Our model for how the state of the population evolves over time is specified as follows.

Definition 8. (EDM) *The evolutionary dynamics of the population is specified by an evolutionary dynamics model (EDM) of the following form:*

$$\dot{x}(t) = \mathcal{V}\big(x(t), w(t)\big), \quad x(0) \in \mathbb{X}, \ t \ge 0, \ w \in \mathfrak{P} \quad (4)$$

where $\mathcal{V} : \mathbb{X} \times \mathbb{R}^n \to \mathbb{R}^n$ is a given Lipschitz continuous map that also satisfies the following constraint:

$$\mathcal{V}(z,r) \in \mathbb{TX}(z), \quad z \in \mathbb{X}, \ r \in \mathbb{R}^n$$
 (5)

where $\mathbb{TX}(z)$ is the cone of viable displacement from z specified as:

$$\mathbb{TX}(z) \stackrel{\text{def}}{=} \{ \alpha(\bar{z} - z) \mid \bar{z} \in \mathbb{X} \text{ and } \alpha \ge 0 \}, \quad z \in \mathbb{X}$$

Here, x(t) is the state, which is also the output of the model, x(0) is the initial condition, and w is the input that is typically taken to be a given deterministic payoff trajectory.

Inspired by the notation in [4], we also represent the subspace tangent to X as follows:

$$\mathbb{TX} \stackrel{\text{def}}{=} \left\{ \tilde{z} \in \mathbb{R}^n \ \middle| \ \sum_{i=1}^n \tilde{z}_i = 0 \right\}$$

Remark 2. ("EDM" versus "deterministic evolutionary dynamics") We have decided to use "evolutionary dynamics model", or EDM, to refer to (4) to distinguish it from the closely related "deterministic evolutionary dynamics" concept discussed in [4, \S 4.4], which refers to a given map from the set of population games to a set of trajectories consistent with the mean dynamic specified in [4, (M), p.124]. The fact that we can assign the deterministic payoff as the input of the EDM, irrespective of whether it is generated by a PDM or a population game, will facilitate a rigorous analysis for our framework later on.

In this article, we will consider a subclass of EDM that stems from the following class of revision protocols.

Definition 9. (Protocol) A revision protocol, or protocol for short, is specified by a Lipschitz continuous map $\mathcal{T}: \mathbb{R}^n \times \mathbb{X} \to \mathbb{R}^{n \times n}_+$. It models how members of the population revise their strategies in response to the population state and payoff. In particular, it determines the EDM as follows:

$$\mathcal{V}_i(z,r) \stackrel{\text{def}}{=} \sum_{j=1}^n z_j \mathcal{T}_{ji}(r,z) - \left(\sum_{j=1}^n \mathcal{T}_{ij}(r,z)\right) z_i,$$
$$z \in \mathbb{X}, \ r \in \mathbb{R}^n, \ 1 \le i \le n \quad (6)$$

In §II-C, we model the feedback mechanism that is established when the PDM is actually played by a population PARTIAL LIST OF BASIC NOTATION: PART I.

_		
${\cal F}$	payoff map specifying a population game.	
z	represents a given strategy profile.	
r	represents a given payoff vector.	
\mathcal{DF}	Jacobian of \mathcal{F} .	
\mathbb{TX}	subspace tangent to X.	
$\mathbb{TX}(z)$	cone tangent to X at z .	
\mathbb{T}	nonnegative continuous time algebraically equivalent to \mathbb{R}_+ .	
X	set of possible mean population state trajectories.	
x	mean population state trajectory.	
P	set of possible deterministic payoff trajectories.	
p	deterministic payoff trajectory.	
TÁBLE II		
PARTIAL LIST OF BASIC NOTATION: PART II.		

characterized by a given protocol and corresponding EDM. We also show in §V how the mean population state approximates the population state of a population with arbitrary accuracy as the number of agents tends to infinity.

Most of our basic notation is summarized in Tables I and II, while most acronyms and notation associated with EDM and PDM, some of which will be introduced later on, are summarized in Table III.

C. Solutions of the Mean Closed Loop Model

We wish to study the trajectories of the deterministic payoff and mean population state when the PDM is interconnected in feedback with an EDM. That is to say that we consider that the input of the PDM is the mean population state and, in turn, the resulting deterministic payoff is the input of the EDM (see Fig. 1). A state space closed loop model of this feedback interconnection is constructed as follows.

PDM q \mathcal{G} \mathcal{H} $\bar{\mathcal{F}}$ $\mathbb{NE}(\bar{\mathcal{F}})$	payoff dynamics model. state trajectory of the PDM. map specifying the differential equation for q . map specifying p based on q and input to the PDM. stationary population game of a PDM. set of Nash equilibria of $\overline{\mathcal{F}}$.	
EDM	evolutionary dynamics model.	
\mathcal{V}	map specifying the differential equation modeling the EDM.	
\mathcal{T}	protocol determining \mathcal{V} .	
EPT	EDM associated with an excess payoff target protocol.	
BNN	(Brown-von Neumann-Nash) particular case of EPT EDM.	
IPC	EDM associated with impartial pairwise comparison protocol	
Smith	particular case of IPC EDM.	
PBR	EDM associated with perturbed best response protocol.	
\mathcal{Q}	perturbation map associated with the PBR EDM.	
$\tilde{\mathcal{F}}$	$\overline{\mathcal{F}}$ perturbed by \mathcal{Q} as $\widetilde{\mathcal{F}}(z) = \overline{\mathcal{F}}(z) - \nabla \mathcal{Q}(z)$.	
$\mathbb{PE}(\bar{\mathcal{F}}, \mathcal{Q})$	set of perturbed equilibria $\mathbb{NE}(\tilde{\mathcal{F}})$.	
Logit	particular case of PBR EDM. TABLE III	
PARTIAL LIST OF MOST ACRONYMS AND NOTATION ASSOCIATED WITH		
PDM AND EDM.		
	$\begin{array}{c} \mathcal{G} \\ \mathcal{G} \\ \mathcal{H} \\ \bar{\mathcal{F}} \\ \overline{\mathcal{F}} \\ \mathcal{P} \\ \mathcal{E} \\ \mathcal{F}, \mathcal{Q} \\ \mathcal{L} \\ \mathrm{ogit} \\ \end{array}$	

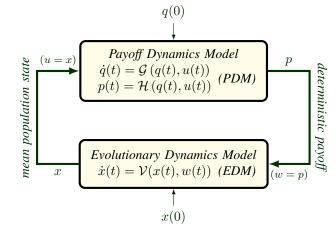


Fig. 1. Diagram representing a feedback interconnection between a PDM and an EDM. The resulting system is referred to as the mean closed loop model.

Definition 10. (Mean Closed Loop Model) Given a PDM and an EDM, the associated mean closed loop model is obtained by using x as an input to (1) and p as an input to (4), or equivalently, setting u = x and w = p. The following is the state space representation of the mean closed loop model:

$$\dot{q}(t) = \mathcal{G}(q(t), x(t))
\dot{x}(t) = \mathcal{V}^{\mathcal{H}}(q(t), x(t)), \quad t \ge 0, \ (q(0), x(0)) \in \mathbb{R}^n \times \mathbb{X},
p(t) = \mathcal{H}(q(t), x(t))$$
(7)

where $\mathcal{V}^{\mathcal{H}}: \mathbb{R}^n \times \mathbb{X} \to \mathbb{R}^n$ is defined as:

$$\mathcal{V}^{\mathcal{H}}(s,z) \stackrel{\text{def}}{=} \mathcal{V}(z,\mathcal{H}(s,z)), \quad s \in \mathbb{R}^n, z \in \mathbb{X}$$

Notice that the state of the mean closed loop model is (q(t), x(t)). The mean closed loop model has no input, and the state trajectory (q, x) is the solution of the associated initial value problem in response to the preselected initial condition (q(0), x(0)).

In $\S V$, we show that solutions of (7) approximate uniformly, over any finite time horizon, with arbitrary accuracy the population state of a finite population subjected to the same protocol and PDM with probability tending to one as the number of agents tends to infinity.

It is clear from our PDM and EDM definitions that \mathcal{G} and $\mathcal{V}^{\mathcal{H}}$ are Lipschitz continuous, which, from Picard-Lindelöf Theorem, guarantees the existence and uniqueness of solutions of the initial value problem in (7). Also the boundedness of the PDM from Assumption 1 and Remark 1 guarantees that pand x remain in \mathfrak{P} and \mathfrak{X} , respectively. We assert these facts in the following proposition, which is an immediate consequence of the Picard-Lindelöf Theorem and Remark 1.

Proposition 1. Consider that a mean closed loop model (7) is formed by an EDM and a PDM. For each initial condition (q(0), x(0)) in $\mathbb{R}^n \times \mathbb{X}$ there is a unique solution (q, x). The solution is such that p and x are in \mathfrak{P} and \mathfrak{X} , respectively.

Furthermore, under the conditions of Proposition 1, an immediate adaptation of the argument in [4, Theorem 4.A.3] can

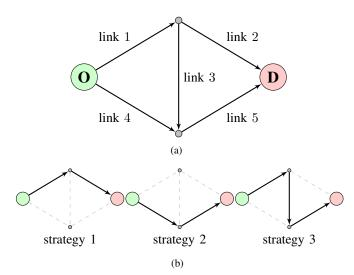


Fig. 2. Congestion game example with one origin/destination pair: (a) depicts the topology of the links and (b) illustrates the 3 strategies representing all possible routes from the origin to the destination.

be used to show that the map $\phi_t : (q(0), x(0)) \mapsto (q(t), x(t))$ is Lipschitz continuous for any t in \mathbb{T} .

D. Examples of Population Games

The following three examples demonstrate how the population games can be used to formulate large population decision-making problems. After we present our approaches on passivity-based stability analysis, in $\S X$, using the same examples we discuss how the PDM framework can be used to model agents' learning, inertia, and anticipation, and explain the implication of our stability results.

Example 1. (Congestion game with 3 routing strategies) Consider the congestion game associated with the graph in Fig. 2(a), in which there is a single origin-destination pair. We consider that there are three strategies represented by the routes in Fig. 2(b). The delay caused by utilization at each link *i* is quantified by a non-decreasing continuously differentiable function \mathcal{D}_i : $[0,1] \rightarrow \mathbb{R}_+$. The following population game quantifies the effect of the delays across the links of every strategy for a given strategy profile *z* in X:

$$\mathcal{F}^{Ex.1}(z) = -\begin{bmatrix} \mathscr{D}_1(z_1 + z_3) + \mathscr{D}_2(z_1) \\ \mathscr{D}_4(z_2) + \mathscr{D}_5(z_2 + z_3) \\ \mathscr{D}_1(z_1 + z_3) + \mathscr{D}_3(z_3) + \mathscr{D}_5(z_2 + z_3) \end{bmatrix}$$
(8)

The fact that the Jacobian $\mathcal{DF}^{Ex.1}(z)$ is symmetric and negative definite for all z in \mathbb{X} implies that $\mathcal{F}^{Ex.1}$ is (i) a strictly contractive game and (ii) it is also a strictly concave potential game.

Example 2. (Electricity demand response game with 3 strategies) Consider an electricity demand response game where an Electric Power Utility (EPU) aims at reducing power consumption of its consumers. The EPU employs Demand Response (DR) agents at consumer premises to control power consumption of participating consumers who, in return, receive incentives depending on the amount of reduction in

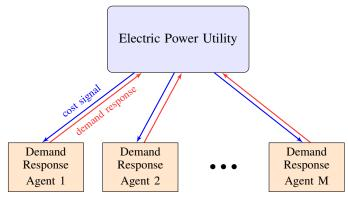


Fig. 3. Electricity demand response game example consisting of one electricity power utility and multiple demand response agents.

power consumption. See Fig. 3 for an illustration and also [41] for more details on the demand response game.

In this example, we consider that 3 demand response strategies are available to the DR agents, where each strategy *i* corresponds to the consumer's commitment to reduce his/her power consumption by y_i kW and that, for each strategy profile $z \in \mathbb{X}$, a strictly convex function $f : \mathbb{X} \to \mathbb{R}$ specifies the total incentive f(z) the EPU provides to the consumers. The EPU primarily wants to achieve aggregate load reduction by C kW while minimizing the total incentive f(z). This can be concisely formulated as optimization seeking $z^* \in \mathbb{X}$ that minimizes the cost function $\overline{f} : \mathbb{X} \to \mathbb{R}$ given by

$$\bar{f}(z) = f(z) + \nu \left(z^T y - C \right) \tag{9}$$

where the positive constant ν weighs the importance of meeting the aggregate load reduction C with respect to the total incentive f(z).

Each DR agent revises its strategy based on the following cost signal broadcast by the EPU:

$$\mathcal{F}^{Ex.2}(z) = \begin{bmatrix} -\nabla_{z_1} f(z) - \nu y_1 \\ -\nabla_{z_2} f(z) - \nu y_2 \\ -\nabla_{z_3} f(z) - \nu y_3 \end{bmatrix}$$
(10)

Note that $\mathcal{F}^{Ex.2}$ is essentially (the negative of) the gradient of the cost function \overline{f} and the DR agents would perform strategy revision along the gradient of \overline{f} . By construction $\mathcal{F}^{Ex.2}$ is a strictly concave potential game and has a unique Nash equilibrium which is also the minimizer of (9).

Example 3. (Task allocation game with 3 tasks) Consider a task allocation game, as in Fig. 4, in which the agents select one among 3 tasks and receive the reward specified by a quasiconcave function $\Re_i : [0,1] \to \mathbb{R}_+$ for selecting task *i*. A payoff function for the game can be defined as:

$$\mathcal{F}^{Ex.3}(z) = \begin{bmatrix} \mathscr{R}_1(z_1) \\ \mathscr{R}_2(z_2) \\ \mathscr{R}_3(z_3) \end{bmatrix}$$
(11)

where $\mathscr{R}_i(z_i)$ represents the reward allocated to the agents selecting task *i* given the population state $z \in \mathbb{X}$. Note that because \mathscr{R}_i is quasi-concave, the population game defined by $\mathcal{F}^{Ex.3}$ may not be contractive.

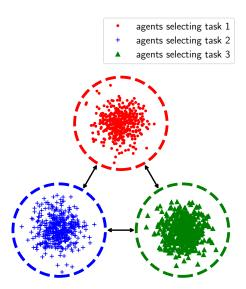


Fig. 4. Task allocation game example with 3 tasks.

E. Background on the Approach of [30]

As we discussed earlier, standard population games are specified by a continuous map $\mathcal{F} : \mathbb{X} \to \mathbb{R}^n$ that determines the deterministic payoff at time t according to $p(t) = \mathcal{F}(x(t))$. The map is memoryless because the (deterministic) payoff at time t depends solely on the (mean) population state also at time t.

As shown in [26], when a contractive population game \mathcal{F} is played according to an EDM derived from a target protocol that is integrable, or equivalently has a revision potential, the trajectory of the mean population state is guaranteed to have global convergence properties, which are established using Lyapunov-like functions that are constructed from the revision potentials. Work in [30] proposed a framework to extend the contractive population game methodology to certain dynamically modified payoffs, which in our formulation could be modeled as PDMs. The underlying idea in [30] is to use techniques related to δ -passivity for establishing sufficient conditions that determine when the time derivative of the state trajectory of (7) is \mathcal{L}_2 stable.

While, in [26], contractivity was a requirement for convergence in the case of population games, the approach by [30] for dynamically modified payoffs requires that the PDM satisfies an inequality defining a condition called δ -antipassivity. Interestingly, [30] shows that δ -antipassivity can be rightly viewed as a generalization of contractivity because any contractive population game is also δ -antipassive. Notably, the analysis in [30] proves that when the PDM is δ -antipassive and EDM results from an integrable target protocol then the revision potential can be used to construct a storage function to establish \mathcal{L}_2 stability of the solutions of (7). In general, when such a storage function can be constructed, the EDM is shown to be δ -passive, or equivalently, it satisfies an inequality that is the antisymmetric of the one used to define δ -antipassivity. We will revisit these concepts in \S VI.

F. Problem Statement and Comparison with [26] and [30]

The analysis in [30] investigates stability of the derivative of the mean population state in the \mathcal{L}_2 sense. Remarkably, stability guarantees of the aforementioned sort do not imply convergence of the mean population state towards any specific equilibria as was done, for instance, in [26]. In particular, we cannot use existing versions of Barbalat's lemma [42] because they presume constraints on the second derivative of the mean population state that may not be verified in our framework in which protocols may not be differentiable. In addition, even if some version of Barbalat's lemma could be constructed to determine when the derivative of the mean population state tends to zero⁵, it would not suffice to ascertain whether Nash equilibrium set, or perturbed versions of it, are globally attractive or globally asymptotically stable.

Problem 1. (Main Problem) Consider that a PDM is given and that $\overline{\mathcal{F}}$ is its stationary population game. For the EDM classes associated with the protocol classes considered in [26], we seek to determine the conditions on the PDM to guarantee that a set of equilibria $\mathbb{E}(\overline{\mathcal{F}})$, which in this article is either $\mathbb{NE}(\overline{\mathcal{F}})$ or a perturbed version of it, is globally attractive or globally asymptotically stable according to the following definitions.

Definition 11. (Stability Concepts) Let an EDM and a PDM be given. The stability of a set $\mathbb{E}(\bar{\mathcal{F}})$, which in our formulation is either $\mathbb{NE}(\bar{\mathcal{F}})$ or a perturbed version of it, is classified as follows:

• (Global Attractiveness) The set $\mathbb{E}(\mathcal{F})$ is globally attractive if for every initial condition $\overline{(q(0), x(0))}$ in $\mathbb{R}^n \times \mathbb{X}$, the solution trajectory (q, x)of the mean closed loop model (7) is such that the following limits hold:

$$\lim_{t \to \infty} \left(\inf_{z \in \mathbb{E}(\bar{\mathcal{F}})} \| x(t) - z \| \right) = 0$$
 (12a)

$$\lim_{t \to \infty} \left\| p(t) - \bar{\mathcal{F}}(x(t)) \right\| = 0 \tag{12b}$$

• (Lyapunov Stability) The set $\mathbb{E}(\bar{\mathcal{F}})$ is Lyapunov stable if for every open set \mathbb{O} in \mathbb{R}^{2n} that contains

$$\mathbb{A} \stackrel{\text{def}}{=} \{ (s, z) \in \mathbb{R}^n \times \mathbb{X} \mid z \in \mathbb{E}(\bar{\mathcal{F}}) \\ and \ \mathcal{H}(s, z) = \bar{\mathcal{F}}(z) \},\$$

there is another open set \mathbb{O}' that contains \mathbb{A} for which the following holds:

$$(q(0), x(0)) \in \mathbb{O}' \cap (\mathbb{R}^n \times \mathbb{X}) \implies (q(t), x(t)) \in \mathbb{O}, \ t \ge 0 \quad (13)$$

• (Global Asymptotic Stability) The set $\mathbb{E}(\bar{\mathcal{F}})$ is globally asymptotically stable if it is globally attractive and Lyapunov stable.

This definition stated above adapts to our framework analogous concepts used in [26].

⁵In fact, even for elementary real-valued functions, convergence of the derivative to zero as time tends to infinity does not, in general, guarantee that the function converges to a constant. The function defined for nonnegative t by $\log(t + 1)$ is a simple example illustrating this fact.

Our Approach to Solving Problem 1: In addition to leveraging the use of and generalizing the passivity techniques proposed in [30] to solve Problem 1, in §VI we introduce new key concepts that ultimately lead to Lemma 1. The latter is a central convergence result that will allow us to propose solutions to Problem 1 for the two important EDM classes studied in §VII and §VIII. It will follow from our analysis in these sections that, in the particular case when the PDM is a memoryless map specifying a population game, our sufficient conditions for global attractiveness and global asymptotic stability are analogous to those in [26].

In §IX, we also extend and adapt to our context an important PDM class proposed in [30]. We also provide extensions of [30, Theorem 4.6].

III. EXAMPLES OF APPLICATIONS OF POPULATION GAMES AND EVOLUTIONARY DYNAMICS IN ENGINEERING SYSTEMS AND OPTIMIZATION

The following examples illustrate applications of our formulation to engineering problems, resource allocation and optimization. Although in these examples the PDM is either memoryless (population game) or has a fixed delay but no other internal dynamics, they describe important applications in which the results of this paper would be relevant to allow internal dynamics in the PDM or protocols that are more general. As we discussed in §I-C, by including additional dynamics in the PDM one can model important effects, such as inertia and anticipation in the agents' perception of the payoffs. We will briefly discuss such cases using Examples 1-3 in §X.

1) Traffic assignment: The seminal work reported in [43] investigates a traffic assignment problem in which the strategies are the possible routes each agent may traverse to travel from one location to another. The main result in [43] shows that certain simple protocols, which lead to what was latter called Smith dynamics [4, Example 5.6.1] and in our article is referred to as Smith EDM (see Example 5), are guaranteed to steer the mean population state towards the Wardrop [44] equilibrium of a given network cost-flow function. In the context of population games, such a cost is a congestion population game and the Wardrop equilibrium coincides with the befitting version of Nash's specified in Definition 7.

2) Distributed control strategies for resource allocation and optimization: The distributed control strategies discussed in [45] hinge on simple protocols to regulate flow distribution in urban drainage systems, voltage split for lighting systems and economic power dispatch in microgrids. The underlying population games determining the payoff for these applications have a strictly concave potential. In this setting, the same Smith EDM mentioned in §III-1, or appropriate modifications thereof, guarantees that the mean population state will always converge to the maximum of the potential, which is also the unique Nash equilibrium of the population game. In fact, the potential can be used as a Lyapunov function to establish that its maximum is globally asymptotically stable. As is explained in [23] and [4, §3.1] the maximum of a strictly concave potential is globally asymptotically stable under any protocol satisfying positive correlation and Nash stationarity. More generally, the set of Nash equilibria of a potential game as population games having a potential are called [24] - can be determined by the Karush-Kuhn-Tucker (KKT) conditions of local optimality of the potential. These results highlight the relevance of our formulation for distributed optimization and engineering applications in which a potential game is constructed and implemented by a coordinator, as is done in [45] and references therein, to promote distributed resource allocation. Notably, as explained in [4, Example 3.1.2], congestion population games in general admit a potential. In fact, the potential has been used since the early work in [7] to prove the existence of and also compute the Nash equilibria of congestion games.

3) Distributed control strategies for wireless networks: The approach in [46] uses the formalism of population games to design and analyze the performance of distributed algorithms that either trigger transmission or regulate the transmission power of a large number of agents in the scenarios of slotted ALOHA-based access network or W-CDMA power control, respectively. In these scenarios, the strategy sets, or equivalently the state of each agent, are $\{T, N\}$ (transmit or not) and $\{P_H, P_L\}$ (high or low power), respectively. The payoff for the ALOHA-based access network scenario captures the net reward of transmitting successfully subject to a cost quantifying the power spent. A population game captures the effect of collisions that may arise from simultaneous transmissions. In the W-CDMA power control scenario, the payoff captures the ability to broadcast to other nodes and the underlying population game also models the effect of interference that occurs when neighboring agents transmit concurrently.

4) Demand response management in smart grids: The work of [41], [47] applies the population game framework to demand response problems in smart grids. In particular, [41] explains the formalism of a potential game to address an electricity demand reduction problem. Each strategy in the game describes the level of reduction in electricity consumption that a demand response agent would accept, and the underlying payoff mechanism incentivizes each agent proportional to the reduction in the agent's electricity consumption. The game attains a concave potential with which the authors establish the existence and stability of an ESS under the replicator, Smith, and BNN EDMs.

On the other hand, [47] describes two different population game formalisms: a participation game and consumption scheduling game. The participation game is designed to investigate, based on a given electricity pricing mechanism, how consumers adjust electricity consumption levels. Whereas the consumption scheduling game is devised to analyze consumers' time-of-use patterns on electricity consumption. The replicator protocol is used to define a decision-making model of the consumers and to analyze transient and asymptotic behavior of the consumers' electricity consumption patterns in each game.

5) User association in cellular networks: The work in [48] applies a potential game approach to an user association problem. In this game, a group of mobile stations (MSs) forms a population and a strategy adopted by each MS is defined as which base station (BS) it selects to be associated

with. A payoff mechanism of the game captures how the associations between BSs and MSs affect flow-level efficiency and energy consumption at each BS. Leveraging the fact that the game admits a concave potential, the authors establish the existence of a unique Nash equilibrium, which is also socially optimal, and its stability under a distributed association control algorithm stemmed from the best response protocol.

6) Computation offloading over networks: In [49], the population game framework is applied in a computation offloading problem over cellular networks. In this game, given a computation task, each mobile user (MU) makes a binary decision whether to perform the task locally using its own computation capability or remotely at a cloud server, where the remote server has more powerful computation capability than the MU but the remote computation requires data transmission over the network. The population game formalism describes the trade-off between the time required to complete given tasks and data transmission cost incurred during the remote computation. Through numerical studies, the authors show that the Nash equilibrium of the game attains stability under the logit and BNN protocols.

IV. POPULATION GAMES, EVOLUTIONARY GAMES AND MEAN FIELD GAMES: A BRIEF COMPARISON

Our approach builds on the established framework of evolutionary dynamics and population games to take on the more general case in which the payoff is governed by a PDM. Hence, in order to precisely situate our work in light of existing related methods and approaches, we proceed to expounding the commonalities between our population-gameinspired framework and that of evolutionary games, and we will also discuss the most salient differences relative to mean field games.

A. Population games and evolutionary games: background and origins

Starting with the foundations laid by Maynard-Smith and Price in [15], evolutionary game theory has been providing a tractable and mathematically rigorous framework to model and analyze the dynamics of natural selection according to which phenotypes prosper or flounder based on their fitness, as determined by their competitive advantages or drawbacks relative to each other and the environment. An evolutionary game that determines the fitness in terms of the traits of the intervening organisms, and the evolutionary mechanism by which reproduction is modulated based on the fitness form the basic tenets of the theory [50].

Subsequent work, mostly by mathematicians and economists [4], recognized that this theory could be adapted and extended in the following ways to model the evolution of strategy choices by a population of self-governing agents that are coupled only through a payoff structure that influences their decisions:

• The mathematical framework that is subjacent to evolutionary game theory can also be used to analyze the choice dynamics of populations of agents that are given a set of strategies to choose from and which they can repeatedly reconsider. According to this approach, in its simplest form, the mechanism governing the reproduction or depletion rate of a phenotype in terms of its fitness is analogous to the one determining the rate of increase or reduction of the prevalence of each strategy in one or more populations. More specifically, the phenotype selection mechanism and the concept of fitness for the former are analogous to the so-called strategy revision protocols and payoff used by the latter.

- Payoff mechanisms that are relevant for economics and engineering, such as congestion games, can be adopted and handled as natural generalizations of those that determine the fitness in the evolutionary biology context. In the context of large populations, in which deterministic approximations are suitable, the payoff mechanism is denoted as a population game when it is a function of the so-called social state comprising the portions of every population choosing each strategy.
- Equilibrium selection notions for evolutionary games such as ESS (evolutionarily stable strategy [15]) that have important implications for stability analysis can be further generalized when considering contractive (or stable) population games [25], [26]. As is thoroughly described in [51], the concept of ESS can be further refined to account for strategies represented in uncountable subsets of coordinate spaces that are suitable to describe long-term adaptation of the strategy set. A model in which both the mean population state and the strategy are dynamic is described by the coupled equations in [52, (16)] a coupled dynamic that is reminiscent of the mean closed loop model considered in §II-C.

After comparing [5, Chapters 3-5] and [4, Chapter 4-8], as well as references therein, one concludes that although work associated with evolutionary game theory is often focused on replicator dynamics [14] or extensions of it, there is a significant overlap of the goals and the tools used for the analysis of stability relative to what is adopted in the study of population games and evolutionary dynamics.

B. Comparing Population Games and Mean Field Games

The description in [53, chapter 2] suggests that the class of mean field games (MFG) that is most similar to our framework is that of first order MFG. Starting with the pioneering work in [54]-[56], most work on first order MFG in an engineering context seeks to control a collective of structurally dissociated dynamical systems (agents) in the limit when the number of agents tends to infinity. Each agent in such a setting is steered by a causal control policy that depends on its own state and the so-called (deterministic) mean state, which is analogous to the (deterministic) mean population state adopted in our approach, or mean social state when there are two or more populations, in that both specify at every instant the portions of the population that attain every possible state or set of states. The control law is the same across an entire class (subgroup of identical agents), which is analogous to imposing the same protocol for all members of each population in the multi-population setting. In light of these similarities it is

important that we list the following fundamental differences between the approach adopted here, and that of first order MFG. Examples of application for our framework and that of MFG to engineering problems are weaved in our discussion, which will also clarify the most salient differences between the two approaches.

1) Main differences between MFG and our approach: In first order MFG, the set of strategies available to each agent class comprises control policies that govern the control action as a causal function of the mean state and the state of each agent. The so-called Nash Certainty Equivalence principle determines the control policy for each agent class from the solution of a Hamilton-Jacobi-Bellman equation. We proceed to describing the most significant differences between our approach and that of MFG.

a) States and strategies: In our approach, the state of each agent takes values in the strategy set. As a consequence, the strategy (or state) of each agent is revised repeatedly, which is in sharp contrast with the MFG approach in which the control policy of each agent class that is computed once off-line and used throughout the life of the MFG is a strategy.

b) Cost and payoff mechanism: While a cost is used to compute the control policies for each agent class of a MFG, in our approach a payoff mechanism is itself the feedback component providing the payoff vector used by the agents to revise their strategies. In the particular case in which the payoff mechanism is a (memoryless) population game and the revision protocols are of the *best response* type, our approach is somewhat *similar* to a repeated game [57] in which the stage game would be the population game. In this analogy, we emphasize the qualifier "similar" because unlike a standard repeated game, the techniques, models, concepts and objectives of our approach are tailored to deal with large populations.

c) Equilibrium concepts: Characterization of relevant mean social state equilibria for our approach is inspired on Nash's and defined with respect to the payoff mechanism. When the payoff mechanism is a population game, the set of Nash equilibria, or perturbed versions of it, is functionally characterized in the usual way, and may be interpreted in the mass-action sense proposed in [11] and further analyzed in [10]. In contrast, the so-called decentralized ϵ -Nash concept [54], which can be viewed as a relaxation of the personto-person optimality notion [58] applied to the underlying cost, characterizes the relevant equilibria set for a MFG.

d) Convergence to equilibria: In contrast to MFG, the main goal of our framework is to establish concepts and methods to determine whether the populations will react in a way that the mean population state converges towards equilibria of interest. Convergence to an equilibria set, such as Nash's, gives credence to both the ability of the populations to self-organize using simple (bounded-rationality) protocols in a distributed fashion and the value of the equilibria concept to predict long-term behavior.

e) An MFG approach to power control for CDMA/CNO: The work in [59] puts forth a MFG approach to the design of power control for code division multiple access (CDMA) cellular network optimization (CNO). The state of each agent is the transmission power governed by the control policy, which is the pre-optimized strategy assigned to the class the agent belongs to. When the agents are mobile the state also includes their locations in the Cartesian plane, in which case the control policy not only governs the transmission power of each agent but also steers it. A careful comparison between this example with those of §III will certainly help clarify the differences between our approach and that of MFG.

2) Advantages of our approach relative to MFG: Relative to the MFG approach, whose benefits are self-evident from the fact that the control policies are optimal for a given cost, our approach has the following advantages:

a) Simplicity of protocols: In our formulation, the protocols that the agents use to revise their strategies are simple to implement and amenable to analysis supported on conventional evolutionary principles. In addition, the agents may not be synchronized because independent Poisson clocks determine when each agent is allowed to revise its strategy. In contrast, the policies followed by the agents in the MFG approach are optimal, but may be intricate and difficult to implement in practice.

b) Information structure: As is discussed in [13], the information structures required to implement the various types of revision protocols vary significantly. In contrast with MFG, in general, the agents do not need to access the entire mean social state.

V. RELATING THE MEAN CLOSED LOOP MODEL WITH THE POPULATION STATE AND PAYOFF OF LARGE POPULATIONS

The framework in [18] uses classical results [20] to show that, as the size of the population tends to infinity, the solutions of the mean dynamics approximate with arbitrary accuracy, in the sense of [18, Theorem 4.1], the realizations of the population state. Furthermore, such an analysis, which can also be found in [4, Chapter 10], is further refined in [19, Lemma 1].

A. Finite population framework

Likewise, in this section, we proceed to outlining the construction of a finite-population framework whose population state and payoff can be approximated with arbitrary accuracy uniformly over any given finite time interval by the solution of the mean closed loop model (7) with probability approaching one as the population size tends to infinity. Our approach is to modify the framework in [18], [19] and [4, Chapter 10] to comply with ours in which a PDM governs the deterministic payoff.

Inspired by the construction in [18], we consider that the population state of a single population with N agents is represented by a right-continuous jump-process X^N taking values in \mathbb{X}^N defined as:

$$\mathbb{X}^N \stackrel{\mathrm{def}}{=} \left(\frac{1}{N} \mathbb{N}^n\right) \cap \mathbb{X}$$

where without loss of generality we assume that the population has a unit mass, i.e., m = 1. A Poisson process with positive rate ρ governs the revision times of each agent. The N Poisson processes governing the revision times for the agents are independent. Hence, a Poisson process with rate $N\rho$ governs the jump times of X^N .

Given a pair $(\mathcal{G}, \mathcal{H})$ satisfying the conditions of Definition 5, the payoff vector at time τ is represented by $P^N(\tau)$, and is obtained in terms of X^N and a pre-determined initial condition $Q^N(0)$ in \mathbb{R}^n as the unique solution of:

$$\dot{Q}^{N}(t) = \mathcal{G}(Q^{N}(t), X^{N}(t))
P^{N}(t) = \mathcal{H}(Q^{N}(t), X^{N}(t)), \quad t \ge 0$$
(14)

In contrast to [18], [19], here we assume that $\mathcal{F}(X^N(\tau))$ is replaced with $P^N(\tau)$ in the implementation⁶ of the protocol that models the strategy revision process.

Following the approach in $[4, \S4.1.2]$, without loss of generality, we assume that the following holds:

$$\varrho \ge \sum_{j \ne i}^{n} \mathcal{T}_{ij}(r, z). \quad r \in \mathbb{R}^{n}, \ z \in \mathbb{X}, \ i \in \{1, \dots, n\}$$

For each agent whose current strategy is *i*, the quantity $\frac{\mathcal{T}_{ij}(P^N(\tau), X^N(\tau))}{\varrho}$ determines the probability that it will switch to strategy *j*, conditioned on the event that it is allowed to switch at time τ .

More specifically, X^N is governed by the following probability transition law:

$$\mathbb{P}\left(X_{j}^{N}(\tau) - z_{j} = \frac{1}{N} , X_{i}^{N}(\tau) - z_{i} = -\frac{1}{N} \mid \mathfrak{T}\right)$$
$$= z_{i} \frac{\mathcal{T}_{ij}(r, z)}{\varrho}, \ i, j \in \{1, \dots, n\}$$
(15a)

$$\mathbb{P}\left(X^{N}(\tau) = z \mid \mathfrak{T}\right) = 1 - \sum_{i=1}^{n} \sum_{j \neq i} z_{i} \frac{\mathcal{T}_{ij}(r, z)}{\varrho}$$
(15b)

where \mathfrak{T} is the event that there are consecutive jumps at times τ^- and τ , and $(P^N(\tau^-), X^N(\tau^-)) = (r, z)$ holds for prespecified z and r in \mathbb{X}^N and \mathbb{R}^n , respectively.

Given that, for any consecutive jump times τ^- and τ , $X^N(t)$ is constant for t in $[\tau^-, \tau)$, from (14) we can deduce the following update rule:

$$Q^{N}(\tau) - Q^{N}(\tau^{-}) = \int_{\tau^{-}}^{\tau} \mathcal{G}(Q^{N}(\gamma), X^{N}(\tau^{-})) \,\mathrm{d}\gamma \quad (16)$$

where $Q^N : [\tau^-, \tau) \to \mathbb{R}^n$ is the solution of (14) starting with the initial condition $Q^N(\tau^-)$.

From (15), we also infer that X^N is unchanged if we replace P^N and Q^N with the right-continuous jump processes \check{P}^N and \check{Q}^N that get updated at every jump time τ according to $\check{P}^N(\tau) = P^N(\tau)$ and $\check{Q}^N(\tau) = Q^N(\tau)$. Consequently, the update rules specified in (15) and (16) imply that the pair (X^N, \check{Q}^N) is a right-continuous Markov jump process that

satisfies the conditions of the framework in [20]. In addition, for every (z, s) in $\mathbb{X}^N \times \mathbb{R}^n$ and $t \ge 0$, the following holds:

$$\lim_{\delta \downarrow 0} \mathbf{E} \left[\frac{1}{\delta} \left(X^{N}(t+\delta) - z \right) \right]$$

$$\left(X^{N}(t), \check{Q}^{N}(t) \right) = (z, s) \right]$$

$$= \mathcal{V}^{\mathcal{H}}(s, z) \quad (17a)$$

$$\lim_{\delta \downarrow 0} \mathbf{E} \left[\frac{1}{\delta} \left(\check{Q}^{N}(t+\delta) - s \right) \right]$$

$$\left(X^{N}(t), \check{Q}^{N}(t) \right) = (z, s) \right]$$

$$= \mathcal{G}(s, z) \quad (17b)$$

B. Approximation in the limit of large populations

Hence, using [20, Theorem 2.11], we conclude from (17) that given any positive \bar{t} and δ , and initial conditions (x(0), q(0)) in $\mathbb{X} \times \mathbb{R}^n$, the following holds for every sequence of initial states $\{(x^N(0), q^N(0))\}_{N=1}^{\infty}$ that converges to (x(0), q(0)):

$$\lim_{N \to \infty} \mathbb{P}\left(\sup_{0 \le t \le \bar{t}} \left\| \left(X^N(t), \check{Q}^N(t) \right) - \left(x(t), q(t) \right) \right\| > \delta \right) = 0$$
(18)

where (x(t), q(t)) is the solution of (7) and we assume that for each N the process (X^N, \check{Q}^N) is initialized with $X^N(0) = x^N(0)$ and $\check{Q}^N(0) = q^N(0)$. Since \mathcal{H} is Lipschitz continuous, from (18), we also conclude that the following holds:

$$\lim_{N \to \infty} \mathbb{P}\left(\sup_{0 \le t \le \bar{t}} \left\| \left(X^N(t), \check{P}^N(t) \right) - \left(x(t), p(t) \right) \right\| > \delta \right) = 0$$
(19)

As we discussed in §I-B1 for the particular case in which the PDM is a population game (memoryless), Theorems [4, 12.B.3] and [4, 12.B.5], which are derived from work in [27] and [28], ascertain under unrestrictive conditions that as the population grows, the stationary distribution of the population state tends to concentrate around the smallest globally asymptotically stable set. Although it is beyond the scope of this article, we believe that immediate extensions of Theorems [4, 12.B.3] and [4, 12.B.5] to our context would show that the stationary distribution of $(X^N(t), \check{Q}^N(t))$, when it exists, will tend to concentrate around a globally asymptotic stable set of the mean closed loop model as N tends to infinity.

VI. EDM δ -passivity, PDM δ -antipassivity, and Main Supporting Lemma

We start this section by defining key EDM and PDM properties, which we will use later on to state the conditions under which our convergence results hold. Subsequently, in §VI-C we state a key supporting lemma that we will use to establish the convergence results presented in §VII through §VIII.

A. EDM δ -passivity and Informative Storage Functions

Given an EDM with input w and state x, the following inequality is central for the definition of δ -passivity [30]:

$$\mathcal{S}(x(t), w(t)) - \mathcal{S}(x(t_0), w(t_0)) \leq \int_{t_0}^t \left[\dot{x}^T(\tau) \dot{w}(\tau) - \eta \dot{x}^T(\tau) \dot{x}(\tau) \right] d\tau,$$
$$t \geq t_0, \ t, t_0 \in \mathbb{T}, \ x(t_0) \in \mathbb{X}, \ w \in \mathfrak{P} \quad (20)$$

where η and $S : \mathbb{X} \times \mathbb{R}^n \to \mathbb{R}_+$ are a nonnegative real constant and a map, respectively.

Definition 12. (EDM δ **-passivity**) *Given an EDM, we adopt the following* δ *-passivity concepts:*

- The EDM is said to be δ -passive if there is a continuously differentiable S for which (20) is satisfied with $\eta = 0$.
- If the EDM is δ -passive, let η^* be the supremum of all η for which there is a continuously differentiable S satisfying (20). If η^* is positive then the EDM is qualified as δ -passive with surplus η^* .

For either case, the map S is referred to as a δ -storage function. We refer to the EDM generally as strictly output δ -passive when it is δ -passive with some positive surplus η^* .

Notice that the larger η^* the more stringent the requirement for strict output δ -passivity. When it is positive, we view such η^* as a measure of δ -passivity "surplus".

As is discussed in [30], an EDM is δ -passive when the following augmented system with input w^{δ} and output x^{δ} is passive according to its standard definition [34]:

$$\dot{w}(t) = w^{\delta}(t), \qquad w(0) \in \mathbb{R}^n, \ w^{\delta} \in \mathfrak{P}^{\delta}$$
 (21a)

$$\dot{x}(t) = \mathcal{V}(x(t), w(t)), \quad x(0) \in \mathbb{X}$$
(21b)

$$x^{\delta}(t) = \mathcal{V}\big(x(t), w(t)\big) \tag{21c}$$

where $\mathfrak{P}^{\delta} \stackrel{\text{def}}{=} \{ \dot{w} | w \in \mathfrak{P} \}$. Notably, (x(t), w(t)) is the state of the augmented system and S is a storage function for it.

As we will see later in \S VI-C, if a δ -storage function is informative, according to the following definition, then we can use it to establish convergence results for the mean closed loop model.

Definition 13. (Informative S) Let $S : \mathbb{X} \times \mathbb{R}^n \to \mathbb{R}_+$ be a δ -storage function for a given EDM specified by \mathcal{V} . We say that S is <u>informative</u> if it satisfies the following two conditions:

$$\mathcal{V}(z^*, r^*) = 0 \implies \mathcal{S}(z^*, r^*) = 0, \qquad (22a)$$

$$\nabla_z^T \mathcal{S}(z^*, r^*) \mathcal{V}(z^*, r^*) = 0 \implies \mathcal{V}(z^*, r^*) = 0 \quad (22b)$$

for every z^* and r^* in \mathbb{X} and \mathbb{R}^n , respectively.

The implication in (22a) suggests that, for a constant deterministic payoff, every equilibrium point of the EDM minimizes S. In addition, from $\frac{\mathrm{d}}{\mathrm{d}t}\mathcal{S}(x(t),r) = \nabla_x^T \mathcal{S}(x(t),r) \mathcal{V}(x(t),r),$ we could conclude from (22b) that, for a constant deterministic payoff r, $\mathcal{S}(x(t), r)$ is constant only if x(t) remains at an equilibrium point of the EDM.

B. PDM δ -antipassivity and weak δ -antipassivity

The following conditions will be used in the definition of δ -antipassivity for a given PDM with input u, state q, and output p:

$$\mathcal{L}(z,s) = 0 \Leftrightarrow \mathcal{H}(s,z) = \bar{\mathcal{F}}(z), \quad z \in \mathbb{X}, \ s \in \mathbb{R}^n$$
 (23a)

$$\mathcal{L}(u(0), q(0)) - \mathcal{L}(u(t), q(t)) \ge \int_0^t \left[\dot{p}^T(\tau) \dot{u}(\tau) - \nu \dot{u}^T(\tau) \dot{u}(\tau) \right] \, \mathrm{d}\tau,$$
$$t \ge 0, \ q(0) \in \mathbb{R}^n, u \in \mathfrak{X} \quad (23b)$$

where ν is a nonnegative constant, $\overline{\mathcal{F}}$ is the stationary population game of the PDM, and $\mathcal{L}: \mathbb{X} \times \mathbb{R}^n \to \mathbb{R}_+$ is a map.

Definition 14. (PDM δ -antipassivity) Given a PDM, we consider the following cases:

- The PDM is said to be δ -antipassive if there is a continuously differentiable \mathcal{L} for which (23) is satisfied for $\nu = 0$.
- The PDM is δ -antipassive with deficit $\nu^* > 0$ if there is a continuously differentiable \mathcal{L} for which (23) is satisfied for every $\nu > \nu^*$.

A map \mathcal{L} that satisfies either case is referred to as a δ -antistorage function.

Notice that there is an antisymmetry between (20) and (23b) that is obtained from changing signs of certain terms and swapping the output with the input. This correspondence could be further strengthened by viewing \mathcal{L} as a δ -antistorage function that would be the antisymmetric equivalent of S. An analogy similar to (21) is done in [30] to compare δ -antipassivity with standard notions of passivity.

Given a PDM with input u, state q, and output p, the following inequality is central to characterizing a weaker notion of δ -antipassivity:

$$\mathcal{A}(q(0), \|\dot{u}\|) \geq \int_{0}^{t} \left[\dot{p}^{T}(\tau)\dot{u}(\tau) - \nu\dot{u}^{T}(\tau)\dot{u}(\tau)\right] d\tau,$$
$$t \geq 0, \ q(0) \in \mathbb{R}^{n}, \ u \in \mathfrak{X} \quad (24)$$

where ν and $\mathcal{A} : \mathbb{R}^n \times \mathbb{R}_+ \to \mathbb{R}_+$ are a nonnegative real constant and a map, respectively.

Definition 15. (PDM Weak δ -antipassivity) Given a PDM, we consider the following cases:

- The PDM is said to be weak δ -antipassive if there is A for which (24) is satisfied for $\nu = 0$.
- The PDM is weak δ -antipassive with deficit $\nu^* > 0$ if there is A for which (24) is satisfied for every $\nu > \nu^*$.

Unlike δ -antipassivity, which requires the existence of a continuously differentiable δ -antistorage function \mathcal{L} , weak δ -antipassivity only requires the existence of a map \mathcal{A} satisfying (24). Although well-known results [33], [60], [61] indicate that a so-called "available" storage function can be constructed when (24) is satisfied, there are no guarantees that it will be continuously differentiable or satisfy (23a). The following

remark outlines an argument to establish that δ -antipassivity indeed implies weak δ -antipassivity.

Remark 3. (δ -antipassivity implies weak δ -antipassivity) Given a PDM, the following holds:

 If the PDM is δ-antipassive then it is weak δ-antipassive and we can select A as:

$$\mathcal{A}(q(0), \cdot) = \max_{z \in \mathbb{X}} \mathcal{L}(z, q(0))$$
(25)

where \mathcal{L} is the δ -antistorage function of the PDM.

• This choice for A also allows us to conclude that if the PDM is δ -antipassive with deficit ν^* then it is also weak δ -antipassive with deficit ν^* .

As we will see later in \S VII and \S VIII where we study convergence of the mean population state to $\mathbb{NE}(\bar{\mathcal{F}})$, as well as perturbed versions of it, δ -antipassivity and weak δ antipassivity are prerequisites for global asymptotic stability and global attractiveness, respectively. This confirms, as one should expect, that because the δ -antipassivity condition is stricter than its weak version, it leads to stronger stability guarantees.

1) Contractivity and δ -antipassivity for memoryless PDM: We proceed to stating in the following proposition, and subsequently proving that a memoryless PDM is δ -antipassive if and only if its stationary population game is contractive in the sense of Definition 4. Alternatively, one may assert that δ -antipassivity gets to be contractivity in the particular case when the PDM is a population game.

Proposition 2. Let $\mathcal{F} : \mathbb{X} \to \mathbb{R}^n$ be a given continuously differentiable map satisfying the following inequality:

$$\tilde{z}^T \mathcal{DF}(z) \tilde{z} \le \nu^* \tilde{z}^T \tilde{z}, \quad z \in \mathbb{X}, \ \tilde{z} \in \mathbb{TX}$$
 (26)

Here, ν^* is the least nonnegative real constant for which the inequality holds. The following holds for the memoryless PDM corresponding to the population game \mathcal{F} .

- If ν^* is zero then the PDM is δ -antipassive.
- If ν^* is positive then the PDM is δ -antipassive with deficit ν^* .

Proof. Recall that in this case $\overline{\mathcal{F}} = \mathcal{F}$ and choose $\mathcal{L}(z,s) = 0$. Clearly, since $\mathcal{H}(s,z) = \mathcal{F}(z)$, Assumption 2 and (23a) hold. Also the fact that $\dot{p}^T(t)\dot{u}(t) = \dot{u}^T(t)\mathcal{DF}(u(t))\dot{u}(t)$ and (26) imply that (23b) holds.

C. Main Supporting Lemma and Outline of Main Convergence Results

We proceed with stating a lemma that ascertains conditions on the EDM and PDM under which key stability properties for the mean closed loop are guaranteed. The lemma will be used as an important building block of the stability results in §VII and §VIII where we analyze well-known EDM classes.

Lemma 1. (Main Supporting Lemma)

Let a PDM and an EDM be given. We consider the following two cases.

- 14
- (Case I) The PDM is weak δ -antipassive ($\nu = 0$) and the EDM is δ -passive ($\eta = 0$) with respect to an informative δ -storage function S.
- (Case II) The PDM is weak δ -antipassive with deficit $\nu^* > 0$ and the EDM is δ -passive with surplus $\eta^* > \nu^*$ with respect to an informative δ -storage function S.

If either Case I or Case II is true then the following holds:

$$\lim_{t \to \infty} \mathcal{S}(x(t), p(t)) = 0, \quad (x(0), q(0)) \in \mathbb{X} \times \mathbb{R}^n$$
 (27)

where the trajectory (x, p) is determined from the unique solution of the initial value problem for (7).

A proof of Lemma 1 is given in Appendix A. This lemma will enable us to use S to proceed in a manner that is analogous to how Lyapunov functions were used in [26] to establish convergence of the mean population state to meaningful equilibria of contractive population games, for various classes of EDM.

Remark 4. (Trade-off in Case II) Notice that Case II of the lemma allows for a PDM that is weak δ -antipassive with deficit $\nu^* > 0$ at the expense of requiring that the EDM is δ -passive with surplus $\eta^* > \nu^*$. That is to say that a less stringent δ antipassivity requirement on the PDM can be counterbalanced by an appropriately stricter δ -passivity condition on the EDM.

D. Comparison with related notions of passivity

In dynamical system theory, there are other notions of passivity, namely, incremental passivity [37], differential passivity [35], [36] and equilibrium-independent passivity [32], [62]. For a certain class of dynamical system models, e.g., linear system models, incremental passivity and differential passivity are equivalent to δ -passivity; however, the equivalence would not hold for nonlinear system models such as EDM (4) considered in this paper. On the other hand, as we briefly explain below, the qualification for equilibrium-independent passivity is basically different from that of δ -passivity even for linear system models.

In what follows, we compare these passivity notions with δ -passivity in terms of their roles in establishing the stability of dynamical systems, and discuss the motivation for our selection of δ -passivity. Essentially, incremental passivity and differential passivity are used to analyze the so-called *incremental stability* defined as the pairwise contraction of the state trajectories of a dynamical system – a concept relevant in synchronization and consensus problems. On the other hand, inextricably related to Lyapunov stability, δ -passivity is used to ascertain the convergence towards certain equilibria, which in our context would typically be Nash or perturbed equilibria of the stationary population game of a PDM. Hence, in comparison with incremental passivity and differential passivity, δ -passivity is more adequate for the stability analysis provided in this article.

In some cases, equilibrium-independent passivity could alternatively be applied to an EDM (4) by considering, as we do with δ -passivity, that w(t) and x(t) are the input and output, respectively. Notably, the work in [63] used equilibriumindependent passivity to investigate, for certain higher-order learning rules, the convergence of either the mixed strategies for a finite population, or the mean population state for an infinite population, towards the perturbed equilibrium of a negative-monotone payoff.

According to the definition in [62], equilibrium-independent passivity would hold in our context if for each w^* in \mathbb{R}^n , there would be a continuously differentiable function S_{w^*} : $\mathbb{X} \times \mathbb{R}^n \to \mathbb{R}_+$ for which the following condition is satisfied:

$$S_{w^{*}}(x(t), w(t)) - S_{w^{*}}(x(t_{0}), w(t_{0})) \leq \int_{t_{0}}^{t} (x(\tau) - x^{*})^{T} (w(\tau) - w^{*}) d\tau,$$

$$t \geq t_{0}, \ t, t_{0} \in \mathbb{T}, \ x(t_{0}) \in \mathbb{X}, \ w \in \mathfrak{P} \quad (28)$$

where x^* would be a mean population state satisfying $\mathcal{V}(x^*, w^*) = 0$. Furthermore, the definition of equilibriumindependent passivity in [62] would require that, for every w^* in \mathbb{R}^n , there is a continuously differentiable \mathcal{S}_{w^*} satisfying (28) for which x^* is the unique state satisfying $\mathcal{V}(x^*, w^*) = 0$. However, as can be inferred by analyzing Examples 4 and 5 in §VII-A and §VII-B describing the so called BNN and Smith EDM, respectively, this uniqueness requirement is not satisfied by important EDM classes, which further justifies our adoption of δ -passivity to develop the approach reported in this article. These examples will also not satisfy the assumptions of the modified version of equilibrium-independent passivity discussed in [32]. In particular, in these examples, if the pair (x^*, w^*) satisfies $\mathcal{V}(x^*, w^*) = 0$ then so will the pair $(x^*, \chi w^*)$ for any positive scalar χ , which violates a key uniqueness requirement of [32, §3.1].

It is also interesting to note that when a memoryless PDM is specified by a contractive game then not only it will be δ -antipassive, as guaranteed by Proposition 2, but it will also satisfy the antisymmetric of the condition required for incremental passivity.

E. δ -dissipativity and Weighted-Contractivity

The concepts of δ -passivity, and δ -antipassivity, are generalized in [2] to notions based on δ -dissipativity inequalities that afford additional flexibility by allowing weighting matrices to be introduced in (20) and (23b). An analysis of stability of $\mathbb{NE}(F)$ is then developed in [2] that is based on this article and extends some of its results⁷. When the PDM is memoryless and specified by a population game, the conditions for stability in [2] remain valid for *weighted-contractive* games, of which contractive ones are a particular case. This is especially beneficial in multipopulation settings in which the contractive properties of the game vary from one population to another, such as in [64], [65].

VII. NASH STATIONARITY AND CONVERGENCE TO $\mathbb{NE}(\bar{\mathcal{F}})$

We start by defining a key property called *Nash Stationarity*, which will allow us to associate equilibria of an EDM with the set of best responses to a deterministic payoff vector.

Definition 16. (Nash Stationarity) A given EDM specified by $\mathcal{V} : \mathbb{X} \times \mathbb{R}^n \to \mathbb{R}^n$ satisfies Nash stationarity if the following equivalence holds:

$$\mathcal{V}(z,r) = 0 \Leftrightarrow z \in \arg\max_{\bar{z} \in \mathbb{X}} \bar{z}^T r, \quad z \in \mathbb{X}, \ r \in \mathbb{R}^n$$
(29)

In the framework of [26], Nash stationarity of the mean dynamics is crucial to establishing that the mean population state converges to the set of Nash equilibria of an underlying contractive population game. Not surprisingly, it will also be essential in our analysis, as is evidenced by the following lemma. Fortunately, as we discuss in Remarks 5 and 7, the EDM classes considered throughout this section satisfy Nash stationarity.

Lemma 2. Consider that a mean closed loop model is formed by a given PDM and an EDM that is Nash stationary, δ passive, and has an informative δ -storage function S. If the PDM is weak δ -antipassive then $\mathbb{NE}(\bar{\mathcal{F}})$ is globally attractive. If the PDM is δ -antipassive then $\mathbb{NE}(\bar{\mathcal{F}})$ is globally asymptotically stable.

A proof of Lemma 2 is given in Appendix A. Notice that Lemma 2 is restricted to the case in which the EDM is δ -passive and the PDM is either weak δ -antipassive or δ antipassive. This stands in contrast with Case II of Lemma 1, which allows a PDM to be weak δ -antipassive with positive deficit ν^* at the expense of restricting the EDM to be δ -passive with surplus $\eta^* > \nu^*$. This level of generality is not viable for the EPT and IPC EDM defined below because, as we show in [40, Corollary IV.3], they are not strictly output δ -passive.

A. Integrable Excess Payoff Target (EPT) EDM

We start by defining Excess Payoff Target (EPT) EDM by specifying the properties that the associated protocol must satisfy.

Definition 17. (Excess Payoff Target (EPT) EDM)

A given protocol T yields an EPT EDM if it can be written as:

$$\begin{aligned}
\mathcal{T}_{ij}(r,z) &= \mathcal{T}_j^{EPT}(\hat{r}) \\
\hat{r}_i &\stackrel{\text{def}}{=} r_i - \frac{1}{m} \sum_{i=1}^n r_i z_i
\end{aligned}, \quad r \in \mathbb{R}^n, \ z \in \mathbb{X} \quad (30)
\end{aligned}$$

where \mathcal{T}^{EPT} : $\mathbb{R}^n_* \to \mathbb{R}^n_+$ is a Lipschitz continuous map, \hat{r} is the vector of excess payoff relative to the population average and $\mathbb{R}^n_* = \mathbb{R}^{\overline{n}} - \operatorname{int}(\mathbb{R}^n)$ is the set of possible excess payoff vectors. In addition, \mathcal{T}^{EPT} must satisfy the following acuteness condition:

$$\hat{r}^T \mathcal{T}^{EPT}(\hat{r}) > 0, \quad \hat{r} \in \operatorname{int}(\mathbb{R}^n_*)$$
(31)

A comprehensive analysis and motivation for this protocol class is provided in [66].

Remark 5. (EPT EDM is Nash Stationary)

In order to simplify the structure of our article, and given that there is no significant disadvantage in doing so, we adopt the convention that every EPT EDM satisfies acuteness (31). A trivial adaptation to our formulation of [4, Theorem 5.5.2

⁷We refer the reader to [2] for a thorough comparison

and Exercise 5.5.7] for excess payoff target dynamics shows that our acuteness assumption guarantees that every EPT EDM is Nash stationary, which is crucial for the results in this section.

Definition 18. (Integrable EPT EDM) A given EPT protocol $\mathcal{T}^{EPT} : \mathbb{R}^n_* \to \mathbb{R}^n_+$ is integrable if there is a continuously differentiable function $\mathcal{I}^{EPT} : \mathbb{R}^n \to \mathbb{R}$ such that the following holds:

$$\mathcal{T}^{EPT}(\hat{r}) = \nabla \mathcal{I}^{EPT}(\hat{r}), \quad \hat{r} \in \mathbb{R}^n_* \tag{32}$$

We refer to \mathcal{I}^{EPT} as the revision potential of \mathcal{T}^{EPT} .

We can now proceed with establishing that any given EPT EDM with integrable protocol is δ -passive and has an informative δ -storage function. This key step will allow us to use Lemma 2 to ascertain in Theorem 1 that the mean population state of a mean closed loop model converges globally to $\mathbb{NE}(\bar{\mathcal{F}})$.

Proposition 3. If a given EPT EDM is integrable with revision potential \mathcal{I}^{EPT} then it is δ -passive and there is a constant γ for which \mathcal{S}^{EPT} given below is an informative δ -storage function:

$$\mathcal{S}^{EPT}(z,r) = m \,\mathcal{I}^{EPT}(\hat{r}) - \gamma, \quad z \in \mathbb{X}, \ r \in \mathbb{R}^n$$
(33)

In addition, the following equivalence holds:

$$\mathcal{S}^{EPT}(z,r) = 0 \Leftrightarrow z \in \arg\max_{\bar{z} \in \mathbb{X}} \bar{z}^T r, \quad z \in \mathbb{X}, \ r \in \mathbb{R}^n$$
(34)

A proof of Proposition 3 is given in Appendix B. Notice that Proposition 3 extends [30, Theorem 4.4] in two ways.

- Unlike Proposition 3, each δ-storage function in [30, Theorem 4.4] is constructed for a given upper-bound on ||r||, which must be known a priori (see also [30, Eq. (62)]). For each integrable EPT EDM, our construction provides a unique δ-storage function without any such assumptions.
- More importantly, Proposition 3 guarantees that a constant γ exists for which (34) holds. This is a key fact in proving Theorem 1, and consequently Corollary 2, at the level of generality we have here.

The following specifies an important subclass of integrable EPT EDM for which a δ -storage function can be readily constructed.

Definition 19. (Separable EPT EDM) A given EPT EDM is separable if its protocol \mathcal{T}^{EPT} can be written as:

$$\mathcal{T}_{j}^{EPT}(\hat{r}) = \mathcal{T}_{j}^{SEPT}(\hat{r}_{j}), \quad \hat{r} \in \mathbb{R}_{*}^{n}, \ j \in \{1, \dots, n\}$$
(35)

where $\mathcal{T}_{j}^{SEPT} : \mathbb{R} \to \mathbb{R}_{+}$ is a Lipschitz continuous map for each j in $\{1, \ldots, n\}$.

The following corollary follows from Proposition 3 and the fact that a separable EPT protocol is also integrable.

Corollary 1. If a given EPT EDM is separable with protocol \mathcal{T}^{SEPT} then it is δ -passive and \mathcal{S}^{SEPT} given below is an informative δ -storage function:

$$\mathcal{S}^{SEPT}(z,r) = \sum_{i=1}^{n} \int_{0}^{\hat{r}_{i}} \mathcal{T}_{i}^{SEPT}(\tau) \,\mathrm{d}\tau, \quad z \in \mathbb{X}, \ r \in \mathbb{R}^{n}$$
(36)

The following is a widely used example of EPT protocol, which was originally introduced in [67] to prove key properties of two-player zero-sum games.

Example 4. (BNN EDM) The Brown-von Neumann-Nash (BNN) EDM, as named in [22], is specified by the following separable EPT protocol⁸:

$$\mathcal{T}_{j}^{BNN}(\hat{r}) \stackrel{\text{def}}{=} [\hat{r}_{j}]_{+}, \quad \hat{r} \in \mathbb{R}^{n}_{*}$$
(37)

The following is the associated δ -storage function, which is informative:

$$\mathcal{S}^{BNN}(z,r) = \frac{1}{2} \sum_{i=1}^{n} [\hat{r}_i]_+^2, \quad z \in \mathbb{X}, \ r \in \mathbb{R}^n$$
(38)

When agents follow the BNN protocol they are likely to switch to strategies whose payoff is higher than the average payoff for the population. The higher the excess payoff for a given strategy, relative to the average, the more likely an agent will select it.

We can now state our main theorem establishing an important convergence theorem for integrable EPT EDM.

Theorem 1. Consider a mean closed loop model formed by an integrable EPT EDM and a PDM. If the PDM is weak δ antipassive then $\mathbb{NE}(\bar{\mathcal{F}})$ is globally attractive. If the PDM is δ -antipassive then $\mathbb{NE}(\bar{\mathcal{F}})$ is globally asymptotically stable.

Proof. The proof follows immediately from Proposition 3, Lemma 2, and Remark 5. \Box

The following corollary is an immediate consequence of Proposition 2 and Theorem 1.

Corollary 2. Consider that a memoryless PDM is specified by a given continuously differentiable contractive population game \mathcal{F} . Let a mean closed loop model be formed by an integrable EPT EDM and the memoryless PDM. The set $\mathbb{NE}(\mathcal{F})$ is globally asymptotically stable.

Remark 6. (Corollary 2 extends [26, Theorem 5.1]) Notice that, in what regards the trajectory of the mean population state, when the PDM is memoryless the mean closed loop model is equivalent to the formulation in [26, Eq. (E) of §4.3]. Consequently, Corollary 2 extends [26, Theorem 5.1] because the latter guarantees global asymptotic stability only when the protocol is separable or \mathcal{F} has a unique Nash equilibrium. Our more general result is possible, in part, because Proposition 3 asserts the important fact that a δ storage function satisfying (34) exists for any integrable EPT protocol.

B. Impartial Pairwise Comparison (IPC) EDM

We now proceed with defining and characterizing global convergence properties for impartial pairwise comparison (IPC) EDM, whose designation was proposed in [13] for a more general context.

⁸See also [4, Examples 5.5.1 and Exercise 5.5.1].

Definition 20. (Impartial Pairwise Comparison (IPC) EDM) A given protocol \mathcal{T} yields an impartial pairwise comparison (IPC) EDM if it can be written as:

$$\mathcal{T}_{ij}(r,z) = \mathcal{T}_j^{IPC}(r_j - r_i), \quad r \in \mathbb{R}^n, \ z \in \mathbb{X}$$
(39)

where $\mathcal{T}^{IPC} : \mathbb{R}^n \to \mathbb{R}^n_+$ is a Lipschitz continuous map, which also satisfies the following sign preservation condition:

$$\begin{cases} \mathcal{T}_{j}^{IPC}(r_{j}-r_{i}) > 0, & \text{if } r_{j} > r_{i} \\ \mathcal{T}_{j}^{IPC}(r_{j}-r_{i}) = 0, & \text{if } r_{j} \le r_{i} \end{cases}, \quad r \in \mathbb{R}^{n}$$
(40)

According to an IPC protocol, an agent is likely to switch to strategies offering a higher payoff. Typically, the likelihood of switching to a given strategy increases with its payoff.

Remark 7. (IPC EDM is Nash Stationary) It follows from a trivial modification of [4, Theorem 5.6.2] that the IPC EDM also satisfies Nash stationarity.

The following proposition shows that the method to construct the Lyapunov function in [26, Theorem 7.1] can be adapted to obtain an informative δ -storage function for an IPC EDM.

Proposition 4. Let a Lipschitz continuous map $\mathcal{T}^{IPC} : \mathbb{R}^n \to \mathbb{R}^n_+$ specify the protocol of an IPC EDM. The IPC EDM is δ -passive and the map $\mathcal{S}^{IPC} : \mathbb{X} \times \mathbb{R}^n \to \mathbb{R}_+$ defined below is an informative δ -storage function:

$$\mathcal{S}^{IPC}(z,r) \stackrel{\text{def}}{=} \sum_{i=1}^{n} \sum_{j=1}^{n} z_i \int_0^{r_j - r_i} \mathcal{T}_j^{IPC}(\tau) \, \mathrm{d}\tau,$$
$$z \in \mathbb{X}, \ r \in \mathbb{R}^n \quad (41)$$

A simple example is the so-called Smith EDM defined below, which was originally proposed in [43] to investigate a traffic assignment problem.

Example 5. (Smith EDM) The Smith EDM is specified by the following IPC protocol⁹:

$$\mathcal{T}_{j}^{Smith}(r_{j} - r_{i}) \stackrel{\text{def}}{=} [r_{j} - r_{i}]_{+}, \quad r \in \mathbb{R}^{n}$$
(42)

The following is the associated δ -storage function, which is informative:

$$\mathcal{S}^{Smith}(z,r) \stackrel{\text{def}}{=} \sum_{i=1}^{n} \sum_{j=1}^{n} z_i [r_j - r_i]_+^2$$
(43)

We can finally make use of Lemma 2 to state our main stability theorem for IPC EDM.

Theorem 2. Consider a mean closed loop model formed by an IPC EDM and a PDM. If the PDM is weak δ -antipassive then $\mathbb{NE}(\bar{\mathcal{F}})$ is globally attractive. If the PDM is δ -antipassive then $\mathbb{NE}(\bar{\mathcal{F}})$ is globally asymptotically stable.

Proof. The proof follows immediately from Proposition 4, Lemma 2, and Remark 7. \Box

VIII. PERTURBED BEST RESPONSE (PBR) EDM: CONVERGENCE TO $\mathbb{PE}(\bar{\mathcal{F}}, \mathcal{Q})$

In this section, we consider a class of protocols according to which the mean population state is steered towards its best response to a perturbed payoff. The perturbation models imperfections in the perception of the payoff by the agents. In a prescriptive scenario or engineering application, the perturbation could account for sensor noise or limitations of the network disseminating payoff and population state information.

Definition 21. (Payoff Perturbation) Let Q : $int(X) \to \mathbb{R}$ be a given map. We deem Q an admissible payoff perturbation if it is twice continuously differentiable and satisfies the following conditions:

$$\tilde{z}^T \nabla^2 \mathcal{Q}(z) \tilde{z} > 0, \quad z \in \mathbb{X}, \ \tilde{z} \in \mathbb{TX} - \{0\}$$
(44)

$$\lim_{z_{\min} \to 0} \|\nabla \mathcal{Q}(z)\| = \infty, \quad \text{where} \quad z_{\min} \stackrel{\text{def}}{=} \min_{1 \le i \le n} z_i \quad (45)$$

The subset of X for which z_{min} is zero is often referred to as the boundary of X and is denoted as bd(X). For every admissible perturbation Q, below we also define the associated perturbed maximizer:

$$\mathcal{M}^{\mathcal{Q}}(r) \stackrel{\text{def}}{=} \arg\max_{z \in \text{int}(\mathbb{X})} \left(z^T r - \mathcal{Q}(z) \right)$$
(46)

The so-called choice function can be computed as $C^{\mathcal{Q}}(r) = \frac{1}{m} \mathcal{M}^{\mathcal{Q}}(r)$ for r in \mathbb{R}^n .

§6.2 of [4] includes a comprehensive discussion of the properties of $\mathcal{M}^{\mathcal{Q}}$. Notably, it explains why, for each r in \mathbb{R}^n , $\mathcal{M}^{\mathcal{Q}}(r)$ takes a single value in $\operatorname{int}(\mathbb{X})$, in contrast with best response maps that are in general set valued, and it also discusses analogs of most of the notions we will define below. The seminal article [68] offers a well-documented justification for the model adopted here and [69] provides an important discrete choice theorem relating \mathcal{Q} with the distribution of the additive noise that characterizes a probabilistic formulation of $\mathcal{C}^{\mathcal{Q}}$.

Convention: We should note that in most published work, the domain of the payoff perturbation is a *normalized* version of X denoted by $\Delta = \{\frac{1}{m}z | z \in X\}$. However, we find that, in our context, stating the definitions and results consistently in terms of X simplifies our notation.

The following is the general form of the PBR EDM, which was originally proposed in an slightly different but equivalent form in [70].

Definition 22. (Perturbed Best Response (PBR) EDM) Consider that an admissible payoff perturbation Q is given. A given protocol T yields a perturbed best response (PBR) EDM associated with Q if it can be written as:

$$\mathcal{T}_{ij}(r,z) = \mathcal{C}_j^{\mathcal{Q}}(r), \quad r \in \mathbb{R}^n, \ z \in \mathbb{X}$$
(47)

The following expression is determined according to (6):

$$\tilde{\mathcal{V}}^{\mathcal{Q}}(z,r) = \mathcal{M}^{\mathcal{Q}}(r) - z, \quad z \in \mathbb{X}, \ r \in \mathbb{R}^n$$
 (48)

⁹See also [4, Example 5.6.1 and Exercise 5.6.1].

A. Perturbed Stationarity for PBR EDM

Unlike the EPT EDM and IPC EDM described in §VII, the PBR EDM does not satisfy Nash stationarity. However, as pointed out in [4, Observation 6.2.7], it does satisfy *Perturbed Stationarity* as defined below.

Definition 23. (Perturbed Equilibrium Set and Virtual Payoff)

Given a PDM with continuously differentiable \overline{F} and an admissible payoff perturbation Q, the associated perturbed equilibrium is defined as:

$$\mathbb{PE}(\bar{\mathcal{F}}, \mathcal{Q}) \stackrel{\text{def}}{=} \left\{ z \in \mathbb{X} \mid z = \mathcal{M}^{\mathcal{Q}}(\bar{\mathcal{F}}(z)) \right\}$$
(49)

An immediate adaptation of [4, Theorem 6.2.8] to our context leads to the conclusion that the perturbed equilibrium can also be specified as the Nash equilibrium of the so-called virtual payoff $\tilde{\mathcal{F}}^{\mathcal{Q}}$: $\operatorname{int}(\mathbb{X}) \to \mathbb{R}^n$ defined as:

$$\tilde{\mathcal{F}}^{\mathcal{Q}}(z) \stackrel{\text{def}}{=} \bar{\mathcal{F}}(z) - \nabla \mathcal{Q}(z), \quad z \in \text{int}(\mathbb{X})$$
(50)

In summary, we can state the following:

$$\mathbb{NE}(\tilde{\mathcal{F}}^{\mathcal{Q}}) = \mathbb{PE}(\bar{\mathcal{F}}, \mathcal{Q}) \tag{5}$$

1)

Remark 8. (Perturbed Stationarity) It is an immediate consequence of (48) that the PBR EDM satisfies the following equivalence also referred to as perturbed stationarity:

$$\tilde{\mathcal{V}}^{\mathcal{Q}}(z,r) = 0 \Leftrightarrow z = \mathcal{M}^{\mathcal{Q}}(r), \quad z \in \mathbb{X}, \ r \in \mathbb{R}^n$$
 (52)

In addition, it follows from [68, Theorem 3.1] that if $\overline{\mathcal{F}}$ is continuously differentiable and contractive then $\mathbb{PE}(\overline{\mathcal{F}}, \mathcal{Q})$ is a singleton.

B. δ -passivity Characterization for PBR EDM

The following proposition establishes δ -passivity properties for a given PBR EDM, which will allow us to use Lemma 1 to assert in Theorem 3 sufficient conditions under which $\mathbb{PE}(\bar{\mathcal{F}}, \mathcal{Q})$ is globally attractive and globally asymptotically stable.

Proposition 5. Consider that an admissible payoff perturbation Q is given, for which we define the following candidate δ -storage function:

$$\mathcal{S}^{PBR}(z,r) \stackrel{\text{def}}{=} \max_{\bar{z} \in \text{int}(\mathbb{X})} \left(\bar{z}^T r - \mathcal{Q}(\bar{z}) \right) - \left(z^T r - \mathcal{Q}(z) \right),$$
$$z \in \mathbb{X}, \ r \in \mathbb{R}^n \quad (53)$$

Let η^* be the infimum of all nonnegative constants η for which the following holds:

$$\tilde{z}^T \nabla^2 \mathcal{Q}(z) \tilde{z} \ge \eta \tilde{z}^T \tilde{z}, \quad z \in \operatorname{int}(\mathbb{X}), \ \tilde{z} \in \mathbb{TX}$$
 (54)

One of the two cases holds:

- (Case I) If $\eta^* \ge 0$ then the PBR EDM is δ -passive and S^{PBR} is an informative δ -storage function.
- (Case II) If η* > 0 then the PBR EDM is δ-passive with surplus η* and S^{PBR} is an informative δ-storage function.

A proof of Proposition 5 is given in Appendix B. Notice that [68, Theorem 3.1] uses a Lyapunov function that is

analogous to S^{PBR} to establish convergence results in the framework of contractive population games.

Example 6. (Logit EDM) *The Logit EDM is specified by the following protocol*¹⁰:

$$\mathcal{C}_{i}^{\mathcal{Q}}(r) \stackrel{\text{def}}{=} \frac{e^{\eta^{-1}r_{i}}}{\sum_{j=1}^{n} e^{\eta^{-1}r_{j}}}, \quad r \in \mathbb{R}^{n}$$
(55)

where η is a positive constant. The following is the associated δ -storage function, which is informative:

$$\mathcal{S}^{Logit}(z,r) = \max_{\bar{z} \in \operatorname{int}(\mathbb{X})} \left(\bar{z}^T r - \mathcal{Q}(\bar{z}) \right) - \left(z^T r - \mathcal{Q}(z) \right),$$
$$z \in \mathbb{X} \quad r \in \mathbb{R}^n \quad (56)$$

where the payoff perturbation Q is given by $Q(z) = \eta \sum_{i=1}^{n} z_i \ln z_i$. The parameter η is referred to as the noise level [68].

C. Global Convergence to Perturbed Equilibria for PBR EDM

At this point, we have defined all the key concepts and presented the preliminary results required to state our main theorem establishing the conditions under which we can guarantee global convergence to $\mathbb{PE}(\bar{\mathcal{F}}, \mathcal{Q})$.

Theorem 3. Consider a mean closed loop model formed by a δ -passive PBR EDM characterized by an admissible payoff perturbation Q and a PDM with a continuously differentiable \overline{F} . One of the following two cases holds:

- (Case I) If the PDM is weak δ-antipassive then PE(F, Q) is globally attractive. If the PDM is δ-antipassive then PE(F, Q) is globally asymptotically stable.
- (Case II) If the PDM is weak δ -antipassive with positive deficit ν^* and the PBR EDM is δ -passive with surplus $\eta^* > \nu^*$ then $\mathbb{PE}(\bar{\mathcal{F}}, \mathcal{Q})$ is globally attractive. If the PDM is δ -antipassive with positive deficit ν^* and the PBR EDM is δ -passive with surplus $\eta^* > \nu^*$ then $\mathbb{PE}(\bar{\mathcal{F}}, \mathcal{Q})$ is globally asymptotically stable.

A proof of Theorem 3 is given in Appendix B.

IX. SMOOTHING-ANTICIPATORY PDM: DEFINITION AND δ -ANTIPASSIVITY PROPERTIES

In this section, we study the class of so-called smoothinganticipatory PDM, which extends both the anticipatory and smoothing modified payoff dynamics, which were considered in [30], [71]–[73] to account for learning dynamics.

We start with defining the smoothing-anticipatory PDM class in a way that is consistent with our formulation. Subsequently, in §IX-A and §IX-B, we establish sufficient conditions under which a smoothing-anticipatory PDM is δ -antipassive for the case when the stationary population game is potential.

Definition 24. (Smoothing-Anticipatory PDM) Consider that $\mathcal{F} : \mathbb{X} \to \mathbb{R}^n$ is a given continuously differentiable map defining a population game. Given a positive constant α and

¹⁰See also [68], [69].

non-negative parameters μ_0 , μ_1 , and μ_2 satisfying $\mu_0 + \mu_1 = 1$, the associated <u>smoothing-anticipatory</u> PDM is defined as follows:

$$\dot{q}(t) = \alpha \left(\mathcal{F}(u(t)) - q(t) \right)$$
(57a)

$$p(t) = \mu_0 \mathcal{F}(u(t)) + \mu_1 q(t) + \mu_2 \dot{q}(t)$$
(57b)

for $t \geq 0$, $q(0) \in \mathbb{R}^n$, and $u \in \mathfrak{X}$.

In order to show that (57b) complies with (1), it suffices to notice that we can substitute the expression (57a) for $\dot{q}(t)$ to get the following alternative formula for p(t):

$$p(t) = (\mu_0 + \alpha \mu_2) \mathcal{F}(u(t)) + (\mu_1 - \alpha \mu_2) q(t)$$

Remark 9. The following are parameter choices leading to existing PDM types:

- When $\mu_0 = 1$ and $\mu_1 = \mu_2 = 0$ the PDM is memoryless.
- When $\mu_0 = 1$, $\mu_1 = 0$, and $\mu_2 > 0$ we obtain an anticipatory PDM, as considered in [30], [71]–[73].
- The smoothing PDM considered in [30] is obtained when $\mu_0 = 0, \ \mu_1 = 1, \ and \ \mu_2 = 0.$

The following proposition guarantees that any smoothinganticipatory PDM satisfies Assumptions 1 and 2.

Proposition 6. Let $\mathcal{F} : \mathbb{X} \to \mathbb{R}^n$ be a given continuously differentiable map defining a population game. Given positive α and non-negative μ_0 , μ_1 , and μ_2 satisfying $\mu_0 + \mu_1 = 1$, the associated smoothing-anticipatory PDM satisfies Assumption 1 (boundedness). It also satisfies Assumption 2, and the stationary population game is $\overline{\mathcal{F}} = \mathcal{F}$.

Proof. We start by writing the explicit solution of (57) for a given input u in \mathfrak{X} and q(0) in \mathbb{R}^n :

$$q(t) = \alpha \int_0^t e^{-\alpha(t-\tau)} \mathcal{F}(u(\tau)) \,\mathrm{d}\tau + e^{-\alpha t} q(0), \quad t \ge 0$$
(58)

Since \mathcal{F} is continuous, we conclude from (58) that the following inequality holds and the right-hand side is finite:

$$||q|| \le \max_{z \in \mathbb{X}} ||\mathcal{F}(z)|| + ||q(0)||,$$
 (59)

which implies that the <u>PDM is bounded</u> in the sense of Assumption 1. In order to prove that $\overline{F} = F$, we use a Lyapunov-like argument based on the following function:

$$\mathcal{L}(z,s) = \frac{1}{2\alpha} \big(\mathcal{F}(z) - s \big)^T \big(\mathcal{F}(z) - s \big), \quad z \in \mathbb{X}, \ s \in \mathbb{R}^n$$
(60)

Now, we can use this to calculate the following derivative:

$$\frac{\mathrm{d}}{\mathrm{d}t}\mathcal{L}(u(t),q(t)) = -2\alpha\mathcal{L}(u(t),q(t)) + \frac{1}{\alpha} \Big(\mathcal{F}(u(t)) - q(t)\Big)^T D\mathcal{F}(u(t))\dot{u}(t) \quad (61)$$

Since \mathcal{F} is continuously differentiable, $||u|| \leq m$, and, as we proved above, q is bounded, we conclude that when $\dot{u}(t)$ tends to zero the second term on the right-hand side above vanishes, which implies that the following limit holds:

$$\lim_{t \to \infty} \|q(t) - \mathcal{F}(u(t))\| = 0$$
(62)

As a result, from (57a) we infer that \dot{q} tends to zero and from (57b) we conclude that $\lim_{t\to\infty} ||p(t) - \mu_0 \mathcal{F}(u(t)) - \mu_1 q(t)|| = 0$. Finally, using this fact, that $\mu_0 + \mu_1 = 1$, and (62) we infer that $\lim_{t\to\infty} ||p(t) - \mathcal{F}(u(t))|| = 0$.

Also, we note that the set $\{(z,s) \in \mathbb{X} \times \mathbb{R}^n | \mathcal{H}(z,s) = \mathcal{F}(z)\}$ is equivalent to either a compact subset $\{(z,s) \in \mathbb{X} \times \mathbb{R}^n | s = \mathcal{F}(z)\}$ if $\mu_1 \neq \alpha \mu_2$, or the entire set $\mathbb{X} \times \mathbb{R}^n$ otherwise. This means that Assumption 2 is satisfied and the stationary population game is well-defined and is given by $\overline{\mathcal{F}} = \mathcal{F}$.

A. Smoothing-Anticipatory PDM when \mathcal{F} is Potential Affine

Notice that δ -antipassivity for the classes of anticipatory and smoothing PDM was studied separately in [30] for the case when \mathcal{F} is affine, potential, and strictly contractive. Below, in Proposition 7, we determine sufficient conditions for weak δ antipassivity for smoothing-anticipatory PDM associated with affine potential \mathcal{F} that is not required to be strictly contractive.

Definition 25. (**Projection Matrix** Φ) *Henceforth, we will use* a projection matrix Φ in $\mathbb{R}^{n \times n}$ defined as follows:

$$\Phi_{ij} = \begin{cases} \frac{n-1}{n} & \text{if } i = j \\ -\frac{1}{n} & \text{otherwise} \end{cases}$$
(63)

Definition 26. Given a real symmetric matrix M, the largest eigenvalue of M is represented as $\overline{\lambda}(M)$.

Proposition 7. Let \mathcal{F} be an affine population game specified as follows:

$$\mathcal{F}(z) = Fz + \bar{r}, \quad z \in \mathbb{X} \tag{64}$$

where $F \in \mathbb{R}^{n \times n}$ is such that $\Phi F \Phi$ is symmetric¹¹, and \bar{r} is a constant vector in \mathbb{R}^n . Consider that \mathcal{F} , a given positive α , and non-negative μ_0 , μ_1 , and μ_2 satisfying $\mu_0 + \mu_1 = 1$ define a smoothing-anticipatory PDM. Let λ^* be selected as:

$$\lambda^* = \bar{\lambda}(\Phi F \Phi)$$

The PDM satisfies the following:

- *i)* If $\lambda^* = 0$ then the PDM is weak δ -antipassive.
- ii) If $\lambda^* > 0$ and $\mu_0 + \alpha \mu_2 \le 1$ then the PDM is weak δ -antipassive with deficit λ^* .
- iii) If $\lambda^* > 0$ and $\mu_0 + \alpha \mu_2 > 1$ then the PDM is weak δ -antipassive with deficit $(\mu_0 + \alpha \mu_2)\lambda^*$.

A proof of Proposition 7 is given in Appendix C.

Proposition 8. If, in addition to the conditions of Proposition 7, a PDM is specified by a symmetric and negative definite F then it is δ -antipassive.

Proof. The proof mirrors that of [30, Theorem 4.5, Theorem 4.7] by showing that \mathcal{L} given below is a δ -antistorage function satisfying (23).

$$\mathcal{L}(z,s) = -(Fz + \bar{r} - s)^T F^{-1}(Fz + \bar{r} - s),$$
$$z \in \mathbb{X}, \ s \in \mathbb{R}^n \quad (65)$$

 $^{11}\text{This}$ implies that $\mathcal F$ is a potential population game. See [4] for more details.

B. Smoothing PDM when \mathcal{F} is Potential Nonlinear

In the following proposition, we establish δ -antipassivity of smoothing PDM. We note that unlike the case considered in Proposition 7, we allow the stationary population game \mathcal{F} to be nonlinear.

Proposition 9. Let $\mathcal{F} : \mathbb{X} \to \mathbb{R}^n$ admit a strictly concave potential function $f : \mathbb{R}^n \to \mathbb{R}$ for which $\nabla f = \mathcal{F}$ holds on \mathbb{X} . Suppose that f is twice continuously differentiable and $\operatorname{Im}(\mathcal{F}) \subset \operatorname{int}(\mathbb{D}^*)$ holds, where $\operatorname{Im}(\mathcal{F})$ and \mathbb{D}^* are, respectively, defined as

$$\operatorname{Im}(\mathcal{F}) = \{\mathcal{F}(z) \mid z \in \mathbb{X}\}$$
$$\mathbb{D}^* = \left\{ s \in \mathbb{R}^n \,\middle| \, \sup_{y \in \mathbb{R}^n} (f(y) - s^T y) < \infty \right\}$$

Consider that \mathcal{F} and a given positive α define a smoothing PDM for which $q(0) \in int(\mathbb{D}^*)$ holds. The PDM is δ antipassive and its δ -antistorage function is given by

$$\mathcal{L}(z,s) = \alpha \left[\sup_{y \in \mathbb{R}^n} (f(y) - s^T y) - (f(z) - s^T z) \right]$$
(66)

A proof of Proposition 9 is given in Appendix C.

Remark 10. In Proposition 9, we assume that the initial condition of the smoothing PDM satisfies $q(0) \in int(\mathbb{D}^*)$. In fact, based on Lemma 5 in Appendix, it can be verified that given any $q(0) \in \mathbb{R}^n$ and $u \in \mathfrak{X}$, the state q(t) of the PDM converges to a compact convex subset of $int(\mathbb{D}^*)$ containing $Im(\mathcal{F})$. This implies that the state trajectory q enters the set $int(\mathbb{D}^*)$ in a finite time.

X. NUMERICAL EXAMPLES AND SIMULATIONS

Based on the population games described in Examples 1-3, we provide numerical examples, with simulation results, to demonstrate how our main results can be used to assess global convergence to equilibria of the mean closed loop model (7). In particular, in Examples 7 and 8, we consider the cases in which the deterministic payoff is governed by the conventional population game (memoryless PDM) and the smoothing-anticipatory PDM. In Example 9, we examine how the δ -passivity surplus for EDM affects the stability of Nash equilibria of the underlying stationary population game.

Example 7. We revisit the congestion game described in *Example 1.* Consider that the function \mathcal{D}_i is defined as follows:

$$\mathcal{D}_{i}(s) = \begin{cases} 2s & \text{if } i = 2\\ s & \text{otherwise} \end{cases}$$
(67)

Note that the definition of \mathcal{D}_i suggests that the delay incurred on link 2 is twice that on other link. From (67), we can explicitly express the payoff function $\mathcal{F}^{Ex.1}$ as

$$\mathcal{F}^{Ex.1}(z) = \begin{bmatrix} -3z_1 - z_3\\ -2z_2 - z_3\\ -z_1 - z_2 - 3z_3 \end{bmatrix}$$
(68)

Using $\mathcal{F}^{Ex.1}$, we define (a) a memoryless PDM and (b) an anticipatory PDM ($\mu_2 = 5$) for which both the PDMs are δ -antipassive. In feedback interconnection with the BNN EDM,

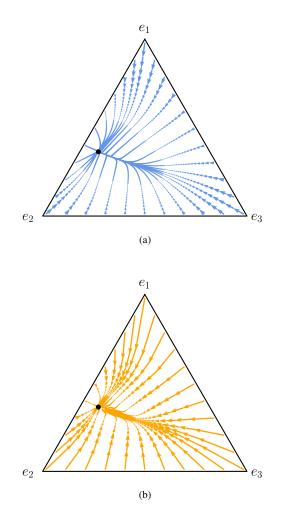


Fig. 5. Population state trajectories induced by the BNN EDM under (a) the memoryless PDM and (b) the anticipatory PDM both defined by the congestion game (68). The black dots indicate the unique Nash equilibrium of the game.

we construct two mean closed loop models with which we compare their asymptotic and transient behavior.

Fig. 5 and Fig. 6 illustrate population state trajectories derived by the two mean closed loop models. As we observe from Fig. 5, all the trajectories converge to the unique Nash equilibrium of (68), which we can also conclude from Theorem 1 and Proposition 7. On the other hand, the trajectories exhibit different transient behavior in that, as illustrated in Fig. 6, the trajectories induced under the anticipatory PDM converge at faster rate than those induced under the memoryless PDM. The simulation results suggest that the agents' anticipation of future payoffs would improve the rate of convergence to the Nash equilibrium.

Example 8. We revisit the electricity demand response game described in Example 2. We select the parameter y describing the reduction level of consumers' power consumption to be $y = (10^{-2}, 10^{-1}, 1)$ and define the cost function (9) at the

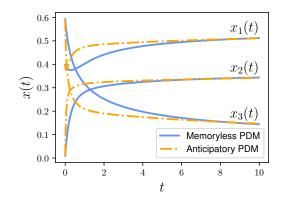


Fig. 6. Comparison of two population state trajectories induced by the BNN EDM under the memoryless PDM and the anticipatory PDM for (68), where both the trajectories have the same initial condition.

EPU as

$$\bar{f}(z) = 5z_1^2 + \frac{5}{2}z_2^2 + \frac{1}{2}z_3^2 + \left(y^T z - 1\right)$$
(69)

in which case the cost signal (10) is specified by

$$\mathcal{F}^{Ex.2}(z) = \begin{bmatrix} -10z_1 - 10^{-2} \\ -5z_2 - 10^{-1} \\ -z_3 - 1 \end{bmatrix}$$
(70)

Using $\mathcal{F}^{Ex.2}$, we define (a) a memoryless PDM and (b) a smoothing PDM ($\alpha = 1$) for which both the PDMs are δ antipassive. We consider that the agents in the population revise their strategies according to the Smith protocol (42). Using Theorem 2 and Proposition 7, we assert that population state trajectories derived by the Smith EDM for both the PDMs converge to the unique Nash equilibrium of (70).

In this example, we aim at investigating the effect of the payoff smoothing. For this purpose, we suppose that the cost signal (70) is subject to an additive perturbation that has the standard normal distribution. We execute multiple rounds of simulations for each pre-selected initial condition and compute the average of the resulting trajectories. Also we evaluate the average of the cost function (69) evaluated along the trajectories, starting from one fixed initial condition.

Fig. 7 illustrates averaged population state trajectories starting from different initial conditions. As we can observe from the figure, in the memoryless PDM case, the trajectories tend to approach the Nash equilibrium; however, because of the perturbation, the trajectories do not precisely converge to the Nash equilibrium. On the other hand, in the smoothing PDM case, the trajectories converge to a limit point that is closer to the Nash equilibrium than the memoryless PDM case. Fig. 8 depicts the average of the cost $\bar{f}(x(t))$ evaluated along the population state trajectories in both the memoryless PDM and smoothing PDM cases. We can observe that the smoothing PDM incurs a smaller average cost than the memoryless PDM case.

From these observations, we conclude that as the payoff smoothing removes short term fluctuations in the cost signal, it allows the agents to revise their strategies according to longer term trends in the signal. Interestingly, in our demand response

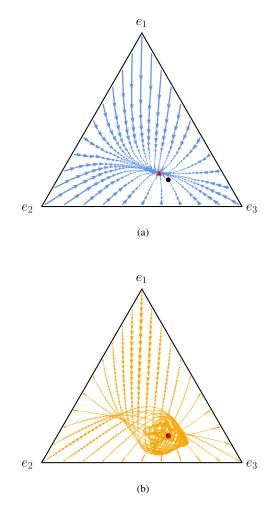


Fig. 7. Averaged population state trajectories induced by the Smith EDM under (a) the memoryless PDM and (b) the smoothing PDM both defined by the electricity demand response game (10) subject to an additive perturbation. The black dots indicates the unique Nash equilibrium of the game where as the red triangles represent the limit point of the trajectories.

example, such payoff smoothing allows the population to select better strategy profiles that incur smaller costs at the EPU.

Example 9. Let us revisit the task allocation game described in Example 3 in which the reward functions \mathcal{R}_i are identical and defined as follows (also see Fig. 9 for the illustration of \mathcal{R}_i):

$$\mathcal{R}_{i}(s) = \frac{1}{1 + \exp(-100(s - 0.2))} - \frac{1}{1 + \exp(-20(s - 0.5))}, \ s \in [0, 1] \quad (71)$$

Here we consider the task allocation game defined by the memoryless PDM $\mathcal{F}^{Ex.3}$ which is δ -antipassive with deficit $\nu^* (< 25)$.

Similar to the scenario discussed in [74, $\S V$], the reward function (71) can be used to define a task allocation game in which each task requires a minimum number of agents, and hence the reward $\Re_i(x_i)$ is negligible when the portion x_i of the population is below a certain threshold, specified

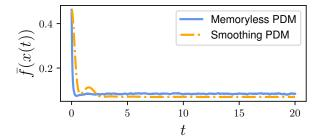


Fig. 8. The average of the cost $\bar{f}(x(t))$ evaluated along population state trajectories induced by the Smith EDM under the memoryless PDM and the smoothing PDM for (70), where all the trajectories start from a same initial condition.

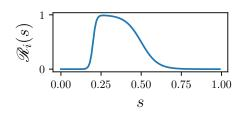


Fig. 9. The illustration of the reward function \mathcal{R}_i in the task allocation game.

in the requirement. On the other hand, once x_i goes beyond the threshold, the reward tends to increase until it reaches its maximum and starts to decrease as the portion x_i continues to increase.

Using the task allocation game, in what follows, we examine asymptotic behavior of the logit EDM (defined in Example 6) subject to different selections of the noise level η . Fig. 10(a) depicts population state trajectories induced by the logit EDM with small η ($\eta = 0.01$). Notice that the associated mean closed loop model has 4 stable stationary population states. The stationary state at the center of the simplex is the socially optimal Nash equilibrium of the game, maximizing the average reward, whereas the rests are suboptimal Nash equilibrium points.

On the contrary, for the mean closed loop model defined by the task allocation game and the logit EDM with larger η ($\eta = 25$), there is one stationary population state, which is the socially optimal Nash equilibrium. As illustrated in Fig. 10(b), the stationary population state is globally asymptotically stable which we can also conclude using Theorem 3.

The results presented in this example suggest that the logit protocol with sufficiently large noise level η prevents the population state trajectories from converging to the boundary of the state space \mathbb{X} , which is related to the property (45) of the payoff perturbation. Consequently, in this task allocation game, the agents adopting the logit protocol could avoid selecting suboptimal strategy profiles that are all residing in the boundary of \mathbb{X} .

APPENDIX

The following three lemmas are key to the proofs of the main results.

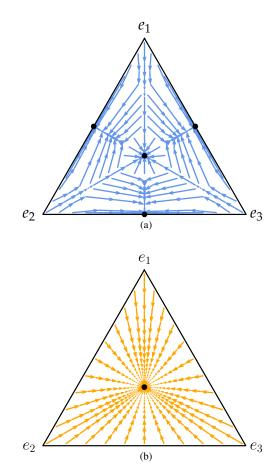


Fig. 10. Population state trajectories induced by the logit PDM with the noise level η determined as (a) $\eta = 0.01$ and (b) $\eta = 25$ in the task allocation game (71). The black dots indicate the Nash equilibria of the game in (a) and the perturbed equilibrium under the logit protocol in (b).

Lemma 3. Given an EDM (4) specified by \mathcal{V} , consider the following two relations: For every z and r in \mathbb{X} and \mathbb{R}^n , respectively,

$$\nabla_r \mathcal{S}(z,r) = \mathcal{V}(z,r) \tag{72a}$$

$$\nabla_{z}^{T} \mathcal{S}(z, r) \mathcal{V}(z, r) \leq -\eta \mathcal{V}^{T}(z, r) \mathcal{V}(z, r)$$
(72b)

where η and $S : \mathbb{X} \times \mathbb{R}^n \to \mathbb{R}_+$ are a nonnegative constant and a map, respectively. The following two statements are true:

- 1) The EDM is δ -passive if and only if there is a continuously differentiable S satisfying (72) with $\eta = 0$.
- 2) For positive η , the EDM is qualified as δ -passive with surplus η if and only if there is continuously differentiable *S* satisfying (72).

Proof: As described in §VI, the EDM (4) can be viewed as a control-affine nonlinear system (21) with the input $w^{\delta}(t)$, state (x(t), w(t)), and output $x^{\delta}(t)$. Using similar arguments as for the passivity characterization theorem (see, for instance, [61, Theorem 1]) for control-affine systems, we can see that there is a continuously differentiable S satisfying (72) with $\eta \ge 0$ if and only if S satisfies the inequality (20) with the same η . The statements 1) and 2) immediately follow from this equivalence. **Lemma 4.** Given a δ -passive EDM (4) with its δ -storage function S, let $\mathbb{S} = \{(z,r) \in \mathbb{X} \times \mathbb{R}^n | \mathcal{V}(z,r) = 0\}$ be the stationary points of the EDM and $S^{-1}(0) = \{(z,r) \in \mathbb{X} \times \mathbb{R}^n | S(z,r) = 0\}$ be the global minima of S. It holds that $S^{-1}(0) \subseteq \mathbb{S}$ and the equality holds if the EDM satisfies Nash stationarity, where we assume that the set $S^{-1}(0)$ is non-empty.

Proof: The first part of the statement directly follows from the condition (72a) and the fact that at a global minimizer (z^*, r^*) of S, it holds that $\nabla_r S(z^*, r^*) = 0$.

Now suppose that the EDM satisfies Nash stationarity. To prove the second statement, it is sufficient to show that at each equilibrium point (z_o, r_o) of (4), it holds that $S(z_o, r_o) = 0$. To this end, let us consider the payoff map given by $\mathcal{F}_{z_o}(z) = -(z-z_o)$ for a fixed z_o in X. Notice that z_o is the unique Nash equilibrium of the population game \mathcal{F}_{z_o} . In what follows, we show that $S(z_o, r_o) = 0$ holds for any choice of (z_o, r_o) in S.

Let (z^*, r^*) be a global minimizer of S, i.e., $S(z^*, r^*) = 0$. By the first part of the statement, (29), and (72a), we have that $\mathcal{V}(z^*, \sigma r^*) = 0$ for all σ in \mathbb{R}_+ , and hence it holds that

$$\mathcal{S}(z^*,0) = \mathcal{S}(z^*,r^*) - \int_0^1 (r^*)^T \mathcal{V}(z^*,\sigma r^*) \,\mathrm{d}\sigma = 0$$

By the continuity of S, for each $\epsilon > 0$, there exists $\delta > 0$ for which $S(z^*, \delta \mathcal{F}_{z_o}(z^*)) < \epsilon$ holds.

Given input $w(t) = \delta \mathcal{F}_{z_o}(x(t))$, let x be the mean population state trajectory derived by the EDM. Since the EDM is δ -passive, according to (72), the following relation holds for every positive constant δ :

$$\frac{\mathrm{d}}{\mathrm{d}t} \mathcal{S}(x(t), \delta \mathcal{F}_{z_o}(x(t)))
\leq \delta \mathcal{V}^T(x(t), \delta \mathcal{F}_{z_o}(x(t))) \mathcal{D} \mathcal{F}_{z_0}(x(t)) \mathcal{V}(x(t), \delta \mathcal{F}_{z_o}(x(t)))
= -\delta \left\| \mathcal{V}(x(t), \delta \mathcal{F}_{z_o}(x(t))) \right\|^2$$
(73)

Suppose that the mean population state x(t) satisfies the initial condition $x(0) = z^*$. By an application of LaSalle's theorem [21] and by (29), we can verify that $(x(t), \delta \mathcal{F}_{z_o}(x(t)))$ converges to $(z_o, 0)$ as $t \to \infty$. In addition, due to (73), we have that

$$\mathcal{S}(z_o, 0) \le \mathcal{S}(z^*, \delta \mathcal{F}_{z_0}(z^*)) < \epsilon$$

Since this holds for every $\epsilon > 0$, we conclude that $S(z_o, 0) = 0$. By the fact that $V(z_o, \sigma r_o) = 0$ for all σ in \mathbb{R}_+ if (z_o, r_o) belongs to \mathbb{S} , we can see that the following equality holds for every r_o for which (z_o, r_o) belongs to \mathbb{S} :

$$\mathcal{S}(z_o, r_o) = \mathcal{S}(z_o, 0) + \int_0^1 r_o^T \mathcal{V}(z_o, \sigma r_o) \,\mathrm{d}\sigma = 0 \qquad (74)$$

Since we made an arbitrary choice of z_o from X in constructing the payoff map \mathcal{F}_{z_o} , we conclude that (74) holds for every (z_o, r_o) in S. This proves the lemma.

Lemma 5. Consider a differential equation given by

$$\dot{q}(t) = \alpha \left(v(t) - q(t) \right) \tag{75}$$

where α is a positive constant and v is a continuous function that takes a value in a closed convex subset \mathbb{F}

of \mathbb{R}^n . The set \mathbb{F} is positively invariant and it holds that $\lim_{t\to\infty} (\inf_{s\in\mathbb{F}} ||q(t) - s||) = 0$ for any $q(0) \in \mathbb{R}^n$.

Proof: We first proceed with the case where q(0) is contained in \mathbb{F} and show that \mathbb{F} is a positively invariant set of (75). By contradiction, suppose that there is time indices t_0, t_1 for which $q(t_0) \in \mathbb{F}$ and $q(t) \notin \mathbb{F}$ for all $t \in (t_0, t_1]$.

Let us define a piecewise constant function by

$$v_K(t) \stackrel{\text{def}}{=} v\left(t_0 + \frac{k-1}{K}(t_1 - t_0)\right)$$

for $t \in (t_0 + \frac{k-1}{K}(t_1 - t_0), t_0 + \frac{k}{K}(t_1 - t_0)]$ for each k in $\{1, \dots, K\}$. Using the function $v_K(t)$, we define the following:

$$q_{K}(t_{1}) = e^{-\alpha(t_{1}-t_{0})}b_{0} + \alpha \sum_{k=1}^{K} \int_{t_{0}+\frac{k}{K}(t_{1}-t_{0})}^{t_{0}+\frac{k}{K}(t_{1}-t_{0})} e^{-\alpha(t_{1}-\tau)} d\tau \ b_{k}$$
(76)

where $b_0 = q(t_0) \in \mathbb{F}$ and $b_k = v\left(t_0 + \frac{k-1}{K}(t_1 - t_0)\right) \in \mathbb{F}$ for k in $\{1, \dots, K\}$. Note that since $q_K(t_1)$ is a convex combination of $\{b_k\}_{k=0}^K$, it holds that $q_K(t_1) \in \mathbb{F}$. Using the fact that $\lim_{K\to\infty} ||q_K(t_1) - q(t_1)|| = 0$, we have that $q(t_1) \in \mathbb{F}$, which contradicts the hypothesis that $q(t) \notin \mathbb{F}$ for all $t \in (t_0, t_1]$.

Now consider that q(0) is not necessarily contained in \mathbb{F} . By explicitly writing a solution to (75), we can derive the following expression:

$$q(t) = e^{-\alpha t} q(0) + \alpha \int_0^t e^{-\alpha (t-\tau)} v(\tau) \,\mathrm{d}\tau$$

= $\bar{q}(t) + e^{-\alpha t} (q(0) - \bar{q}(0))$ (77)

where $\bar{q}(t) = e^{-\alpha t} \bar{q}(0) + \alpha \int_0^t e^{-\alpha(t-\tau)} v(\tau) \, d\tau$ with $\bar{q}(0) \in \mathbb{F}$. Since the second term in (77) vanishes as $t \to \infty$, based on the positive invariance of \mathbb{F} , we conclude that

$$\lim_{t \to \infty} \left(\inf_{s \in \mathbb{F}} \|q(t) - s\| \right) \le \lim_{t \to \infty} \|q(t) - \bar{q}(t)\| = 0$$
(78)

A. Proofs of Lemmas 1 and 2

a) Proof of Lemma 1: Recall that under Case I, since the δ -storage function S is informative, we have that

$$\nabla_{z}^{T} \mathcal{S}(z,r) \mathcal{V}(z,r) = 0 \implies \mathcal{S}(z,r) = 0$$
(79)

Also, using Lemma 3, we note that under Case II the following relation is true:

$$\nabla_{z}^{T} \mathcal{S}(z,r) \mathcal{V}(z,r) + \nu^{*} \mathcal{V}^{T}(z,r) \mathcal{V}(z,r)$$

$$\leq -(\eta^{*} - \nu^{*}) \mathcal{V}^{T}(z,r) \mathcal{V}(z,r) \leq 0$$
(80)

Since S is informative, we have that

$$\nabla_{z}^{T} \mathcal{S}(z,r) \mathcal{V}(z,r) + \nu^{*} \mathcal{V}^{T}(x,p) \mathcal{V}(z,r) = 0$$

$$\implies \mathcal{S}(z,r) = 0$$
(81)

Hence, under either Case I ($\nu^* = 0$) or Case II ($\nu^* > 0$), according to (79) and (81), we can see that

$$\nabla_{z}^{T} \mathcal{S}(z,r) \mathcal{V}(z,r) + \nu^{*} \mathcal{V}^{T}(z,r) \mathcal{V}(z,r) = 0$$

$$\implies \mathcal{S}(z,r) = 0$$
(82)

In what follows, using (82), we prove the statement of the lemma. We proceed with defining an open set defined by $\mathbb{O}_{\epsilon} \stackrel{\text{def}}{=} \{t > 0 \mid \mathcal{S}(x(t), p(t)) > \frac{\epsilon}{2}\}$ for a given state trajectory (x, p) and any constant $\epsilon > 0$. According to (82) and Remark 1, there exists $\delta_1 > 0$ for which the following holds for all t in \mathbb{O}_{ϵ} :

$$\nabla_x^T \mathcal{S}(x(t), p(t)) \mathcal{V}(x(t), p(t)) + \nu^* \mathcal{V}^T(x(t), p(t)) \mathcal{V}(x(t), p(t)) \le -\delta_1$$
(83)

Note that using (24), we can derive the following relations:

$$S(x(t), p(t)) - S(x(0), p(0)) - \mathcal{A}(q(0), \|\dot{x}\|)$$

$$\leq \int_{0}^{t} \left[\frac{\mathrm{d}}{\mathrm{d}\tau} S(x(\tau), p(\tau)) - \dot{p}^{T}(\tau) \dot{x}(\tau) + \nu^{*} \dot{x}^{T}(\tau) \dot{x}(\tau) \right] \mathrm{d}\tau$$

$$= \int_{0}^{t} \left[\nabla_{x}^{T} S(x(\tau), p(\tau)) \mathcal{V}(x(\tau), p(\tau)) + \nu^{*} \mathcal{V}^{T}(x(\tau), p(\tau)) \mathcal{V}(x(\tau), p(\tau)) \right] \mathrm{d}\tau \qquad (84)$$

where we use the fact that $\nabla_r S(z,r) = \mathcal{V}(z,r)$ (see Lemma 3). Since S is a non-negative function, we can infer that (84) is lower-bounded by $-S(x(0), p(0)) - \mathcal{A}(q(0), ||\dot{x}||)$ for $t \ge 0$. In conjunction with (83), this yields that

$$-\mathcal{S}(x(0), p(0)) - \mathcal{A}(q(0), \|\dot{x}\|)$$

$$\leq \int_{0}^{\infty} \left[\nabla_{x}^{T} \mathcal{S}(x(\tau), p(\tau)) \mathcal{V}(x(\tau), p(\tau)) \right] d\tau$$

$$+ \nu^{*} \mathcal{V}^{T}(x(\tau), p(\tau)) \mathcal{V}(x(\tau), p(\tau)) \right] d\tau$$

$$\leq \int_{\mathbb{O}_{\epsilon}} \left[\nabla_{x}^{T} \mathcal{S}(x(\tau), p(\tau)) \mathcal{V}(x(\tau), p(\tau)) \right] d\tau$$

$$+ \nu^{*} \mathcal{V}^{T}(x(\tau), p(\tau)) \mathcal{V}(x(\tau), p(\tau)) \right] d\tau$$

$$\leq -\delta_{1} \cdot \mathfrak{L}(\mathbb{O}_{\epsilon})$$
(85)

where $\mathfrak{L}(\mathbb{O}_{\epsilon})$ is the Lebesgue measure of \mathbb{O}_{ϵ} . Hence, we have that $\mathfrak{L}(\mathbb{O}_{\epsilon}) \leq \delta_1^{-1}(\mathcal{S}(x(0), p(0)) + \mathcal{A}(q(0), \|\dot{x}\|))$. Note that since $x \in \mathfrak{X}, \|\dot{x}\|$ is bounded and, hence, so does $\mathfrak{L}(\mathbb{O}_{\epsilon})$.

We can represent the open set \mathbb{O}_{ϵ} as a union of disjoint open intervals $\{\mathbb{I}_i\}_{i=1}^{\infty}$, i.e., $\mathbb{O}_{\epsilon} = \bigcup_{i=1}^{\infty} \mathbb{I}_i$. Notice that by our construction of \mathbb{O}_{ϵ} , by letting $\mathbb{I}_i = (a_i, b_i)$, we have that $S(x(a_i), p(a_i)) \leq \frac{\epsilon}{2}$ and $S(x(t), p(t)) > \frac{\epsilon}{2}$ for all tin \mathbb{I}_i . Since \mathbb{O}_{ϵ} has finite Lebesgue measure, it holds that $\lim_{i\to\infty} \mathfrak{L}(\mathbb{I}_i) = 0$.

In what follows, we show that for each $\epsilon > 0$, there exists $T_{\epsilon} > 0$ for which $S(x(t), p(t)) < \epsilon$ holds for all $t \ge T_{\epsilon}$, and we conclude that $\lim_{t\to\infty} S(x(t), p(t)) = 0$. By contradiction, suppose that there exist a constant $\epsilon > 0$ and an infinite subsequence $\{\mathbb{I}_j\}_{j\in\mathbb{J}}$ of $\{\mathbb{I}_i\}_{i=1}^{\infty}$ for which the following holds: For every j in \mathbb{J} ,

$$\max_{t \in \operatorname{cl}(\mathbb{I}_j)} \mathcal{S}(x(t), p(t)) \ge \epsilon$$

where $cl(\mathbb{I}_j)$ is the closure of \mathbb{I}_j . Let $\overline{t}_j \in cl(\mathbb{I}_j)$ be for which the following holds:

$$\mathcal{S}(x(\bar{t}_j), p(\bar{t}_j)) = \max_{t \in \operatorname{cl}(\mathbb{I}_j)} \mathcal{S}(x(t), p(t))$$

By letting $\mathbb{I}_j = (a_j, b_j)$, we can derive the following:

$$S(x(\bar{t}_j), p(\bar{t}_j)) - S(x(a_j), p(a_j))$$

$$= \int_{a_j}^{\bar{t}_j} \frac{\mathrm{d}}{\mathrm{d}\tau} S(x(\tau), p(\tau)) \,\mathrm{d}\tau$$

$$\stackrel{(i)}{\leq} \int_{a_j}^{\bar{t}_j} \dot{p}^T(\tau) \mathcal{V}(x(\tau), p(\tau)) \,\mathrm{d}\tau$$

$$\stackrel{(ii)}{\leq} \delta_2 \mathfrak{L}(\mathbb{I}_j)$$
(86)

The inequality (i) can be derived using the facts that $\nabla_x^T S(x(t), p(t)) \mathcal{V}(x(t), p(t)) \leq 0$ and $\nabla_p S(x(t), p(t)) = \mathcal{V}(x(t), p(t))$ (see Lemma 3). To see that (ii) holds, recall that p and \dot{p} are both bounded (see Remark 1), and hence by the Lipschitz continuity of \mathcal{V} (see Definition 8), there is $\delta_2 > 0$ for which $\dot{p}^T(\tau)\mathcal{V}(x(\tau), p(\tau)) \leq \delta_2$ holds for $\tau \geq 0$. This immediately yields (ii).

Since $S(x(a_j), p(a_j)) \leq \frac{\epsilon}{2}$ for every j in \mathbb{J} and $\lim_{j\to\infty} \mathfrak{L}(\mathbb{I}_j) = 0$, from (86), we can see that $S(x(\overline{t}_j), p(\overline{t}_j)) < \epsilon$ for sufficiently large j in \mathbb{J} . This contradicts the hypothesis that $S(x(\overline{t}_j), p(\overline{t}_j)) \geq \epsilon$ holds for all j in \mathbb{J} . Hence, we can infer that, for each $\epsilon > 0$, there exists $T_{\epsilon} > 0$ for which $S(x(t), p(t)) < \epsilon$, $\forall t \geq T_{\epsilon}$ from which we conclude that $\lim_{t\to\infty} S(x(t), p(t)) = 0$.

b) Proof of Lemma 2: Since the EDM is Nash stationary and has an informative δ -storage function S, according to Lemma 4, the following relations hold:

$$\mathcal{S}(z,r) = 0 \iff \mathcal{V}(z,r) = 0$$
$$\iff z \in \operatorname*{arg\,max}_{\bar{z} \in \mathbb{X}} \bar{z}^T r \tag{87}$$

Using Lemma 1, we have that

$$\lim_{t \to \infty} \mathcal{S}(x(t), p(t)) = 0 \tag{88}$$

According to Remark 1, without loss of generality, we may assume that there is a positive constant ρ for which the deterministic payoff p(t) satisfies $||p(t)|| \leq \rho$, $t \geq 0$, and we may redefine the set of stationary points of the EDM as $\mathbb{S} = \{(z, r) \in \mathbb{X} \times \mathbb{R}^n | z \in \arg \max_{\overline{z} \in \mathbb{X}} \overline{z}^T r$ and $||r|| \leq \rho\}$. Note that \mathbb{S} is a closed set, and hence it is compact.

By (87), (88), and Remark 1, it holds that

$$\lim_{t \to \infty} \left(\inf_{(z,r) \in \mathbb{S}} \left[\|x(t) - z\| + \|p(t) - r\| \right] \right) = 0$$
(89)

$$\lim_{t \to \infty} \|\dot{x}(t)\| = 0 \tag{90}$$

and in conjunction with Assumption 2, we have that

$$\lim_{t \to \infty} \|p(t) - \bar{\mathcal{F}}(x(t))\| = 0 \tag{91}$$

Also note that in conjunction with (89)-(91), using the fact that

$$(z, \bar{\mathcal{F}}(z)) \in \mathbb{S} \iff z \in \mathbb{NE}(\bar{\mathcal{F}})$$
 (92)

we can derive the following inequality:

$$\lim_{t \to \infty} \left(\inf_{(z,r) \in \mathbb{S}} \left[\|x(t) - z\| + \|\bar{\mathcal{F}}(x(t)) - r\| \right] \right) \\
\leq \lim_{t \to \infty} \left(\inf_{(z,r) \in \mathbb{S}} \left[\|x(t) - z\| + \|p(t) - r\| \right] \right) \\
+ \lim_{t \to \infty} \|p(t) - \bar{\mathcal{F}}(x(t))\| = 0$$
(93)

To show global attractiveness of $\mathbb{NE}(\overline{\mathcal{F}})$, in what follows, we prove that (93) yields

$$\lim_{t \to \infty} \left(\inf_{(z, \bar{\mathcal{F}}(z)) \in \mathbb{S}} \left[\|x(t) - z\| + \|\bar{\mathcal{F}}(x(t)) - \bar{\mathcal{F}}(z)\| \right] \right) = 0$$
(94)

and we conclude that

$$\lim_{t \to \infty} \inf_{z \in \mathbb{NE}(\bar{\mathcal{F}})} \|x(t) - z\| \\
= \lim_{t \to \infty} \inf_{(z, \bar{\mathcal{F}}(z)) \in \mathbb{S}} \|x(t) - z\| \\
\leq \lim_{t \to \infty} \left(\inf_{(z, \bar{\mathcal{F}}(z)) \in \mathbb{S}} \left[\|x(t) - z\| + \|\bar{\mathcal{F}}(x(t)) - \bar{\mathcal{F}}(z)\| \right] \right) = 0$$
(95)

By contradiction, suppose that there is a sequence of increasing time indices $\{t_n\}_{n=1}^{\infty}$ for which the sequence $\{x(t_n)\}_{n=1}^{\infty}$ converges and it holds that

$$\lim_{n \to \infty} \left(\inf_{(z,r) \in \mathbb{S}} \left[\|x(t_n) - z\| + \|\bar{\mathcal{F}}(x(t_n)) - r\| \right] \right) = 0 \quad (96)$$

but

$$\lim_{n \to \infty} \left(\inf_{(z, \bar{\mathcal{F}}(z)) \in \mathbb{S}} \left[\| x(t_n) - z \| + \| \bar{\mathcal{F}}(x(t_n)) - \bar{\mathcal{F}}(z) \| \right] \right) > 0$$
(97)

Since S is compact, there is a converging sequence $\{(z_n, r_n)\}_{n=1}^{\infty}$ for which its limit point (z^*, r^*) is contained in S and it holds that

$$\|x^* - z^*\| + \|\bar{\mathcal{F}}(x^*) - r^*\| = 0$$
(98)

where x^* is the limit of $\{x(t_n)\}_{n=1}^{\infty}$. Hence, we have that $(x^*, \overline{\mathcal{F}}(x^*)) \in \mathbb{S}$.

On the other hand, by a similar argument, from (97), we can show that x^* is not a Nash equilibrium; otherwise (97) should converge to zero. This is a contradiction and proves that $\mathbb{NE}(\bar{\mathcal{F}})$ is globally attractive.

In what follows, we prove Lyapunov stability of $\mathbb{NE}(\mathcal{F})$. Recall that if the PDM is δ -antipassive, there is a continuously differentiable map $\mathcal{L} : \mathbb{X} \times \mathbb{R}^n \to \mathbb{R}_+$ for which the following two relations are true:

$$\mathcal{L}(z,s) = 0 \iff \mathcal{H}(s,z) = \bar{\mathcal{F}}(z) \tag{99}$$

$$\frac{\mathrm{d}}{\mathrm{d}t}\mathcal{L}(x(t),q(t)) \le -\dot{p}^{T}(t)\dot{x}(t)$$
(100)

In conjunction with (87) and Lemma 3, using (99) and (100), we have that

$$\begin{aligned} \mathcal{S}(z,\mathcal{H}(s,z)) + \mathcal{L}(z,s) &= 0\\ \iff \mathcal{H}(s,z) = \bar{\mathcal{F}}(z) \text{ and } z \in \mathbb{NE}(\bar{\mathcal{F}}) \end{aligned} \tag{101}$$

$$\frac{\mathrm{d}}{\mathrm{d}t} \left[\mathcal{S}(x(t), \mathcal{H}(q(t), x(t))) + \mathcal{L}(x(t), q(t)) \right] \le 0 \qquad (102)$$

Let \mathbb{A} be a subset of $\mathbb{X} \times \mathbb{R}^n$ defined by

$$\mathbb{A} = \left\{ (z, s) \in \mathbb{X} \times \mathbb{R}^n \, \middle| \, \mathcal{S}(z, \mathcal{H}(s, z)) + \mathcal{L}(z, s) = 0 \right\}$$

Note that according to Assumption 2, the set \mathbb{A} is a compet subset or $\mathbb{F} \times \mathbb{R}^n$, where the set \mathbb{F} is given by

$$\mathbb{F} = \{ z \in \mathbb{X} \mid \mathcal{S}(z, \bar{\mathcal{F}}(z)) = 0 \}$$

Let \mathbb{O} be a given open set containing \mathbb{A} . For the former case, without loss of generality, suppose that \mathbb{O} is bounded; otherwise, we can select a bounded open set \mathbb{V} containing \mathbb{A} and proceed with the intersection $\mathbb{O} \cap \mathbb{V}$. Define a constant α as $\alpha = \min_{(z,s) \in bd(\mathbb{O}) \cap (\mathbb{X} \times \mathbb{R}^n)} [\mathcal{S}(z, \mathcal{H}(s, z)) + \mathcal{L}(z, s)]$. With a constant β satisfying $\alpha > \beta > 0$, we consider an open set defined by $\mathbb{O}_{\beta} =$ $\{(z,s) \in \mathbb{O} \cap (\mathbb{X} \times \mathbb{R}^n) | \mathcal{S}(z, \mathcal{H}(s, z)) + \mathcal{L}(z, s) < \beta\}$. Note that since $\frac{d}{dt} [\mathcal{S}(x(t), \mathcal{H}(q(t), x(t))) + \mathcal{L}(x(t), q(t))] \leq 0$, any trajectory starting from \mathbb{O}_{β} should remain in \mathbb{O} ; otherwise, there should exist a time index t_1 for which $\mathcal{S}(x(t_1), \mathcal{H}(q(t_1), x(t_1))) + \mathcal{L}(x(t_1), q(t_1)) \geq \alpha > \beta$ holds, which is a contradiction.

For the later case, the set \mathbb{O} can be written as $\mathbb{O} = \mathbb{U} \times \mathbb{R}^n$ where \mathbb{U} is an open set containing \mathbb{F} . Without loss of generality, we assume that \mathbb{U} is a bounded subset of \mathbb{R}^n ; otherwise, we can select a bounded open set \mathbb{V} containing \mathbb{F} and proceed the proof with the intersection $\mathbb{U} \cap \mathbb{V}$. Define $\alpha = \min_{z \in bd(\mathbb{U}) \cap \mathbb{X}} S(z, \overline{\mathcal{F}}(z))$. With a constant β satisfying $\alpha > \beta > 0$, we consider an open set defined by $\mathbb{U}_{\beta} = \{z \in \mathbb{U} \mid S(z, \overline{\mathcal{F}}(z)) < \beta\}$. Note that since $\frac{d}{dt}S(x(t), \overline{\mathcal{F}}(x(t))) \leq 0$, any trajectory starting from \mathbb{U}_{β} should remain in \mathbb{U} ; otherwise, there should exist a time index $t_1 > 0$ for which $S(x(t_1), \overline{\mathcal{F}}(x(t_1))) \geq \alpha > \beta$ holds, which is a contradiction. This completes the proof of lemma.

B. Proofs of Propositions 3 and 5, and Theorem 3

a) *Proof of Proposition 3:* We first note that the acuteness condition (31) implies the so-called *Positive Correlation* [66] which is described as follows:

$$\mathcal{V}(z,r) \neq 0 \implies r^T \mathcal{V}(z,r) > 0$$
 (103)

where \mathcal{V} is a map defined by the protocol \mathcal{T}^{EPT} as in Definition 9.

Let \mathcal{I}^{EPT} be the revision potential of \mathcal{T}^{EPT} as defined in (32). It can be verified that the gradients of \mathcal{I}^{EPT} with respect to r and z, respectively, satisfy

$$m \nabla_r \mathcal{I}^{EPT}(\hat{r}) = \mathcal{V}(z, r)$$
 (104a)

n

$$m \nabla_z^T \mathcal{I}^{EPT}(\hat{r}) \mathcal{V}(z, r) = -\left(r^T \mathcal{V}(z, r)\right) \sum_{i=1} \mathcal{T}_i^{EPT}(\hat{r}) \quad (104b)$$

Let us select a candidate δ -storage function as $S^{EPT}(z,r) = m \mathcal{I}^{EPT}(\hat{r}) - \gamma$ for some constant γ . Due to (104a), the function S^{EPT} satisfies (72a). In conjunction with the fact that $\mathcal{T}^{EPT}(\hat{r}) = 0$ implies $\mathcal{V}(z,r) = 0$, due to (103) and (104b), we can see that (72b) holds with $\eta = 0$ and the equality in (72b) holds only if $\mathcal{V}(z,r) = 0$.

Suppose that \mathcal{I}^{EPT} also satisfies the following inequality for every \hat{r} in \mathbb{R}^n_* :

$$\mathcal{I}^{EPT}(\hat{r}) \ge \mathcal{I}^{EPT}(0) \tag{105}$$

Then by defining $\gamma = m \mathcal{I}^{EPT}(0)$, we conclude that $m \mathcal{I}^{EPT}(\hat{r}) - \gamma$ is non-negative.

Based on the aforementioned arguments and Lemma 3, the EPT EDM is δ -passive with a δ -storage function given by $S^{EPT}(z,r) = m \mathcal{I}^{EPT}(\hat{r}) - m \mathcal{I}^{EPT}(0)$. In addition, in conjunction with Remark 5 and Lemma 4, we conclude that S^{EPT} is informative and (34) holds. In what follows, we show that (105) is valid for every \hat{r} in \mathbb{R}^{n}_{*} .

We first claim that (105) holds for all (z, r) in the set \mathbb{S}^{EPT} of stationary points of the EPT EDM. By (104a), for fixed z in \mathbb{X} , the following equality holds for all r in \mathbb{R}^n :

$$\mathcal{I}^{EPT}(\hat{r}) - \mathcal{I}^{EPT}(0) = \frac{1}{m} \int_0^1 r^T \mathcal{V}(z, \sigma r) \,\mathrm{d}\sigma \qquad (106)$$

where $\hat{r}_i = r_i - \frac{1}{m} \sum_{i=1}^n r_i z_i$. Since the EPT EDM is Nash stationary (see Remark 5), $(z, r) \in \mathbb{S}^{EPT}$ implies $(z, \sigma r) \in \mathbb{S}^{EPT}$ for all σ in [0, 1), and by (106), for each (z, r) in \mathbb{S}^{EPT} , we have that

$$\mathcal{I}^{EPT}(\hat{r}) = \mathcal{I}^{EPT}(0) \tag{107}$$

Since (107) holds for every (z, r) in \mathbb{S}^{EPT} , this proves the claim.

To see that (105) extends to the entire domain $\mathbb{X} \times \mathbb{R}^n$, by contradiction, let us assume that there is $(z', r') \notin \mathbb{S}^{EPT}$ for which $S^{EPT}(z', r') + \gamma = m \mathcal{I}^{EPT}(\hat{r}') < m \mathcal{I}^{EPT}(0)$ holds, where $\hat{r}'_i = r'_i - \frac{1}{m} \sum_{i=1}^n r'_i z'_i$. Let x(t) be the mean population state induced by the EPT EDM with the initial condition x(0) = z' and the constant deterministic payoff p(t) = r', t > 0. By (103) and (104b), the value of $\mathcal{S}^{EPT}(x(t), p(t))$ is strictly decreasing unless $\mathcal{V}(x(t), p(t)) =$ 0. By the hypothesis that $S^{EPT}(z', r') + \gamma < m \mathcal{I}^{EPT}(0)$ and by (107), for every (z, r) in \mathbb{S}^{EPT} , it holds that $S^{EPT}(z', r') < \infty$ $\mathcal{S}^{EPT}(z,r)$ and the state (x(t), p(t)) never converges to \mathbb{S}^{EPT} . On the other hand, by LaSalle's Theorem [21], since p(t)is constant and the mean population state x(t) is contained in a compact set, x(t) converges to an invariant subset of $\{z \in \mathbb{X} \mid \hat{\nabla}_z^T \mathcal{S}^{EPT}(z, r') \mathcal{V}(z, r') = 0\}$. By (103) and (104b), the invariant subset is contained in S^{EPT} . This contradicts the previous argument that the state (x(t), p(t)) does not converge to \mathbb{S}^{EPT} . This proves that $\mathcal{I}^{EPT}(\hat{r}) \geq \mathcal{I}^{EPT}(0)$ holds for all (z, r)in $\mathbb{X} \times \mathbb{R}^n$.

b) Proof of Proposition 5: The analysis used in [69, Theorem 2.1] suggests that the following hold: For all r in \mathbb{R}^n , z in \mathbb{X} , and \tilde{z} in \mathbb{TX} ,

$$\tilde{z}^T \nabla_r \left[\max_{\bar{z} \in \operatorname{int}(\mathbb{X})} (r^T \bar{z} - \mathcal{Q}(\bar{z})) \right] = \tilde{z}^T \mathcal{M}^{\mathcal{Q}}(r) \qquad (108a)$$

$$\tilde{z}^T \nabla \mathcal{Q}(z) = \tilde{z}^T r$$
 if and only if $z = \mathcal{M}^{\mathcal{Q}}(r)$ (108b)

Using (108), we can see that

$$\nabla_r \mathcal{S}^{PBR}(z,r) = \mathcal{M}^{\mathcal{Q}}(r) - z = \tilde{\mathcal{V}}^{\mathcal{Q}}(z,r)$$
(109)

and

$$\nabla_{z}^{T} \mathcal{S}^{PBR}(z,r) \tilde{\mathcal{V}}^{\mathcal{Q}}(z,r) = -(r - \nabla \mathcal{Q}(z))^{T} \tilde{\mathcal{V}}^{\mathcal{Q}}(z,r)$$
$$= -(\nabla \mathcal{Q}(w) - \nabla \mathcal{Q}(z))^{T} (w - z)$$
(110)

where $w = \mathcal{M}^{\mathcal{Q}}(r)$. By the fact that \mathcal{Q} is strictly convex, it holds that $\nabla_z^T \mathcal{S}^{PBR}(z,r) \tilde{\mathcal{V}}^{\mathcal{Q}}(z,r) \leq 0$ where the equality holds only if $\tilde{\mathcal{V}}^{\mathcal{Q}}(z,r) = 0$, which, by the definition of \mathcal{S}^{PBR} , is equivalent to $\mathcal{S}^{PBR}(z,r) = 0$. By Lemma 3 and Remark 8, the PBR EDM is δ -passive and \mathcal{S}^{PBR} is its associated informative δ -storage function. This proves Case I.

Furthermore, if the perturbation Q satisfies $\tilde{z}^T \nabla^2 Q(z) \tilde{z} \ge \eta^* \tilde{z}^T \tilde{z}$ for all $z \in \mathbb{X}, \tilde{z} \in \mathbb{TX}$, i.e., Q is strongly convex, then it holds that $(\nabla Q(w) - \nabla Q(z))^T (w - z) \ge \eta^* ||w - z||^2$ for all w, z in \mathbb{X} . Using (110) we can derive $\nabla_z^T S^{PBR}(z, r) \tilde{\mathcal{V}}^Q(z, r) \le -\eta^* \tilde{\mathcal{V}}^Q(z, r)^T \tilde{\mathcal{V}}^Q(z, r)$. By Lemma 3 and Remark 8, the PBR EDM is δ -passive with surplus η^* and S^{PBR} is its associated informative δ -storage function. This proves Case II.

c) Proof of Theorem 3: We proceed with recalling that according to Proposition 5, S^{PBR} given in (53) is an informative δ -storage function of the PBR EDM and satisfies

$$\mathcal{S}^{PBR}(z,r) = 0 \iff \tilde{\mathcal{V}}^{\mathcal{Q}}(z,r) = 0$$
$$\iff z = \underset{\bar{z} \in \operatorname{int}(\mathbb{X})}{\operatorname{arg\,max}} (\bar{z}^T r - \mathcal{Q}(\bar{z})) \quad (111)$$

According to Remark 1, without loss of generality, we may assume that there is a positive constant ρ for which the deterministic payoff p(t) satisfies $||p(t)|| \le \rho$, $t \ge 0$, and we may redefine the set of stationary points of the PBR EDM as

$$\mathbb{S}^{PBR} = \left\{ (z, r) \in \operatorname{int}(\mathbb{X}) \times \mathbb{R}^n \, \big| \, z = \underset{\bar{z} \in \operatorname{int}(\mathbb{X})}{\operatorname{arg\,max}} (\bar{z}^T r - \mathcal{Q}(\bar{z})) \\ \text{and } \|r\| \le \rho \right\}$$

which asserts that \mathbb{S}^{PBR} is a bounded set. To show that \mathbb{S}^{PBR} is closed, and hence compact, consider any sequence $\{(z_n, r_n)\}_{n=1}^{\infty}$ in \mathbb{S}^{PBR} . Since it is bounded, $\{(z_n, r_n)\}_{n=1}^{\infty}$ has a convergent subsequence, and by definition of \mathbb{S}^{PBR} , the limit point of the subsequence belongs to \mathbb{S}^{PBR} , which shows that \mathbb{S}^{PBR} is a compact set.

The rest of the proof on establishing global attractiveness and Lyapunov stability of $\mathbb{PE}(\bar{\mathcal{F}}, \mathcal{Q})$ is analogous to the arguments used in the proof of Lemma 2. We omit the details for brevity

C. Proof of Propositions 7 and 9

a) Proof of Proposition 7: In order to prove i), ii), and iii) we need to establish that the PDM satisfies the weak δ -antipassivity condition (24).

We start by using the linear superposition principle to write the solution of (57) as $p = p^h + p^f$, where p^h is the solution assuming that \dot{u} is zero and p^f assumes that u(0) = 0, p(0) = 0, and $\bar{r} = 0$. Namely, p^f captures the effect of \dot{u} and p^h is the solution of the initial value problem with respect to given u(0), p(0), and \bar{r} . We proceed with analyzing the two terms on the right-hand side below:

$$\int_{0}^{t} \dot{u}^{T}(\tau) \dot{p}(\tau) d\tau = \int_{0}^{t} \dot{u}^{T}(\tau) \dot{p}^{f}(\tau) \,\mathrm{d}\tau + \int_{0}^{t} \dot{u}^{T}(\tau) \dot{p}^{h}(\tau) \,\mathrm{d}\tau$$
(112)

The explicit solution for the homogeneous part gives $\dot{p}^{h}(t) = (\alpha \mu_1 - \alpha^2 \mu_2) e^{-\alpha t} (Fu(0) + \bar{r} - q(0))$. In particular, the following inequality holds:

$$\int_0^t \dot{u}^T(\tau) \dot{p}^h(\tau) \,\mathrm{d}\tau \le \mathcal{A}(q(0), \|\dot{u}\|), \quad q(0) \in \mathbb{R}^n, u \in \mathfrak{X}$$
(113)

where the map $\mathcal{A}: \mathbb{R}^n \times \mathbb{R}_+ \to \mathbb{R}_+$ can be chosen as:

$$\mathcal{A}(q(0), \|\dot{u}\|) = |\mu_1 - \mu_2 \alpha| \|\dot{u}\| \max_{z \in \mathbb{X}} \|Fz + \bar{r} - q(0)\|$$
(114)

We now proceed with showing that <u>i</u>) and <u>ii</u>) hold by determining when the following inequality is satisfied:

$$\int_0^t \dot{u}^T(\tau) \dot{p}^f(\tau) \,\mathrm{d}\tau \le \lambda^* \int_0^t \dot{u}^T(\tau) \dot{u}(\tau) \,\mathrm{d}\tau, \quad t \ge 0, \ u \in \mathfrak{X}$$
(115)

Here, we can use the fact that the map from \dot{u} to \dot{p}^{f} is linear time invariant and characterized by the transfer function matrix $\frac{\alpha + \bar{\mu}s}{\alpha + s}F$, where s is the complex Laplace variable and $\bar{\mu}$ is defined as $\mu_0 + \alpha \mu_2$. At this point we can use Parseval's Theorem, which guarantees that (115) holds if the following inequality is satisfied:

$$z^{H}\left(\frac{\alpha + \bar{\mu}j\omega}{\alpha + j\omega}F + \frac{\alpha - \bar{\mu}j\omega}{\alpha - j\omega}F^{T}\right)z \leq 2\lambda^{*}z^{H}z,$$
$$\omega \in \mathbb{R}, \ z \in \mathbb{TC} \quad (116)$$

where *H* represents the Hermitian operator (transpose conjugate) and $\mathbb{TC} \stackrel{\text{def}}{=} \{z \in \mathbb{C}^n | \sum_{i=1}^n z_i = 0\}$. Since $(\alpha + j\omega)$ is nonzero for all real ω , we can re-state the condition as follows:

$$z^{H}(\alpha^{2} + \bar{\mu}\omega^{2} + j\omega(\bar{\mu}\alpha - \alpha))Fz + z^{H}(\alpha^{2} + \bar{\mu}\omega^{2} - j\omega(\bar{\mu}\alpha - \alpha))F^{T}z \leq 2\lambda^{*}(\alpha^{2} + \omega^{2})z^{H}z, \qquad \omega \in \mathbb{R}, \ z \in \mathbb{TC} \quad (117)$$

Rearranging terms leads to yet another equivalent inequality:

$$(\alpha^{2} + \bar{\mu}\omega^{2})z^{H}(F + F^{T})z + j\omega(\bar{\mu}\alpha - \alpha)z^{H}(F - F^{T})z \leq 2\lambda^{*}(\alpha^{2} + \omega^{2})z^{H}z, \qquad \omega \in \mathbb{R}, \ z \in \mathbb{TC}$$
(118)

Now, notice that because the statement of the proposition requires $\Phi F \Phi$ to be symmetric, the second term of the left-hand side above vanishes and the inequality becomes:

$$z^{T}Fz \leq \lambda^{*} \frac{\alpha^{2} + \omega^{2}}{\alpha^{2} + \bar{\mu}\omega^{2}} z^{T}z, \quad \omega \in \mathbb{R}, \ z \in \mathbb{TX}$$
(119)

Notice that above we no longer need to consider z in \mathbb{TC} . More specifically, we can simply restrict z to \mathbb{TX} because otherwise the imaginary components of z would cancel out. The proof for i) and ii) is concluded once we realize that if $\lambda^* = 0$ or $\lambda^* > 0$ and $\bar{\mu} \leq 1$ then the inequality above is satisfied. In order to show that iii) is also true, we need to determine when the following inequality holds:

$$\int_0^t \dot{u}^T(\tau) \dot{p}^f(\tau) \,\mathrm{d}\tau \le \bar{\mu}\lambda^* \int_0^t \dot{u}^T(\tau) \dot{u}(\tau) \,\mathrm{d}\tau, \quad t \ge 0, \ u \in \mathfrak{X}$$
(120)

By proceeding in a way that is analogous to our proof of i) and ii), we can show that (120) is equivalent to:

$$z^{T}Fz \leq \bar{\mu}\lambda^{*}\frac{\alpha^{2}+\omega^{2}}{\alpha^{2}+\bar{\mu}\omega^{2}}z^{T}z, \quad \omega \in \mathbb{R}, \ z \in \mathbb{TX}$$
(121)

The proof of iii) is concluded once we realize that if $\lambda^* > 0$ and $\bar{\mu} > 1$ then the inequality above holds.

b) Proof of Proposition 9: Define f^* as the Legendre conjugate of f given by

$$f^*(s) \stackrel{\text{def}}{=} \sup_{y \in \mathbb{R}^n} (f(y) - s^T y)$$

Note that \mathbb{D}^* is the domain of f^* , which is a convex set, and its interior $int(\mathbb{D}^*)$ is an open convex set.

We first show that, for any $u \in \mathfrak{X}$, the set $\operatorname{int}(\mathbb{D}^*)$ is positively invariant, i.e., $q(t) \in \operatorname{int}(\mathbb{D}^*)$, $\forall t \ge 0$. Let \mathbb{F} be a closed convex subset of $\operatorname{int}(\mathbb{D}^*)$ containing $\operatorname{Im}(\mathcal{F})$ and q(0). Based on Lemma 5, we can infer that $q(t) \in \mathbb{F} \subset \operatorname{int}(\mathbb{D}^*)$ for all $t \ge 0$. This proves the positive invariance of $\operatorname{int}(\mathbb{D}^*)$.

Note that it follows from continuous differentiability of f and [75, Theorem 26.5] that \mathcal{L} is also continuously differentiable. Hence, to show δ -antipassivity of the PDM, according to Definition 14, it suffices to show that

$$\mathcal{L}(z,s) = 0 \iff \mathcal{F}(z) = s \tag{122}$$

holds for all z and s in \mathbb{X} and \mathbb{R}^n , respectively, and

$$\frac{\mathrm{d}}{\mathrm{d}t}\mathcal{L}(u(t),q(t)) \le -\dot{p}^{T}(t)\dot{u}(t)$$
(123)

holds for all q(0) in $int(\mathbb{D}^*)$ and u in \mathfrak{X} .

To see that (122) is valid, note that the function \mathcal{L} is defined over $\mathbb{R}^n \times \mathbb{R}^n$ and $\mathcal{L}(z,s) = 0$ implies $\nabla_z \mathcal{L}(z,s) = 0$ which, according to (66), ensures that $\mathcal{F}(z) = s$. Conversely, if $\mathcal{F}(z) = s$ then, by strict concavity of f, it holds that $\sup_{y \in \mathbb{R}^n} (f(y) - s^T y) = f(z) - s^T z$, which ensures that $\mathcal{L}(z,s) = 0$.

To show (123), we compute the time-derivative of (66) as follows:

$$\begin{aligned} \frac{\mathrm{d}}{\mathrm{d}t} \mathcal{L}(u(t), q(t)) \\ &= \nabla_u^T \mathcal{L}(u(t), q(t)) \dot{u}(t) + \nabla_q^T \mathcal{L}(u(t), q(t)) \dot{q}(t) \\ &= -\dot{p}^T(t) \dot{u}(t) + \alpha^2 (\nabla f^*(q(t)) + u(t))^T (\mathcal{F}(u(t)) - q(t)) \\ \frac{(i)}{=} -\dot{p}^T(t) \dot{u}(t) + \alpha^2 (u(t) - v(t))^T (\nabla f(u(t)) - \nabla f(v(t))) \\ &\leq -\dot{p}^T(t) \dot{u}(t) \end{aligned}$$

where to derive (i) and (ii), we use strict concavity of f, the positive invariance of $int(\mathbb{D}^*)$, and [75, Theorem 26.5] to show that $q(t) = \nabla f(v(t))$ whenever $\nabla f^*(q(t)) = -v(t)$.

REFERENCES

- S. Park, N. C. Martins, and J. S. Shamma, "From population games to payoff dynamics models: A passivity-based approach," in *Proceedings* of the IEEE Conference on Decision and Control, pp. 6584–6601, 2019.
- [2] M. Arcak and N. C. Martins, "Dissipativity tools for convergence to nash equilibria in population games," *IEEE Transactions on Control of Network Systems (submitted also available at arXiv:2005.03797)*, 2020.
- [3] W. H. Sandholm, *Handbook of game theory*, vol. 4, ch. Population games and deterministic evolutionary dynamics, pp. 703–775. North Holland, 2015.
- [4] W. H. Sandholm, *Population games and evolutionary dynamics*. MIT Press, 2010.
- [5] J. W. Weibull, Evolutionary game theory. MIT Press, 1995.
- [6] L. E. Blume, *The economy as an evolving complex system II*, ch. Population games. CRC Press, 2018.
- [7] M. Beckmann, C. B. McGuire, and C. C. Koopmans, *Studies in the economics of transportation*. Research in economics at Yale University, Cowles Foundation, Jan. 1956.
- [8] Y. Sheffi, Urban transportation networks. Prentice Hall, 1985.
- [9] D. T. Bishop and C. Cannings, "A generalized war of attrition," *Journal of Theoretical Biology*, vol. 70, pp. 85–124, Jan. 1978.
- [10] J. W. Weibull, "The mass-action interpretation of Nash equilibrium," No. 427 in Working Paper Series from Research Institute of Industrial Economics, 1995.
- [11] J. F. Nash Jr., "Non-cooperative games," Annals of Mathematics Second Series, vol. 54, pp. 286–295, Sept. 1951.
- [12] J. Hofbauer and K. Sigmund, *The theory of evolution and dynamical systems*. Cambridge University Press, 1988.
- [13] W. H. Sandholm, "Pairwise comparison dynamics and evolutionary foundations for Nash equilibrium," *Games*, vol. 1, pp. 3–17, Dec. 2010.
- [14] P. D. Taylor and L. B. Jonker, "Evolutionarily stable strategies and games dynamics," *Mathematical Biosciences*, vol. 40, pp. 145–156, July 1978.
- [15] J. Maynard Smith and G. R. Price, "The logic of animal conflict," *Nature*, vol. 246, pp. 15–18, Nov. 1973.
- [16] D. Foster and P. Young, "Stochastic evolutionary game dynamics," *Theoretical Population Biology*, vol. 38, pp. 219–232, Oct. 1990.
- [17] M. Kandori, G. J. Mailath, and R. Rob, "Learning, mutation, and long run equilibria in games," *Econometrica*, vol. 61, pp. 29–56, Jan. 1993.
- [18] W. H. Sandholm, "Evolution and equilibrium under inexact information," *Games and Economic Behavior*, vol. 44, pp. 343–378, Aug. 2003.
- [19] M. Benaïm and J. Weibull, "Deterministic approximation of stochastic evolution in games," *Econometrica*, vol. 71, pp. 873–903, May 2003.
- [20] T. G. Kurtz, "Solutions of ordinary differential equations as limits of pure jump Markov processes," *Journal of Applied Probability*, vol. 7, pp. 49–58, Apr. 1970.
- [21] H. K. Khalil, Nonlinear systems. Prentice Hall, 1995.
- [22] J. Hofbauer, "From Nash and Brown to Maynard Smith: Equilibria, dynamics and ESS," *Selection*, vol. 1, no. 81-88, 2000.
- [23] W. H. Sandholm, "Potential games with continuous player sets," *Journal of Economic Theory*, vol. 97, pp. 81–108, Mar. 2001.
- [24] D. Monderer and L. S. Shapley, "Potential games," *Games and Economic Behavior*, vol. 14, pp. 124–143, May 1996.
- [25] J. Hofbauer and W. H. Sandholm, "Stable games," in *Proceedings of the IEEE Conference on Decision and Control*, pp. 3416–3421, Dec. 2007.
- [26] J. Hofbauer and W. H. Sandholm, "Stable games and their dynamics," *Journal of Economic Theory*, vol. 144, pp. 1665–1693.e4, July 2009.
- [27] M. Benaïm, "Recursive algorithms, urn processes, and the chaining number of chain recurrent sets," *Ergodic Theory and Dynamic Processes*, vol. 18, pp. 53–87, Feb. 1998.
- [28] M. Benaïm and M. W. Hirsch, "Stochastic approximation algorithms with constant step size whose average is cooperative," *The Annals of Applied Probability*, vol. 9, no. 1, pp. 216–241, 1999.
- [29] W. J. Rugh, *Linear System Theory (2nd Ed.)*. Upper Saddle River, NJ, USA: Prentice-Hall, Inc., 1996.
- [30] M. J. Fox and J. S. Shamma, "Population games, stable games, and passivity," *Games*, vol. 4, pp. 561–583, Oct. 2013.
- [31] J. P. Lasalle, "Some extensions of Liapunov's second method," IRE Transactions on Circuit Theory, vol. 7, pp. 520–527, December 1960.
- [32] M. Arcak, C. Meissen, and A. Packard, "Networks of dissipative systems: compositional certification of stability, performance, and safety," in *Springer Briefs in Electrical and Computer Engineering: Control, Automation and Robotics*, Springer, Mar. 2016.
- [33] J. C. Willems, "Dissipative dynamical systems part I: general theory," *Archive for Rational Mechanics and Analysis*, vol. 45, pp. 321–351, Jan. 1972.

- [34] R. Sepulchre, M. Janković, and P. Kokotović, *Constructive nonlinear control*. Springer, 1997.
- [35] F. Forni and R. Sepulchre, "A differential Lyapunov framework for contraction analysis," *IEEE Transactions on Automatic Control*, vol. 59, pp. 614–628, Mar. 2014.
- [36] F. Forni and R. Sepulchre, "On differentially dissipative dynamical systems," in *Proceedings of the 9th IFAC Symposium on Nonlinear Control Systems*, vol. 46, pp. 15–20, Sept. 2013.
- [37] A. Pavlov and L. Marconi, "Incremental passivity and output regulation," Systems and Control Letters, vol. 57, pp. 400–409, May 2008.
- [38] S. Park, Distributed estimation and stability of evolutionary game dynamics with applications to study of animal motion. PhD thesis, University of Maryland, Dec. 2015.
- [39] S. Park, J. S. Shamma, and N. C. Martins, "Passivity and evolutionary game dynamics." arXiv:1803.07744, Mar. 2018.
- [40] S. Park, J. S. Shamma, and N. C. Martins, "Passivity and evolutionary game dynamics," in *Proceedings of the IEEE Conference on Decision* and Control (CDC), pp. 3553–3560, Dec. 2018.
- [41] P. Srikantha and D. Kundur, "Resilient distributed real-time demand response via population games," *IEEE Transactions on Smart Grid*, vol. 8, pp. 2532–2543, Nov. 2017.
- [42] B. Farkas and S.-A. Wegner, "Variations on Barbalat's lemma," *The American Mathematical Monthly*, vol. 123, pp. 825–830, Oct. 2016.
- [43] M. J. Smith, "The stability of a dynamic model of traffic assignment: an application of a method of Lyapunov," *Transportation Science*, vol. 18, pp. 245–252, Aug. 1984.
- [44] J. G. Wardrop, "Some theoretical aspects of road traffic research," *Proceedings of the Institution of Civil Engineers*, vol. 1, pp. 325–362, May 1952.
- [45] N. Quijano, C. Ocampo-Martinez, J. Barreiro-Gomez, G. Obando, A. Pantoja, and E. Mojica-Nava, "The role of population games and evolutionary dynamics in distributed control systems," *IEEE Control Systems Magazine*, vol. 37, pp. 70–97, Feb. 2017.
- [46] H. Tembine, E. Altman, R. El-Azouri, and Y. Hayel, "Evolutionary games in wireless networks," *IEEE Transactions on Systems, Man, and Cybernetics*, vol. 40, pp. 634–646, June 2010.
- [47] D. Lee and D. Kundur, "An evolutionary game approach to predict demand response from real-time pricing," in 2015 IEEE Electrical Power and Energy Conference (EPEC), pp. 197–202, Oct. 2015.
- [48] S. Moon, H. Kim, and Y. Yi, "Brute: Energy-efficient user association in cellular networks from population game perspective," *IEEE Transactions* on Wireless Communications, vol. 15, pp. 663–675, Jan. 2016.
- [49] D. Liu, A. Hafid, and L. Khoukhi, "Population game based energy and time aware task offloading for large amounts of competing users," in 2018 IEEE Global Communications Conference (GLOBECOM), pp. 1– 6, Dec. 2018.
- [50] J. Hofbauer and K. Sigmund, "Evolutionary game dynamics," Bulletin of the American Mathematical Society, vol. 40, pp. 479–519, July 2003.
- [51] T. L. Vincent, "The evolution of ESS theory," Annual Review of Ecology, Evolution, and Systematics, vol. 19, pp. 423–443, Nov. 1988.
- [52] T. L. Vincent and T. L. S. Vincent, "Evolution and control system design," *IEEE Control Systems Magazine*, vol. 20, pp. 30–35, Oct. 2000.
- [53] D. A. Gomes, L. Nurbekyan, and E. A. Pimentel, "Economic models and mean-field games theory," in 30th Colóqui Brasileiro de matemática, Publica cões matemáticas, IMPA, July 2015.
- [54] M. Huang, P. Caines, and R. Malhame, "Large-population cost-coupled LQG problems with nonuniform agents: individual-mass behavior and decentralized ε-Nash equilibria," *IEEE Transactions on Automatic Control*, vol. 52, pp. 1560–1571, Oct. 2007.
- [55] M. Huang, R. Malhame, and P. E. Caines, "The NCE (mean field) principle with locality dependent cost interactions," *IEEE Transactions* on Automatic Control, vol. 55, pp. 2799–2805, Dec. 2010.
- [56] J.-M. Lasry and P.-L. Lions, "Mean field games," *Japanese Journal of Mathematics*, vol. 2, pp. 229–260, Mar. 2007.
- [57] D. Fudenberg and J. Tirole, Game theory. The MIT Press, 1991.
- [58] A. Mahajan, N. C. Martins, M. C. Rotkowitz, and S. Yuksel, "Information structures in optimal decentralized control," in *Proceedings of the IEEE Conference on Decision and Control*, pp. 1291–1306, Dec. 2012.
- [59] M. Aziz and P. E. Caines, "A mean field game computational methodology for decentralized cellular network optimization," *IEEE Transactions* on Control Systems Technology, vol. 25, pp. 563–576, Mar. 2017.
- [60] P. J. Moylan, "Implications of passivity in a class of nonlinear systems," *IEEE Transactions on Automatic Control*, vol. 19, pp. 373–381, Aug. 1974.
- [61] D. Hill and P. J. Moylan, "The stability of nonlinear dissipative systems," *IEEE Transactions on Automatic Control*, vol. 21, pp. 708–711, Oct. 1976.

- [62] G. H. Hines, M. Arcak, and A. K. Packard, "Equilibrium-independent passivity: a new definition and numerical certification," *Automatica*, vol. 47, pp. 1949–1956, Sept. 2011.
- [63] B. Gao and L. Pavel, "On passivity and reinforcement learning in finite games," in *Proceedings of the IEEE Conference on Decision and Control*, pp. 340–345, Dec. 2018.
- [64] N. Mehr and R. Horowitz, "How will the presence of autonomous vehicles affect the equilibrium state of traffic networks?," *IEEE Transactions* on Control of Network Systems, pp. 1–1, 2019.
- [65] D. Lazar, S. Coogan, and R. Pedarsani, "Capacity modeling and routing for traffic networks with mixed autonomy," in 2017 IEEE 56th Annual Conference on Decision and Control (CDC), pp. 5678–5683, Dec 2017.
- [66] W. H. Sandholm, "Excess payoff dynamics and other well-behaved evolutionary dynamics," *Journal of Economic Theory*, vol. 124, pp. 149– 170, Oct. 2005.
- [67] G. W. Brown and J. von Neumann, "Solutions of games by differential equations," tech. rep., RAND corporation, Apr. 1950.
- [68] J. Hofbauer and W. H. Sandholm, "Evolution in games with randomly disturbed payoffs," *Journal of Economic Theory*, vol. 132, pp. 47–69, Jan. 2007.
- [69] J. Hofbauer and W. H. Sandholm, "On the global convergence of stochastic fictitious play," *Econometrica*, vol. 70, pp. 2265–2294, Nov. 2002.
- [70] D. Fudenberg and D. M. Kreps, "Learning mixed equilibria," Games and Economic Behavior, vol. 5, pp. 320–367, July 1993.
- [71] J. S. Shamma and G. Arslan, "Dynamic fictitious play, dynamic gradient play, and distributed convergence to Nash equilibria," *IEEE Transactions* on Automatic Control, vol. 50, pp. 312–327, Mar. 2005.
- [72] G. Arslan and J. S. Shamma, "Anticipatory learning in general evolutionary games," in *Proceedings of the IEEE Conference on Decision and Control*, pp. 6289–6294, Dec. 2006.
- [73] G. C. Chasparis and J. S. Shamma, "Distributed dynamic reinforcement of efficient outcomes in multiagent coordination and network formation," *Dynamic Games and Applications*, vol. 2, pp. 18–50, Mar. 2012.
- [74] I. Jang, H. Shin, and A. Tsourdos, "Anonymous hedonic game for task allocation in a large-scale multiple agent system," *IEEE Transactions* on *Robotics*, vol. 34, pp. 1534–1548, Dec. 2018.
- [75] R. T. Rockafellar, Convex analysis. Princeton University Press, 1996.