The local and distant Universe: stellar ages and H_0

Raul Jimenez,^{1,2} Andrea Cimatti,^{3,4} Licia Verde,^{1,2} Michele Moresco,^{3,5} Benjamin Wandelt^{6,7,8}

¹ICCUB, University of Barcelona, Marti i Franques 1, Barcelona, 08028, Spain.

²ICREA, Pg. Lluis Companys 23, Barcelona, 08010, Spain.

- ³Dipartimento di Fisica e Astronomia, Universita di Bologna, Via Gobetti 93/2, I-40129, Bologna, Italy.
- ⁴INAF Osservatorio Astrofisico di Arcetri, Largo E. Fermi 5, I-50125 Firenze, Italy.
- ⁵INAF Osservatorio di Astrofisica e Scienza dello Spazio Istituto Nazionale di Astrofisica, via Gobetti 93/3, I-40129, Bologna, Italy.
- ⁶Sorbonne Université, CNRS, UMR 7095, Institut d'Astrophysique de Paris, 98 bis bd Arago, 75014 Paris, France.
- ⁷Sorbonne Université, Institut Lagrange de Paris (ILP), 98 bis bd Arago, 75014 Paris, France.
- ⁸Center for Computational Astrophysics, Flatiron Institute, 162 5th Avenue, 10010, New York, NY, USA.
- E-mail:

raul.jimenez@icc.ub.edu; a.cimatti@unibo.it; liciaverde@icc.ub.edu; michele.moresco@unibo.it; bwandelt@

Abstract. The ages of the oldest stellar objects in our galaxy provide an independent test of the current cosmological model as they give a lower limit to the age of the Universe. Recent accurate parallaxes by the Gaia space mission, accurate measurements of the metallicity of stars, via individual elemental abundances, and advances in the modelling of stellar evolution, provide new, higher-precision age estimates of the oldest stellar populations in the galaxy: globular clusters and very-low-metallicity stars. The constraints on the age of the Universe, t_U , so obtained are determined from the local Universe and at late time. It is well known that local and early-Universe determinations of another cosmological parameter closely related to the age of the Universe, the Hubble constant H_0 , show a $\geq 3\sigma$ tension. In the standard cosmological model, Λ CDM, t_U and H_0 are related by the matter density parameter $\Omega_{m,0}$. We propose to combine local t_U constraints with late-time $\Omega_{m,0}$ estimates in a Λ CDM framework, to obtain a low-redshift H_0 determination that does not rely on early Universe physics. A proof-of-principle of this approach with current data gives $H_0 = 71 \pm 2.8$ ($H_0 = 69.3 \pm 2.7$) km s⁻¹ Mpc⁻¹ from globular clusters (very-low-metallicity stars) with excellent prospects for improved constraints in the near future.

Contents

1	Introduction	1
2	Methods2.1Age of the Universe estimate from stellar ages2.2Inferring H_0 from $t_{\text{oldest stars}}$ in a (quasi) Λ CDM model2.3Constraining $\Omega_{m,0}$ (and w) from the low z Universe2.4Consistency checks: a proof of principle approach	3 3 4 5 5
3	Data	6
4	Results	8
5	Discussion	11
6	Conclusions	12

1 Introduction

The standard model of cosmology (ΛCDM) has been overwhelmingly successful. Yet, our poor understanding of dark energy and lack of direct evidence for particle dark matter, constitute a motivation for exploring options beyond the standard model. One possible hint that there might be physics beyond the standard ΛCDM is the disagreement at the $3-4\sigma$ level between the Universe expansion rate at $z = 0, H_0$, as directly measured by the local cosmic distance ladder (the latest determination is presented in Ref. [1]) and the one inferred by Cosmic Microwave Background (CMB) observations provided by the Planck space mission (the latest results presented in Ref. [2] –Planck18–). This tension was first quantified in Ref. [3] and has stimulated extensive discussions (e.g., [4-7] and references therein). It is important to note that CMB data provide an inferred value for H_0 which is derived within a well-specified cosmological model, typically a flat ACDM model and relies on standard assumptions about early-Universe physics. While the local measurement is ultimately based on astrophysics of stars, the CMB-based determination depends on the cosmological model. The two results are fully independent from each other and highly complementary. In fact, thanks to observations such as Baryon Acoustic Oscillations (BAO) and cosmological Type 1A Supernovae (SNe), the cosmic distance ladder (an thus the expansion history of the Universe) has been mapped and linked from z = 0 (local H_0 determination) to z = 1100(CMB) via the combination of BAO and SNe (e.g., Ref. [8, 9]).

Both teams (Planck18 and Riess et al.) and the wider scientific community, have done a series of very thorough analyses to uncover and eliminate any source of systematic uncertainties and found none. Before invoking new physics, it is important to explore other probes that can provide a measurement of the current expansion rate H_0 , and in a broader context, set the early Universe against the late Universe.

There is evidence that the H_0 tension cannot easily be solved by changing the expansion history of the Universe between z = 0 and z = 1100, as observations constrain $H(z)/H_0$ to have the redshift dependence, the "shape", predicted by a standard Λ CDM model e.g., Ref. [5]. It is the normalisation of this quantity that does not match. The H_0 tension is therefore an "anchor" problem. The type of unknown or unaccounted for physics to be invoked depends on the anchor to be adjusted. Should the late-time anchor be endorsed (i.e., confirmed through different lines of evidence), then the physics in the two decades of expansion before recombination would need to be modified e.g., Ref. [10]. Should the highredshift (early time) anchor be endorsed, then very local and low redshift physics would need to be altered.

The CMB-based determination has been re-derived independently of the Planck data [11] and broadly confirmed. The Hubble constant can be determined from the late-time Universe, with no (or minimal) cosmological assumptions in several different ways that we will now discuss.

The standard cosmic distance ladder determination has provided so far the most stringent constraints, and has been scrutinized, cross-checked and tested extensively. While it relies on stellar and astrophysical modelling (e.g., Cepheids, Supernovae), and on accurate measurements of parallaxes, it is cosmology-independent (besides the assumption of the local space-time metric to be Euclidian).

Another approach is provided by the so-called cosmic chronometers [12] which use the ages of stellar populations to obtain H_0 by fitting the cosmic chronometer [13–18] data at z > 0. By using Gaussian processes to extrapolate the cosmic chronometer data to z = 0, Ref. [12] obtained $H_0 = 68.5 \pm 3.5$ km s⁻¹ Mpc⁻¹ and $\Omega_{m,0} = 0.32 \pm 0.05^1$ without relying on CMB data. Recently, Ref. [19] exploited the possibility of extending the standard Gaussian process approach (Multi-Task Gaussian Process, MTGP) to be able to combine coherently different probes, taking advantage of the complementarity of different probes in redshift and in parameter space. To this purpose, several late-Universe probes were considered, namely cosmic chronometers [13–18], Supernovae Type-Ia (SNe) [20], and BAO [21–26]. This method reconstructs the Hubble parameter H(z) without any cosmological assumption, hence providing a model-independent estimate of H_0 . They found $H_0 = 68.5 \pm 2.9$ km s⁻¹ Mpc⁻¹. The still somewhat large error bar of these determinations, and the fact that value of H_0 found is in between that of Planck18 and the local distance ladder, implies that these measurements are not yet able to shed light on the current discrepancy for H_0 .

Other approaches also do not clearly resolve the H_0 controversy. Time-delay lensing distance measurements provide a low-redshift H_0 determination, $H_0 = 72.5^{+2.1}_{-2.3}$ km s⁻¹ Mpc⁻¹, [27]. The recent discovery of electromagnetic counterparts to gravitational waves has facilitated the measurement of the Hubble constant in a purely geometric way. While the current number of objects is very low, and thus the uncertainty on H_0 somewhat large, they are nevertheless very interesting already. Ref. [28] reports $H_0 = 70^{+12}_{-8}$ km s⁻¹ Mpc⁻¹.

In analogy to H_0 , the current age of the Universe, t_U , is a parameter of the Λ CDM model [29] that can also be measured both through early-Universe and late Universe observations. It is predicted by Planck18 within the Λ CDM model to be $t_U = 13.8 \pm 0.02$ Gyr because of the very accurate measurement of the position of the first acoustic peak in the CMB temperature power spectrum. The very high accuracy (0.1%) of this prediction (see Ref. [29] for its physical origin) makes t_U an interesting probe to compare the early and late Universe. This comparison can be achieved by estimating the cosmological-model independent value derived from the oldest stellar objects in the Galaxy at z = 0.

A different approach is to use the absolute ages of stellar objects at z = 0 [30, 31]

¹Hereafter $\Omega_{m,0}$ denotes the matter density at z = 0.

in combination with CMB-independent estimates of $\Omega_{m,0}$ e.g., from galaxy clustering, to constrain H_0 . This approach must assume a cosmological model (e.g., a flat Λ CDM), but it is a late-time measurement and does not rely on assumptions about the early-Universe physics. In the past, given the large uncertainties in the ages of the oldest stellar objects, and lack of sufficiently precise low-redshift determinations of $\Omega_{m,0}$, this approach was not very useful.

Recently, more accurate determinations of $\Omega_{m,0}$ have become available via measurements of higher-order clustering of galaxies in the BOSS sample [32–34] and by the application of the Alcock-Paczyński test to voids e.g., [35, 36]. These methods do not rely on the CMB as they use only clustering measurements at the redshift of observation. Determinations of the age of the oldest stars have also recently undergone a transformational evolution. With the recent data release by the Gaia satellite of accurate parallaxes, it is now possible to compute more accurate distances to the oldest galactic globular clusters, thus removing the main error budget in determining globular cluster ages when using the main-sequence fitting method (e.g., Ref. [37]).

The purpose of this paper is to explore what current new data on stellar ages and on low redshift determinations of $\Omega_{m,0}$, can tell us about the early-vs-late Universe tension both in terms of estimate of the age of the Universe and the inferred value of H_0 . We present a proof-of-principle approach using state-of-the art stellar ages determinations, of comparing low-redshift measurements of H_0 and t_U with inferred values from CMB observations. While current determinations of t_U from the local Universe, combined with late-time matter density estimates, might yield an H_0 constraint that does not yet have the robustness and accuracy to match local H_0 determinations, forthcoming data will greatly improve the situation.

2 Methods

Determination of stellar ages in the nineties provided one of the first hints that the dominant cosmological model at the time (an Einstein-de-Sitter Universe) needed revision (see e.g., Ref. [30, 38, 39]). Old stellar populations were determined to be older than $1/H_0$, the age of the Universe in that model (see e.g. Ref. [30]). Of course, the age of stellar objects at z = 0 is just a lower limit to the age of the Universe and, by itself, does not constrain the cosmological model, as changes in H_0 and $\Omega_{m,0}$ can accommodate an Einstein-de-Sitter Universe.

In the past, in order to break this degeneracy, a determination the stellar ages of the oldest galaxies at $z \gg 0$ proved crucial. This was first achieved by Ref. [40]. It is revealing to see Fig. 18 in Ref. [39] which shows the exclusion of the Einstein-de-Sitter Universe once the ages of GCs are taken into account. This philosophy has been further developed in the cosmic chronometer method, with the first truly cosmological-model-independent determination of the redshift evolution of the Hubble parameter, H(z) [14, 15, 17, 18].

2.1 Age of the Universe estimate from stellar ages

Local, precise determinations of ages of the oldest stars or stellar populations $t_{\text{oldest stars}}$ can be used to estimate the age of the Universe, t_U , in a way that is very weakly sensitive to the adopted cosmological model. The maximum age of stellar objects is just a lower limit to the age of the Universe, $t_U = t_{\text{oldest stars}} + \Delta_t$, where Δ_t is taken to be the age between the Big-Bang and the formation of the oldest stars observed. To derive a value for Δ_t we proceed in the following way. Galaxies are known to exists at $z \gtrsim 11$ [41] and high-redshift galaxies in

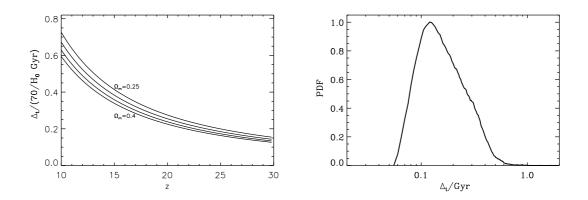


Figure 1. Left panel: Δ_t as a function of redshift of formation of the oldest stellar objects. The current farthest known confirmed galaxy is at z = 11.1 [41], therefore we argue that the oldest stars must have formed at least at this redshift, but also demonstrate in the text that assuming it to be $z \sim 8$ does not change our conclusions. Note that for z > 20 the value of Δ_t changes weakly as a function of maximum redshift. Right panel: probability distribution in arbitrary units for Δ_t having marginalised over H_0 , $\Omega_{m,0}$ and z_f (see text for details). This shows that the current range for Δ_t is small and smaller than current uncertainties in the stellar ages of the oldest stars. The left side of the PDF is sensitive to z_f but very weakly as it falls steeply. The right side of the PDF is sensitive to the farthest known galaxy.

larger numbers are found and confirmed at z > 8. It is therefore reasonable to assume² that the formation redshift z_f for the oldest stars observed is $z_f > 8$. Here we assume $z_f \ge 11$. Assuming $z_f > 8$ does not change the results significantly, see below. These objects cannot have formed before reionization, which is believed to have started around $z \sim 30$, however, as we will show below, this limit is unimportant. We can compute then Δ_t as the time between z = 11 and z_{\max} , which depends very weakly on cosmology for reasonable choices (despite the H_0 tension) and very weakly on z_{\max} provided $z_{\max} \gtrsim 20$. This is shown in the left panel of Fig. 1, where we plot the value of Δ_t as a function of the redshift of formation of the oldest stars. From this figure one can see that a conservative estimate is $\Delta_t \sim 0.5 - 0.1$ Gyr for the values of $\Omega_{m,0}$ and redshift of interest. Note that identifying the oldest observed stars as the descendant of the lower-redshift galaxy observed (i.e., setting $z_f > 8$) would increase Δ_t by ~ 0.1 Gyr.

2.2 Inferring H_0 from $t_{\text{oldest stars}}$ in a (quasi) Λ CDM model

Today, the standard cosmological model is spatially flat, but cosmological constant-dominated; there is strong evidence and strong theoretical prejudice for a spatially flat Universe, in which case age, t, and H_0 are related by:

$$H_0 = \frac{A}{t} \int_0^{z_t} \frac{1}{1+z} \left[\Omega_{m,0} (1+z)^3 + (1-\Omega_{m,0})(1+z)^{3(1+w)} \right]^{-1/2} dz$$
(2.1)

²If the Universe is homogeneous and isotropic, then our Galaxy must be a typical object (Copernican principle). Hence the oldest, extremely low metallicity stars in our galaxy must belong to the typical population of the most distant and thus oldest objects in the Universe, and these are observed at redshifts well above z = 8.

where A = 978 if H_0 is in km s⁻¹ Mpc⁻¹, and t is the time from today until z_t in Gyr. The age of the Universe t_U corresponds to setting $z_t = \infty$, although for most reasonable cosmological models by $z \sim$ a few tens the integral has effectively converged.

We have ignored both the radiation and curvature contributions since they are robustly constrained, independently of the Λ CDM model, to be negligible compared to the matter and dark energy densities. Note that we do not specify the value of the equation of state parameter of dark energy w (assumed constant), although the Λ CDM model assumes w = -1.

While $t_U = t_{\text{oldest stars}} + \Delta_t$, to estimate H_0 from a determination of $t_{\text{oldest stars}}$ it is not necessary to estimate Δ_t and pass through t_U , we just use Eq. 2.1 for $t = t_{\text{oldest stars}}$. There will be an uncertainty on z_t , which in turn depends (weakly) on cosmology, which can be propagated into error-bars. Since we use standard Markov Chain Monte Carlo to sample to posterior distribution of parameters this is done straightforwardly.

2.3 Constraining $\Omega_{m,0}$ (and w) from the low z Universe

The local density parameter of the Universe can be determined very easily and precisely from CMB observations, but for our purposes we need a late-time only measurement, independent from CMB physics. Precise measurements of the expansion history via BAO in the galaxy distribution and SNe constrain the combination $F_{AP}(z) \equiv D_A(z)H(z)$ (Alcock-Paczyński test, where D_A is the angular diameter distance) which does not depend on H_0 nor on the sound horizon at radiation drag, and of D_L , the luminosity distance, respectively. These quantities however depend on $\Omega_{m,0}$ (and w). Redshift space distortions probe the growth of structure hence the linear growth of perturbations, which, assuming general relativity, is related to $\Omega_{m,0}$. Higher order correlations can help break degeneracies between linear growth rate and other quantities such as bias and dark matter clustering amplitude [32–34, 42] for models with a nearly scale invariant power spectrum. Another probe is the Alcock-Paczyński test with cosmic voids [35]. While it was suggested relatively recently, its power has been demonstrated successfully on simulations and data, and refinements of the method are being readied for next generation surveys (e.g., [36, 43] and references therein). All these methods assume a Λ CDM-type cosmology but are independent of the CMB and do not rely on assumptions about early time physics.

2.4 Consistency checks: a proof of principle approach

The age of the Universe estimated as in Sec. 2.1 can be directly compared with that inferred from CMB observations. This provides a long lever-arm consistency check: t_U extrapolated from observations at z = 1100 can be compared with that estimated at z = 0.

On the other hand, for a flat Λ CDM model, Eq. 2.1, relates together three quantities $\{H_0, t_U, \Omega_{m,0}\}$, hence the value of two of them determines the value of the third. These three quantities can be all determined or measured either at low redshift thus relying on late times physics, as in Ref. [1] and Sec.2.1–2.3, or extrapolated from CMB data (relying on early time physics). This offers a powerful consistency check.

For a flat dark energy dominated CDM model (wCDM) where the equation of state parameter of dark energy is constant but not necessarily w = -1, Eq. 2.1 presents an additional variable and therefore there is an extra degree of freedom. Nevertheless for invoking a $w \neq -1$ as a solution to the low vs high redshift tension all the data sets must be consistent for the same value of w.

Here we present a proof of principle of such a consistency check using current data. While current determinations of t_U from the local Universe might not have the robustness and accuracy to match those of local ${\cal H}_0$ determinations, for theoming data will greatly improve the situation.

3 Data

For our proof-of-principle application, the data we consider are:

- The local determination of the Hubble constant [1] using the distance ladder from Cepheids. Their reported value is $H_0 = 73.48 \pm 1.66 \text{ km s}^{-1} \text{ Mpc}^{-1}$.
- The Planck 2018 [2] data (Temperature, Polarisation and CMB lensing signals) analysed with standard pre-recombination physics, for a Λ CDM model and a wCDM model. The posterior samples for the relevant parameters are publicly available trough the Planck Legacy Archive. In a flat Λ CDM model Planck yields $H_0 = 67.37 \pm 0.54$ km s⁻¹ Mpc⁻¹ and $t_U = 13.8 \pm 0.02$ Gyr.
- Absolute ages of galactic globular clusters as derived by Ref. [37]. The authors computed ages for 22 galactic globular clusters using the latest Gaia distances for subdwarfs to calibrate the distance to the globular clusters. One important feature of their analysis is the very careful and thorough effort to include all systematic effects in the uncertainty of the age determination. In particular, they included all theoretical uncertainties in the modeling of stellar physics, that in turn is used to compute the isochrones to derive the luminosity of the main sequence turn-off. Further, they paid special attention to fitting individual chemical abundances, in particular to the presence of alpha-enhanced elements, and obtained a distance determination to each GC using updated Gaia distances to local sub-dwarfs. We adopt the absolute stellar ages derived by the authors in their Table 6 using the luminosity of the main-sequence turn-off for each GC individual color-magnitude diagram. We selected globular clusters with metallicities below [Fe/H] < -2 as they have been shown to be coeval and also the oldest. A weighted average yields $t_{\rm GC} = 13.0 \pm 0.4$ Gyr as an estimate³ of $t_{\rm oldest \ stars}$.
- The absolute ages of very-low-metallicity stars. In particular, there are two stars we are aware of with [Fe/H] < -2 that have reliable ages and Gaia parallaxes. The stars we considered are: HD140283 [44] and J18082002-5104378 A [45]. The values we adopt are 13.5 ± 0.7 Gyr for HD140283 and 13.0 ± 0.6 Gyr for J18082002-5104378. J18082002-5104378 is a very-low-metallicity star ([Fe/H] = -3.5) in a binary system. Ref. [45] report a value for the age of 13.535 ± 0.002 Gyr. This corresponds to the best fitting isochrone that includes α -enhancement. The exceedingly accurate fit is not surprising when using Bayesian techniques to estimate the age [46] while marginalizing on the other parameters; similar small formal uncertainties are obtained in Ref. [47] when fitting nearly 70 GCs with Bayesian techniques and the use of a single stellar model. Ref. [45] also fit two other stellar models and find ages for the stars that are 1 2 Gyr lower; however, these isochrones have no α -enhancement; the fit with α -enhancement has a much better goodness of fit. Because of the widely different physical assumptions, the dispersion among these three different age determinations offers an estimate of possible systematic errors. The Bayesian technique *Baccus* [48] is

 $^{^{3}}$ Constraining the oldest age by averaging the individual age estimates assumes that the [Fe/H] selection makes the intrinsic scatter in the ages of these GCs small compared to their error bars.

particularly suited to this application as by construction it provides joint probability distributions for multiple measurements assuming they are all affected by unknown systematic shifts. We report the mean and 68% confidence range⁴ between the three different age determination obtained with *Baccus*. For HD140283 we have adopted the new Gaia DR2 parallax of 16.1 ± 0.07 mas (twice more accurate than the HST parallax) which lowers the age estimated in [44] using HST parallaxes by 1 Gyr.⁵

The low-redshift matter density parameter determination in a flat Universe can be obtained in different ways. A pioneer measurement, using a combined analysis of power spectrum and higher-order correlations, was presented for the Two-degree Field Galaxy Redshift Survey in Ref. [42]: $\Omega_{m,0} = 0.27 \pm 0.06$. A combined analysis of power spectrum and higher-order statistics of $z \sim 0.45$ galaxies (see Ref. [32–34]) find a value $\Omega_{m,0} = 0.341 \pm 0.045$; this measurement uses bispectrum measurements and redshift space distortions for the BOSS galaxy catalog, assuming a ACDM-like model. This is a measurement independent of the CMB. The low redshift matter density parameter has also be obtained by the Alcock-Paczyński test applied to voids (also for a ACDMlike model) in Ref. [36]: $\Omega_{m,0} = 0.28 \pm 0.03$. This value is also derived independently of the CMB. The three $\Omega_{m,0}$ measurements are fully consistent, their combination yields $\Omega_{m,0} = 0.3 \pm 0.023$. Finally the Alcock-Paczyński test applied to BOSS galaxies yields $\Omega_m = 0.290 \pm 0.053$ but for a wCDM model. This determination is in excellent agreement with that obtained in a Λ CDM model with the Pantheon supernova sample [51] $\Omega_{m,0} = 0.298 \pm 0.022$, which in a wCDM model becomes $\Omega_{m,0} = 0.316 \pm 0.072$. In summary we adopt a prior of $\Omega_{m,0} = 0.3 \pm 0.02$ which we assume Gaussianly distributed, for a Λ CDM Universe.

To obtain t_U from t_{GC} and t_* , we sample the Δ_t distribution via MCMC; we impose a Gaussian prior on H_0 of 70 ± 10 km s⁻¹ Mpc⁻¹, a generous Gaussian prior on $\Omega_{m,0}$ of 0.3 ± 0.1 and a log prior on z_f between z = 11 and z = 30 although the upper limit does not matter. We obtain a skewed distribution of Δ_t (shown in the right panel of Fig 1) with a median of 0.2 Gyr, a most probable value at 0.12 Gy and 68% (95%) confidence $0.08 < \Delta_t < 0.26$ (0.065 $< \Delta_t < 0.45$).

Very similar results are obtained for uniform priors on H_0 and $\Omega_{m,0}$. For the purposes of plots, since the additional error induced on t_U by the Δ_t uncertainty is not dominant, we ignore the small non-Gaussian behavior of Δ_t and use instead an effective Gaussian $\Delta_t = 0.2 \pm 0.1$. This is shown in Fig. 2 where the dotted line is obtained from t_{CG} as determined by Ref. [37] ($t_U^{GC} = 13.2 \pm 0.4$); the black dashed line corresponds to t_* estimated using the age of the very-low-metallicity stars ($t_U^* = 13.4 \pm 0.45$). Assuming $z_f > 8$ would increase the derived t_U by 0.1 Gyr; for current error-bars this would correspond to a shift of less than $\sim 0.3\sigma$. For comparison, the solid line is the Λ CDM-model-dependent value derived by Planck18. All effects due to the skewness in the Δ_t distribution are at the level of less than one tick mark in the plot and hence do not affect qualitatively our conclusions⁶. At this point we prefer not to combine the two stellar estimates in inferring t_U nor to constrain H_0 . In the inset, and just as an example of what kind of accuracy could be obtained if

⁴But note that *Baccus* distribution has tails that are wider than Gaussian.

 $^{{}^{5}}$ We have checked and estimated uncertainties for these stars and the GCs above using the very useful Python package *isochrones* [49]. See also the plots in Ref. [50] for intuition on the effect of physical parameters on the stellar tracks.

⁶This approximation does not affect the H_0 inference as Δ_t does not enter in that calculation

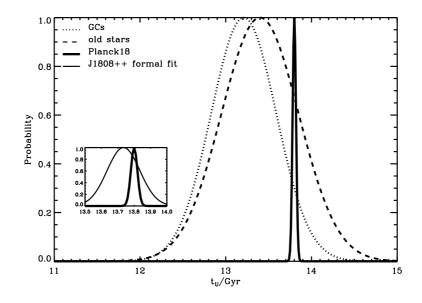


Figure 2. Probability distribution for the age of the Universe t_U obtained using stellar ages and that derived by Planck18 from the CMB assuming the Λ CDM model. There is good agreement between both stellar ages and the Planck18 derived value. In the inset, and just as an example of what kind of accuracy could be obtained if systematic uncertainties were all under control, we plot the age for the formal uncertainty of J18082002-5104378, which is fully compatible with Planck18. The formal GCs ages for 69 ACS clusters from Ref. [47] would look similar to the J18082002-5104378 line.

systematic uncertainties were all under control, we plot the age for the formal uncertainty of J18082002-5104378, which is fully compatible with Planck18.

4 Results

Stellar ages provide an estimate of t_U compatible with the value obtained by Planck18 assuming the Λ CDM model. The ages of GCs are slightly lower, but at less than the 1σ level, thus the difference is statistically insignificant. We now consider more closely the implication of this t_U estimate in light of our selected data set and in relation to Eq. 2.1. This is illustrated in Fig. 3 where we report the constraints in the t_U - H_0 plane.

The light blue bands are estimates of t_U using stellar ages as described above (the darker one centered around 13.2 Gyr is from GCs ages, while the lighter one centered around 13.4 Gyr is from the very-low-metallicity stars), while the H_0 value, horizontal dark blue band, is the one determined by the local distance ladder [1]. All bands are 1σ confidence levels. The magenta contours are the ones from Planck18 assuming a Λ CDM model (left panel) and from Planck18+BAO+SNe assuming a wCDM model (right panel). Note that by adding SNe and BAO to CMB, we implicitly calibrate the "inverse" distance ladder to CMB. For CMB only data the H_0 - t_U degeneracy extends almost vertically in the plot, to high H_0 values and w < -1, leaving the age almost unchanged. These models with such negative w values however, are disfavoured by BAO and especially by cosmological SNe observations. We also show lines of constant $\Omega_{m,0}$ (for w = -1) on the left panel and constant equation of state of dark energy (for $\Omega_{m,0} = 0.3$) on the right panel. This figure illustrates further the tension: no choice of $\Omega_{m,0}$ or w can bring into agreement the three data sets. But t_U determinations,

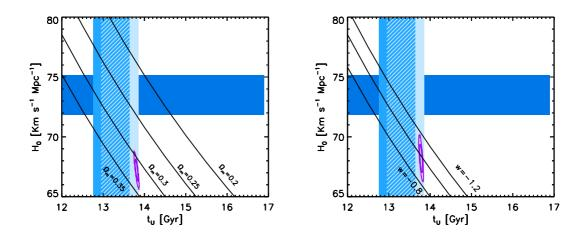


Figure 3. t_U as obtained from stellar ages (vertical light blue bands: GC darker band, ultra-lowmetallicity star lighter band, patterns where the two ranges overlap) vs. H_0 local distance ladder determination (horizontal dark blue band); $1-\sigma$ uncertainties are shown (see text for more details about uncertainties). Also plotted is the CMB-predicted constraints from Planck18 (magenta contours, 68 and 95% confidence level shown) in a flat Λ CDM model in the left panel and for Planck18+BAO and SNe and wCDM model in the right panel. We also plot lines of constant $\Omega_{m,0}$ (left panel, w = -1) and w (right panel, $\Omega_{m,0} = 0.3$). The plot illustrates that changing the value of $\Omega_{m,0}$ or w does not alleviate the local vs. early Universe tension (see text). But it is clear that t_U determinations, along with a $\Omega_{m,0}$ prior, could offer precious information to understand the origins of this tension, once their error-bars shrink even only moderately.

along with a $\Omega_{m,0}$ prior, could offer precious information to understand the origins of this tension, once their error-bars shrink even only moderately.

While these considerations are mostly qualitative because in details they depend on an estimate of the added age between the Big-Bang and the formation of the stars (Δ_t) , it is possible to simply treat $t_{\rm GC}$ or t_* as a lower limit to t_U . In this case, for example, should a $t_{\rm oldest\ stars}$ be found to be reliably at least 13.6 Gy old, and $\Omega_{m,0} > 0.25$ from low redshift Universe observations only, it would support a CMB-calibrated Λ CDM model and would confine the solution to the "Hubble-tension" to very local physics.

We can now use Eq. 2.1 to determine H_0 within a Λ CDM model using only late-time Universe observations. In doing so we set t to be $t_{\rm CG}$ or t_* , and Eq. 2.1 is sampled via standard MCMC. A logarithmic prior on z_t is imposed for $11 < z_t < 30$ although the result is insensitive to the upper limit of this range. We also impose a Gaussian prior on $\Omega_{0,m}$ as in Sec. 3. Fig. 4 shows the resulting probability distribution for H_0 , using $t_{\rm CG}$ on the left panel and using t_* on the right. For comparison, we display the 1σ ranges from Planck18 (for a Λ CDM model) and the local distance ladder method [1]. GCs ages imply a best fitting value of $H_0 = 71.0 \pm 2.8$ km s⁻¹ Mpc⁻¹ and the very-low-metallicity stars yield $H_0 = 69.3 \pm 2.7$ km s⁻¹ Mpc⁻¹. Assuming $z_f > 8$ would yield H_0 estimates lower by 0.2 km s⁻¹ Mpc⁻¹; this shift is negligible compared to the statistical error-bars, confirming that the main source of uncertainty at the moment is not $t_{\text{oldest stars}}$ and their related z_f .

To consider deviations from the standard Λ CDM model in the form of a wCDM cosmology, an additional prior in w must be introduced to constrain this extra degree of freedom. The dark energy equation of state parameter can be constrained, in a wCDM cosmology, from late-Universe observations only, independently from the CMB. In fact w effectively changes

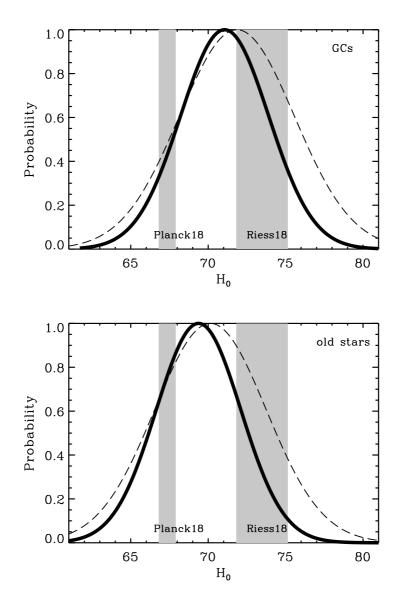


Figure 4. Probability distribution (arbitrary normalisation) for H_0 using stellar ages and the local value of $\Omega_{m,0}$ (see text). Upper panel: ages from the globular cluster sample [37]. The best fit value is $H_0 = 71.0 \pm 2.8$ km s⁻¹ Mpc⁻¹. Lower panel: stellar ages from the very-low metallicity stars. The best fit value is $H_0 = 69.3 \pm 2.7$ km s⁻¹ Mpc⁻¹. The grey shaded areas show the allowed 1 σ interval for the cosmological-model dependent Λ CDM-based H_0 derived by Planck18 and the cosmology-model-independent cosmic distance ladder value derived by Ref. [1]. Dashed lines show the H_0 constraints obtained in a wCDM model assuming a w prior given by the Pantheon supernovae sample [51].

the behaviour of the Universe expansion history at relatively low redshifts, where dark energy dominates. For example the Pantheon supernova sample [51] constrains $w = -1.09 \pm 0.22$. When including this prior, for a wCDM model, the inferred H_0 becomes $H_0 = 71.8 \pm 3.6$ for CGs and $H_0 = 71.0 \pm 2.8$ for the star, this is shown as dashed lines in Fig. 4.

Table 1. Values for H_0 obtained by different methods, in units of km s⁻¹ Mpc⁻¹: Planck18, derived value assuming Λ CDM [2]; Local ladder, from Cepheids[1]; GW, electromagnetic counterpart to gravitational waves[28]; CC14 and CC18, cosmic chronometers using Gaussian-Process methods[12, 19]; GCs and low-met stars are the values obtained in this work using stellar ages and CMB independent inferences of $\Omega_{m,0}$.

method	H_0	uncertainty
Planck18	67.37	0.54
Local ladder	73.48	1.66
GW	70	+12-8
CC14	68.5	3.5
CC18	68.5	2.9
GCs	71.0	2.8
low-met stars	69.3	2.7

5 Discussion

While current age measurements do not yet have the statistical power to shed light on the early vs late Universe tension, even a modest reduction of the errors will. It is thus useful to consider how statistical and systematic errors can be reduced with future data and better theoretical modeling.

Systematic uncertainties in the age of stars are related to the stellar modeling. Currently, the main systematic uncertainties include: nuclear reaction rates; element opacities; physics of the convective envelope and primordial Helium abundance. For globular clusters ages there is an additional uncertainty associated to the luminosity of the main sequence turn-off.

The first three sources of errors can in principle be mitigated with better theoretical modeling. There is no fundamental limitation to improving models of stellar convection, which still relies on 1D modeling. This could be done for example by sampling the space of relevant variables with 3D detailed stellar models (which are more accurate but more computationally demanding), and then use these to calibrate the 1D models. Likewise, calculation of nuclear reaction, and related opacities, rates could in principle be improved with more computational effort (time and resources).

The primordial Helium abundance is often obtained from CMB observations (hence making the age determination not fully CMB independent). However, the CMB-derived value is fully consistent with determinations from astronomical objects [52], see e.g., Fig. 40 in Ref. [2].

The current biggest observational uncertainty on estimating the luminosity of the main sequence turn-off is the distance to the GCs. It is expected that this will be dramatically reduced with direct Gaia parallaxes to the oldest GCs.

In summary, the main uncertainties in deriving stellar ages are distances and abundances and it is here where a coordinated effort (modelers and observers) should take place.

There is a residual additional error introduced mainly by the lower limit in the uncertainty in z_f the formation redshift of the stars. Since the farthest know galaxy found today is at z = 11.1, we have assumed that this corresponds to the lower limit for z_f . Should galaxies be found at higher redshifts, this argument would directly reduce both the z_f -induced error on H_0 and that in Δ_t . Having said this, the current uncertainty in the $\Omega_{m,0}$ determination from the low-redshift Universe is now the dominant error component for the low-metallicity star H_0 determination. Hence a drastic reduction in GC or stellar ages at the moment would not change drastically our results. However, forthcoming galaxy redshift surveys are expected to improve dramatically the $\Omega_{m,0}$ constraint used here.

It is interesting to speculate on what accuracy on the age of stellar objects is needed to securely (at the 95%) rule out or in either value of H_0 (Planck18 or the local-distance ladder). Let us assume that in the near future $\Omega_{m,0}$ is measured with half the current uncertainty (0.01) which is reasonably conservative considering the volume covered by forthcoming and future large scale structure surveys. Then for several fiducial values of $t_{\text{oldest stars}}$ we can use Eq. 2.1 to forecast the needed accuracy. We find a value of 0.3 Gyr for an individual object. Clearly the statistical error is not a problem as even with current uncertainties of ~ 1 Gyr, just ten old stars or GCs would be enough to achieve this. What is needed is to control systematic uncertainties better than ~ few percent. The final Gaia analysis will provide direct distances to GCs (up to 15kpc) at percent accuracy [53].

The inference of stellar ages from stellar spectral energy distributions or color-magnitude diagrams has come a long way since the early pioneering days. The future looks bright for careful treatments of age inferences for the oldest stars in our Galaxy in the spirit of Ref. [46, 47] that carefully include Bayesian marginalization over nuisance parameters

6 Conclusions

Stellar ages can provide a powerful test of cosmology based on local Universe observations. Historically, before the direct evidence for the accelerating Universe from SNe at the end of the 1990-ies, stellar ages pointed to the "older than the Universe" problem [30, 38, 54–56], and did "guide one forcefully to examine models" beyond the standard model of cosmology of the time: the Einstein-deSitter model [38]. The accuracy of stellar ages has improved tremendously in the last 20 years, especially in the reduction of the systematic uncertainty; interestingly enough, the central value for the estimated age of the oldest stellar objects has stayed nearly identical (see e.g. Ref. [30]).

While it is hard to overstate how much observations of the CMB have been fundamental to establish a new standard model of cosmology, the importance of local measures in cosmology has recently become clear e.g., [6, 57–60]. Purely late-time measurements of cosmological parameters, when compared to CMB-derived constraints, allow one to perform "end to end" tests of our understanding of the Universe and the physics underlying the standard cosmological model.

This has attracted renewed interest in light of the $\sim 3\sigma$ tension between early Universe (CMB-based) and late-Universe determinations of H_0 . A confirmation with independent data sets and methodology, that the H_0 tension is indeed a late-vs early time issue, would inform us on what new physics should be invoked to resolve it.

The cosmologically relevant quantities that can be measured from the low-redshift Universe are not limited to H_0 , these are: H_0 (through several different and independent approaches), t_U and $\Omega_{m,0}$. In a Λ CDM Universe these three quantities are related hence these measurements can be used as a powerful consistency check of the model.

We have presented a proof-of-principle application of this approach on current data (see Table 1). While with current error bars on $\Omega_{m,0}$ and the age of the oldest stars it is

not possible to decide between Planck18 or the local distance ladder values, we note that a simple factor two reduction of current uncertainties would provide already a conclusive test.

As uncertainties on ages and on late-Universe determinations of $\Omega_{m,0}$ shrink, we can foresee several different outcomes.

i) GC-derived ages and low-met stars-derived ages do not agree with each other. Since the modelling relies on isochrones and these are the same for both objects this would indicate a systematic in the distance determination. But if this were to imply a systematic in the parallaxes, it would have profound consequences for other astronomical applications too.

There is however at the moment no reason to believe that this will happen.

- ii) Stellar ages-derived H_0 determinations are consistent with CMB-inferred H_0 values in a Λ CDM model. This may indicate that a solution to the H_0 tension must be looked for in very local, nearby physics.
- iii) Stellar ages-derived H_0 determinations are consistent with local distance ladder measurements. This will give an indication that new physics must be sought in the two decades of expansion history before recombination. This motivation would be even more compelling if standard sirens and time delay distances also agree with the local measurements.
- iv) Stellar ages-derived H_0 determinations fall in between and exclude both. This would make us reconsider the H_0 problem as an anchor problem and maybe look into physics that can introduce suitable modifications of the expansion history of the Universe (and yet be consistent with a host of observations such as BAO and SNe).
- v) The nightmare scenario: the four different late-Universe H_0 determinations (local distance ladder, stellar ages-derived, time-delay distances and standard sirens) do not agree with each other and do not resolve the tension with the early Universe. The physics to explain this case would likely be highly contrived, thus this would indicate widespread and unknown systematic issues affecting different measurements well above expectations.

Scenarios ii) and iii) would be the most interesting and are probably the most reasonable to expect. In this case, the future release of Gaia accurate and robust *direct* distances to the oldest GCs will provide us with ages of these stellar object accurate enough as to determine if a tension is also present in the age of the Universe, confirm whether radically different aspects of the low redshift Universe consistently prefer higher H_0 values and help sift among possible solutions and explanations to the Hubble tension if it remains.

Acknowledgments: We thank Adam Riess and George Efstathiou for very useful comments and Jose Luis Bernal for providing us with the Baccus estimates. RJ and LV thank the Center Emile Borel for hospitality during the latest stages of this work. Funding for this work was partially provided by the Spanish MINECO under projects AYA2014- 58747-P AEI/FEDER, UE, and MDM-2014-0369 of ICCUB (Unidad de Excelencia María de Maeztu). LV acknowledges support by European Union's Horizon 2020 research and innovation program ERC (BePreSySe, grant agreement 725327). AC and MM acknowledge the grants ASI n.I/023/12/0, PRIN MIUR 2015 and ASI n.2018-23-HH.0. BDW acknowledges support by the Labex Institut Lagrange de Paris (ILP) (reference ANR-10-LABX-63) part of the Idex SUPER, and received financial state aid managed by the Agence Nationale de la Recherche, as part of the programme Investissements d'avenir under the reference ANR-11-IDEX-0004-02. This work was supported by the Simons Foundation. BDW is supported by the ANR BIG4 grant ANR-16-CE23-0002 of the French Agence Nationale de la Recherche.

References

- [1] Riess A. G., et al., 2018, ApJ, 855, 136
- [2] Planck Collaboration, et al., 2018, ArXiv e-prints, arXiv:1807.06209
- [3] Verde L., Protopapas P., Jimenez R., 2013, PDU, 2, 166
- [4] Efstathiou, G. 2014, MNRAS, 440, 1138
- [5] Bernal J. L., Verde L., Riess A. G., 2016, JCAP, 2016, 19
- [6] Freedman, W. L. 2017, Nature Astronomy, 1, 0169
- [7] Feeney, S. M., Mortlock, D. J., & Dalmasso, N. 2018, MNRAS, 476, 3861.
- [8] Cuesta, A. J., Verde, L., Riess, A., et al. 2015, MNRAS, 448, 3463.
- [9] Aubourg, É., Bailey, S., Bautista, J. E., et al. 2015, PRD, 92, 123516.
- [10] Aylor, K., Joy, M., Knox, L., et al. 2018, arXiv:1811.00537
- [11] Addison, G. E., Watts, D. J., Bennett, C. L., et al. 2018, ApJ, 853, 119
- [12] Verde L., Protopapas P., Jimenez R., 2014, PDU, 5, 307
- [13] Jimenez R., Loeb A., 2002, ApJ, 573, 37
- [14] Simon J., Verde L., Jimenez R., 2005, PhRvD, 71, 123001
- [15] Stern D., Jimenez R., Verde L., Kamionkowski M., Stanford S. A., 2010, JCAP, 2010, 8
- [16] Moresco M., et al., 2012, JCAP, 2012, 6
- [17] Moresco, M., 2015, MNRAS Letter, 450, 16
- [18] Moresco M., et al., 2016, JCAP, 2016, 14
- [19] Haridasu B. S., Luković V. V., Moresco M., Vittorio N., 2018, JCAP, 2018, 15
- [20] A. G. Riess, S. A. Rodney, D. M. Scolnic, D. L. Shafer, L.-G. Strolger, H. C. Ferguson et al., 2018, Astrophys. J. 853, 126
- [21] S. Alam, M. Ata, S. Bailey, F. Beutler, D. Bizyaev, J. A. Blazek et al., 2016, arXiv preprint arXiv:1607.03155
- [22] G.-B. Zhao, Y. Wang, S. Saito, D. Wang, A. J. Ross, F. Beutler et al., 2016, Monthly Notices of the Royal Astronomical Society, 466, 762
- [23] J. Wang, F. Wang, K. Cheng and Z. Dai, 2016, Astron. Astrophys. 585, A68
- [24] J. E. Bautista, N. G. Busca, J. Guy, J. Rich, M. Blomqvist, H. du Mas des Bourboux et al., 2017, Astron. Astrophys. 603, A12
- [25] H. du Mas des Bourboux, J.-M. L. Goff, M. Blomqvist, N. G. Busca, J. Guy, J. Rich et al., 2017, Astron. Astrophys. 608, A130
- [26] G.-B. Zhao, Y. Wang, S. Saito, H. Gil-Marn, W. J. Percival, D. Wang et al., MNRAS, 2019, 482, 349
- [27] Birrer, S., Treu, T., Rusu, C. E., et al. 2019, MNRAS, 206.

- [28] Abbott, B. P., Abbott, R., Abbott, T. D., et al. 2017, Nature, 551, 85.
- [29] Knox L., Christensen N., Skordis C., 2001, ApJ, 563, L95
- [30] Jimenez R., Thejll P., Jorgensen U. G., MacDonald J., Pagel B., 1996, MNRAS, 282, 926
- [31] Jimenez R., Verde L., Treu T., Stern D., 2003, ApJ, 593, 622
- [32] Gil-Marín H., Noreña J., Verde L., Percival W. J., Wagner C., Manera M., Schneider D. P., 2015, MNRAS, 451, 539
- [33] Gil-Marín H., et al., 2015, MNRAS, 452, 1914
- [34] Gil-Marín H., et al., 2017, MNRAS, 465, 1757
- [35] Lavaux, G., & Wandelt, B. D. 2012, ApJ, 754, 109.
- [36] Hamaus N., Pisani A., Sutter P. M., Lavaux G., Escoffier S., Wandelt B. D., Weller J., 2016, PhRvL, 117, 91302
- [37] O'Malley E. M., Gilligan C., Chaboyer B., 2017, ApJ, 838, 162
- [38] Ostriker J. P., Steinhardt P. J., 1995, Natur, 377, 600.
- [39] Spinrad H., Dey A., Stern D., Dunlop J., Peacock J., Jimenez R., Windhorst R., 1997, ApJ, 484, 581
- [40] Dunlop J., Peacock J., Spinrad H., Dey A., Jimenez R., Stern D., Windhorst R., 1996, Natur, 381, 581
- [41] Oesch, P. A., Brammer, G., van Dokkum, P. G., et al. 2016, ApJ, 819, 129.
- [42] Verde L., et al., 2002, MNRAS, 335, 432
- [43] Nadathur, S., Carter, P., Percival, W. J. 2018, MNRAS, 482, 2459
- [44] Bond, H. E., Nelan, E. P., VandenBerg, D. A., et al. 2013, ApJ, 765, L12.
- [45] Schlaufman K. C., Thompson I. B., Casey A. R., 2018, ApJ, 867, 98
- [46] Sahlholdt, C. L., Feltzing, S., Lindegren, L., et al. 2019, MNRAS, 482, 895.
- [47] Wagner-Kaiser, R., Sarajedini, A., von Hippel, T., et al. 2017, MNRAS, 468, 1038.
- [48] Bernal, J. L., & Peacock, J. A. 2018, JCAP, 2018, 2.
- [49] Morton, T. D. 2015, isochrones: Stellar model grid package, ascl:1503.010.
- [50] Jimenez, R., & MacDonald, J. 1996, MNRAS, 283, 721.
- [51] Scolnic, D. M., Jones, D. O., Rest, A., et al. 2018, ApJ, 859, 101.
- [52] Aver, E., Olive, K. A., & Skillman, E. D. 2015, JCAP, 2015, 11.
- [53] Pancino, E., Bellazzini, M., Giuffrida, G., et al. 2017, MNRAS, 467, 412.
- [54] A. H. Jaffe, "H0 and odds on cosmology," Astrophys. J. 471 (1996) 24 doi:10.1086/177950 [astro-ph/9501070].
- [55] Primack, J. R. 1996, Dark Matter in the Universe, 1.
- [56] Krauss, L. M., & Chaboyer, B. 2003, Science, 299, 65.
- [57] Suyu, S. H., Treu, T., Blandford, R. D., et al. 2012, arXiv e-prints , arXiv:1202.4459.
- [58] Verde, L., Jimenez, R., & Feeney, S. 2013, Physics of the Dark Universe, 2, 65
- [59] Heavens, A., Jimenez, R., & Verde, L. 2014, Physical Review Letters, 113, 241302
- [60] Verde, L., Bernal, J. L., Heavens, A. F., & Jimenez, R. 2017, MNRAS, 467, 731