Integral cographs and applications

Luiz Emilio Allem^{*a*}, Fernando Tura^{*b*, 1}

^a Instituto de Matemática, UFRGS, Porto Alegre, RS, 91509-900, Brazil emilio.allem@ufrgs.br

^b Departamento de Matemática, UFSM, Santa Maria, RS, 97105-900, Brazil ftura@smail.ufsm.br

Abstract

A graph is called integral if all the eigenvalues of its adjacency matrix are integers. In this paper, we show a cograph that has a balanced cotree $T_G(a_1, \ldots, a_{r-1}, 0|0, \ldots, 0, a_r)$ is integral computing its spectrum. As an application, these integral cographs can be used to estimate the eigenvalues of any cograph.

keywords: cograph, adjacency matrix, integral graphs, interlacing theorem. AMS subject classification: 15A18, 05C50, 05C85.

1 Introduction

The spectrum of a graph G having n vertices is the (multi)set of the eigenvalues of its adjacency matrix. We traditionally order them so that

$$\lambda_1 \geq \lambda_2 \geq \cdots \geq \lambda_n.$$

A graph is called integral if all the eigenvalues are integers. The notion of integral graphs dates back to Harary and Schwenk [10]. Since then, several explicit constructions of integral graphs of special types appears in the literature, see for example [2, 6, 7, 15]. In [3], the authors present, using computational experiments, that out of 164, 059, 830, 476 connected graphs on 12 vertices, there exist exactly 325 integral graphs. It shows finding integral graphs is a very difficult task. And, an interesting fact is that, integral graphs have applications in quantum networks allowing perfect state transfer [18].

In this paper we deal with cographs, an important class of graphs for its many applications. There are many ways to characterize cographs. For example, a cograph is a graph which contains no path of length four as an induced subgraph [8], that is why they are often simply called P_4 free graph. Any cograph has a canonical tree representation, called the cotree [4].

There is a considerable body of knowledge on the spectral properties of graphs [5]. As far as cographs, spectral properties were studied by [4]. They determined the multiplicity of the eigenvalues -1 and 0. Royle in [17] proved that the rank of the adjacency matrix of any cograph is equal to the number of distinct non-zero rows of that. Spectral properties of threshold graphs (a subclass of cographs) were studied in [12–14]. In [16] was proved that no cograph has eingenvalues in the interval (-1, 0), a surprising result.

Although there is a lot of constructions of integral graphs, the literature does not seem to provide many results about integral cographs. In this paper, we attempt to fill this gap, presenting families of integral cographs.

 $^{^{1}\}mathrm{Corresponding}$ author

The main tool used here is an algorithm called Diagonalize, presented in [11]. The algorithm finds, in O(n) time, the number of eigenvalues that are greater than x, less than x and equal to x, operating directly on the cotree of the cograph.

Here is an outline of this paper. In section 2, Algorithm Diagonalize and some of its properties are explained. In section 3, some characteristics of balanced cotrees are presented. In section 4, we compute eigenvalues of the cograph that has balanced cotree using recurrence relations. In section 5, we give the multiplicity of the eigenvalues computed in section 4. In section 6, examples of integral cographs are presented. In section 7, we finalize this paper presenting how to estimate the eigenvalues of any cograph by Interlacing Theorem using the integral cographs with balanced cotree $T_G(a_1, \ldots, a_{r-1}, 0|0, \ldots, 0, a_r)$.

2 Preliminaries

Let G = (V, E) be an undirected graph with vertex set V and edge set E, without loops or multiple edges. For $v \in V$, N(v) denotes the open neighborhood of v, that is, $\{w|\{v,w\} \in E\}$. The closed neighborhood $N[v] = N(v) \cup \{v\}$. If |V| = n, the adjacency matrix $A = (a_{ij})$, is the $n \times n$ matrix of zeros and ones such that $a_{ij} = 1$ if there is an edge between v_i and v_j , and 0 otherwise. A value λ is an *eigenvalue* of G if det $(A - \lambda I_n) = 0$, and since A is a matrix real and symmetric, its eigenvalues are real numbers.

A cograph has been rediscovered independently by several authors since the 1960's. Corneil, Lerchs and Burlingham [8] define cographs recursively by the following rules:

- (i) a graph on a single vertex is a cograph,
- (ii) a finite union and join of cographs are a cograph.

A cotree T_G of a cograph G is a rooted tree in which any interior vertex w is either of \cup type (corresponds to union) or \otimes type (corresponds to join). The terminal vertices (leaves) are typeless and represent the vertices of the cograph G. We say that *depth* of the cotree is the number of edges of the longest path from the root to a leaf. To build a cotree for a connected cograph, we simply place a \otimes at the tree's root, placing \cup on interior vertices with odd depth, and placing \otimes on interior vertices with even depth. All interior vertices have at least two children. The Figure 1 shows a cograph and its cotree.



Figure 1: A cograph $G = ((v_1 \otimes v_2) \cup (v_3 \otimes v_4)) \otimes ((v_5 \otimes v_6) \cup v_7))$ and its corree T_G .

Two vertices u and v are duplicate if N(u) = N(v) and coduplicate if N[u] = N[v]. An important tool presented in [11] was an algorithm for constructing a *diagonal* matrix congruent to A + xI, where A is the adjacency matrix of a cograph, and x is an arbitrary scalar, using O(n) time and space.

The algorithm's input is the cotree T_G and x. Each leaf v_i , $i = 1, \ldots, n$ have a value d_i that represents the diagonal element of A + xI. It initializes all entries d_i with x. At each iteration, a pair $\{v_k, v_l\}$ of duplicate or coduplicate vertices with maximum depth is selected. Then they are processed, that is, assignments are given to d_k and d_l , such that either one or both rows (columns) are diagonalized. When a k row (column) corresponding to vertex v_k has been diagonalized then v_k is removed from the T_G , it means that d_k has a permanent final value. Then the algorithm moves to the cotree $T_G - v_k$. The algorithm is shown in Figure 2.

```
INPUT: cotree T_G, scalar x
OUTPUT: diagonal matrix D = [d_1, d_2, \dots, d_n] congruent to A(G) + xI
  Algorithm Diagonalize (T_G, x)
      initialize d_i := x, for 1 \le i \le n
      while T_G has \geq 2 leaves
            select a pair (v_k, v_l) (co)duplicate of maximum depth with parent w
            \alpha \leftarrow d_k \ \beta \leftarrow d_l
           if w = \otimes
                       lpha + eta \neq 2 //subcase 1a

d_l \leftarrow rac{lpha eta - 1}{lpha + eta - 2}; d_k \leftarrow lpha + eta - 2; T_G = T_G - v_k

e if eta = 1 //subcase 1b
                  if \alpha + \beta \neq 2
                  else if \beta = 1
                        d_l \leftarrow 1 d_k \leftarrow 0; T_G = T_G - v_k
                        e //subcase 1c
d_l \leftarrow 1 \qquad d_k \leftarrow -(1-\beta)^2; \quad T_G = T_G - v_k; \quad T_G = T_G - v_l
                  else
            else if w = \cup
                                                                       //subcase 2a
                  if \alpha + \beta \neq 0
                       \begin{array}{ll} \alpha + \beta \neq 0 \\ d_l \leftarrow rac{lpha eta}{lpha + eta}; & d_k \leftarrow lpha + eta; & T_G = T_G - v_k \\ \mathbf{e} \mbox{ if } eta = 0 & // \mbox{subcase 2b} \end{array}
                  else if \beta = 0
                       \begin{array}{ccc} \mathbf{d}_{l} \leftarrow \mathbf{0}; & \mathbf{d}_{k} \leftarrow \mathbf{0}; & T_{G} = T_{G} - v_{k} \end{array}
                  else
                                                                        //subcase 2c
                       d_l \leftarrow \beta; \quad v_k \leftarrow -\beta; \quad T_G = T_G - v_k; \quad T_G = T_G - v_l
      end loop
```

Figure 2: Algorithm Diagonalize.

The next three results from [11] will be used throughout the paper.

Theorem 1 Let $D = [d_1, d_2, ..., d_n]$ be the diagonal returned by the Algorithm Diagonalize $(T_G, -x)$, and assume D has k_+ positive values, k_0 zeros and k_- negative values.

- **i** The number of eigenvalues of G that are greater than x is exactly k_+ .
- **ii** The number of eigenvalues of G that are less than x is exactly k_{-} .
- iii The multiplicity of x is k_0 .

The following two lemmas show if a node \otimes or \cup , in the cotree, have leaves with the same value. Then, the assignments can be controlled directly.

Lemma 1 If v_1, \ldots, v_m have parent $w = \otimes$, each with diagonal value $y \neq 1$, then the algorithm performs m - 1 iterations of subcase 1a assigning, during iteration j:

$$d_k \leftarrow \frac{j+1}{j}(y-1) \tag{1}$$

$$d_l \leftarrow \frac{y+j}{j+1} \tag{2}$$

Lemma 2 If v_1, \ldots, v_m have parent $w = \bigcup$, each with diagonal value $y \neq 0$, then the algorithm performs m-1 iterations of subcase 2a assigning, during iteration j:

$$d_k \leftarrow \frac{(j+1)}{j}y \tag{3}$$

$$d_l \leftarrow \frac{y}{j+1} \tag{4}$$

3 Balanced Cotree $T_G(a_1, ..., a_{r-1}, 0 | 0, ..., 0, a_r)$.

The balanced cotree $T_G(a_1, \ldots, a_{r-1}, 0|0, \ldots, 0, a_r)$ of depth r has a node \otimes at the root, this node has exactly a_1 immediate \cup interior vertices. Each \cup at level 1 has exactly a_2 immediate \otimes interior vertices, and so on. Notice that, this cotree only has leaves at the last level. It means that, the nodes at level r-1 have a_r immediate leaves. So, at level i, the cotree has $a_1a_2\cdots a_i$ nodes \otimes if i is even and \cup if i is odd, for $1 \leq i \leq r-1$. And, at the last level r, it has $a_1a_2\cdots a_r$ leaves.

For more details on balanced cotrees see [1]. In Figure 3, the balanced cotree $T_G(3, 2, 0|0, 0, 2)$ with depth r = 3 is shown. The complete graph K_n is a cograph with balanced cotree $T_G(0|n)$.

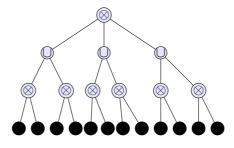


Figure 3: $T_G(3, 2, 0|0, 0, 2)$.

The multiplicity of the eigenvalue λ of the graph G is denoted by $m(\lambda, G)$. The next theorem is known and can be found in [1].

Theorem 2 Let G be a cograph with balanced cotree $T_G(a_1, \ldots, a_{r-1}, 0 | 0, \ldots, 0, a_r)$ of order $n = a_1 a_2 \ldots a_{r-1} a_r$.

(i) If r is odd then G has the eigenvalue -1 with

$$m(-1,G) = a_1 a_2 \dots a_{r-1}(a_r - 1) \tag{5}$$

(ii) If r is even then G has the eigenvalue 0 with

$$m(0,G) = a_1 a_2 \dots a_{r-1}(a_r - 1) \tag{6}$$

For example, let T_G be the balanced cotree in Figure 3. Then, $m(-1, G) = a_1 a_2 (a_3 - 1) = (3)(2)(2-1) = 6$ and m(0, G) = 0 by Theorem 2.

From now on, we will be dealing with cographs G that have balanced cotrees of type $T_G(a_1, \ldots, a_{r-1}, 0|0, \ldots, 0, a_r)$, with $a_i \ge 2$ for $1 \le i \le r$. The cotree $T_G(a_1, \ldots, a_{r-1}, 0|0, \ldots, 0, a_r)$ will be denoted with subindex to represent the depth r. That is,

 $T_G(a_1,\ldots,a_{r-1},0|0,\ldots,0,a_r) = T_{G_r}(a_1,\ldots,a_{r-1},0|0,\ldots,0,a_r),$

or T_{G_r} for short. In Figure 4, the balanced cotree $T_{G_4}(2, 2, 2, 0 | 0, 0, 0, 3)$ of the cograph G of order $n = 2 \cdot 2 \cdot 2 \cdot 3 = 24$ is shown.

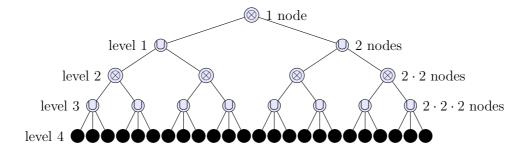


Figure 4: $T_{G_4}(2, 2, 2, 0|0, 0, 0, 3)$ with $2 \cdot 2 \cdot 2 \cdot 3$ leaves.

The next example is very important because it explains the notation used in the article.

Example 1 We apply Algorithm Diagonalize to the cotree in Figure 4 with x = -3. That is, the input is $(T_{G_4}(2,2,2,0|0,0,0,3),-3)$. The algorithm works from the bottom up and initially each leave at level 4 receives $x_4 = -3$, as shown in Figure 5.

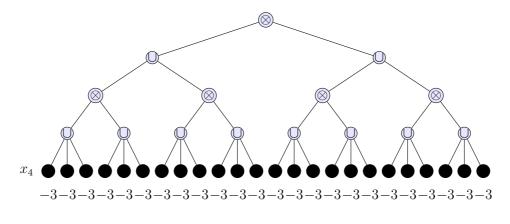


Figure 5: $T_{G_4}(2, 2, 2, 0|0, 0, 0, 3)$.

Notice that, we can directly apply Lemma 2 at each node \cup at level 3 because its leaves have the same assignment $x_4 = -3$. And, after m - 1 = 3 - 1 = 2 iterations in each node we obtain the cotree in Figure 6.

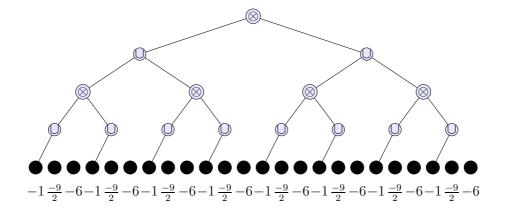


Figure 6: Iterations at level 4.

Now, 16 leaves are removed and have permanent values. The remaining 8 leaves are relocated to level 3 with value $x_3 = -1$. Then, we move up to the cotree $T_{G_3}(2,2,0|0,0,2)$ as shown in Figure 7.

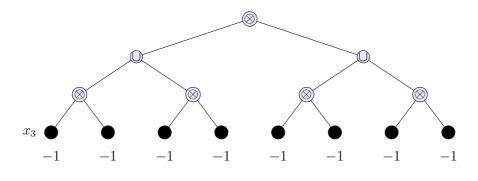


Figure 7: $T_{G_3}(2, 2, 0|0, 0, 2)$.

Next, we can also directly apply Lemma 1 at each node \otimes at level 2 because its leaves have the same assignment $x_3 = -1$. And, after m - 1 = 2 - 1 = 1 iteration in each node we obtain the cotree in Figure 8.

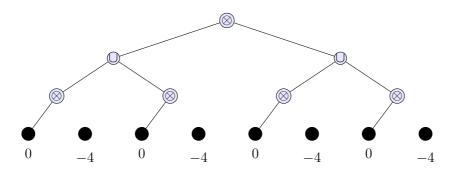


Figure 8: Iterations at level 3.

Now, 4 leaves are removed and have permanent values. The remaining 4 leaves are relocated to level 2 with value $x_2 = 0$. Then, we move up to the cotree $T_{G_2}(2,0|0,2)$ as shown in Figure 9.

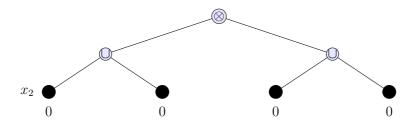


Figure 9: $T_{G_2}(2,0|0,2)$.

Hence, we apply subcase 2b in each pair of leaves at each node \cup at level 1. And, after 1 iteration in each node we obtain the cotree in Figure 10

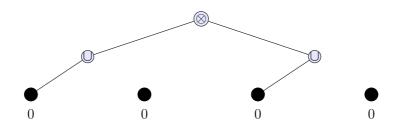


Figure 10: Iterations at level 2.

Now, 2 leaves are removed and have permanent values. The remaining 2 leaves are relocated to level 1 with value $x_1 = 0$. Then, we move up to the cotree $T_{G_1}(0|2)$ as shown in Figure 11.

Finally, we apply Lemma 1 at the root \otimes . And, after 1 iteration we obtain the cotree in Figure 12.

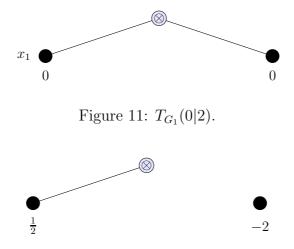


Figure 12: Iterations at level 1.

Therefore, by Theorem 1, 3 is an eigenvalue of the cograph with multiplicity 2. 21 eigenvalues are less than 3 and 1 eigenvalue is greater than 3. And, using Theorem 2 we know 0 is an eigenvalue of multiplicity 16.

Remark 1 In our notation, we apply Algorithm Diagonalize to a balanced cotree T_{G_r} $(a_1, \ldots, a_{r-1}, 0|0, \ldots, 0, a_r)$ with value x_r in the leaves. Then, we proceed with the iterations at level r. Once the level is done. We have removed $a_1a_2 \cdots a_{r-1}(a_r - 1)$ leaves and the remaining leaves are relocated to level r - 1 with value x_{r-1} . And, we move up to the cotree $T_{G_{r-1}}$ $(a_1, \ldots, a_{r-2}, 0|0, \ldots, 0, a_{r-1})$ and so on.

In the next section, we use an inverse procedure to construct integral cographs. It means that, we start at some level *i* with the cotree T_{G_i} $(a_1, \ldots, a_{i-1}, 0|0, \ldots, 0, a_i)$ and we proceed from top to bottom until we compute the input *x* in the cotree T_{G_r} $(a_1, \ldots, a_{r-1}, 0|0, \ldots, 0, a_r)$. Then, we will have the eigenvalue -x.

4 **Recurrence Relation**

In this section, we start at some level *i* in Algorithm Diagonalize with the cotree T_{G_i} and the value x_i in the leaves. Then, we proceed to the previous steps, it means that, we go from the cotree $T_{G_i}(a_1, \ldots, a_{i-1}, 0 | 0, \ldots, 0, a_i)$ to $T_{G_{i+1}}(a_1, \ldots, a_i, 0 | 0, \ldots, 0, a_{i+1})$. From $T_{G_{i+1}}(a_1, \ldots, a_i, 0 | 0, \ldots, 0, a_{i+1})$ to $T_{G_{i+2}}(a_1, \ldots, a_{i+2}, 0 | 0, \ldots, 0, a_{i+1})$ and so on. Until we compute the inputs *x* and $T_{G_r}(a_1, \ldots, a_{r-1}, 0 | 0, \ldots, 0, a_r)$. We show this process gives a recurrence relation, whose solution leads to an integer eigenvalue of the cograph *G*.

Lemma 3 Let G be a cograph with balanced cotree $T_{G_r}(a_1, \ldots, a_{r-1}, 0| 0, \ldots, 0, a_r)$ of order $n = a_1 a_2 \ldots a_{r-1} a_r$. The Algorithm Diagonalize with input (T_{G_r}, x) produces leaves x_i in the cotree $T_{G_i}(a_1, \ldots, a_{i-1}, 0|0, \ldots, 0, a_i)$ with value zero at level i if i is even, and with value 1 if i is odd, for $1 \leq i \leq r-1$ if and only if the balanced cotree $T_{G_{i+1}}(a_1, \ldots, a_i, 0|0, \ldots, 0, a_{i+1})$, in the previous step, has initialized with value

$$x_{i+1} = \begin{cases} 1 - a_{i+1} & \text{if } i \text{ is even} \\ a_{i+1} & \text{if } i \text{ is odd} \end{cases}$$

for $1 \leq i \leq r-1$. And, at the iterations at level i+1, the removed leaves have non-null permanent values.

Proof: Given $1 \le i \le r-1$. First, we consider *i* even and the cotree $T_{G_i}(a_1, \ldots, a_{i-1}, 0|0, \ldots, 0, a_i)$ with each leave having value $x_i = 0$ as in Figure 13.

Now, we consider we are in the previous level with the cotree $T_{G_{i+1}}(a_1, \ldots, a_i, 0|0, \ldots, 0, a_{i+1})$ having leaves with value x_{i+1} .

If $x_{i+1} = 1$, then at each node \otimes at level *i* we can apply **subcase 1b** at its leaves $m - 1 = a_{i+1} - 1$ times. At the last iteration, at each node, the remaining leave has the value

 $x_i = d_l \leftarrow 1.$

Contradiction, because $x_i = 0$. Therefore, $x_{i+1} \neq 1$.

Since the leaves have value $x_{i+1} \neq 1$, then we can apply Lemma 1. Hence, we perform $m-1 = a_{i+1} - 1$ iterations at each node \otimes at level *i*. At the last iteration, at each node, the remaining leave receives the following assignment

$$x_i = d_l \leftarrow \frac{x_{i+1} + a_{i+1} - 1}{a_{i+1} - 1 + 1} = \frac{x_{i+1} + a_{i+1} - 1}{a_{i+1}}$$

But, $x_i = 0$ if and only if $x_{i+1} + a_{i+1} - 1 = 0$. It implies $x_{i+1} = 1 - a_{i+1}$. And, the removed leaves at each node \otimes at level *i* receive

$$d_k \leftarrow \frac{j+1}{j}(x_{i+1}-1) \neq 0,$$

for $1 \le j \le a_{i+1} - 1$.

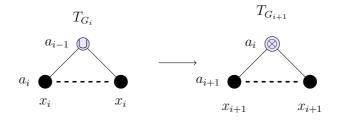


Figure 13: i even.

Now, *i* is odd and the cotree $T_{G_i}(a_1, \ldots, a_{i-1}, 0 | 0, \ldots, 0, a_i)$ has leaves with value $x_i = 1$ as in Figure 14.

If $x_{i+1} = 0$, then at each node \cup at level *i* we can apply **subcase 2b** at its leaves $m - 1 = a_{i+1} - 1$ times. At the last iteration, at each node, the remaining leave has value

$$x_i = d_l \leftarrow 0.$$

Contradiction, because $x_i = 1$. Therefore, $x_{i+1} \neq 0$.

Since $x_{i+1} \neq 0$, then we can apply Lemma 2 at each node \cup . We perform $m-1 = a_{i+1} - 1$ iterations at each node and at the last iteration, in each node, the remaining leave receives

$$x_i = d_l \leftarrow \frac{x_{i+1}}{a_{i+1} - 1 + 1}$$

It implies $x_{i+1} = a_{i+1} \cdot x_i = a_{i+1}$. And, the removed leaves at each node \cup have permanent values

$$d_k \leftarrow \frac{j+1}{j}(x_{i+1}) \neq 0$$

for $1 \le j \le a_{i+1} - 1$.

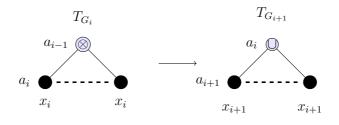


Figure 14: i odd.

Given $1 \leq i \leq r-1$. If *i* is even and the cotree $T_{G_{i+1}}(a_1, \ldots, a_i, 0|0, \ldots, 0, a_{i+1})$ has leaves with value $x_{i+1} = 1 - a_{i+1}$. As $a_{i+1} \geq 2$, we have $x_{i+1} \neq 1$. Then, we can use Lemma 1 at each node \otimes , at level *i*, $(a_{i+1}-1)$ times. After the last iteration at each node the remaining leave receives

$$x_i = d_l \leftarrow \frac{x_{i+1} + a_{i+1} - 1}{a_{i+1} - 1 + 1} = \frac{1 - a_{i+1} + a_{i+1} - 1}{a_{i+1}} = 0.$$

And, the removed leaves at each node receive

$$d_k \leftarrow \frac{j+1}{j}(x_{i+1}-1) = \frac{j+1}{j}(1-a_{i+1}-1) = \frac{j+1}{j}(-a_{i+1}) \neq 0,$$

for $1 \le j \le a_{i+1} - 1$.

And, if *i* is odd. Then $x_{i+1} = a_{i+1} \ge 2$ and we can use Lemma 2 at each node \cup at level *i*, $(a_{i+1} - 1)$ times. After the last iteration, each remaining leave at level i + 1 receives

$$x_i = d_l \leftarrow \frac{a_{i+1}}{a_{i+1} - 1 + 1} = 1.$$

And, the removed leaves at each node receive

$$d_k \leftarrow \frac{j+1}{j}(x_{i+1}) = \frac{j+1}{j}(a_{i+1}) \neq 0,$$

for $1 \le j \le a_{i+1} - 1$.

The next Lemma guarantees we can use Lemmas 1 and 2 recursively, in the opposite way.

Lemma 4 Let G be a cograph with balanced cotree T_{G_r} $(a_1, \ldots, a_{r-1}, 0 | 0, \ldots, 0, a_r)$ of order $n = a_1 a_2 \ldots a_{r-1} a_r$. If the Algorithm Diagonalize with input (T_{G_r}, x) produces leaves x_i at level i with value zero if i is even, or with value 1 if i is odd, for $1 \le i \le r-1$. Then, in the previous steps, the algorithm has produced leaves in the cotree $T_{G_{i+j}}$ with value x_{i+j} for $j \ge 1$ such that

$$x_{i+j} \begin{cases} \neq 0, \\ \neq 1, \\ \in \mathbb{Z}. \end{cases}$$

And, at each level, the removed leaves have non-null permanent.

Proof: We prove by induction on j. We start with j = 1. If i is even then $x_i = 0$ and by Lemma 3 we have $x_{i+1} = 1 - a_{i+1}$. As $a_{i+1} \ge 2$ then $x_{i+1} \le -1$. And $x_{i+1} = 1 - a_{i+1} \in \mathbb{Z}$ because $a_{i+1} \in \mathbb{Z}$.

In this case, the removed leaves receive

$$d_k \leftarrow \frac{j+1}{j}(1-a_{i+1}-1) = \frac{j+1}{j}(-a_{i+1}) \neq 0$$

for $1 \le j \le a_{i+1} - 1$.

If i is odd then $x_i = 1$ and by Lemma 3 we have $x_{i+1} = a_{i+1}$. As $a_{i+1} \in \mathbb{Z}$ and $a_{i+1} \ge 2$. In this case, the removed leaves receive

$$d_k \leftarrow \frac{j+1}{j}(x_{i+1}) = \frac{j+1}{j}(a_{i+1}) \neq 0,$$

for $1 \le j \le a_{i+1} - 1$.

Now, suppose $x_{i+j} \neq 0, \neq 1$ and it is an integer number. First, we consider i + j even as shown in Figure 15.

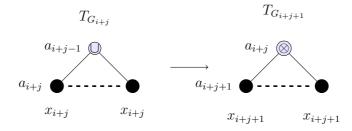


Figure 15: i even.

If $x_{i+j+1} = 0$ then we can use Lemma 1. And, at the last iteration $j = a_{i+j+1} - 1$, we have

$$x_{i+j} = d_l \leftarrow \frac{x_{i+j+1} + a_{i+j+1} - 1}{a_{i+j+1} - 1 + 1} = \frac{a_{i+j+1} - 1}{a_{i+j+1}} \notin \mathbb{Z}$$

As it is a contradiction we have $x_{i+j+1} \neq 0$.

If $x_{i+j+1} = 1$ then we apply **subcase 1b** $a_{i+j+1} - 1$ times. And, at the last iteration, we have

 $x_{i+j} = d_l \leftarrow 1.$

And, as it contradicts the hypothesis, $x_{i+j+1} \neq 1$.

We already know that $x_{i+j+1} \neq 1$. Then, we can use Lemma 1 to compute x_{i+j} . Notice that, at the last iteration at the node we have $j = a_{i+j+1} - 1$ and it implies

$$x_{i+j} = d_l \leftarrow \frac{x_{i+j+1} + a_{i+j+1} - 1}{a_{i+j+1} - 1 + 1},$$

hence $x_{i+j+1} = a_{i+j+1} \cdot x_{i+j} - a_{i+j+1} + 1 \in \mathbb{Z}$.

And, the removed leaves receive

$$d_k \leftarrow \frac{j+1}{j}(x_{i+j+1}-1) = \frac{j+1}{j}(a_{i+j+1})(x_{i+j}-1) \neq 0,$$

for $1 \le j \le a_{i+j+1} - 1$.

Now, we consider i + j odd as shown in Figure 16.

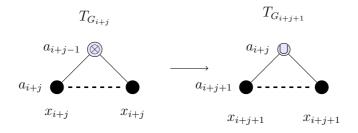


Figure 16: i odd.

If $x_{i+j+1} = 0$ then we can use **subcase 2b** $(a_{i+j+1} - 1)$ times at the node \cup . And, at the last iteration, we have

$$x_{i+j} = d_l \leftarrow 0.$$

As it is a contradiction, we have $x_{i+j+1} \neq 0$.

Now, if $x_{i+j+1} = 1$ then we can use Lemma 2. And, at the last iteration $j = a_{i+j+1} - 1$, we obtain

$$x_{i+j} = d_l \leftarrow \frac{x_{i+j+1}}{a_{i+j+1} - 1 + 1} = \frac{1}{a_{i+j+1}} \notin \mathbb{Z}.$$

Therefore, $x_{i+j+1} \neq 1$.

Now, we already know that $x_{i+j+1} \neq 0$. Then, we can use Lemma 2. And, at the last iteration $j = a_{i+j+1} - 1$, we have

$$x_{i+j} = d_l \leftarrow \frac{x_{i+j+1}}{a_{i+j+1} - 1 + 1}$$

It implies that $x_{i+j+1} = a_{i+j+1} \cdot x_{i+j} \in \mathbb{Z}$ because $x_{i+j}, a_{i+j+1} \in \mathbb{Z}$.

In this case, the removed leaves receive

$$d_k \leftarrow \frac{j+1}{j}(x_{i+j+1}) = \frac{j+1}{j}(a_{i+j+1} \cdot x_{i+j}) \neq 0,$$

for $1 \le j \le a_{i+j+1} - 1$.

Suppose we have the cotree $T_{G_i}(a_1, \ldots, a_{i-1}, 0|0, \ldots, 0, a_i)$ for some $i \in \{1, \ldots, r-1\}$ and its leaves have value $x_i = 1$, if i is odd, and $x_i = 0$ if i is even. Then, Lemma 4 guarantees we can recursively use Lemmas 1 and 2 to retrieve the value of the input xin Algorithm Diagonalize. It means that, we can compute eigenvalues of the cograph Gthat has cotree $T_{G_r}(a_1, \ldots, a_{r-1}, 0|0, \ldots, 0, a_r)$ using the following recurrence relation.

$$\begin{cases} x_i = 1 & \text{if } i \text{ is odd,} \\ x_i = 0 & \text{if } i \text{ is even,} \\ x_{i+j+1} = a_{i+j+1} \cdot x_{i+j} & \text{if } i+j \text{ is odd,} \\ x_{i+j+1} = a_{i+j+1} \cdot x_{i+j} - a_{i+j+1} + 1 & \text{if } i+j \text{ is even.} \end{cases}$$

Now, we solve the recurrence relation above. For this, we define the following parameter.

Definition 1 Let $a = (a_1, a_2, ..., a_n)$ be a fixed sequence of positive integers. We define the following parameter

$$\gamma_{n,l} = \begin{cases} a_n a_{n-1} a_{n-2} \dots a_l & if \quad 1 \le l \le n-1 \\ a_n & if \quad l = n. \end{cases}$$

In the next two theorems we start with the cotree $T_{G_i}(a_1, \ldots, a_{i-1}, 0 | 0, \ldots, 0, a_i)$ and we proceed from top to button.

Theorem 3 The recurrence relation for *i* even is

$$\begin{cases} x_i = 0 & \text{if } i \text{ is even,} \\ x_{i+j} = a_{i+j} \cdot x_{i+j-1} & \text{if } i+j-1 \text{ is odd,} \\ x_{i+j} = a_{i+j} \cdot x_{i+j-1} - a_{i+j} + 1 & \text{if } i+j-1 \text{ is even.} \end{cases}$$

The solution is

$$\begin{cases} x_{i+j} = \sum_{k=1}^{j} \gamma_{i+j,i+k} (-1)^k + 1 & \text{if } i+j \text{ is odd,} \\ x_{i+j} = \sum_{k=1}^{j} \gamma_{i+j,i+k} (-1)^k & \text{if } i+j \text{ is even.} \end{cases}$$

Proof: We prove by induction on $j \ge 1$. For the basis of induction we consider j = 1. Using the recurrence relation for i even we obtain

$$x_{i+1} = a_{i+1} \cdot x_i - a_{i+1} + 1 = -a_{i+1} + 1.$$

And, i + j = i + 1 is odd. Then, using the recurrence formula we can compare with

$$x_{i+1} = \sum_{k=1}^{1} \gamma_{i+1,i+k} (-1)^k + 1 = \gamma_{i+1,i+1} (-1)^1 + 1 = -a_{i+1} + 1.$$

The basis is done.

Now we have two cases: i + j is even or odd.

We start with i + j even. In this case i + j - 1 is odd and by the recurrence relation we have

$$x_{i+j} = a_{i+j} \cdot x_{i+j-1} = a_{i+j} \left(\sum_{k=1}^{j-1} \gamma_{i+j-1,i+k} (-1)^k + 1 \right)$$
$$= \sum_{k=1}^{j-1} \gamma_{i+j,i+k} (-1)^k + a_{i+j} = \sum_{k=1}^{j-1} \gamma_{i+j,i+k} (-1)^k + \gamma_{i+j,i+j} (-1)^j,$$

and $(-1)^j = 1$ because j is even. It implies that

$$x_{i+j} = \sum_{k=1}^{j} \gamma_{i+j,i+k} (-1)^k.$$

Now, we consider i + j odd. In this case i + j - 1 is even and by the recurrence relation we have

$$x_{i+j} = a_{i+j} \cdot x_{i+j-1} - a_{i+j} + 1 = a_{i+j} (\sum_{k=1}^{j-1} \gamma_{i+j-1,i+k} (-1)^k) - a_{i+j} + 1$$
$$= \sum_{k=1}^{j-1} \gamma_{i+j,i+k} (-1)^k - a_{i+j} + 1,$$

and $-a_{i+j} = -\gamma_{i+j,i+j} = \sum_{k=j}^{j} \gamma_{i+j,i+k} (-1)^j$. As $(-1)^j = -1$ because j is odd, we have

$$x_{i+j} = \sum_{k=1}^{j} \gamma_{i+j,i+k} (-1)^k + 1.$$

Theorem 4 The recurrence relation for *i* odd is

$$\begin{cases} x_i = 0 & \text{if } i \text{ is even,} \\ x_{i+j} = a_{i+j} \cdot x_{i+j-1} & \text{if } i+j-1 \text{ is odd,} \\ x_{i+j} = a_{i+j} \cdot x_{i+j-1} - a_{i+j} + 1 & \text{if } i+j-1 \text{ is even.} \end{cases}$$

The solution is

$$\begin{cases} x_{i+j} = \sum_{k=1}^{j} \gamma_{i+j,i+k} (-1)^{k+1} + 1 & \text{if } i+j \text{ is odd,} \\ x_{i+j} = \sum_{k=1}^{j} \gamma_{i+j,i+k} (-1)^{k+1} & \text{if } i+j \text{ is even.} \end{cases}$$

Proof: We prove by induction on $j \ge 1$. For the basis of induction we consider j = 1. Using the recurrence relation for i odd we obtain

$$x_{i+1} = a_{i+1} \cdot x_i = a_{i+1}.$$

And, i + j = i + 1 is even. Then using the recurrence formula we can compare with

$$x_{i+1} = \sum_{k=1}^{1} \gamma_{i+1,i+k} (-1)^{k+1} = \gamma_{i+1,i+1} (-1)^2 = a_{i+1}.$$

The basis is done.

Now we have two cases: i + j is even or odd.

We start with i + j even. In this case i + j - 1 is odd and by the recurrence relation we have

$$x_{i+j} = a_{i+j} \cdot x_{i+j-1} = a_{i+j} (\sum_{k=1}^{j-1} \gamma_{i+j-1,i+k} (-1)^{k+1} + 1)$$
$$= \sum_{k=1}^{j-1} \gamma_{i+j,i+k} (-1)^{k+1} + a_{i+j}.$$

And $(-1)^{j+1} = 1$ because j is odd. Then $a_{i+j} = (-1)^{j+1} \gamma_{i+j,i+j}$. It implies that

$$x_{i+j} = \sum_{k=1}^{j} \gamma_{i+j,i+k} (-1)^{k+1}.$$

Now, we consider i + j odd. In this case i + j - 1 is even and by the recurrence relation we have

$$x_{i+j} = a_{i+j} \cdot x_{i+j-1} - a_{i+j} + 1 = a_{i+j} \left(\sum_{k=1}^{j-1} \gamma_{i+j-1,i+k} (-1)^{k+1} \right) - a_{i+j} + 1$$
$$= \sum_{k=1}^{j-1} \gamma_{i+j,i+k} (-1)^{k+1} + (-1)^{j+1} \gamma_{i+j,i+j} + 1,$$

because j is even. Then,

$$x_{i+j} = \sum_{k=1}^{j} \gamma_{i+j,i+k} (-1)^{k+1} + 1.$$

Using Theorems 3 and 4 we can retrieve the eigenvalues of T_{G_r} $(a_1, \ldots, a_{r-1}, 0|$ $0, \ldots, 0, a_r)$ that generate $x_i = 1$, if *i* is odd, and $x_i = 0$, if *i* is even, in the cotree $T_{G_i}(a_1, \ldots, a_{i-1}, 0|0, \ldots, 0, a_i)$.

From now on, we denote the input x_r of the Algorithm Diagonalize to the cotree $T_{G_r}(a_1, \ldots, a_{r-1}, 0|0, \ldots, 0, a_r)$ that we retrieve from level i by x_r^i . The next two corollaries follow directly from Theorems 3 and 4 when i + j = r.

Corollary 1 If r is odd. Then

$$\begin{cases} x_r^i = \sum_{k=1}^{r-i} \gamma_{r,i+k} (-1)^k + 1 & \text{if } i \text{ is even,} \\ x_r^i = \sum_{k=1}^{r-i} \gamma_{r,i+k} (-1)^{k+1} + 1 & \text{if } i \text{ is odd.} \end{cases}$$

Corollary 2 If r is even. Then

$$\begin{cases} x_r^i = \sum_{k=1}^{r-i} \gamma_{r,i+k} (-1)^k & \text{if } i \text{ is even,} \\ x_r^i = \sum_{k=1}^{r-i} \gamma_{r,i+k} (-1)^{k+1} & \text{if } i \text{ is odd.} \end{cases}$$

Therefore, let G be a cograph with cotree $T_{G_r}(a_1, \ldots, a_{r-1}, 0 | 0, \ldots, 0, a_r)$. Then, by Corollaries 1 and 2, we have that $-x_r^i$ is an eigenvalue of G for $1 \le i \le r-1$.

5 Multiplicity

In this section, we compute the multiplicities of the eigenvalues $-x_r^i$ from Section 4 and we show how to retrieve the remaining eigenvalues of the cograph G that has cotree $T_{G_r}(a_1, \ldots, a_{r-1}, 0|0, \ldots, 0, a_r)$.

Suppose we have the cotree $T_{G_i}(a_1, \ldots, a_{i-1}, 0 | 0, \ldots, 0, a_i)$. If *i* is even, every leave has value $x_i = 0$, then we can apply **subcase 2b** of Algorithm Diagonalize $a_1 a_2 \cdots a_{i-1}(a_i-1)$

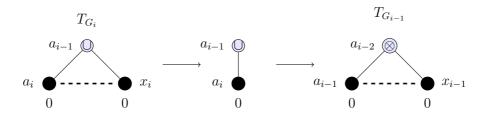


Figure 17: i even.

times. It creates $a_1a_2 \cdots a_{i-1}(a_i - 1)$ permanent zeros in the removed leaves. And, the remaining leaves maintain the value zero as shown in Figure 17. Therefore,

$$m(-x_r^i, G) \ge a_1 a_2 \cdots a_{i-1} (a_i - 1).$$

If *i* is odd, every leave has value $x_i = 1$, then we can apply **subcase 1b** of Algorithm Diagonalize $a_1a_2 \cdots a_{i-1}(a_i - 1)$ times. It creates $a_1a_2 \cdots a_{i-1}(a_i - 1)$ permanent zeros in the removed leaves. And, the remaining leaves maintain the value 1 as shown in Figure 18. Therefore,

 $m(-x_r^i, G) \ge a_1 a_2 \cdots a_{i-1} (a_i - 1).$

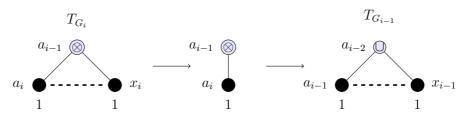


Figure 18: i odd.

Lemma 5 Given $T_G(a_1, \ldots, a_{r-1}, 0|0, \ldots, 0, a_r)$ and its eigenvalue $-x_r^i$. Then after the level *i* the Algorithm Diagonalize with input (T_G, x_r^i) does not create permanent zeros in the leaves.

Proof: Consider the cotree $T_{G_i}(a_1, \ldots, a_{i-1}, 0|0, \ldots, 0, a_i)$. If *i* is even, then $x_i = 0$ and the cotree in the next level is $T_{G_{i-1}}(a_1, \ldots, a_{i-2}, 0|0, \ldots, 0, a_{i-1})$ with each leave $x_{i-1} = 0$ as in Figure 19.

Using Theorem 2, we have $m(0, G_{i-1}) = 0$, where G_{i-1} is the cograph that has balanced cotree $T_{G_{i-1}}(a_1, \ldots, a_{i-2}, 0|0, \ldots, 0, a_{i-1})$. It means that, in the next iterations the permanent values in the leaves are different of zero.

If *i* is odd, then $x_i = 1$ and the cotree in the next level is $T_{G_{i-1}}(a_1, \ldots, a_{i-2}, 0|$ $0, \ldots, 0, a_{i-1})$ with each leave $x_{i-1} = 1$ as in Figure 20. Using Theorem 2, we have that $m(-1, G_{i-1}) = 0$, where G_{i-1} is the cograph that has balanced cotree $T_{G_{i-1}}(a_1, \ldots, a_{i-2}, 0|0, \ldots, 0, a_{i-1})$. It means that, in the next iterations the permanent values in the leaves are different of zero.

Therefore, Algorithm Diagonalize with input (T_{G_r}, x_r^i) does not create permanent zeros from $T_{G_{i-1}}(a_1, \ldots, a_{i-2}, 0|0, \ldots, 0, a_{i-1})$ onwards.

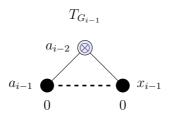


Figure 19: *i* even.

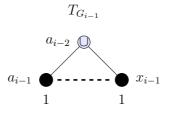


Figure 20: i odd.

Theorem 5 For $1 \le i \le r-1$ we have

$$m(-x_r^i, G) = a_1 \cdots (a_i - 1).$$

Proof: Suppose we are at the cotree T_{G_i} with leaves x_i . According Lemma 4, in the previous steps the removed leaves have non-null permanent values. And, after the iterations at level *i*, Lemma 5 guarantee that no new permanent zeros are created from the cotree $T_{G_{i-1}}$ onwards. Therefore, $m(-x_r^i, G) = a_1 \cdots (a_i - 1)$.

Let G be a cograph with balanced cotree $T_{G_r}(a_1, \ldots, a_{r-1}, 0|0, \ldots, a_r)$ of order $n = a_1a_2 \cdots a_r$. By Lemma 2, we know if r is odd then $m(-1, G) = a_1a_2 \cdots a_{r-1}(a_r - 1)$ and, if r is even then $m(0, G) = a_1a_2 \cdots a_{r-1}(a_r - 1)$. In both cases, odd or even, we have

 $(a_1-1)+a_1(a_2-1)+a_1a_2(a_3-1)+\cdots+a_1\cdots a_{r-2}(a_{r-1}+1)+a_1\cdots a_{r-1}(a_r-1)=n-1$

integral engenvalues of the cograph. Then, the remaining eigenvalue can be computed using the trace of the adjacency matrix.

Corollary 3 The remaining eigenvalue is

$$\lambda = \begin{cases} -\sum_{i=1}^{n} m(x_{r}^{i}) x_{r}^{i} & \text{if } r \text{ is even,} \\ -\sum_{i=1}^{n} m(x_{r}^{i}) x_{r}^{i} - (-1)(a_{r} - 1) & \text{if } r \text{ is odd.} \end{cases}$$

Proof: Just use the fact that Tr(A) = 0.

6 Examples

In this section, we illustrate our results with two examples.

Example 2 Let G be a cograph with balanced cotree $T_G(2, 2, 2, 0|0, 0, 0, 3)$ of order $n = 2 \cdot 2 \cdot 2 \cdot 3 = 24$ and r = 4.

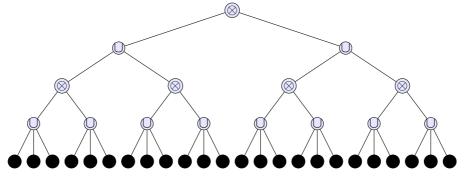


Figure 21: $T_{G_4}(2, 2, 2, 0|0, 0, 0, 3)$.

Using Corollary 2 in the cotree in Figure 21. At each level i for $1 \le i \le 3$, we obtain the following.

Level i = 1:

$$x_4^1 = \sum_{k=1}^3 \gamma_{4,1+k} (-1)^{k+1} = \gamma_{4,2} (-1)^2 + \gamma_{4,3} (-1)^3 + \gamma_{4,4} (-1)^4 = a_4 a_3 a_2 - a_4 a_3 + a_4 = 9.$$

Then the eigenvalue is $\lambda = -x_4^1 = -9$. And its multiplicity is $m(\lambda) = a_1 - 1 = 1$. Level i = 2:

$$x_4^2 = \sum_{k=1}^2 \gamma_{4,2+k} (-1)^k = \gamma_{4,3} (-1)^1 + \gamma_{4,4} (-1)^4 = -a_4 a_3 + a_4 = -3.$$

Then the eigenvalue is $\lambda = -x_4^2 = 3$. And its multiplicity is $m(\lambda) = a_1(a_2 - 1) = 2$. Level i = 3:

$$x_4^3 = \sum_{k=1}^{1} \gamma_{4,3+k} (-1)^{k+1} = \gamma_{4,4} (-1)^2 = a_4 = 3.$$

Then the eigenvalue is $\lambda = -x_4^3 = -3$. And its multiplicity is $m(\lambda) = a_1 a_2(a_3 - 1) = 4$.

Using Theorem 2 we obtain m(0,G) = 16. Then, we still have to compute one eigenvalue. As in Corollary 3, we use the trace of the adjacency matrix as follows.

$$Tr(A) = 0 = 0(16) + (-3)(4) + (3)(2) + (-9)(1) + \lambda$$

and it implies that $\lambda = 15$. Therefore,

$$Spec(G) = \{(-9)^{(1)}, (-3)^{(4)}, (0)^{(16)}, (3)^{(2)}, (15)^{(1)}\}.$$

Example 3 Let G be a cograph with balanced cotree $T_{G_3}(2,2,0|0,0,2)$ of order $n = 2 \cdot 2 \cdot 2 \cdot 2 = 8$ and r = 3.

Using Corollary 1 in the cotree in Figure 22. At each level i for $1 \le i \le 2$, we obtain the following.

Level i = 1:

$$x_3^1 = \sum_{k=1}^2 \gamma_{3,1+k} (-1)^{k+1} + 1 = \gamma_{3,2} (-1)^2 + \gamma_{3,3} (-1)^3 + 1 = a_3 a_2 - a_3 + 1 = 3$$

Then the eigenvalue is $\lambda = -x_3^1 = -3$. And its multiplicity is $m(\lambda) = a_1 - 1 = 1$.

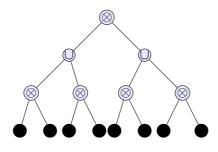


Figure 22: $T_{G_3}(2, 2, 0|0, 0, 2)$.

Level i = 2:

$$x_3^2 = \sum_{k=1}^{1} \gamma_{3,2+k} (-1)^k + 1 = \gamma_{3,3} (-1)^1 + 1 = -a_3 + 1 = -1.$$

Then the eigenvalue is $\lambda = -x_3^2 = 1$. And its multiplicity is $m(\lambda) = a_1(a_2 - 1) = 2$.

Using Theorem 2 we obtain m(-1,G) = 4. Then, we still have to compute one eigenvalue. As in Corollary 3, we use the trace of the adjacency matrix as follows.

$$Tr(A) = 0 = -3 + 1(2) - 1(4) + \lambda$$

and it implies that $\lambda = 5$. Therefore,

$$Spec(G) = \{(-3)^{(1)}, (-1)^{(4)}, (1)^{(2)}, (5)^{(1)}\}.$$

7 Application

In this section, we show how to estimate the eigenvalues of any cograph using a balanced cotree $T_{G_r}(a_1, \ldots, a_{r-1}, 0 | 0, \ldots, 0, a_r)$.

The following known result is an eigenvalue interlacing theorem and can be found in [9].

Theorem 6 Suppose $A \in \mathbb{R}^{n \times n}$ is symmetric. Let $B \in \mathbb{R}^{m \times m}$ with m < n be a principal submatrix (obtained by deleting both *i*-th row and *i*-th column for some values of *i*). Suppose A has eigenvalues $\lambda_1 \geq \ldots \geq \lambda_n$ and B has eigenvalues $\beta_1 \geq \ldots \geq \beta_m$. Then

$$\lambda_k \ge \beta_k \ge \lambda_{k+n-m} \qquad for \quad k = 1, \dots, m.$$

And if m = n - 1,

$$\lambda_1 \ge \beta_1 \ge \lambda_2 \ge \beta_2 \ge \ldots \ge \beta_{n-1} \ge \lambda_n$$

The balanced cotree that we use to estimate the eigenvalues of the cograph G is obtained from the original cotree T_G with depth r by adding superfluous intermediate nodes so that all leaves are in the same level. If a leaf v is not at the level r, say it is at the level s < r, then we replace the edge hanging v by a path of length r - swith v hanging, in such a way that the intermediate nodes alternate between \cup and \otimes . We finalize this process by adding (if necessary) new superfluous intermediate nodes and duplicate or coduplicate vertices until that the cotree T_G becomes into a balanced cotree T_{G_r} associated to T_G .

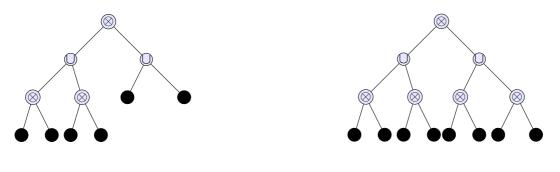


Figure 23: T_G .

Figure 24: $T_{G_3}(2, 2, 0|0, 0, 2)$.

Example 4 The standard cotree T_G in Figure 23 is associated to the cograph of Figure 1. And, the balanced cotree $T_{G_3}(2,2,0|0,0,2)$ associated to T_G is shown in Figure 24.

By Example 3, we know $Spec(G_3) = \{(-1)^{(4)}, (1^{(2)}), (3)^{(1)}, (5)^{(1)}\}$. And, using Theorem 2, we obtain m(-1, G) = 2 and m(0, G) = 1. Theorem 6 leads to the following set of inequations.

$$5 = \lambda_1 \ge \beta_1 \ge \lambda_3 = 1 \tag{7}$$

 $3 = \lambda_2 \ge \beta_2 \ge \lambda_4 = 1 \tag{8}$

$$1 = \lambda_3 \ge \beta_3 \ge \lambda_5 = -1 \tag{9}$$

$$1 = \lambda_4 \ge \beta_4 \ge \lambda_6 = -1 \tag{10}$$

$$-1 = \lambda_5 \ge \beta_5 \ge \lambda_7 = -1 \tag{11}$$

$$-1 = \lambda_6 \ge \beta_6 \ge \lambda_8 = -1. \tag{12}$$

Inequations (11) and (12) imply that $\beta_5 = \beta_6 = -1$. Using the facts that no cograph has eigenvalue in the interval (-1,0) and m(0,G) = 1, inequations (9) and (10) lead to $\beta_3 = 0$ and $0 < \beta_4 \le 1$. And, inequations (7) and (8) give $1 \le \beta_1 \le 5$ and $1 \le \beta_2 \le 3$.

By construction, the following observation can be stated.

Let T_G be the standard cotree of depth r of a cograph G. Then a balanced cotree $T_{G_r}(a_1, a_2, \ldots, a_{r-1}, 0 | 0, \ldots, a_r)$ can be obtained from T_G by adding

- (1) new superfluous intermediate nodes,
- (2) duplicate or coduplicate vertices into the terminal vertices.

Example 5 Let G be the cograph given by $G = ((tk_1) \otimes (tk_1)) \otimes k_p$ with $t \ge 2$, $p \ge 1$ and t > p. T_G is the standard cotree of the cograph G, Figure 25, and its balanced cotree associated $T_{G_2}(p+2,0|0,t)$ is shown in Figure 26.

Using Corollary 2, we can compute

$$Spec(G_2) = \{(t(p+1))^{(1)}, (0)^{((p+2)(t-1))}, (-t)^{(p+1)}\}.$$

By Theorem 2, we obtain m(0,G) = (2t-2) and m(-1,G) = p-1. We consider m = |V(G)| = 2t + p and $n = |V(G_2)| = (p+2)t$. Notice that, m(0,G) + m(-1,G) = 2t - 2 + p - 1 = m - 3. It means that, we still have to compute three eigenvalues of G. Suppose $\beta_1 \ge \beta_2 \ge \beta_3$. Using the interlacing theorem, we obtain the following.

 $\lambda_1 \geq \beta_1$, it means that $t(p+1) \geq \beta_1$.



 $\lambda_2 \geq \beta_2$, that is, $0 \geq \beta_2$. But m(0,G) = 2t-2 and no cograph has eigenvalue in the interval (-1,0). Then, we can conclude

 $-1 > \beta_2.$

And, $\beta_3 \geq \lambda_{t(p+2)}$, it implies that

 $\beta_3 \geq -t.$

8 Acknowledgements

F. Tura acknowledges the support of FAPERGS (Grant 17/2551-0000813-8).

References

- L.E. Allem, F. C. Tura, Multiplicity of eigenvalues of cographs, Discrete Appl. Math. 247 (2018) 43–52.
- [2] K. Balińska, D. Cvetković, Z. Radosavljević, S. Simić, D. Stevanović, A survey on integral graphs, Univ. Beograd. Publ. Elektrotehn. Fak. Ser. Mat. 13 (2003), 42–65.
- [3] K.T. Balińska, M. Kupczyk, S.K. Simić and K.T. Zwierzyński, On generating all integral graphs on 12 vertices, Computer Science Center Report No. 482, Technical University of Poznań, 2001, 136
- [4] T. Bıyıkoğlu, S. K. Simić, Z. Stanić, Some notes on spectra of cographs, Ars Combinatoria, 100 (2011), 421–434.
- [5] A. E. Brouwer, W. H. Haemers, Spectra of Graphs, Springer, Berlin, 2012.
- [6] A.E. Brouwer, Small integral trees, Electron. J. Combin. 15 (Note 1) (2008), 1–8.
- [7] A.E. Brouwer, W.H. Haemers, The integral trees with spectral radius 3, Linear Algebra Appl. 429 (2008) 2710–2718.
- [8] D.G. Corneil, H. Lerchs, L. Stewart Bhirmingham, Complement reducible graphs, Discrete. Appl. Math. 3 (1981) 163–174.
- [9] F. Hall, K. Patel and M. Stewart. Interlacing results on matrices associated with graphs, Journal of Combinatorial Mathematics and Combinatorial Computing, 68 (2009) 113127.

- [10] F. Harary, A.J. Schwenk, Graphs and Combinatorics Lect. Notes Math. Springer-Verlag, Berlin, 1974, pp. 45–51.
- [11] D. P. Jacobs, V. Trevisan, F. C. Tura, Eigenvalue location in cographs, Discrete Appl. Math. 245 (2018) 220–235.
- [12] D. P. Jacobs, V. Trevisan, F. Tura, Eigenvalues and energy in threshold graphs, Linear Algebra Appl. 465 (2015) 412–425.
- [13] D. P. Jacobs, V. Trevisan, F. Tura, Eigenvalue location in threshold graphs, Linear Algebra Appl. 439 (2013) 2762–2773.
- [14] J. Lazzarin, O. F. Márquez, F. C. Tura, No threshold graphs are cospectral, Linear Algebra Appl. 560 (2019) 133–145.
- [15] A. Mohammadian, B. Tayfeh-Rezaie, Some constructions of integral graphs, Linear Multilin. Algebra 59, 11 (2011) 1269-1279.
- [16] A. Mohammadian, V. Trevisan, Some spectral properties of cographs, Discrete Math. 339 (2016) 1261–1264.
- [17] G. F. Royle, The rank of cographs. Electron. J. Comb. 10 N_0 1. Research paper N 11:7 p. (2003).
- [18] N. Saxena, S. Severini and I.E. Shparlinski, Parameters of integral circulant graphs and periodic quantum dynamics. Int. J. Quant. Inf. 5 (2007), 417430.