# The SOPHIE search for northern extrasolar planets\*

# XV. A Warm Neptune around the M-dwarf GI378

M. J. Hobson<sup>1</sup>, X. Delfosse<sup>2</sup>, N. Astudillo-Defru<sup>3</sup>, I. Boisse<sup>1</sup>, R. F. Díaz<sup>4,5</sup>, F. Bouchy<sup>6</sup>, X.Bonfils<sup>2</sup>, T. Forveille<sup>2</sup>, L. Arnold<sup>7</sup>, S. Borgniet<sup>2</sup>, V. Bourrier<sup>6</sup>, B. Brugger<sup>1</sup>, N. Cabrera Salazar<sup>2</sup>, B. Courcol<sup>1</sup>, S. Dalal<sup>8</sup>, M. Deleuil<sup>1</sup>, O. Demangeon<sup>9</sup>, X. Dumusque<sup>6</sup>, N. Hara<sup>6,11</sup>, G. Hébrard<sup>8,7</sup>, F. Kiefer<sup>8</sup>, T. Lopez<sup>1</sup>, L. Mignon<sup>2</sup>, G. Montagnier<sup>8,7</sup>, O. Mousis<sup>1</sup>, C. Moutou<sup>1,12</sup>, F. Pepe<sup>6</sup>, J. Rey<sup>6</sup>, A. Santerne<sup>1</sup>, N. C. Santos<sup>9,10</sup>, M. Stalport<sup>6</sup>, D. Ségransan<sup>6</sup>, S. Udry<sup>6</sup>, and P.A Wilson<sup>13,14,8</sup>

- Aix Marseille Univ, CNRS, CNES, LAM, Marseille, France e-mail: melissa.hobson@lam.fr
- <sup>2</sup> Univ. Grenoble Alpes, CNRS, IPAG, 38000 Grenoble, France
- <sup>3</sup> Universidad de Concepción, Departamento de Astronomía, Casilla 160-C, Concepción, Chile
- <sup>4</sup> Universidad de Buenos Aires, Facultad de Ciencias Exactas y Naturales. Buenos Aires, Argentina
- <sup>5</sup> CONICET Universidad de Buenos Aires, Instituto de Astronomía y Física del Espacio (IAFE). Buenos Aires, Argentina
- Observatoire Astronomique de l'Université de Genève, 51 Chemin des Maillettes, 1290 Versoix, Switzerland
- Observatoire de Haute-Provence, CNRS, Aix Marseille Université, Institut Pythéas UMS 3470, 04870 Saint-Michell'Observatoire, France
- <sup>8</sup> Institut d'Astrophysique de Paris, UMR7095 CNRS, Université Pierre & Marie Curie, 98bis boulevard Arago, 75014 Paris, France
- 9 Instituto de Astrofísica e Ciências do Espaço, Universidade do Porto, CAUP, Rua das Estrelas, 4150-762 Porto, Portugal
- Departamento de Física e Astronomia, Faculdade de Ciências, Universidade do Porto, Rua do Campo Alegre, 4169-007 Porto, Portugal
- ASD/IMCCE, CNRS-UMR8028, Observatoire de Paris, PSL, UPMC, 77 Avenue Denfert-Rochereau, 75014 Paris, France
- <sup>12</sup> Canada-France-Hawaii Telescope Corporation, 65-1238 Mamalahoa Hwy, Kamuela, HI 96743, USA
- Department of Physics, University of Warwick, Coventry CV4 7AL, UK
- <sup>14</sup> Centre for Exoplanets and Habitability, University of Warwick, Coventry CV4 7AL, UK

Received Dec 15, 2018; accepted Feb 12, 2019

#### **ABSTRACT**

We present the detection of a Warm Neptune orbiting the M-dwarf Gl378, using radial velocity measurements obtained with the SOPHIE spectrograph at the Observatoire de Haute-Provence. The star was observed in the context of the SOPHIE exoplanets consortium's subprogramme dedicated to finding planets around M-dwarfs. Gl378 is an M1 star, of solar metallicity, at a distance of 14.96 pc. The single planet detected, Gl378 b, has a minimum mass of 13.02 M<sub>Earth</sub> and an orbital period of 3.82 days, which place it at the lower boundary of the Hot Neptune desert. As one of only a few such planets around M-dwarfs, Gl378 b provides important clues to the evolutionary history of these close-in planets. In particular, the eccentricity of 0.1 may point to a high-eccentricity migration. The planet may also have lost part of its envelope due to irradiation.

Key words. Techniques: radial velocities – planetary systems – stars: late-type – stars: individual: Gl378

#### 1. Introduction

The mass-period diagram is an important diagnostic of the formation and evolution of planetary systems. There is a known dearth of Neptune-size exoplanets at short orbital periods compared to both Jupiter-size and Earth-size planets, which is generally referred to as the Neptune or sub-Jovian desert (Lecavelier Des Etangs 2007, Davis & Wheatley 2009, Szabó & Kiss 2011, Beaugé & Nesvorný 2013, Helled et al. 2016, Mazeh et al. 2016). It is unlikely to be an observational bias, but is more probably due to photoevaporation and/or high-eccentricity migration (Owen & Lai 2018, Ionov et al. 2018).

Statistics on M-dwarf planets remain less certain than those on planets around Sun-type stars due to the comparatively small number of detections, though these are expected to increase thanks to several current or upcoming projects such as e.g. SPIRou (Artigau et al. 2014), CARMENES (e.g. Quirrenbach et al. 2014, Quirrenbach et al. 2016), HADES (e.g. Affer et al. 2016), and NIRPS (Bouchy et al. 2017) in radial velocity; or TESS (NASA mission, launched April 2018, Ricker 2016), TRAPPIST (e.g. Gillon et al. 2017), SPECULOOS (Delrez et al. 2018), and ExTrA (Bonfils et al. 2015) in transits. Nevertheless, it is clear that while Hot Jupiters are rare around M-dwarfs, short-period Earths and superEarths are numerous, but Hot Neptunes remain unusual, making up only about 3% of the sample of known exoplanets around M-dwarfs (e.g. Bonfils et al. 2013, Dressing & Charbonneau 2015, Hirano et al. 2018).

 $<sup>^\</sup>star$  Based on observations collected with the SOPHIE spectrograph on the 1.93m telescope at the Observatoire de Haute-Provence (CNRS), France, by the SOPHIE Consortium.

The SOPHIE exoplanet consortium has led several ongoing exoplanet-hunting programmes on the SOPHIE spectrograph at the Observatoire de Haute Provence since 2006 (Bouchy et al. 2009). Sub-programme 3, also known as SP3, is dedicated to the hunt for exoplanets around M-dwarf stars. Via a systematic survey of a volume-limited sample of M-dwarfs within 12 parsecs of the Sun, it seeks to detect superEarths and Neptunes, constrain the statistics of planets around M-dwarfs, and find potentially transiting companions. With a general radial velocity precision of 1-2 m/s on solar-type stars, SOPHIE has proved to be a successful planet hunter. For the SP3 in particular, we recently published the first two exoplanets from this sub-programme: the detection of Gl96 b and the independent confirmation of Gl617A b (Hobson et al. 2018).

In this work, we report the detection of a Warm Neptune on the lower boundary of the Hot Neptune desert, orbiting the Mdwarf Gl378, which was observed as part of this survey. We describe the data and its analysis in Sect 2 and Sect. 3 respectively. The results are presented in Sect. 4 and discussed in Sect. 5. Finally, we conclude in Sect. 6.

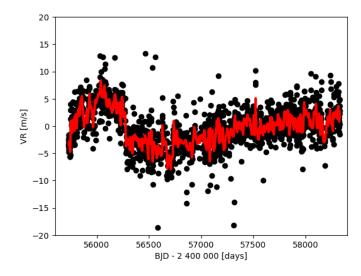
#### 2. Observations

Observations for Gl378 were gathered between 2015 and 2018 with the SOPHIE+ spectrograph (Perruchot et al. 2011, Bouchy et al. 2013). A total of 62 spectra were obtained. All the observations were performed with simultaneous sky measurement in order to check for potential moonlight contamination. Additionally, a ThAr or FP calibration spectrum was obtained immediately prior to each observation, in order to measure the instrumental drift (average value: 1 m/s). For the observations where the velocity difference between the moon and the star was less than 20 km/s, a merit function was applied, computed from the velocity difference and the S/N and CCF contrast in fibre B, in order to identify possible contamination. In this way, 18 observations were found to be contaminated by the moon and were discarded, leaving a total of 44 spectra. (We note that retaining these observations does not change the final planetary parameters within the uncertainties, but increases noise). With an exposure time of 1800s, the spectra have a median S/N of 83 (at 650 nm), resulting in a photon noise of  $\approx$  3 m/s. For this star the photon noise is a little higher than that of instrument systematics (1-2 m/s).

### 3. Data Analysis

The data were reduced using the SOPHIE Data Reduction Software (DRS, Bouchy et al. 2009), which computes the radial velocity by cross-correlation functions. For M dwarfs this approach does not use all the Doppler content, so we extracted RVs through a template-matching algorithm. We shifted all the spectra to a common reference frame using the DRS RVs, and co-added them to build a high S/N stellar template. This template was Doppler shifted over a series of guess RVs, producing a Chi-square profile whose minimum corresponds to the maximum likelihood RV (Astudillo-Defru et al. 2015, 2017b).

SOPHIE shows long-term variations of the zero-point, an effect first described in Courcol et al. (2015). We constructed an up-to-date correction from the SP3 stars plus the four solar-type 'super-constant' stars of the SOPHIE high-precision programmes as defined by Courcol et al. (2015), in the same way as in Hobson et al. (2018). Our updated constant correction uses 10 stars: the four super-constants, HD185144, HD221354,



**Fig. 1.** Correction for the long-term variations of the zero-point (red line) and the data points used to construct it (black dots). The points correspond to 11 stars, detailed in Sect. 3. The correction spans 7 years, with a dispersion of 2.87 m/s and a peak-to-peak variation of 16.3 m/s.

HD89269A, and HD9407; the three SP3 constants, Gl411, Gl514, Gl686; and the additional SP3 stars Gl521, Gl15A, and Gl694, selected because they have a corrected rms after the first iteration lower than 3 m/s (as defined by Courcol et al. 2015). Fig. 1 shows the correction and the data used to derive it<sup>1</sup>.

The final radial velocities, which have a mean error bar of 3 m/s (including photon noise and instrumental error, following Astudillo-Defru et al. 2015), are reported in Appendix A, and were analysed with the Data and Analysis Center for Exoplanets (DACE) web platform<sup>2</sup>. We employed the keplerian-fitting tools (which follow Delisle et al. 2016) and the MCMC analysis facilities (described in Díaz et al. 2014 and Díaz et al. 2016).

### 3.1. Activity indicators

The main spectral activity indicators are the H alpha index, the log R'hk index, and the CCF bisector. We followed Boisse et al. (2009) to compute the H alpha index; Astudillo-Defru et al. (2017a) to determine the log R'hk index from the Ca II H and K lines measured in the spectrum; and obtained the CCF bisector from the SOPHIE DRS. Since the Na I D lines have been shown to be good activity indicators for M-dwarfs (Díaz et al. 2007, Gomes da Silva et al. 2011), we also calculated the Na index as defined by Gomes da Silva et al. (2011) from our SOPHIE spectra. The values obtained are given in Appendix A.

### 3.2. Stellar parameters

The stellar parameters are listed in Table 1. Gl378 was characterized in Gaidos et al. (2014), from where we obtained spectral type, magnitudes and colour indices (except for the K magnitude which was taken from Cutri et al. 2003), effective temperature, and luminosity. The coordinates, parallax, and distance were taken from the GAIA DR2 (Gaia Collaboration et al. 2016, 2018). We obtained the mean and standard deviation of  $\log(R'_{HK})$  from the SOPHIE spectra, and used the  $\log(R'_{HK}) - \log(P_{rot})$  re-

<sup>&</sup>lt;sup>1</sup> This constant correction for SOPHIE RVs (applicable to M-dwarf stars) is available upon request.

<sup>&</sup>lt;sup>2</sup> Available at https://dace.unige.ch

lation from Astudillo-Defru et al. (2017a) to estimate a rotation period of  $40.5 \pm 4$  days, with error bars calculated by propagation. We employed the MCAL code of Neves et al. (2014) to estimate the metallicity from our SOPHIE spectra. Finally, we used the distance measurement from Gaia Collaboration et al. (2018) to estimate a more precise radius (following Mann et al. 2015, with errors calculated by propagation) and stellar mass (using the MCMC routine provided by Mann et al. 2018, based on masses from Delfosse et al. 2000) than were available in the literature.

Table 1. Stellar parameters.

Parameter	Gl378
Spectral Type	$M1^a$
V	$10.19^{a}$
B-V	$1.26^{a}$
V-K	$2.03^{b}$
Mass $[M_{\odot}]$	$0.56 \pm 0.01^{c}$
Radius [R <sub>☉</sub> ]	$0.56 \pm 0.02^d$
$\alpha$ [h m s]	10 02 21.7516441689 <sup>e</sup>
$\delta$ [d m s]	+48 05 19.687165248 <sup>e</sup>
Π [mas]	$66.8407 \pm 0.0322^{e}$
Distance [pc]	$14.9609 \pm 0.0072^{e}$
$log(R'_{HK})$	$-4.98 \pm 0.06^{f}$
$T_{\rm eff}$ [k]	$3879 \pm 67^a$
$L_{\star}$ [ $L_{\odot}$ ]	$0.06 \pm 0.01^a$
Fe/H [dex]	$0.06 \pm 0.09^g$

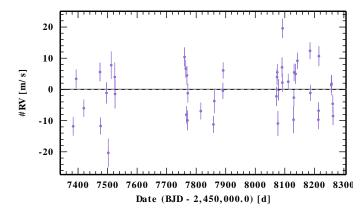
**Notes.** Sources: <sup>(a)</sup> Gaidos et al. (2014). <sup>(b)</sup> V: Gaidos et al. (2014), K: Cutri et al. (2003). <sup>(c)</sup> This work, following Mann et al. (2018). <sup>(d)</sup> This work, following Mann et al. (2015). <sup>(e)</sup> Gaia Collaboration et al. (2018). <sup>(f)</sup> This work, following Astudillo-Defru et al. (2017a). <sup>(g)</sup> This work, following Neves et al. (2014).

### 4. Results

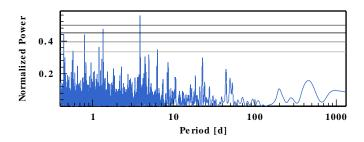
The time series of the radial velocities is shown in Fig. 2, and its periodogram in Fig. 3. The periodogram shows a clear peak at 3.82d, which by bootstrap resampling we place below 0.01% false alarm probability (FAP). The other notable peaks, at 0.79d and 1.35d, are 1-day aliases of the 3.82d period; they are systematically weaker than the 3.82d peak, and attempted Keplerian fits have higher  $\sigma_{(O-C)}$ . We also computed the 11-periodogram as in Hara et al. (2017), which is shown in Fig. 4, and confirms the 3.82d signal as the most significant.

The periodograms of the four activity indicators described in Sect. 3.1 are shown in Fig. 5. None of them show any peaks below 10% FAP, or any peak whatsoever at the 3.82d period found in the RVs. Likewise, there is no anticorrelation in evidence between the RVs and the CCF bisector. Additionally, for an M-dwarf, a rotation period of 3.82d would lead to an extremely high activity level, with saturated chromospheric emission of H $\alpha$  (Delfosse et al. 1998) and Ca (Astudillo-Defru et al. 2017a), which is clearly not the case for Gl378. Finally, Houdebine (2010) found Gl378 to be a slow rotator, with  $v \sin i = 2.25$  km/s. Therefore, we conclude that the 3.82d peak cannot be of stellar origin, and that Gl378 shows no evidence of clear stellar activity (at the estimated rotation period of  $P_{Rot} = 40.5 \pm 4$  d, indicated by the shaded grey regions in Fig. 5, or any other period) in the SOPHIE spectra.

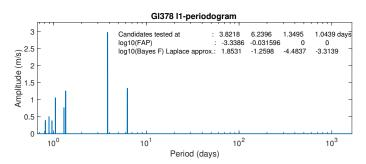
We employed the DACE platform to fit a Keplerian signal to the 3.82d period. The highest peak in the periodogram of the residuals has a FAP of 17%, and is therefore not significant (Fig.



**Fig. 2.** SOPHIE RVs for Gl378, obtained using template-matching, and corrected from the nightly drift and the long-term variations of the zero-point.



**Fig. 3.** Periodogram of the SOPHIE RVs for Gl378, obtained using template-matching, and corrected from the nightly drift and the long-term variations of the zero-point. The horizontal lines indicate the 50%, 10%, 1% and 0.1% FAP levels respectively.

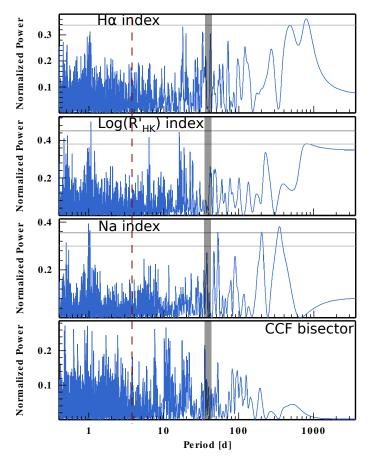


**Fig. 4.** 11-Periodogram following Hara et al. (2017). The FAP is computed according to Baluev (2008)'s formula, and the Bayes Factor is computed via a Laplace approximation with the same methodology as in Nelson et al. (2018), appendix A.4.

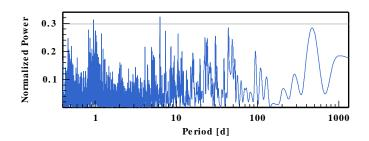
6). In order to sample the joint posterior distribution of the model parameters, we proceeded to carry out an MCMC analysis. We used a model with a single keplerian and an additive stellar jitter. The resulting parameters are summarised in Table 2, with the full outputs available in Appendix B. The phase-folded data and fitted keplerian are shown in Fig. 7.

### 5. Discussion

With a minimum mass of 13.63  $M_{Earth}$  and an orbital period of 3.82 d, Gl378 b is a Warm Neptune-like exoplanet. Depending on the heat redistribution factor and albedo assumed, we obtain equilibrium temperatures in the range of  $T_{eq}\approx 630 K$  (for a heat redistribution factor of 1 and an albedo of 0.3, close to that of Neptune) to  $T_{eq}\approx 830 K$  (for a redistribution factor of 2 and



**Fig. 5.** Periodogram of the activity indices for Gl378: from top to bottom,  $H\alpha$  index,  $\log(R'_{HK})$  index, Na index, and CCF bisector. The horizontal lines indicate the 50% and 10% FAP levels respectively. The red vertical dashed line marks the orbital period of Gl378 b. The shaded grey region indicates the probable rotation period, as estimated from the  $\log(R'_{HK})$ .



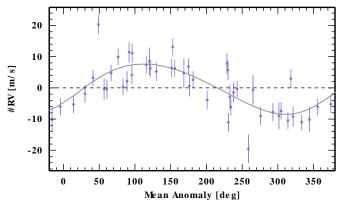
**Fig. 6.** Periodogram of the residuals of the SOPHIE RVs for Gl378 following the fit of a planet at 3.82 d. The horizontal line indicates the 50% FAP level.

an albedo of 0, as a lower limit). Its orbital parameters place it on the lower boundary of the Neptune desert as defined by Mazeh et al. (2016), as shown in Fig. 8 (although they note the lower boundary is somewhat blurry, and other authors such as e.g. Owen & Lai 2018 have placed the external limit in period at  $P \approx 3d$  rather than  $P \approx 5d$ ). This location on the lower boundary rather than within the desert, and its range of probable equilibrium temperature well below the methane condensation temperature of 1200K, lead us to class it as a Warm rather than a Hot Neptune. The lower boundary is believed to have its origin in photoevaporation (Owen & Lai 2018). Therefore, Gl378 b may have lost at least part of its gaseous envelope due to the X-Ray

Table 2. Best-fit solution for the planetary system orbiting Gl378.

Param.	Units	Gl378 b
P	[d]	$3.822^{+0.001}_{-0.001}$
K	$[m s^{-1}]$	$7.96^{+1.24}_{-1.23}$
e		$0.109^{+0.131}_{-0.077}$
$\omega$	[deg]	$210.6^{+79.8}_{-116.9}$
$T_P$	[d]	$2455500.02^{+1.27}_{-1.3}$
$T_C$	[d]	$2455502.564^{+0.72}_{-1.05}$
а	[AU]	$0.039435^{+0.00023}_{-0.00023}$
M.sin i	$[M_{Earth}] \\$	$13.02^{+2.03}_{-2.01}$
<i>ү</i> s орні е	$[m s^{-1}]$	$-9697.333^{+0.85}_{-0.83}$
$\sigma_{JIT}$	$[m s^{-1}]$	$4.610^{+0.83}_{-0.74}$
$\sigma_{(O-C)}$	$[m s^{-1}]$	4.86
log (Likelihood)		$-138.07^{+1.41}_{-2.09}$

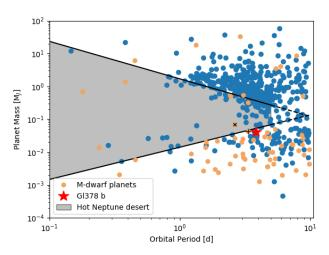
**Notes.** For each parameter the median of the posterior is reported, with error bars computed from the MCMC chains using a 68.3% confidence interval.  $\sigma_{O-C}$  corresponds to the weighted standard deviation of the residuals around the best solutions. All the parameters probed by the MCMC can be found in Appendix B, Table B.1.



**Fig. 7.** SOPHIE RVs for Gl378, phase-folded to the one-planet model with P=3.82d. The curve indicates the fitted model.

and EUV irradiation from its host star. We note that the young active phase is long for M dwarfs compared to Sun-type stars, giving more time for evaporation to work.

Gl378 b is likely similar - assuming its mass is close to its M.sin *i* - to GJ436 b (Ehrenreich et al. 2015, Lavie et al. 2017) and GJ3470 b (Bourrier et al. 2018a). These planets are Warm Neptunes, in the same region of Fig. 8 as Gl378 b, and orbit Mdwarf stars. Both are surrounded by giant hydrogen exospheres; GJ436b possibly became a Warm Neptune recently due to a late high-eccentricity migration and is thus not losing much mass (Bourrier et al. 2015, 2016, 2018b), while GJ3470b is much more irradiated by its younger and earlier-type star and could have lost up to 35% of its mass already (Bourrier et al. 2018a). This suggests that the Warm Neptune population at the border of the desert is particularly sensitive to atmospheric escape, and supports this mechanism as the reason why Hot Neptunes are missing. The three planets also all have similar non-zero eccentricities (Deming et al. 2007, Kosiarek et al. 2018), which may point to high-eccentricity rather than disk-driven migrations. Therefore, objects like Gl378 b are crucial to understand-



**Fig. 8.** The Hot Neptune desert. Gl378 b is indicated by the red star. All planets with known masses and periods<10d are shown (taken from exoplanets.eu on 18 Oct 2018). Planets orbiting M-dwarfs are highlighted (orange hexagons), with GJ436 b and GJ3470 marked by  $\times$  and + symbols respectively. The location of the Hot-Neptune desert is indicated (grey region), using the boundaries of Mazeh et al. (2016) (black lines). The boundaries are dotted beyond 5d to reflect Mazeh et al. (2016)'s warning that beyond this orbital period the existence of the desert is uncertain.

ing the evolution of close-in planets, providing we can characterize them.

A fuller characterization of the planet would require knowledge of its density, and therefore of its radius. The transit probability of a planet detected by radial velocity can be approximated by P(transit)  $\approx R_{\star}/a$ , with  $R_{\star}$  the stellar radius and a the semimajor axis of the planetary orbit (Borucki & Summers 1984). For Gl378b, we obtain a transit probability of P(transit) =  $6.5\pm0.5\%$ . As Gl378 b is most likely a Neptune-mass exoplanet, the analysis of Stevens & Gaudi (2013) suggests this transit probability is likely underestimated: they derive the posterior transit probability from the prior distributions of planetary masses and inclinations, finding that physically motivated distributions from planet formation models yield increased posterior transit probabilities for Neptune-mass planets. The transit depth is given by  $\Delta F = (R_p/R_{\star})^2$ . Using the mass-radius relation of Chen & Kipping (2017), we estimate the radius of Gl378 b as  $R_p \approx 4.67R_{\oplus}$ , which when combined with the stellar radius gives a transit depth of  $\Delta F \approx 0.58\%$ . This could be observed by ground-based survevs, and should be easily detectable by space-based missions such as TESS (Barclay et al. 2018) or CHEOPS (Rando et al. 2018).

The metallicity estimated for the host star, Gl378, from our SOPHIE spectra is of  $[Fe/H] = 0.06 \pm 0.09$ . This solar metallicity is in line with the tendency for M-dwarfs hosting planets to be comparatively more metal-rich (e.g. Courcol et al. 2016, Hirano et al. 2018, who find  $[Fe/H] \gtrsim 0$  for planet hosts) with respect to the sub-solar average metallicity of nearby M-dwarfs (e.g. Schlaufman & Laughlin 2010 who report  $[Fe/H] = -0.17 \pm 0.07$ , Passegger et al. 2018 who find mainly subsolar values for the CARMENES target sample); and also with the fact that Hot Neptunes are more common with increasing metallicity (Petigura et al. 2018 - although we note this is a study on the Kepler survey, and therefore the planets are categorized by radius rather than mass).

The activity indicators analyzed show no evidence for quasiperiodic stellar activity signals. Likewise, the residuals of the keplerian fit to the 3.82 d planet show no significant periodicity, although statistics on M-dwarfs indicate that most of their planets are found in multi-planet systems (e.g. Bonfils et al. 2013, Dressing & Charbonneau 2015). However, the  $\sigma_{O-C}$  (weighted standard deviation of the residuals around the best solution) is high compared to the mean error bar of the observations, suggesting there are further effects in the data - additional planets, stellar activity signals, and/or systematics. As an M-dwarf, Gl378 is faint in the visible, emitting most of its radiation in the infrared; consequently, high-precision infrared spectroscopy could help to detect further planets, or place limits on their existence.

#### 6. Conclusions

We have presented the detection of a Neptune-mass planet orbiting the M-dwarf Gl378 at a period of 3.82d. Its orbital parameters place it at the edge of the Hot Neptune desert, though with a sin(i) degeneracy on the mass. Transit observations could help to break this degeneracy: if the planet transits, the inclination can be measured, while a non-detection can place limits on it. Transit measurements would also provide the radius and therefore the density, permitting a characterization of its probable composition. Finally, if the planet transits, we should able to characterize its atmosphere in the UV/Ly- $\alpha$  line, given the brightness and close distance of its host star to us, and the fact the planet is a warm Neptune and therefore likely surrounded by a giant hydrogen exosphere. This exosphere can extend beyond the Roche lobe, resulting in an effective planet radius in UV an order of magnitude larger than the optical radius, and hence a slightly increased transit probability. Therefore, UV/Ly- $\alpha$  observations at the expected transit times would be interesting even if the planet does not transit in the optical.

Although we do not detect any other periodic signals in our data, it is statistically likely that more planets are present. Monitoring this star with infrared spectroscopy should help to resolve this question, and to refine the ephemeris of Gl378b for transit searches. We hope to observe Gl378 with SPIRou in the near future.

Acknowledgements. We warmly thank the OHP staff for their support on the observations. We thank the anonymous referee for their careful reading and valuable comments which helped to improve the manuscript. This work was supported by the Programme National de Planétologie (PNP) of CNRS/INSU, co-funded by CNE. X.De., X.B., I.B. and T.F. received funding from the French Programme National de Physique Stellaire (PNPS) and the Programme National de Planétologie (PNP) of CNRS (INSU). X.B. acknowledges funding from the European Research Council under the ERC Grant Agreement n. 337591-ExTrA. This work has been supported by a grant from Labex OSUG@2020 (Investissements d'avenir - ANR10 LABX56). This work is also supported by the French National Research Agency in the framework of the Investissements d'Avenir program (ANR-15-IDEX-02), through the funding of the "Origin of Life" project of the Univ. Grenoble-Alpes. B. acknowledges support by the Swiss National Science Foundation (SNSF) in the frame of the National Centre for Competence in Research PlanetS, and has received funding from the European Research Council (ERC) under the European Unions Horizon 2020 research and innovation programme (project Four Aces; grant agreement No 724427). This work was supported by FCT - Fundação para a Ciência e a Tecnologia through national funds and by FEDER through COMPETE2020 - Programa Operacional Competitividade e Internacionalização by these grants: UID/FIS/04434/2013 & POCI-01-0145-FEDER-007672; PTDC/FIS-AST/28953/2017 & POCI-01-0145-FEDER-028953 and PTDC/FIS-AST/32113/2017 & POCI-01-0145-FEDER-032113. N.A-D. acknowledges support from FONDECYT #3180063. N. H. acknowledges the financial support of the National Centre for Competence in Research PlanetS of the Swiss National Science Foundation (SNSF). X.Du. is grateful to the Branco Weiss Fellowship-Society in Science for continuous support. This publication makes use of The Data & Analysis Center for Exoplanets (DACE), which is a facility based at the University of Geneva (CH) dedicated to extrasolar planets data visualisation, exchange, and analysis. DACE is a platform of the Swiss National Centre of Competence in Research (NCCR) PlanetS, federating the Swiss expertise in Exoplanet research. The DACE platform is available at https://dace.unige.ch.

#### References

Affer, L., Micela, G., Damasso, M., et al. 2016, A&A, 593, A117 Artigau, É., Kouach, D., Donati, J.-F., et al. 2014, in Proc. SPIE, Vol. 9147, Ground-based and Airborne Instrumentation for Astronomy V, 914715 Astudillo-Defru, N., Bonfils, X., Delfosse, X., et al. 2015, A&A, 575, A119 Astudillo-Defru, N., Delfosse, X., Bonfils, X., et al. 2017a, A&A, 600, A13 Astudillo-Defru, N., Díaz, R. F., Bonfils, X., et al. 2017b, A&A, 605, L11 Baluev, R. V. 2008, MNRAS, 385, 1279 Barclay, T., Pepper, J., & Quintana, E. V. 2018, ArXiv e-prints, arXiv:1804.05050 Beaugé, C. & Nesvorný, D. 2013, ApJ, 763, 12 Boisse, I., Moutou, C., Vidal-Madjar, A., et al. 2009, A&A, 495, 959 Bonfils, X., Almenara, J. M., Jocou, L., et al. 2015, in Proc. SPIE, Vol. 9605, Techniques and Instrumentation for Detection of Exoplanets VII, 96051L Bonfils, X., Delfosse, X., Udry, S., et al. 2013, A&A, 549, A109 Borucki, W. J. & Summers, A. L. 1984, Icarus, 58, 121 Bouchy, F., Díaz, R. F., Hébrard, G., et al. 2013, A&A, 549, A49 Bouchy, F., Doyon, R., Artigau, É., et al. 2017, The Messenger, 169, 21 Bouchy, F., Hébrard, G., Udry, S., et al. 2009, A&A, 505, 853 Bourrier, V., Ehrenreich, D., & Lecavelier des Etangs, A. 2015, A&A, 582, A65 Bourrier, V., Lecavelier des Etangs, A., Ehrenreich, D., et al. 2018a, arXiv eprints, arXiv:1812.05119 Bourrier, V., Lecavelier des Etangs, A., Ehrenreich, D., Tanaka, Y. A., & Vidotto, A. A. 2016, A&A, 591, A121 Bourrier, V., Lovis, C., Beust, H., et al. 2018b, Nature, 553, 477 Chen, J. & Kipping, D. 2017, ApJ, 834, 17 Courcol, B., Bouchy, F., & Deleuil, M. 2016, MNRAS, 461, 1841 Courcol, B., Bouchy, F., Pepe, F., et al. 2015, A&A, 581, A38 Cutri, R. M., Skrutskie, M. F., van Dyk, S., et al. 2003, VizieR Online Data Catalog, 2246

Delrez, L., Gillon, M., Queloz, D., et al. 2018, in Society of Photo-Optical Instrumentation Engineers (SPIE) Conference Series, Vol. 10700, 107001I Deming, D., Harrington, J., Laughlin, G., et al. 2007, ApJ, 667, L199 Díaz, R. F., Almenara, J. M., Santerne, A., et al. 2014, MNRAS, 441, 983 Díaz, R. F., Cincunegui, C., & Mauas, P. J. D. 2007, MNRAS, 378, 1007 Díaz, R. F., Ségransan, D., Udry, S., et al. 2016, A&A, 585, A134 Dressing, C. D. & Charbonneau, D. 2015, ApJ, 807, 45 Ehrenreich, D., Bourrier, V., Wheatley, P. J., et al. 2015, Nature, 522, 459 Gaia Collaboration, Brown, A. G. A., Vallenari, A., et al. 2018, A&A, 616, A1 Gaia Collaboration, Prusti, T., de Bruijne, J. H. J., et al. 2016, A&A, 595, A1 Gaidos, E., Mann, A. W., Lépine, S., et al. 2014, MNRAS, 443, 2561 Gillon, M., Triaud, A. H. M. J., Demory, B.-O., et al. 2017, Nature, 542, 456 Gomes da Silva, J., Santos, N. C., Bonfils, X., et al. 2011, A&A, 534, A30 Hara, N. C., Boué, G., Laskar, J., & Correia, A. C. M. 2017, MNRAS, 464, 1220 Helled, R., Lozovsky, M., & Zucker, S. 2016, MNRAS, 455, L96 Hirano, T., Dai, F., Gandolfi, D., et al. 2018, AJ, 155, 127 Hobson, M. J., Díaz, R. F., Delfosse, X., et al. 2018, A&A, 618, A103 Houdebine, E. R. 2010, MNRAS, 407, 1657 Ionov, D. E., Pavlyuchenkov, Y. N., & Shematovich, V. I. 2018, MNRAS, 476,

Davis, T. A. & Wheatley, P. J. 2009, MNRAS, 396, 1012

Delfosse, X., Forveille, T., Perrier, C., & Mayor, M. 1998, A&A, 331, 581 Delfosse, X., Forveille, T., Ségransan, D., et al. 2000, A&A, 364, 217 Delisle, J.-B., Ségransan, D., Buchschacher, N., & Alesina, F. 2016, A&A, 590,

e-prints, arXiv:1812.08241
Lavie, B., Ehrenreich, D., Bourrier, V., et al. 2017, A&A, 605, L7
Lecavelier Des Etangs, A. 2007, A&A, 461, 1185
Mann, A. W., Dupuy, T., Kraus, A. L., et al. 2018, arXiv e-prints, arXiv:1811.06938
Mann, A. W., Feiden, G. A., Gaidos, E., Boyajian, T., & von Braun, K. 2015, ApJ, 804, 64
Mazeh, T., Holczer, T., & Faigler, S. 2016, A&A, 589, A75
Nelson, B. E., Ford, E. B., Buchner, J., et al. 2018, ArXiv e-prints [arXiv:1806.04683]
Neves, V., Bonfils, X., Santos, N. C., et al. 2014, A&A, 568, A121
Owen, J. E. & Lai, D. 2018, MNRAS, 479, 5012

Passegger, V. M., Reiners, A., Jeffers, S. V., et al. 2018, A&A, 615, A6 Perruchot, S., Bouchy, F., Chazelas, B., et al. 2011, in Proc. SPIE, Vol. 8151, Techniques and Instrumentation for Detection of Exoplanets V. 815115

Kosiarek, M. R., Crossfield, I. J. M., Hardegree-Ullman, K. K., et al. 2018, arXiv

Petigura, E. A., Marcy, G. W., Winn, J. N., et al. 2018, AJ, 155, 89
Quirrenbach, A., Amado, P. J., Caballero, J. A., et al. 2014, in Ground-based and Airborne Instrumentation for Astronomy V, Vol. 9147, 91471F
Quirrenbach, A., Amado, P. J., Caballero, J. A., et al. 2016, in Ground-based and Airborne Instrumentation for Astronomy VI, Vol. 9908, 990812
Rando, N., Asquier, J., Corral Van Damme, C., et al. 2018, in Society of Photo-Optical Instrumentation Engineers (SPIE) Conference Series, Vol. 10698, 106980K
Ricker, G. R. 2016, AGU Fall Meeting Abstracts
Schlaufman, K. C. & Laughlin, G. 2010, A&A, 519, A105
Stevens, D. J. & Gaudi, B. S. 2013, Publications of the Astronomical Society of the Pacific, 125, 933
Szabó, G. M. & Kiss, L. L. 2011, ApJ, 727, L44

5639

# Appendix A: Radial velocities

In this appendix, we present the radial velocities obtained for Gl378 from SOPHIE+ using template-matching, corrected from the nightly drift and the long-term variations of the zero-point.

**Table A.1.** Radial velocities for Gl378.

BJD [-2400000d]         RV [km/s] $\sigma_{RV}$ [km/s]         Bisector [m/s]         Hα index $\sigma_{H\alpha}$ log( $R_{HK}^*$ ) $\sigma_{log(R_{IK}^*)}$ Na index $\sigma_{Na}$ 57383.6037         -9.7084         0.003         15.167         0.2353         0.0012         -4.9599         0.0001         0.2107         0.010           57393.6361         -9.6932         0.003         11.333         0.2242         0.0012         -4.9868         0.0001         0.2116         0.010           57419.5259         -9.7026         0.0028         -2         0.2255         0.0011         -4.9107         0.0001         0.2085         0.000           57474.4968         -9.691         0.003         20.667         0.2236         0.0012         -5.0253         0.0001         0.2079         0.010           57476.428         -9.7083         0.0027         21.333         0.2248         0.0015         -4.9589         0.0001         0.2045         0.008           57496.4268         -9.6977         0.0034         16.333         0.2343         0.0015         -4.9589         0.0001         0.2163         0.011           57512.3882         -9.6888         0.0044         13         0.2267         0.0019<
57419.5259         -9.7026         0.0028         -2         0.2255         0.0011         -4.9107         0.0001         0.2085         0.009           57474.4968         -9.691         0.003         20.667         0.2236         0.0012         -5.0253         0.0001         0.2079         0.010           57476.428         -9.7083         0.0027         21.333         0.2248         0.0010         -5.002         0.0001         0.2045         0.008           57496.4268         -9.6977         0.0034         16.333         0.2343         0.0015         -4.9589         0.0001         0.2163         0.011           57502.3933         -9.7169         0.0046         -8.667         0.2386         0.0021         -4.9313         0.0001         0.2212         0.014           57512.3882         -9.6888         0.0044         13         0.2267         0.0019         -4.9842         0.0001         0.2115         0.013           57525.3946         -9.698         0.0047         -1.333         0.2416         0.0022         -5.0498         0.0001         0.214         0.015           57760.5835         -9.6862         0.0031         15.167         0.2227         0.0013         -4.9865         0.0001
57474.4968         -9.691         0.003         20.667         0.2236         0.0012         -5.0253         0.0001         0.2079         0.010           57476.428         -9.7083         0.0027         21.333         0.2248         0.0010         -5.002         0.0001         0.2045         0.008           57496.4268         -9.6977         0.0034         16.333         0.2343         0.0015         -4.9589         0.0001         0.2163         0.011           57502.3933         -9.7169         0.0046         -8.667         0.2386         0.0021         -4.9313         0.0001         0.2212         0.014           57512.3882         -9.6888         0.0044         13         0.2267         0.0019         -4.9842         0.0001         0.2115         0.013           57524.3675         -9.6926         0.0047         -1         0.2389         0.0022         -5.0567         0.0001         0.2199         0.015           57525.3946         -9.698         0.0047         -1.333         0.2416         0.0022         -5.0498         0.0001         0.217         0.010           57766.5185         -9.6862         0.0031         15.167         0.2227         0.0013         -4.9961         0.0001
57474.4968         -9.691         0.003         20.667         0.2236         0.0012         -5.0253         0.0001         0.2079         0.010           57476.428         -9.7083         0.0027         21.333         0.2248         0.0010         -5.002         0.0001         0.2045         0.008           57496.4268         -9.6977         0.0034         16.333         0.2343         0.0015         -4.9589         0.0001         0.2163         0.011           57502.3933         -9.7169         0.0046         -8.667         0.2386         0.0021         -4.9313         0.0001         0.2212         0.014           57512.3882         -9.6888         0.0044         13         0.2267         0.0019         -4.9842         0.0001         0.2115         0.013           57524.3675         -9.6926         0.0047         -1         0.2389         0.0022         -5.0567         0.0001         0.2199         0.015           57525.3946         -9.698         0.0047         -1.333         0.2416         0.0022         -5.0498         0.0001         0.217         0.010           57766.5185         -9.6862         0.0031         15.167         0.2227         0.0013         -4.9961         0.0001
57476.428         -9.7083         0.0027         21.333         0.2248         0.0010         -5.002         0.0001         0.2045         0.008           57496.4268         -9.6977         0.0034         16.333         0.2343         0.0015         -4.9589         0.0001         0.2163         0.011           57502.3933         -9.7169         0.0046         -8.667         0.2386         0.0021         -4.9313         0.0001         0.2212         0.014           57512.3882         -9.6888         0.0044         13         0.2267         0.0019         -4.9842         0.0001         0.2115         0.013           57524.3675         -9.6926         0.0047         -1         0.2389         0.0022         -5.0567         0.0001         0.2199         0.015           57525.3946         -9.698         0.0047         -1.333         0.2416         0.0022         -5.0498         0.0001         0.214         0.015           57760.5835         -9.6862         0.0031         15.167         0.2227         0.0013         -4.9891         0.0001         0.217         0.010           57766.6183         -9.7047         0.0028         5.333         0.2228         0.0011         -5.0322         0.0001
57496.4268         -9.6977         0.0034         16.333         0.2343         0.0015         -4.9589         0.0001         0.2163         0.011           57502.3933         -9.7169         0.0046         -8.667         0.2386         0.0021         -4.9313         0.0001         0.2212         0.014           57512.3882         -9.6888         0.0044         13         0.2267         0.0019         -4.9842         0.0001         0.2115         0.013           57524.3675         -9.6926         0.0047         -1         0.2389         0.0022         -5.0567         0.0001         0.2199         0.015           57525.3946         -9.698         0.0047         -1.333         0.2416         0.0022         -5.0498         0.0001         0.214         0.015           57760.5835         -9.6862         0.0031         15.167         0.2227         0.0013         -4.9891         0.0001         0.217         0.010           57764.615         -9.6899         0.0029         7.167         0.2223         0.0012         -4.9965         0.0001         0.2174         0.010           57768.5861         -9.6921         0.003         8.167         0.2228         0.0012         -4.9964         0.0001
57502.3933         -9.7169         0.0046         -8.667         0.2386         0.0021         -4.9313         0.0001         0.2212         0.014           57512.3882         -9.6888         0.0044         13         0.2267         0.0019         -4.9842         0.0001         0.2115         0.013           57524.3675         -9.6926         0.0047         -1         0.2389         0.0022         -5.0567         0.0001         0.2199         0.015           57525.3946         -9.698         0.0047         -1.333         0.2416         0.0022         -5.0498         0.0001         0.214         0.015           57760.5835         -9.6862         0.0031         15.167         0.2227         0.0013         -4.9891         0.0001         0.217         0.010           57764.615         -9.6899         0.0029         7.167         0.2223         0.0012         -4.9965         0.0001         0.2174         0.010           57766.6183         -9.7047         0.0028         5.333         0.2258         0.0011         -5.0322         0.0001         0.2127         0.001           57770.6187         -9.6921         0.003         8.167         0.2228         0.0012         -4.9964         0.0001
57512.3882         -9.6888         0.0044         13         0.2267         0.0019         -4.9842         0.0001         0.2115         0.013           57524.3675         -9.6926         0.0047         -1         0.2389         0.0022         -5.0567         0.0001         0.2199         0.015           57525.3946         -9.698         0.0047         -1.333         0.2416         0.0022         -5.0498         0.0001         0.214         0.015           57760.5835         -9.6862         0.0031         15.167         0.2227         0.0013         -4.9891         0.0001         0.217         0.010           57764.615         -9.6899         0.0029         7.167         0.2223         0.0012         -4.9965         0.0001         0.2174         0.010           57766.6183         -9.7047         0.0028         5.333         0.2258         0.0011         -5.0322         0.0001         0.2127         0.001           57768.5861         -9.6921         0.003         8.167         0.2228         0.0012         -4.9964         0.0001         0.2254         0.010           57771.6751         -9.6978         0.003         18         0.2226         0.0012         -5.0034         0.0001 <t< td=""></t<>
57525.3946         -9.698         0.0047         -1.333         0.2416         0.0022         -5.0498         0.0001         0.214         0.015           57760.5835         -9.6862         0.0031         15.167         0.2227         0.0013         -4.9891         0.0001         0.217         0.010           57764.615         -9.6899         0.0029         7.167         0.2223         0.0012         -4.9965         0.0001         0.2174         0.010           57766.6183         -9.7047         0.0028         5.333         0.2258         0.0011         -5.0322         0.0001         0.2127         0.001           57768.5861         -9.6921         0.003         8.167         0.2228         0.0012         -4.9964         0.0001         0.2254         0.010           57770.6187         -9.7065         0.0032         3         0.2263         0.0013         -5.0235         0.0001         0.2221         0.011           5771.6751         -9.6978         0.003         18         0.2226         0.0012         -5.0034         0.0001         0.2163         0.010           57858.4545         -9.7078         0.0027         10.333         0.232         0.0010         -4.996         0.0001 <t< td=""></t<>
57760.5835         -9.6862         0.0031         15.167         0.2227         0.0013         -4.9891         0.0001         0.217         0.010           57764.615         -9.6899         0.0029         7.167         0.2223         0.0012         -4.9965         0.0001         0.2174         0.010           57766.6183         -9.7047         0.0028         5.333         0.2258         0.0011         -5.0322         0.0001         0.2127         0.001           57768.5861         -9.6921         0.003         8.167         0.2228         0.0012         -4.9964         0.0001         0.2254         0.010           57770.6187         -9.7065         0.0032         3         0.2263         0.0013         -5.0235         0.0001         0.2221         0.011           57771.6751         -9.6978         0.003         18         0.2226         0.0012         -5.0034         0.0001         0.2163         0.010           57815.5618         -9.7035         0.0027         11.833         0.222         0.0011         -5.0024         0.0001         0.2122         0.009           57858.4545         -9.7078         0.0027         10.333         0.232         0.0010         -4.996         0.0001
57764.615         -9.6899         0.0029         7.167         0.2223         0.0012         -4.9965         0.0001         0.2174         0.010           57766.6183         -9.7047         0.0028         5.333         0.2258         0.0011         -5.0322         0.0001         0.2127         0.001           57768.5861         -9.6921         0.003         8.167         0.2228         0.0012         -4.9964         0.0001         0.2254         0.010           57770.6187         -9.7065         0.0032         3         0.2263         0.0013         -5.0235         0.0001         0.2221         0.011           57771.6751         -9.6978         0.003         18         0.2226         0.0012         -5.0034         0.0001         0.2163         0.010           57815.5618         -9.7035         0.0027         11.833         0.222         0.0011         -5.0024         0.0001         0.2122         0.009           57858.4545         -9.7078         0.0027         10.333         0.232         0.0010         -4.996         0.0001         0.2051         0.009           57861.4145         -9.7003         0.0039         19.5         0.2341         0.0017         -5.0434         0.0001         <
57766.6183         -9.7047         0.0028         5.333         0.2258         0.0011         -5.0322         0.0001         0.2127         0.001           57768.5861         -9.6921         0.003         8.167         0.2228         0.0012         -4.9964         0.0001         0.2254         0.010           57770.6187         -9.7065         0.0032         3         0.2263         0.0013         -5.0235         0.0001         0.2221         0.011           57771.6751         -9.6978         0.003         18         0.2226         0.0012         -5.0034         0.0001         0.2163         0.010           57815.5618         -9.7035         0.0027         11.833         0.222         0.0011         -5.0024         0.0001         0.2122         0.009           57858.4545         -9.7078         0.0027         10.333         0.232         0.0010         -4.996         0.0001         0.2051         0.009           57861.4145         -9.7003         0.0039         19.5         0.2341         0.0017         -5.0434         0.0001         0.2229         0.012
57768.5861         -9.6921         0.003         8.167         0.2228         0.0012         -4.9964         0.0001         0.2254         0.010           57770.6187         -9.7065         0.0032         3         0.2263         0.0013         -5.0235         0.0001         0.2221         0.011           57771.6751         -9.6978         0.003         18         0.2226         0.0012         -5.0034         0.0001         0.2163         0.010           57815.5618         -9.7035         0.0027         11.833         0.222         0.0011         -5.0024         0.0001         0.2122         0.009           57858.4545         -9.7078         0.0027         10.333         0.232         0.0010         -4.996         0.0001         0.2051         0.009           57861.4145         -9.7003         0.0039         19.5         0.2341         0.0017         -5.0434         0.0001         0.2229         0.012
57770.6187       -9.7065       0.0032       3       0.2263       0.0013       -5.0235       0.0001       0.2221       0.011         57771.6751       -9.6978       0.003       18       0.2226       0.0012       -5.0034       0.0001       0.2163       0.010         57815.5618       -9.7035       0.0027       11.833       0.222       0.0011       -5.0024       0.0001       0.2122       0.009         57858.4545       -9.7078       0.0027       10.333       0.232       0.0010       -4.996       0.0001       0.2051       0.009         57861.4145       -9.7003       0.0039       19.5       0.2341       0.0017       -5.0434       0.0001       0.2229       0.012
57771.6751       -9.6978       0.003       18       0.2226       0.0012       -5.0034       0.0001       0.2163       0.010         57815.5618       -9.7035       0.0027       11.833       0.222       0.0011       -5.0024       0.0001       0.2122       0.009         57858.4545       -9.7078       0.0027       10.333       0.232       0.0010       -4.996       0.0001       0.2051       0.009         57861.4145       -9.7003       0.0039       19.5       0.2341       0.0017       -5.0434       0.0001       0.2229       0.012
57815.5618       -9.7035       0.0027       11.833       0.222       0.0011       -5.0024       0.0001       0.2122       0.009         57858.4545       -9.7078       0.0027       10.333       0.232       0.0010       -4.996       0.0001       0.2051       0.009         57861.4145       -9.7003       0.0039       19.5       0.2341       0.0017       -5.0434       0.0001       0.2229       0.012
57858.4545       -9.7078       0.0027       10.333       0.232       0.0010       -4.996       0.0001       0.2051       0.009         57861.4145       -9.7003       0.0039       19.5       0.2341       0.0017       -5.0434       0.0001       0.2229       0.012
57861.4145 -9.7003 0.0039 19.5 0.2341 0.0017 -5.0434 0.0001 0.2229 0.012
57890.4053 -9.697 0.0026 13.5 0.2314 0.0009 -4.9607 0.0001 0.1997 0.008
57891.3779 -9.6905 0.0026 10 0.2285 0.0009 -4.9447 0.0001 0.2038 0.008
58071.6969 -9.6988 0.0031 15 0.2358 0.0012 -4.9848 0.0001 0.2123 0.010
58073.6999 -9.6926 0.0026 9.833 0.2326 0.0010 -4.9674 0.0001 0.2074 0.009
58074.6453 -9.6911 0.0027 21 0.2421 0.0010 -4.9242 0.0001 0.2085 0.009
58076.6457 -9.7075 0.004 3.167 0.233 0.0018 -4.9704 0.0001 0.2162 0.013
58078.6855 -9.6967 0.0034 2 0.2365 0.0014 -4.9643 0.0001 0.2133 0.011
58090.7094 -9.6895 0.0032 3.333 0.2317 0.0014 -4.941 0.0001 0.2131 0.010
58091.6594 -9.6944 0.003 4.333 0.2339 0.0012 -4.9547 0.0001 0.2121 0.010
58092.6222 -9.677 0.0031 7.833 0.2373 0.0013 -4.9128 0.0001 0.2173 0.010
58111.6548 -9.6941 0.0025 15 0.254 0.0010 -4.8508 0.0001 0.2127 0.009
58129.7054 -9.7063 0.0043 0.333 0.2243 0.0019 -4.9616 0.0001 0.2457 0.014
58130.6467 -9.6992 0.0029 14.667 0.2311 0.0011 -4.9647 0.0001 0.2151 0.001
58131.6165 -9.6911 0.0028 3.333 0.2299 0.0011 -4.9829 0.0001 0.211 0.009
58136.5933 -9.6916 0.0032 8.833 0.2296 0.0014 -4.9599 0.0001 0.2241 0.011
58142.6058 -9.6874 0.0026 11.167 0.2363 0.0010 -4.9272 0.0001 0.2125 0.009
58185.4633 -9.6842 0.0027 4.833 0.2277 0.0010 999.99 0.0001 0.215 0.009
58186.4198 -9.6977 0.0026 8 0.2313 0.0010 999.99 0.0001 0.2103 0.008
58213.5248 -9.7063 0.003 15.833 0.2405 0.0011 999.99 0.0001 0.2094 0.009
58214.3723 -9.7034 0.0027 11.833 0.2334 0.0010 999.99 0.0001 0.2095 0.009
58215.3927 -9.6859 0.0032 14.833 0.2378 0.0013 999.99 0.0001 0.2147 0.010
58257.4077 -9.6952 0.0032 10.667 0.2226 0.0012 999.99 0.0001 0.2029 0.009
58258.3895 -9.6947 0.0027 5.5 0.2254 0.0010 999.99 0.0001 0.2029 0.009
58262.4213 -9.7012 0.003 11.5 0.2231 0.0011 999.99 0.0001 0.2035 0.009
58263.3966 -9.7051 0.0029 7.667 0.2248 0.0011 999.99 0.0001 0.2006 0.009

# Appendix B: MCMC parameters

In this appendix, we present the parameters probed by the MCMC analysis that was applied to the radial velocities of Gl378.

**Table B.1.** Parameters probed by the MCMC used to fit the RV measurements of GL378. The maximum likelihood solution, median, mode, and standard-deviation of the posterior distribution for each parameter are shown, as well as the 68.27%, 95.45%, and 99.73% confidence intervals. Parameters with priors listed are fitting parameters, while the rest are derived. The prior for each