Ordered Hexagonal Patterns via Notch-Delta Signaling

Eial Teomy^{*} and David A. Kessler[†]

Department of Physics, Bar-Ilan University, Ramat-Gan 52900, Israel

Herbert Levine[‡]

Dept of Physics, Northeastern Univ, Boston MA and Center for Theoretical Biological Physics, Rice University, Houston, TX 77005, U.S.A.

(Dated: July 14, 2020)

Many developmental processes in biology utilize Notch-Delta signaling to construct an ordered pattern of cellular differentiation. This signaling modality is based on nearest-neighbor contact, as opposed to the more familiar mechanism driven by the release of diffusible ligands. Here, exploiting this "juxtacrine" property, we present an exact treatment of the pattern formation problem via a system of nine coupled ordinary differential equations. The possible patterns that are realized for realistic parameters can be analyzed by considering a co-dimension 2 pitchfork bifurcation of this system. This analysis explains the observed prevalence of hexagonal patterns with high Delta at their center, as opposed to those with central high Notch levels. We show that outside this range of parameters, in particular for low cis-coupling, a novel kind of pattern is produced, where high Delta cells have high Notch as well. It also suggests that the biological system is only weakly first order, so that an additional mechanism is required to generate the observed defect-free patterns. We construct a simple strategy for producing such defect-free patterns.

Keywords: Notch/Delta signaling;hexagonal patterns;pattern formation

I. INTRODUCTION

Biological cells can exist in a number of distinct phenotypes, even with a fixed genome. These phenotypes arise via multi-stability of the underlying dynamical network controlling cell behavior and allow cells to take on differentiated roles in overall organism function. It is clear that developmental processes must ensure that these phenotypes arise in the right place and time, i.e., ensure the emergence of functional phenotypic patterns.

A well-studied case of such a system is that of Notch-Delta signaling [1]. Various cells contain Notch transmembrane receptors [2] that couple to Notch ligands such as Delta or Jagged on both the same cell (cis-coupling) and neighboring cells (trans-coupling). Because of the manner by which Notch and Delta inhibit each other (see below), their interaction typically leads to an alternating "salt and pepper" structure. This type of patterning is seen in systems ranging from eyes [3] and ears [4] to intestines [5] and livers [6]. As a general rule, the high Delta cells are the most specialized ones (for example, the photoreceptors [7]) and are surrounded by less differentiated high Notch supporting cells. Parenthetically, changes in the transcriptional regulation utilizing the Delta-alternative Jagged ligand may be crucial for the role of Notch in cancer metastasis [8, 9], but here we focus solely on Delta and its interplay with Notch.

In this paper, we study two aspects of the Notch-Delta system on 2d hexagonal arrays of cells. A motivation for




FIG. 1. Epithelial layer of MDCK cells; reproduced from [10]

this choice is that epithelial layers consist of polygonal cells that roughly form a hexagonal lattice, albeit with some size dispersion and some defects (see Fig. 1). It is worthwhile to first work out how pattern formation works in the more idealized case of the perfect lattice and then afterwards consider possible effects of the irregularities; we do note in passing that some effort has already been devoted to understanding the role of variations in cell size [11]. First we focus on the existence and stability of hexagonal patterns in this geometry, which allows an exact re-writing of the (ordered) pattern-forming problem as a nine-dimensional dynamical system. We numerically construct the phase diagram of the system, showing the variety of patterns that emerge. Many features of this system can be understood by expanding about a

^{*} Current Address: School of Mechanical Engineering, Tel Aviv University, Tel Aviv 69978, Israel

 $^{^{\}dagger}$ kessler@dave.ph.biu.ac.il

[‡] levine.herbert@northeastern.edu

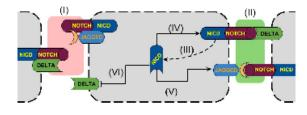


FIG. 2. Schematic showing Delta, Jagged and Notch-NICD complexes on the cell membrane (I). Binding of Notch on one cell to Delta on the other (II) leads to the freeing of the NICD, (III), which in turns leads to the enhancement of Notch (IV) and Jagged (V) (which is irrelevant for our current concerns) and the suppression of Delta (VI).

co-dimension two pitchfork bifurcation. Others can be captured by examining various limiting cases of the parameters. The second aspect concerns mechanisms for ordered patterns to emerge from generic initial conditions. Here we identify a possible role for an initiating wave, similar to what has been seen in at least some biological realizations [12].

The Notch-Delta interaction is an example of juxtacrine (i.e., contact-dependent) signaling. As sketched in Fig. 2, Ligands such as Delta bind Notch receptors and, when this occurs between neighboring cells, leads to the cleavage of the receptor and release of its intracellular domain (NICD). NICD translocates to the nucleus where it transcriptionally up-regulates Notch and downregulates Delta. The ligand-receptor interaction between molecules on the same cell leads to mutual annihilation with no NICD release [13]. The combination of cisannihilation and NICD-mediated trans-repression is responsible for the observed lateral inhibition of Delta [14]. We will use a baseline model [15] of this process involving three concentrations, N (receptor), D (ligand) and I(NICD),

$$\dot{N}_x = \lambda_N H_+(I_x) - N_x \left(k_c D_x + k_t D_x^{\text{ext}}\right) - \gamma N_x$$
$$\dot{D}_x = \lambda_D H_-(I_x) - D_x \left(k_c N_x + k_t N_x^{\text{ext}}\right) - \gamma D_x$$
$$\dot{I}_x = k_t \lambda_I N_x D_x^{\text{ext}} - \gamma_I I_x \tag{1}$$

Here, positions x refer to locations on an hexagonal lattice (see Fig. 3) and the superscript "ext" refers the average over the six nearest neighbor sites of x. The production terms H_{\pm} corresponding to the aforementioned transcriptional regulation are taken to be Hill functions,

$$H_{+}(I) = 1 + \frac{k_{H}I^{n_{+}}}{I^{n_{+}} + s_{0}^{n_{+}}}; \qquad H_{-}(I) = \frac{s_{0}^{n_{-}}}{I^{n_{-}} + s_{0}^{n_{-}}} \quad (2)$$

such that $H_{\pm}(0) = 1$ and H_{+} is an increasing function that saturates at $1+k_{H}$, while H_{-} is a decreasing function that decays to 0 with increasing *I*. We define a typical set of parameters taken from the literature [16]: $\gamma = 0.1$. $\gamma_{I} = 0.5$, $n_{+} = n_{-} = 2$, $k_{c} = 0.1$, $k_{t} = 0.04$, $\lambda_{I} =$ 1, $k_{H} = 1$, $s_{0} = 1$, and primarily focus on the role of

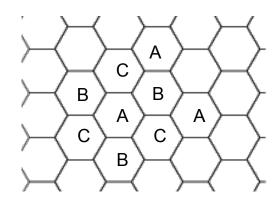


FIG. 3. Hexagonal lattice showing the three hexagonal sublattices, where each A cell is surrounded by 3 B and 3 C cells, each B by 3 A and 3 C, and each C by 3 A and 3 B.

 λ_N and λ_D . Nevertheless, we will also have occasion to investigate the effects of changing k_H and k_t .

II. UNIFORM PATTERNS AND THE REGION OF INSTABILITY

We start by considering the simplest type of solution for this system of equations, namely one which is spatially uniform. In general, solving for such a solution requires the simultaneous solution of three nonlinear equations for N_0 , D_0 and I_0 . In Appendix A, we show that one can reduce the problem to the solution of one rather complicated equation for I_0 ; this is given as Eq. A5. For general values of the parameters, this last equation must be solved numerically.

We can gain some analytic insight into the solution space by considering various limiting cases (for full details see Appendices B and C). One convenient such case is that of large λ_D . In that limit, we expect D_0 to be large, which then forces N_0 to be small to satisfy the condition arising from the last of Eqns. 1,

$$k_t \lambda_I N_0 D_0 = \gamma_I I_0$$

From the Notch equation, we have in this limit

$$N_0 = \frac{\lambda_N H_+(I_0)}{(k_c + k_t)D_0}$$

which then immediately leads to the condition

$$I_0 = \mathcal{R}(I_0) \equiv \frac{k_t \lambda_N (1 + k_H \frac{I_0^2}{1 + I_0^2})}{\gamma_I k_0}.$$
 (3)

with $k_0 \equiv k_c + k_t$ and where we have specialized to the case of Hill functions with $n_{\pm} = 2$. From this equation we can determine when there is a unique solution versus when multiple solutions exist. The details of this calculation are presented in Appendix D. For our purposes here, we note that the range of parameters for which there is a

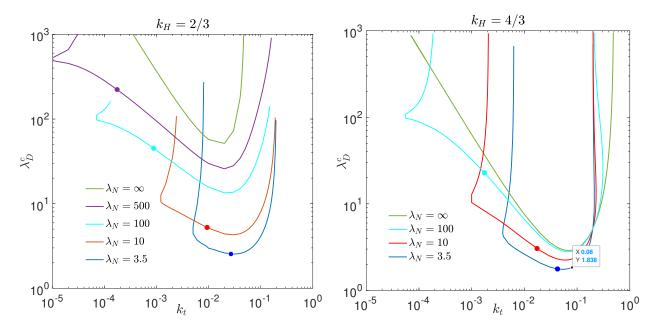


FIG. 4. The onset of the uniform state instability, giving the critical value of λ_D varying k_t , for a sequence of (large) values of λ_N ; the plots of the left, right correspond to $k_H = 2/3$, 4/3. All other parameters are as stated in the text: $\gamma = 0.1$, $\gamma_I = 0.5$, $n_+ = n_- = 2$, $k_c = 0.1$, $\lambda_I = 1$, $s_0 = 1$.

unique uniform solution ranges over all reasonable values of the system parameters.

We are interested here in hexagonal patterns on our hexagonal lattice. These patterns arise as the uniform state becomes unstable with respect to spatially varying perturbations. In fact, our numerical experiments on Eq. (1) indicate that the first instability of the uniform state for the set of parameters above is almost always to a hexagonal mode, as that arrangement maximizes the average number of "satisfied" nearest neighbor inhibitory interactions. This is of course a consequence of studying the model on a hexagonal grid, as motivated by the biological application. Then, the immediate question is where in parameter space the uniform state is unstable to a hexagonal pattern. The condition for this is presented in Eq. (A7) in Appendix A. The region of instability in the k_t , λ_D plane is presented for various values of λ_N , both for $k_H = 2/3$ in the left panel of Fig. 4 and for $k_H = 4/3$ in the right panel. For each value of λ_N considered, the unstable region is that above the corresponding curve, i.e. $\lambda_D > \lambda_D^c(k_t)$. For each value of λ_N , the value of λ_D^c diverges at two values of k_c , with the instability only possible between these two values. For $k_H = 2/3$, the curve $\lambda_D^c(k_t)$ doubles back on itself for low k_t , but not near the upper limiting value of k_c , whereas for $k_H = 4/3$, this doubling back happens on both sides. This qualitative change in behavior is explained in Appendix C, and occurs at $k_H = 1$. Clearly wherever there is a hexagonal instability, a hexagonal solution exists. However, as we shall see, there is also the possibility of coexistence of a stable uniform solution with a hexagonal solution, so that hexagonal solutions extend outside the region of linear instability of the uniform state.

III. HEXAGONALLY ORDERED PATTERNS

We now turn to the construction of hexagonally ordered patterns whose existence (but not stability) is guaranteed by the linear instability discussed above. These patterns are invariant under translation with vectors $\pm 6\hat{x}, \pm 3\hat{x} \pm 3\sqrt{3}\hat{y}$ where \hat{x} and \hat{y} are unit vectors along the coordinate axes and the unit of length is 1/2 the length of one of the hexagonal sides. From Fig. 3, it is clear that the fields everywhere are completely determined by their values on three sub-lattices that we have labeled A, B and C. This means that the entire problem of hexagonally ordered pattern structure (and their stability with respect to modes invariant under translation of the A-B-C unit cell) is reduced to nine coupled ODE's.

This exact mapping is very different than what occurs for more traditional pattern formation problems [17] such as for example for convection rolls [18], where the reduction to a set of ODE's is valid only as an approximation near the bifurcation point. This ODE reduction has been performed previously by Negrete and Oates [19] for their simple one-field model of the Notch-Delta system (see below for details on this model), and here it is essential for our analysis of the full realistic model, especially away from the region of the bifurcation. As already shown, at fixed λ_N , the uniform solution with the fields taking on the same values on all three sublattices becomes unstable for $\lambda_D > \lambda_D^U(\lambda_N)$ via a transcritical bifurcation, i.e. an intersection with a nonuniform solution. On this new branch, the respective values of the fields on two sublattices (say B and C) are identical, differing from the values on the remaining (in this case, A)

sublattice. This hexagonally structured solution has a 6-fold hexagonal symmetry about any site on the different (here, A) sublattice. The bifurcation is transcritical in general, because of the lack of any symmetry between positive and negative deviations of the fields from their uniform values. As already mentioned and unlike convection, the transition to rolls does not take place at the same parameter value as that to hexagons as the roll pattern necessarily has a different wavelength on the lattice; hence rolls do not compete with hexagons, at least near the bifurcation. For completeness, the 6 coupled equations that govern these ordered hexagonal patterns are given explicitly in Appendix E

IV. THE PITCHFORK BIFURCATION AND ITS UNFOLDING: THE NEGRETE-OATES MODEL

To understand the nature of the origin of hexagonal patterns in a hexagonal lattice system, Negrete and Oates [19] introduced a simple one-field model containing the same type of instability. The model is given by

$$\dot{u}_n = -u_n - \gamma u_n^3 + \Omega_0 + \epsilon u_{ext} \tag{4}$$

where again u_{ext} is the average of u on the 6 nearestneighbor sites. For sufficiently negative ϵ , this model has a lattice analog of a negative diffusion constant and hence become unstable to hexagonal patterns. On the three sites of the unit cell introduced above, this system reduces to

$$\dot{A} = -A - \gamma A^3 + \Omega_0 + \epsilon (B+C)/2$$

$$\dot{B} = -B - \gamma B^3 + \Omega_0 + \epsilon (A+C)/2$$

$$\dot{C} = -C - \gamma C^3 + \Omega_0 + \epsilon (A+B)/2$$
(5)

They noted the presence of a pitchfork bifurcation at a specific value of the parameters, namely $\epsilon_{\rm PF} = -2$, $\Omega_{\rm PF} = 0$. The latter is directly dictated by the symmetry $u \leftrightarrow -u$ of the equations, which of course only is present at $\Omega_0 = 0$. It is useful to go through the exercise of working out the bifurcation analysis for this model, as the algebraic structure of our three-field more biologically realistic model is quite similar in structure but more complicated in detail.

The homogeneous stationary state $A = B = C \equiv H$ satisfies

$$0 = -H - \gamma H^3 + \Omega_0 + \epsilon H \tag{6}$$

with solution $H \approx \Omega_0/(1-\epsilon)$ for small Ω_0 . At the critical value $\epsilon_c = -2 - 6\gamma H^2$, the stability matrix around the homogenous solution has two zero modes, $(\delta A, \delta B, \delta C) = (-2, 1, 1)$ and (0, 1, -1) and the nonzero mode (1, 1, 1), with eigenvalue -3. We will be carrying out a weakly-nonlinear analysis in the neighborhood of the co-dimension two pitchfork bifurcation.point. To ob-

tain this, we write

$$A = H - 2C_1 + \delta_2$$

$$B = H + (C_1 + C_2) + \delta_2$$

$$C = H + (C_1 - C_2) + \delta_2$$
(7)

where C_1 and C_2 are the $\mathcal{O}(\Omega_0)$ amplitudes of the zero modes, and δ_2 is an $\mathcal{O}(\Omega_0)^3$ correction. Writing $\epsilon = \epsilon_c + \Delta \epsilon$, where $\Delta \epsilon$ is $\mathcal{O}(\Omega_0)^2$, and expanding to third order in Ω_0 , we obtain three equations for the time-dependent amplitudes C_1 and C_2 (which vary on the slow time scale Ω_0^2) and δ_2 . Eliminating δ_2 , we find the two amplitude equations

$$\dot{C}_1 = \frac{-C_1 \Delta \epsilon}{2} - 3\gamma C_1^3 - \gamma C_1 C_2^2 + \gamma H (3C_1^2 - C_2^2)$$
$$\dot{C}_2 = \frac{-C_2 \Delta \epsilon}{2} - \gamma C_2^3 - 3\gamma C_1^2 C_2 - 6\gamma H C_1 C_2 \tag{8}$$

where the time derivatives refer to variation on the aforementioned slow time scale. It is easy to see that all the terms in our equations are $\mathcal{O}(\Omega_0)^3$.

We start by looking for time-independent solutions of these equations. One stationary state of the system is the original homogeneous state with $C_1 = C_2 = 0$. There is a pair of solutions with $C_2 = 0$, with C_1 satisfying the quadratic equation

$$0 = -\frac{\Delta\epsilon}{2} + 3\gamma H C_1 - 3\gamma C_1^2 \tag{9}$$

These two solutions emerge from a saddle-node bifurcation occurring at $C_1 = H/2$, $\Delta \epsilon = 3\gamma H^2/2$. This lies on the stable side of the transition and thus the saddle node bifurcation precedes the instability of the homogenous state as ϵ is decreased. As $\Delta \epsilon$ further decreases from its saddle-node value, one of the solution branches has increasing C_1 , while the other approaches $C_1 = 0$, i.e., the homogeneous solution, intersecting it at $\Delta \epsilon = 0$, the location of the homogeneous instability. It then crosses over to $C_1 < 0$, so that here it has "polarity" opposite to that of the other branch emerging from the saddle-node bifurcation that had $C_1 > 0$ and increasing.

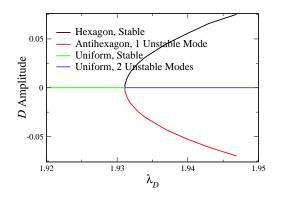
There are other stationary solutions, having $C_2 \neq 0$. Solving the $C_2 = 0$ equation for C_2 and substituting in the $\dot{C}_1 = 0$ equation yields $C_1 = -x/2$, where x is the value obtained above for C_1 when $C_2 = 0$. Substituting this back into the equation for C_2 then reveals $C_2 = \pm 3x/2$. For these solutions, the leading order value of A - H is $-2C_1 = x$, which was the leading order value of B - H = C - H in our original solution. In addition, either B - H or C - H (depending on the sign of C_2) equals x as well, with the other equalling -2x, which was the value of A - H in the original solution. Thus, all these new solutions are simply the previous solutions translated to be centered on B or C, instead of A. At the linear level, these new solutions are the linearly combinations $-1/2[(-2,1,1)\pm 3(0,1,-1)]$ of the two zero modes of the homogeneous solution. This crossing of this inhomogeneous solutions with the original homogeneous solution represents a two dimensional transcritical bifurcation of the homogeneous solution; two-dimensional here because of the two zero modes of the homogeneous solution. Precisely at $\Omega_{\rm PF}$, i.e., $\Omega_0 = 0$, the saddle node merges with the transcritical point and the two branches meet symmetrically at $\Delta \epsilon = 0$, i.e., $\epsilon_{\rm PF}$, as indicated by the vanishing of the term linear in C_1 in Eq. (9).

We can also easily calculate the stability spectrum of the non-trivial patterned states of this reduced system. The homogeneous solution has a degenerate pair of modes, with growth rates $\Omega_1 = \Omega_2 = -\Delta \epsilon/2$, so that is stable below the transition, $\Delta \epsilon > 0$ and unstable above. Focusing on the $C_2 = 0$ inhomogeneous solution, it has two eigenvalues, $\Omega_1 = 3\gamma C_1 (H - 2C_1)$ and $\Omega_2 = -9\gamma C_1 H$. From this we can see that (for $\Omega_0 > 0$) on the positive branch both modes are stable. Ω_1 crosses 0 at the saddle node, and on the second branch we have 1 stable and one unstable mode. When the second of the non-uniform branches crosses the homogeneous solution at the transcritical point, both Ω 's cross zero and we remain with one stable and one unstable mode, switched compared to those on the previous side. The story for the other, shifted, solutions is of course the same. This picture is more intricate than for the standard co-dimension one pitchfork, where the stable solution on one side of the bifurcation gives rise to one unstable and two symmetryrelated stable solutions on the other side.

V. THE PITCHFORK BIFURCATION AND ITS UNFOLDING: THE BIOLOGICAL NOTCH-DELTA MODEL

The shared symmetry structure with the Negrete-Oates model above suggests and numerical exploration of Eq. (1) confirms that our more realistic Notch-Delta system also possesses a co-dimension 2 pitchfork bifurcation. For our standard parameters the pitchfork occurs at at $\lambda_N^{PF} = 2.7582488, \, \lambda_D^{PF} = 1.93112.$ Specifically, for λ_N^{PF} , as is the case for general λ_N , only the uniform solution exists for $\lambda_D < \lambda_D^U$ and it is stable. At $\lambda_D^U = 1.93112$, two additional solutions are born, one a "hexagon" (by definition, a solution where high D is surrounded by high N) and one an "anti-hexagon" (high N surrounded by high D). What is interesting is that this point occurs not only for physically possible (i.e. positive) values of the parameters, but within the range of parameter values determined (at least roughly) by experiment [13]. Thus the unfolding of the bifurcation gives us detailed information about the pattern formation possibilities realizable in real physiological settings.

Many of the features in the vicinity of the pitchfork bifurcation of the Negrete-Oates model carry over into our more complicated system. Specifically, it can directly be shown by numerical analysis of the 9-dimensional reduced system that the uniform state has 2 (degenerate) unstable modes above the critical λ_D . The emerging hexagon



Imperfect Bifurcation, $\lambda_N = 3.5$

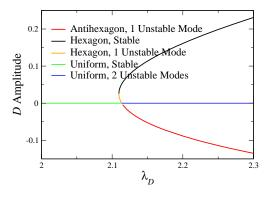


FIG. 5. Bifurcation diagrams: A) for the critical $\lambda_N^{PF} = 2.7582488$ for which there is a pitchfork bifurcation; B) For $3.5 = \lambda_N > \lambda_N^{PF}$ where there is an imperfect bifurcation.

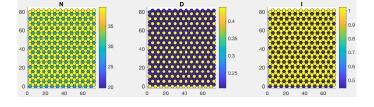


FIG. 6. A stable hexagon solution for $\lambda_N = 3.5$, $\lambda_D = 2.3$.

branch is stable, whereas the anti-hexagon has one unstable mode. The instability is with respect to a mixed mode (defined as a mode with all three sublattices having different values) which converts the anti-hexagon to a shifted hexagon. This overall structure is shown in Fig. 5 A, and indeed recapitulates the structure determined for the Negrete-Oates model via the amplitude equation analysis.

At all other values of λ_N , the pitchfork breaks up into a transcritical bifurcation and a saddle-node (see Fig. 5B), also as in the Negrete-Oates model. Again by direct numerical solution, we find that for $\lambda_N > \lambda_N^{PF}$, the uniform solution undergoes a transcritical bifurcation with a unstable anti-hexagon (with respect to a mixedmode perturbation) on the high λ_D side and an unstable (with respect to a pure-mode) hexagon on the low λ_D side. The unstable hexagon then undergoes a saddlenode bifurcation, rendering the hexagon stable; this stable branch then continues on as λ_D increases. For λ_D smaller than the saddle-node value, no patterned solution exists. Hence, there exists a range of parameters for which a stable hexagon coexists with the stable uniform solution, a range which widens as λ_N increases; we will return to this point below. For example, for $\lambda_N = 3.5$, the transcritical bifurcation in which the uniform state goes unstable is at $\lambda_D = 2.11356$, whereas the saddle node bifurcation is at $\lambda_D = 2.1097$. An example of a stable hexagon solution for $\lambda_N = 3.5$, $\lambda_D = 2.3$ is shown in Fig. 6.

A similar bifurcation structure appears for $\lambda_N < \lambda_N^{PF}$, where now the stable hexagon lies to the right of the transcritical point and the unstable anti-hexagon lies to the left, and it is the one that undergoes a saddle-node bifurcation (see Fig. 7A). The anti-hexagon is born with 1 unstable mode at the transcritical point and turns stable at the saddle-node bifurcation. However, unlike what happened in the Negrete-Oates model, citeNegrete, the stable anti-hexagon branch loses stability to a mixedmode perturbation; this instability leads to a new pitchfork bifurcation, which is a result of the B/C symmetry breaking. The hexagon, on the other hand, is born with one unstable mode and subsequently becomes stable, also as a result of a mixed-mode pitchfork bifurcation. An overall diagram of the stable phases as a function of the two parameters λ_N and λ_D is presented in Fig. 7B The mixed-mode solution branch arising from the hexagon bifurcation is the same solution which arises from the anti-hexagon bifurcation. For example, at $\lambda_N = 2$, the hexagon becomes stable at $\lambda_D = 2.0477$ and the antihexagon becomes unstable at $\lambda_D = 2.056$. Thus, there is a very small coexistence region between the hexagon and anti-hexagon solutions. Again, the only solution that survives stably to higher values of λ_D is the hexagon. This is in accord with the general biological rule given above that the high Delta cells are surrounded by high Notch cells sufficiently far from λ_N^{PF} and its associated λ_D^U . From the physics perspective, the explicit lack of symmetry between Notch and Delta as reflected in this model is not eliminated by working close to the co-dimension two bifurcation since the accidental symmetry at this point affects only the leading order term in the amplitude equation, not any of the higher-order ones. This feature is not captured by the simpler one-field model where the model has an exact symmetry at $\Omega_0 = 0$.

We can again use weakly non-linear bifurcation theory to flesh out these numerical findings, working in the immediate vicinity of the pitchfork bifurcation, The bifurcation analysis for this more complicated system of 9 equations can be performed, and after eliminating the

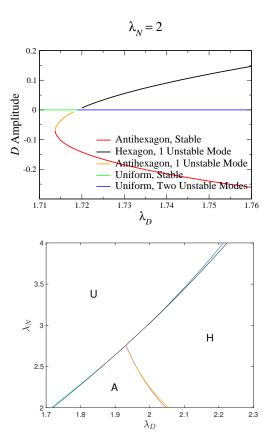


FIG. 7. A. Bifurcation diagram for $2.0 = \lambda_N < \lambda_N^{PF}$. B. Phase diagram in the λ_D , λ_N plane indicating stable phases: U (uniform), H (hexagon), A(anti-hexagon) regions; the red line corresponds to the mixed-mode instability. Note that there are very tiny, almost invisible (on this scale), regions of two-phase coexistence that exist between lines delineating boundaries of the strictly monophase regions; see, for example, the separation between two lines, corresponding to the loss of stability of the U (rightmost, black) and H (leftmost, blue) states, at the top right. All other parameters are standard.

seven fast modes (as opposed to just one previously), we get a set of amplitude equations the two slow modes, parameterized by $\delta_{B,C} = N_{B,C} - N_0$, where N_0 is the homogeneous Notch level. Doing this, we get exactly the same bifurcation equations structure as in Eq. 8 with the role of the symmetry breaking parameter Ω_0 played by $\delta \equiv \lambda_N - \lambda_N^{PF}$ and the role of the other bifurcation parameter $\Delta \epsilon$ replaced by $\epsilon \equiv (\lambda_D - \lambda_D^c)$ where λ_D^c is the location of the instability of the homogeneous solution. Near λ_N^{PF} ,

$$\lambda_D^c \approx 1.931 + 0.262\delta - 0.0236\delta^2 + 0.000676\delta^3 \qquad (10)$$

so that λ_D^c increases with λ_N . We can write the final amplitude equations as

$$\dot{C}_1 = \alpha C_1 + \sigma (3C_1^2 - C_2^2) + \mu C_1 (3C_1^2 + C_2^2)$$

$$\dot{C}_2 = \alpha C_2 - \sigma (6C_1C_2) + \mu C_2 (C_2^2 + 3C_1^2)$$
(11)

In term of these bifurcation parameters δ and ϵ , the amplitude equation coefficients are

$$\alpha = 0.04440 \epsilon; \ \sigma = 0.000382 \delta; \ \mu = -0.0003063.$$
 (12)


This system is of course identical in structure to that we received in the Negrete-Oates model. The new information is the connection of the perturbations C_1 , C_2 to the deviations from homogeneity of the physical fields N, D, and I.

The analysis of these equation thus follows directly from our previous analysis. Here, the saddle-node point is at $\epsilon = -0.00807 \,\delta^2$, again below the transition, with $C_1^{SN} = 0.6244 \,\delta$, so that for $\delta > 0$ the B and C sites has high Notch, so that the A site has low Notch. From the solution for the fast modes, we have $D_A = D_0 + 0.0276 C_1$, so the A site has high Delta. Thus the saddle-node solution is what we entitle a "hexagon" solution, which of course a distinction that is meaningless in the onefield model. On the other side of the transcritical point, C_1 changes sign, and so the A site there has low Notch and high Delta, i.e. an anti-hexagon. For $\delta < 0$, i.e. $\lambda_N < \lambda_N^{PF}$, things are reversed, and the saddle node has $C_1 < 0$, so that the saddle-node solution is an antihexagon, and the solution on the other side of the transcritical point is a hexagon. This is of course consistent with our detailed numerical findings.

Checking the stability, both homogeneous modes have growth rate α , and so are stable for $\lambda_D < \lambda_D^c$ and unstable above the transition. For the $\delta > 0$ hexagon, one mode, with growth rate Ω_1 is stable on the upper branch $C_1 > C_{1,SN}$ and unstable for C_1 below the saddle node. The other mode, with growth rate Ω_2 is stable both above and below the saddle node. Thus, the hexagon on the upper branch is stable and on the lower branch is once unstable. Across the transcritical point, the two modes switch signs, and the antihexagon also has one unstable mode. For $\delta < 0$ on the other hand, the bottom antihexagon is stable and the top antihexagon and the hexagon are once unstable. Precisely at $\lambda_N = \lambda_N^{PF}$, Ω_1 and Ω_2 both vanish and one has to go to higher order to see that the antihexagon is the unstable solution. Also, the instability of the anti-hexagon to the mixed mode is not present to this order of the amplitude equation analysis.

VI. EXOTIC SOLUTIONS

The aforementioned exact mapping of the ordered pattern equations to a coupled ODE system allows as well for the analytic understanding of a surprising type of pattern not heretofore investigated. If we solve our system at a low value of $k_c = 10^{-4}$, with $\lambda_N = 3.5$, $\lambda_D = 10$ and all other parameters at standard values, we find a hexagonal structure with $N_A = 52.7 > N_B = 51.0$, while as usual $D_A = 0.558 > D_B = 0.215$. We refer to this type of solution as "high-high", as cells with high Delta



40

20

ž

FIG. 8. Phase diagram in the k_c , λ_D plane showing the transition from the uniform state (low λ_D to hexagonal patterns (Saddle-Node Line) as well as the smooth change from the normal to the high-high pattern. $\lambda_N = 3.5$. All other parameters standard.

also have high Notch. However, we did not find any evidence for this possibility over the range of cis-inhibition parameters proposed by Sprinzak, et al. for typical developmental processes; this is shown in a numerically computed phase diagram (Fig. 8). To better understand this diagram, we show in Appendix F how one can analytically derive the boundary between regular hexagons and high-high solutions in the large λ_D limit. Specifically, an accurate approximation for the vertical line in the figure is $k_c^* = k_t/2(1 + k_H)$, which equals 0.01 with our typical choices. This result shows that hexagonal patterns are not dependent on having high cis-inhibition but that the anti-correlation between Delta and Notch cannot be taken for granted in its absence.

VII. INITIAL VALUE PROBLEM

The existence of stable ordered hexagons leaves open the question of how these patterns can be generated in the noisy biological system with plausible initial conditions [20, 21]. In particular, it is easy to check numerically that, starting with no pattern for a set of parameters for which the uniform state is linearly unstable, the presence of noise, either in the initial data or in the time evolution, will lead to disordered states with many domain boundaries between hexagon patterns centered on different sublattices. One way out is based on the fact we have shown above that there could exist a parameter range for which there is a subcritical bifurcation to stable hexagons in which case a local perturbation which nucleates the pattern can spread in an ordered manner; this is a standard scenario in many non-living systems [17]. Crucially, the bifurcation analysis suggests that for biological systems studied to date, there is no significant range of physiologically relevant parameters where propagation would occur into a metastable state. Intuitively, we believe that most biological systems exhibit insufficient parameter control and too high a level

of stochasticity for this to be a robust strategy. In some, coupling to additional components could alter the bistability range. There could also be more complex biological mechanisms that, for example, would provide downstream checks that prevent neighboring cells from both developing the same phenotype even if there is some initial defect in the Notch-Delta structure [22].

A more physics-based possibility is that the system is not put all at once into the unstable state. Rather, we imagine that the system is initially in a regime of parameter space for which the uniform state is stable. Then some external mechanism induces a propagating wave, behind which the parameters are in the unstable region. To exhibit this possibility, we assume that only λ_D is affected by this wave, and $\lambda_D = 2$ ahead of the wave and $\lambda_D = 3.5$ behind the wave. We do not concern ourselves here with the origins or dynamics of this initiation wave, and rather choose a standard *tanh* waveform, and vary the wave speed v. In this regard, our suggestion differs from that of Ref. [23, 24], who start with a bistable system with two uniform states - in our proposal, the bistable dynamics is not intrinsically related to the Notch-Delta dynamics. In Fig. 9, we show a pair of simulations of our model augmented by quenched noise. The wave in λ_D propagates radially outward from an initial point creating an expanding region inside of which the system exhibits Notch-Delta patterning. At large v, the parameter shift is essentially instantaneous over a large spatial region and the noise nucleates incommensurate patterns in different parts of the lattice, leading to obvious defects. If the parameter wave is slowed down, the leading edge of the pattern has sufficient time to align itself with the preceding rows before having to itself act as a template for the next radial row. One can do this as well in a planar geometry, as is suggested by some biological data [3]. In some sense, all we have done is transfer the problem to one of creating a bistable system responsible for the parameter dependence. But, we assert that this is relatively easy to accomplish and that decoupling the patterning aspect from the bistable aspect (i.e., the Notch system is not bistable at the physiological parameters) is a robust approach to the elimination of defects.

VIII. SUMMARY

In conclusion, we have studied the problem of ordered pattern formation for the realistic Notch-Delta system by mapping it to a 9 degree of freedom ODE system. This mapping facilitates both numerical and analytical progress. We have shown how the presence of a pitchfork bifurcation value λ_N^{PF} close to the physical relevant parameter range organizes the high-Delta centered hexagon pattern as well as the high-Notch centered antihexagon pattern and guarantees that the former is the generic stable structure. Thus, models built on our current understanding of molecular mechanisms do help explain this recurring feature of tissue development. The importance




FIG. 9. The pattern (of D, the patterns of N and I are similar) created by a radially propagating initiation wave raising λ_D from its initial value of 2 to a final value of 3.5. Left panel: The system before the arrival of the wave. The bulk variation in D is caused by a quenched 3 percent Gaussian variation in k_t from cell to cell. Middle panel: The ordered pattern resulting from a slow (v = 0.015 cells/s) initiation wave. Right panel: The multi-domain structure resulting from a fast (v = 0.05 cells/s) initiation wave. $\lambda_N = 3.5$.

of this is highlighted by the fact that outside the physical range of parameters, alternative correlations between Notch and Delta are possible. Furthermore, we have seen that creating a perfect pattern is a significant challenge in the vast majority of parameter space where the transition from the uniform state to the patterned state is second order. Lastly, we demonstrated that coupling a parameter to an initiation wave could provide a way to meet this challenge.

ACKNOWLEDGMENTS

ET and DAK acknowledge the support of the United States-Israel Binational Science Foundation, Grant no. 2015/619. HL acknowledges the support of the NSF grant no. PHY-1605817. ET acknowledges useful conversations with David Sprinzak.

- [1] E. R. Andersson, R. Sandberg, and U. Lendahl, Development 138, 3593 (2011).
- and E. Renard, BMC Evolutionary Biology 9, 249 (2009).
- [2] E. Gazave, P. Lapébie, G. S. Richards, F. Brunet, A. V. Ereskovsky, B. M. Degnan, C. Borchiellini, M. Vervoort,

[3] S. Artavanis-Tsakonas, K. Matsuno, and M. E. Fortini, Science 268, 225 (1995).

- [4] J. Neves, G. Abelló, J. Petrovic, and F. Giraldez, Development, Growth & Differentiation 55, 96 (2013).
- [5] K.-Y. Chen, T. Srinivasan, K.-L. Tung, J. M. Belmonte, L. Wang, P. K. L. Murthy, J. Choi, N. Rakhilin, S. King, A. K. Varanko, *et al.*, Molecular Systems Biology **13**, 927 (2017).
- [6] K. B. Kaylan, I. C. Berg, M. J. Biehl, A. Brougham-Cook, I. Jain, S. M. Jamil, L. H. Sargeant, N. J. Cornell, L. T. Raetzman, and G. H. Underhill, eLife 7, e38536 (2018).
- [7] M. Fanto and M. Mlodzik, Nature 397, 523 (1999).
- [8] M. Boareto, M. K. Jolly, A. Goldman, M. Pietilä, S. A. Mani, S. Sengupta, E. Ben-Jacob, H. Levine, and J. Onuchic, J. of the Royal Society Interface 13, 20151106 (2016).
- [9] H. Zhu, X. Zhou, S. Redfield, J. Lewin, and L. Miele, American J. of Translational Research 5, 368 (2013).
- [10] S.-Z. Lin, S.-L. Xue, B. Li, and X.-Q. Feng, Journal of the Mechanics and Physics of Solids 112, 650 (2018).
- [11] O. Shaya, U. Binshtok, M. Hersch, D. Rivkin, S. Weinreb, L. Amir-Zilberstein, B. Khamaisi, O. Oppenheim, R. A. Desai, R. J. Goodyear, *et al.*, Developmental cell **40**, 505 (2017).
- [12] F. Corson, L. Couturier, H. Rouault, K. Mazouni, and F. Schweisguth, Science **356**, eaai7407 (2017).
- [13] D. Sprinzak, A. Lakhanpal, L. LeBon, L. A. Santat, M. E. Fontes, G. A. Anderson, J. Garcia-Ojalvo, and M. B. Elowitz, Nature 465, 86 (2010).
- [14] J. R. Collier, N. A. Monk, P. K. Maini, and J. H. Lewis, J. of Theoretical Biology 183, 429 (1996).
- [15] P. Formosa-Jordan and D. Sprinzak, in Notch Signaling (Springer, 2014) pp. 285–310.
- [16] M. Boareto, M. K. Jolly, M. Lu, J. N. Onuchic, C. Clementi, and E. Ben-Jacob, Proc. Nat'l. Acad. Sci. (USA) 112, E402 (2015).
- [17] M. C. Cross and P. C. Hohenberg, Reviews of Modern Physics 65, 851 (1993).
- [18] F. Busse, Reports on Progress in Physics 41, 1929 (1978).
- [19] J. Negrete, Jr. and A. C. Oates, Phys. Rev. E 99, 042417 (2019).
- [20] O. Barad, D. Rosin, E. Hornstein, and N. Barkai, Sci. Signal. 3, ra51 (2010).
- [21] D. S. Glass, X. Jin, and I. H. Riedel-Kruse, Phys. Rev. Lett. **116**, 128102 (2016).
- [22] O. Barad, E. Hornstein, and N. Barkai, Current Opinion in Cell Biology 23, 663 (2011).
- [23] M. W. Pennington and D. K. Lubensky, The European Physical Journal E 33, 129 (2010).
- [24] D. K. Lubensky, M. W. Pennington, B. I. Shraiman, and N. E. Baker, Proc. Nat'l. Acad. Sci. (USA) **108**, 11145 (2011).

Appendix A: Uniform State Reduction to a Single Equation

When discussing uniform steady-states, it is convenient to reduce the set of three equations to a single nonlinear equation. For simplicity, we will specialize the following discussion to the case of the Hill coefficients n_{\pm} equal to 2. We first introduce the notation

$$\tilde{\lambda}_N = \lambda_N \left(1 + k_H \frac{I_0^2}{1 + I_0^2} \right);$$

$$\tilde{\lambda}_D = \frac{\lambda_D}{1 + I_0^2}.$$
(A1)

In terms of these, we have

$$N_{0} = \frac{\lambda_{N}}{\gamma + k_{0}D_{0}},$$

$$D_{0} = \frac{\tilde{\lambda}_{D}}{\gamma + k_{0}N_{0}},$$

$$I_{0} = \frac{k_{t}\lambda_{I}}{\gamma_{I}}N_{0}D_{0},$$
(A2)

where we have also introduced

$$k_0 \equiv k_c + k_t. \tag{A3}$$

Solving for N_0 and D_0 yields

$$N_{0} = \frac{-k_{0}\left(\tilde{\lambda}_{D} - \tilde{\lambda}_{N}\right) - \gamma^{2} + \sqrt{\left[k_{0}\left(\tilde{\lambda}_{D} + \tilde{\lambda}_{N}\right) + \gamma^{2}\right]^{2} - 4k_{0}^{2}\tilde{\lambda}_{D}\tilde{\lambda}_{N}}}{2k_{0}\gamma},$$

$$D_{0} = \frac{k_{0}\left(\tilde{\lambda}_{D} - \tilde{\lambda}_{N}\right) - \gamma^{2} + \sqrt{\left[k_{0}\left(\tilde{\lambda}_{D} + \tilde{\lambda}_{N}\right) + \gamma^{2}\right]^{2} - 4k_{0}^{2}\tilde{\lambda}_{D}\tilde{\lambda}_{N}}}{2k_{0}\gamma},$$
(A4)

so that I_0 satisfies

$$I_{0} = \frac{k_{t}\lambda_{I}}{\gamma_{I}} \frac{-k_{0}\left(\tilde{\lambda}_{D} + \tilde{\lambda}_{N}\right) - \gamma^{2} - \sqrt{\left[k_{0}\left(\tilde{\lambda}_{D} + \tilde{\lambda}_{N}\right) + \gamma^{2}\right]^{2} - 4k_{0}^{2}\tilde{\lambda}_{D}\tilde{\lambda}_{N}}}{2k_{0}^{2}} \equiv \mathcal{R}(I_{0}).$$
(A5)

We next consider the stability condition for a hexagonal perturbation, which in line with the Negrete-Oates model has the form $N_A = N_0 + \delta_N$, $N_{B,C} = N_0 - \frac{1}{2}\delta_1$, $D_A = D_0 + \delta_D$, $D_{B,C} = D_0 - \frac{1}{2}\delta_D$, $I_A = I_0 + \delta_I$, $I_{B,C} = I_0 - \frac{1}{2}\delta_I$. The stability matrix \mathcal{M}_U , is then

$$\mathcal{M}_{U} = \begin{pmatrix} -k_{0}D_{0} - \gamma & (-k_{c} + k_{t}/2)N_{0} & \frac{d\lambda_{N}}{dI_{0}} \\ (-k_{c} + k_{t}/2)D_{0} & -k_{0}N_{0} - \gamma & \frac{d\tilde{\lambda}_{D}}{dI_{0}} \\ k_{t}\lambda_{I}D_{0} & -(k_{t}/2)\lambda_{I}N_{0} & -\gamma_{I} \end{pmatrix}$$
(A6)

The instability sets in when $\text{Det}\mathcal{M}_U = 0$, i.e., when

$$k_t \lambda_I D_0 \left[4\gamma + 3(k_0 + k_c) N_0 \right] \frac{d\tilde{\lambda}_N}{dI_0} = 4\gamma_I \gamma \left[\gamma + k_0 \left(D_0 + N_0 \right) \right] + 3\gamma_I N_0 D_0 k_t \left(k_0 + 3k_c \right) + 2\frac{d\tilde{\lambda}_D}{dI_0} k_t \lambda_I N_0 \left(\gamma + 3k_c D_0 \right)$$
(A7)

To derive the condition for the bifurcation point to be a pitchfork, we consider a general nonlinear system of steadystate equations, $f_i(x_j, \mu) = 0$, where the functions f_i depend on the variables x_j and the bifurcation parameter μ . The steady-state at the bifurcation point, μ_0 is denoted $x_{j,0}$. At a slightly shifted value of $\mu = \mu_0 + \Delta \mu$, the solution is given by $x_j = x_{j,0} + \epsilon x_{j,1}$. Expanding the steady-state equation to first order in μ and third order in *epsilon* yields

$$0 = \epsilon \frac{\partial f_i}{\partial x_j} x_{j,1} + \frac{\epsilon^2}{2} \frac{\partial^2 f_i}{\partial x_j \partial x_k} x_{j,1} x_{k,1} + \Delta \mu \frac{\partial f_i}{\partial \mu} + \frac{\epsilon^3}{6} \frac{\partial^3 f_i}{\partial x_j \partial x_k \partial x_l} x_{j,1} x_{k,1} x_{l,1} + \epsilon \Delta \mu \frac{\partial^2 f_i}{\partial x_j \partial \mu} x_{j,1}$$
(A8)

where repeated indices are summed over and all derivatives are evaluated at the unperturbed solution. At the critical point, $x_{i,1}$ is given by the right zero-mode eigenvector of the linear stability operator $\frac{\partial f_i}{\partial x_j}$, $x_{j,1} = x_j^R$. At a pitchfork bifurcation, the second derivative terms have no projection on the zero-mode, so that

$$\frac{\partial^2 f_i}{\partial x_j \partial x_k} x_i^L x_j^R x_k^R = 0.$$
(A9)

The right and left eigenvectors are given by

$$x^{R} = \begin{pmatrix} 4\gamma_{I}(\gamma + k_{0}N_{0}) + 2k_{t}\lambda_{I}N_{0}\frac{d\lambda_{D}}{dI_{0}} \\ -4\gamma_{I}\left(k_{c} - \frac{k_{t}}{2}\right)D_{0} + 4k_{t}\lambda_{I}D_{0}\frac{d\tilde{\lambda}_{D}}{dI_{0}} \\ k_{t}\lambda_{I}D_{0}\left(4\gamma + 6\left(k_{c} + \frac{k_{t}}{2}\right)N_{0}\right) \end{pmatrix}; \qquad x^{L} = \begin{pmatrix} k_{t}\lambda_{I}D_{0}\left(4\gamma + 6\left(k_{c} + \frac{k_{t}}{2}\right)N_{0}\right) \\ -2k_{t}\lambda_{I}N_{0}(\gamma + 3k_{c}D_{0}) \\ 4\gamma^{2} + 4k_{0}\gamma(D_{0} + N_{0}) + 3k_{t}(k_{0} + 3k_{c})D_{0}N_{0} \end{pmatrix}$$
(A10)

Substituting this, the condition for a pitchfork bifurcation reads

$$0 = \frac{d^2 \tilde{\lambda}_N}{dI_0^2} k_t^3 \lambda_I^3 D_0^3 \left[4\gamma + 3(k_0 + k_c) N_0 \right]^3 - 2 \frac{d^2 \tilde{\lambda}_D}{dI_0^2} k_t^3 \lambda_I^3 D_0^2 N_0 (\gamma + 3k_c D_0) \left[4\gamma + 3(k_0 + k_c) N_0 \right]^2 - 8k_t \lambda_I D_0 (\gamma + 3k_c D_0) (2\gamma + 3k_t N_0) \left[2k_t \lambda_I \frac{d \tilde{\lambda}_D}{dI_0} - \gamma_I (2k_c - k_t) \right] \left[k_t \lambda_I N_0 \frac{d \tilde{\lambda}_D}{dI_0} + 2\gamma_I (\gamma + k_0 N_0) \right]$$
(A11)

For completeness, we note that the condition for a saddle-node bifurcation is in general

$$\frac{\partial^3 f_i}{\partial x_j \partial x_k \partial x_l} x_i^L x_j^R x_k^R x_l^R \frac{\partial f_m}{\partial \mu} x_m^L = 3 \frac{\partial^2 f_i}{\partial x_j \partial x_k} x_i^L x_j^R x_k^R \frac{\partial^2 f_m}{\partial x_j \partial \mu} x_m^L x_n^R.$$
(A12)

Using the expressions for the eigenvectors above, one can use this to derive a fairly lengthy expression for the saddlenode condition.

Appendix B: The Large λ_D Limit and the Region of Hexagonal Instability

We showed in the main text the region of hexagonal instability in the k_c , λ_D plane for various λ_N . One striking feature of this diagram is that the phase boundaries become vertical at two critical values of k_c , so that $\lambda_D^c(k_c)$ diverges at these values. We can derive this analytically by solve the steady-state equations in the large λ_D limit.

In this limit, $D_0 \ll 1$ and $N_0 \ll 1$, we have

$$N_0 D_0 = \frac{\tilde{\lambda}_N}{k_0} = \frac{\gamma_I I_0}{k_t \lambda_I} \tag{B1}$$

finite, which provides a closed equation for I_0 . Then, the stability condition Eq. (A7) reduces to

$$\frac{d\ln\tilde{\lambda}_N}{d\ln I_0} = 1 + \frac{3k_c}{2k_0}\frac{d\ln\tilde{\lambda}_D}{d\ln I_0}$$
(B2)

. 10

Doing the algebra, we find that the critical I_0 satisfies the equation

$$3\gamma_I(1+I_0^2)I_0^3 = \lambda_I \lambda_N \left[I_0^2(1+2I_0^2)(1+k_H) - 1 \right]$$
(B3)

This equation typically has two positive roots for I_0 , which when substituted back into Eq. (A5) yields the critical value of $k_0/k_c = 1 + k_t/k_c$. We also see that the critical k_t/k_c only depends on the lumped parameter $\xi \equiv \lambda_I \lambda_N / \gamma_I$ and k_H . For large ξ , things simplify further and we find the solutions

$$I_0 \approx \frac{2}{3}\xi(1+k_H);$$
 $I_0 \approx \frac{1}{2} \left[\sqrt{\frac{k_H+9}{k_H+1}} - 1 \right]^{1/2},$ (B4)

corresponding to

$$\frac{k_t}{k_c} \approx 2; \qquad \frac{k_t}{k_c} \approx \frac{1+k_H}{\xi} \left[\sqrt{\frac{k_H+9}{k_H+1}} - 1 \right]^{1/2}.$$
 (B5)

In Fig. B1, we plot the two solutions for k_t/k_c as a function of λ_N for the standard parameters $k_H = 1$, $\lambda_I = 1$, $\gamma_I = 1/2$. We see that for $\xi \gtrsim 1$, there are two critical values of k_t/k_c , one near 0 and the other near 2, between which the uniform solution is unstable to a hexagonal pattern. This behavior is manifest in the numerical unstable region plotted in Fig. 4 in the main text.

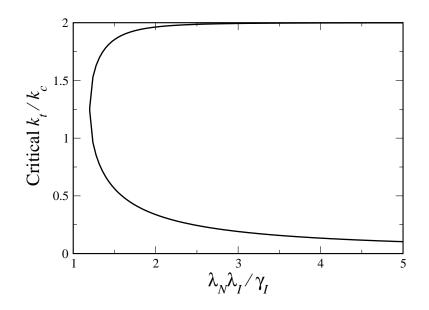


FIG. B1. The two critical values of k_t/k_c as a function of $\xi = \lambda_N \lambda_I/\gamma_I$, for $k_H = 1$ in the large λ_D limit. We see that in line with our analytic calculation, for large x_i , the critical k_t/k_c either approaches 2 or 0.

Appendix C: The Large λ_N Limit and the Region of Hexagonal Instability

Similarly, we can compute the region of hexagonal instability for large λ_N . Here, N_0 is large and D_0 is small, with the product being of order 1:

$$N_0 D_0 \approx \frac{\tilde{\lambda}_D}{k_0} = \frac{I_0 \gamma_I}{k_t \lambda_I} \tag{C1}$$

Then, the stability criterion reads

$$\frac{d\ln\lambda_D}{d\ln I_0} = \frac{3(k_c + k_0)}{2k_0} \frac{d\ln\lambda_N}{d\ln I_0} - 2$$
(C2)

which reduces to

$$1 = \frac{I_0^2}{1 + I_0^2} + \frac{3I_0^2 k_H (k_c + k_0)}{2k_0 (1 + I_0^2) (1 + I_0^2 (1 + k_H))}.$$
(C3)

Eliminating k_t/k_c yields an equation for I_0 in terms of k_H and the lumped parameter $\zeta = \lambda_D \lambda_I / \gamma_I$

$$3I_0^3 k_H = 2 \left[1 + I_0^2 (1 + 2k_H) \right] \zeta \tag{C4}$$

yielding for I_0 ,

$$I_0^2 = \frac{2k_0}{k_c(4k_H - 2) + k_t(k_H - 2)}.$$
(C5)

Substituting this into Eq. (C1) and solving for ζ yields

$$\zeta = \sqrt{2}k_H \frac{k_t + 4k_c}{k_t} \left(\frac{k_t + k_c}{k_c(4k_H - 2) + k_t(k_H - 2)}\right)^{3/2} \tag{C6}$$

This solution, which specifies the critical value of ζ (or λ_D for given λ_I and γ_I) is physical only if $k_c/k_t > (2 - k_H)/2(2k_H - 1)$. This relation, plotted in Fig. 4 for $k_H = 2/3$ and $k_H = 4/3$ shows that ζ decreases from infinity as k_t increases from 0, reaches a minimum and then increases, diverging as k_t/k_c approaches $(2 - k_H)/2(2k_H - 1)$. The graph is similar for all $1/2 \leq k_H < 2$. For $k_H < 1/2$ there is no critical λ_D for large λ_N , whereas for $k_H > 2$, there is a critical λ_D for all k_t/k_c .

It should be noted that our results for large λ_D indicated that that the point of divergence of λ_D is close to $k_t = 2k_c$ for large λ_N . However, our current large λ_N calculation indicates that λ_D diverges at $k_t = [(2 - k_H)/2(2k_H - 1)]k_c$. This indicates that the large λ_D and large λ_N limits do not commute. This is reflected especially in the right panel of Fig. 4 in the main text, where for $k_H = 4/3$, we see that for large finite λ_N , λ_D appears to be diverging at the location predicted by the large λ_N calculation, but once λ_D is sufficiently large, it turns back at the curve eventually approaches the $k_c = 2k_t$ line.

Appendix D: Multiple Uniform States

We have found through numerical experiments parameter regions that show the existence of multiple uniform states. Here we want to clarify where in parameter space such solutions exist. We start by again assuming large λ_D . We get, following the same scaling as above,

$$I_0 = \mathcal{R}(I_0) \equiv \frac{k_t \lambda_N (1 + k_H \frac{I_0^2}{1 + I_0^2})}{\gamma_I k_0}.$$
 (D1)

There are either 1 or 3 solutions of this nonlinear equation. The bifurcation point is where these three solutions collapse to 1. At this point,

$$0 = \mathcal{R}' - 1 = \mathcal{R}''. \tag{D2}$$

Denoting $Q \equiv \frac{k_t \lambda_N}{\gamma_I k_0}$, this reads

$$1 = 2Qk_H \frac{I_0}{(1+I_0^2)^2},$$

$$0 = 2Qk_H \frac{1-3I_0^2}{1+I_0^2}.$$
(D3)

Thus, from the second of these, at the bifurcation, $I_0^* = \sqrt{3}/3$. The first then implies $k_H^* = \frac{8\sqrt{3}}{9Q_*}$. Plugging these into Eq. D1 gives

$$Q^* = \frac{\sqrt{3}}{9},\tag{D4}$$

so that

$$k_H^* = 8. \tag{D5}$$

To see how things look in the vicinity of the bifurcation point, we write $Q = Q^* + \delta_Q$, $k_H = k_H^* + \delta_k$, $I_0 = I_0^* + \delta_I$. Expanding to third order in δ_I , Eq. (D1) translates to

$$0 = 1/36(\sqrt{3}\delta_k + 108\delta_Q + 9\delta_k\delta_Q) + 1/8(\delta_k + 24\sqrt{3}\delta_Q + 3\sqrt{3}\delta_k\delta_Q)\delta_I - 3/32(8 + \delta_k + 24\sqrt{3}\delta_Q + 3\sqrt{3}\delta_k\delta_Q)\delta_I^3.$$
(D6)

In the last term, we can drop all the δ_k , δ_Q pieces as being higher order. Then, for the second term to be the same order as the third, we have to have that δ_k , δ_Q are both of order δ_I^2 , and we can drop the last piece of the second term. To make the first term also of the same order, its leading contribution must vanish, so that $\delta_Q = -\sqrt{3}/108\delta_k + \alpha \delta_k^{3/2}$. Then, the equation reduces to

$$0 = \frac{1}{36} \left(108\alpha \delta_k^{3/2} \right) + \frac{1}{8} \left(\frac{2}{3} \delta_k \right) \delta_I - \frac{3}{4} \delta_I^3.$$
(D7)

To have three solutions, we must have $\delta_k > 0$, so that the derivative of this equation has two solutions. Then, then are solutions in a band around $\delta_Q = -\sqrt{3}/108\delta_k$, which is negative. Performing the numerical solution for large but finite

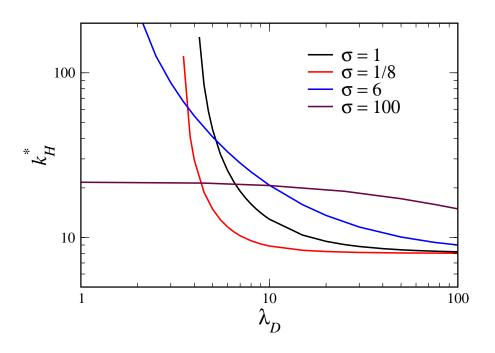


FIG. D1. The critical value k_H^* above which multiple uniform solutions are possible (for some range of Q). $\sigma \equiv \frac{\gamma_D \gamma_N}{k_0 \lambda_N} = 1, 1/8,$ and 6, and 100.

 λ_D yields the same conclusions, with k_H^* rising as λ_D falls. As we take λ_D smaller and smaller, k_H^* continues to rise, and eventually diverges at a finite value of λ_D . This is shown in Fig. D1. We will calculate this value momentarily, but the implication is clear: there are only multiple uniform solutions for $k_H > 8$, which is much larger than physical. This is all the more so since λ_D is finite, and the multiple uniform solution lower bound on k_H is thus in fact much higher.

Our last task is to determine the minimal value, λ_D^* below which multiple uniform solutions are impossible. The numerics show that as λ_D approaches its critical value, I_0^* approaches 0 as k_H^* diverges, with $k_H^*(I_0^*)^2$ remaining finite. In this limit, denoting $x = k_H I_0^2$, we have

$$R_0(I_0) = \frac{Q}{2} \left[\frac{\lambda_D}{\lambda_N} + \frac{\gamma_D \gamma_N}{k_0 \lambda_N} + 1 + x - \sqrt{\left(\frac{\lambda_D}{\lambda_N} + \frac{\gamma_D \gamma_N}{k_0 \lambda_N} + 1 + x\right)^2 - 4\frac{\lambda_D(1+x)}{k_0}} \right]$$
(D8)

We introduce the notation $\sigma = \frac{\gamma_D \gamma_N}{k_0 \lambda_N}$, $A = \frac{\lambda_D}{\lambda_N} + \sigma + 1$, $B = 4 \frac{\lambda_D}{\lambda_N}$ and rewrite

$$R_0(I_0) = \frac{Q}{2} \left(A + x - \sqrt{(A+x)^2 - B(1+x)} \right)$$
(D9)

At the bifurcation point, we have $R_0(I_0) = 0$, $R'_0(I_0) = 0$, and $R''_0(I_0) = 0$, where the derivatives are not w.r.t. x. Proceeding, we find the solution

$$x^* = A/3;$$
 $B^* = \frac{4A^2}{3}(1 - A/9);$ $Q^* = \frac{3\sqrt{3}}{\sqrt{A}(9 - A)}$ (D10)

Given B^* , since

$$1 + \frac{\gamma_D \gamma_N}{k_0 \lambda_N} = A - B/4 \tag{D11}$$

we have that

$$A = 3\left(1 + \left[\sigma\right]^{1/3}\right) \tag{D12}$$

This corresponds to a critical value of λ_D/λ_N at which k_H^* diverges of

$$\frac{\lambda_D}{\lambda_N} = \left[1 + \sigma^{1/3}\right]^2 \cdot \left[2 - \sigma^{1/3}\right] \tag{D13}$$

Examining this, we see that there is a maximum of λ_D/λ_N for $\sigma = 1$. Also, there is a change of behavior for $\sigma > 8$. Above this value, k_H^* remains finite down to $\lambda_D = 0$, and $\lambda_D = 0$ it is a decreasing function of σ , approaching $10 + 4\sqrt{6}$ from above as $\sigma \to \infty$, In general, as σ gets large, k_H^* is a monotonically decreasing function of $\lambda_D/(\lambda_N \sigma)$, going between $10 + 4\sqrt{6}$ at $\lambda_D/\sigma \to 0$ and 8 as $\lambda_D/\sigma \to \infty$:

$$k_{H}^{*} = \frac{320 + 464\frac{\lambda_{D}}{\lambda_{N}\sigma} + 160\left(\frac{\lambda_{D}}{\lambda_{N}\sigma}\right)^{2} + 7\left(\frac{\lambda_{D}}{\lambda_{N}\sigma}\right)^{3} + \sqrt{96 + 96\frac{\lambda_{D}}{\lambda_{N}\sigma}} + 9\left(\frac{\lambda_{D}}{\lambda_{N}\sigma}\right)^{2}\left(32 + 32\frac{\lambda_{D}}{\lambda_{N}\sigma} + 3\left(\frac{\lambda_{D}}{\lambda_{N}\sigma}\right)^{2}\right)}{2\left(1 + \frac{\lambda_{D}}{\lambda_{N}\sigma}\right)\left(16 + 16\frac{\lambda_{D}}{\lambda_{N}\sigma} + \left(\frac{\lambda_{D}}{\lambda_{N}\sigma}\right)^{2}\right)}$$
(D14)

Appendix E: Hexagonal Symmetry Steady-State Equation

As discussed in the main text, one can reduce the full system of equations to a coupled ODE system. If we specialize to the case of steady-state patterns with hexagonal symmetry, so that the B and C sublattices are equivalent, we obtain the 6-dimensional system

$$0 = \lambda_{N}H_{+}(I_{A}) - N_{A} (k_{c}D_{A} + k_{t}D_{B}) - \gamma N_{A}$$

$$0 = \lambda_{D}H_{-}(I_{A}) - D_{A} (k_{c}N_{A} + k_{t}N_{B}) - \gamma D_{A}$$

$$0 = k_{t}N_{A}D_{B} - \gamma_{I}I_{A}$$

$$0 = \lambda_{N}H_{+}(I_{B}) - N_{B} \left(k_{c}D_{B} + \frac{k_{t}}{2}(D_{A} + D_{B})\right) - \gamma N_{B}$$

$$0 = \lambda_{D}H_{-}(I_{B}) - D_{B} \left(k_{c}N_{A} + \frac{k_{t}}{2}(N_{B} + N_{A})\right) - \gamma D_{B}$$

$$0 = \frac{k_{t}}{2}\lambda_{I}N_{B}(D_{A} + D_{B}) - \gamma_{I}I_{A}$$
(E1)

Appendix F: Hi-Hi Solutions

In the main text, we discussed the fact that the model as presented can support anomalous solutions in which the levels of Notch and Delta are positively correlated in the different sub-lattice sites instead of being anti-correlated. To study this in more detail, we look analytically at the large λ_D limit and look for the critical curve along which Notch on the A and B sublattice sites are equal. This curve should demarcate the boundary between regular hexagonal solutions and what we are calling Hi-Hi solutions. Studying the numerics (data not shown), we see that D_A and D_B are large, of order λ_D and $N_A = N_B \equiv N$ is small, of order $1/\lambda_D$. Writing $N_A = N_B = N_0/\lambda_D$, $D_A = \lambda_D D_{A0}$, $D_B = \lambda_D D_{B0}$ and specializing to the case of Hill coefficient 2 in the transcriptional/regulation terms, we have to

solve the system

$$\lambda_{N} \left(1 + \frac{k_{H}I_{A}^{2}}{1 + I_{A}^{2}} \right) = k_{T}N_{0}D_{B0} + k_{c}N_{0}D_{A0},$$

$$\lambda_{N} \left(1 + \frac{k_{H}I_{B}^{2}}{1 + I_{B}^{2}} \right) = \frac{1}{2}k_{T}N_{0}(D_{A0} + D_{B0}) + k_{c}N_{0}D_{B0},$$

$$\frac{1}{1 + I_{A}^{2}} = \gamma D_{A0},$$

$$\frac{1}{1 + I_{B}^{2}} = \gamma D_{B0},$$

$$k_{t}\lambda_{I}N_{0}D_{B0} = \gamma_{I}I_{A},$$

$$\frac{1}{2}k_{t}\lambda_{I}N_{0}(D_{A0} + D_{B0}) = \gamma_{I}I_{B}.$$
(F1)

Here we have chosen units such that $s_0 = 1$. This system admits two exact solutions, in terms of $\eta \equiv \frac{\lambda_N \lambda_I (1+k_H)}{\gamma_I}$:

$$I_{A} = \frac{\eta \pm \sqrt{\eta^{2} - 12}}{3}$$

$$I_{B} = \frac{5\eta \mp \sqrt{\eta^{2} - 12}}{6}$$

$$D_{A0} = \frac{1}{\gamma(1 + I_{A}^{2})}$$

$$D_{B0} = \frac{1}{\gamma(1 + I_{B}^{2})}$$

$$N_{0} = \frac{\gamma\gamma_{I}I_{A}(1 + I_{B}^{2})}{k_{t}}$$

$$k_{c} = k_{t}\frac{\eta^{2}(17 - k_{H}) \pm 3k_{H}\eta\sqrt{\eta^{2} - 12} \pm 2k_{H}\eta^{3}\sqrt{\eta^{2} - 12} + 4(1 + k_{H}) + 2\eta^{4}(2 + k_{H})}{2(4 + \eta^{2})(1 + 4\eta^{2})(1 + k_{H})}$$
(F2)

The two solutions merge at $\eta = \sqrt{12}$ and do not exist for $\eta < \sqrt{12}$. One key result is that the critical k_c is proportional to k_t . For large η , which is typical for our parameters where $\gamma = 0.1$, things simplify tremendously and we have for the "-" branch:

$$I_{A} = \frac{2}{\eta} \ll 1,$$

$$I_{B} = \eta \gg 1,$$

$$D_{A0} = \frac{1}{\gamma},$$

$$D_{B0} = \frac{1}{\gamma \eta^{2}} \ll 1,$$

$$N_{0} = \frac{2\gamma \gamma_{I} \eta}{\lambda_{I} k_{t}} \gg 1,$$

$$k_{c} = \frac{k_{t}}{2(1+k_{H})}.$$
(F3)

In fact, for $\eta = \sqrt{12}$ which is its lower limit, we get $k_c/k_t = (14 + 5k_H)/28/(1 + k_H)$, which is only slightly higher than the infinite η result.

Going off this border line numerically, we find that the solution to the left of the line is a Hi-Hi solution, whereas to the right is a regular hexagon. The branch starting from the "-" border is stable whereas starting from the "+" border is unstable. Thus, the two solutions are completely distinct, even in the region to the right of both borders. The region of stable Hi-Hi solutions extends all the way down to $k_c = 0$. The relevant phase diagram is shown in Fig. 8. We show the line above which stable Hi-Hi solutions exist, and below which stable Hi-Lo hexagons exist, both of which coexist with a stable uniform solution. We also show the saddle-node bifurcation line, below which only the uniform solution is stable.