ALL KNOWN PRINCIPAL CONGRUENCE LINKS

M. D. BAKER, M. GOERNER, AND A. W. REID

ABSTRACT. This report lists the link diagrams in S^3 for all principal congruence link complements for which such a link diagram is known. Several unpublished link diagrams are included. Related to this, we also include one link diagram for an arithmetic regular tessellation link complement.

Introduction

Given a square-free positive integer d and an ideal I in the ring of integers O_d of the imaginary quadratic number field $\mathbb{Q}(\sqrt{-d})$, the principal congruence manifold (or orbifold) associated with (d, I) is the quotient $\mathbb{H}^3/\Gamma(I)$ where

$$\Gamma(I) = \ker \left(\operatorname{PSL}(2, O_d) \to \operatorname{SL}(2, O_d/I) / \{\pm 1\} \right).$$

There are only finitely principal congruence manifolds that are link complements in S^3 and the complete list was given in [BGR19]. We refer the reader to [BR18] and [BR14] for an introduction to and further background on congruence manifolds.

This report serves as a repository of link diagrams for the cases (d, I) for which such a diagram is known. Since there are, in general, many links having the same complement, we show only one link diagram for a case. We plan to update this document as more principal congruence links become known. Please contact us if you have constructed a new link or know about a case not listed here. Furthermore, if you cite this article and refer to a particular link, do so by using the pair (d, I) rather than the figure number as the figure numbers might potentially change as more principal congruence links become known.

All the link diagrams are also available files [Goe18, prinCong/Links/] which can be opened and viewed with SnapPy [CDGW18], e.g.,

```
cd DIRECTORY_WITH_LINK_FILES
M = Manifold("pSL_0.5_plus_0.5_sqrt_minus_11.lnk")
M.plink()
```

Thematically related are the regular tessellation link complements defined in [Gör15] and we also include one link (Figure 39) even though it is not principal congruence.

A dot in a link diagram denotes a link component that intersects the paper plane orthogonally.

Missing: $(1, \langle 4 + \sqrt{-1} \rangle)$.

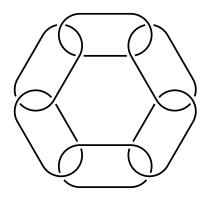


FIGURE 1. $(1, \langle 2 \rangle)$. [Bak81, Fig. I-17] [BR14, Fig. 1a].

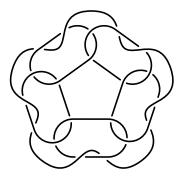


FIGURE 2. $(1, \langle 2 + \sqrt{-1} \rangle)$. By second author.

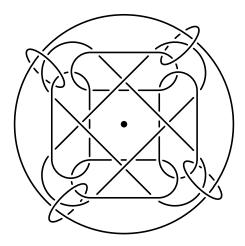


FIGURE 3. $(1, \langle 2+2\sqrt{-1} \rangle)$. By second author.

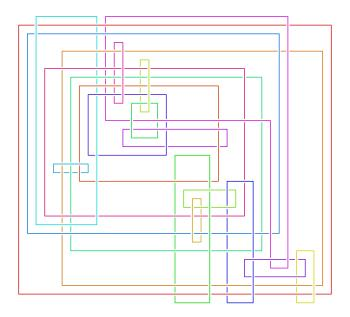


Figure 4. $(1, \langle 3 \rangle)$. [DOR22].

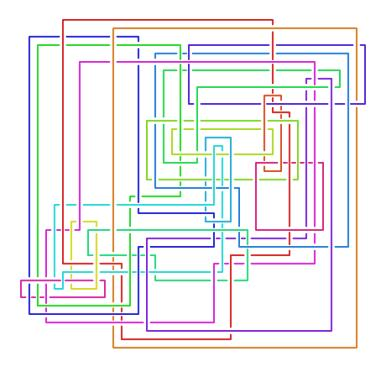


Figure 5. $(1, \langle 3 + \sqrt{-1} \rangle)$. [DOR22].




Figure 6. $(1, \langle 3+2\sqrt{-1} \rangle)$. [DOR22].

Missing: $(2, \langle 3 + \sqrt{-2} \rangle)$.

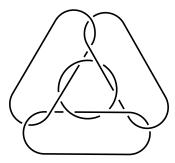


FIGURE 7. $(2, \langle 1+\sqrt{-2} \rangle)$. [Thu79, Example 6.8.10] [BR14, Fig. 5a].

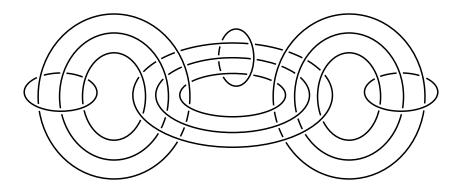


FIGURE 8. (2, \langle 2 \rangle). [Bak81, Fig. I-13] [BR14, Fig. 1b].

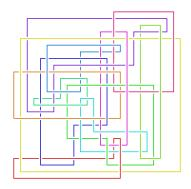


FIGURE 9. $(2, \langle 2 + \sqrt{-2} \rangle)$. [DOR22].




Figure 10. $(2, \langle 1+2\sqrt{-2} \rangle)$. [DOR22].

Missing: $(3, \langle 4 + \sqrt{-3} \rangle), (3, \langle \frac{9+\sqrt{-2}}{2} \rangle).$

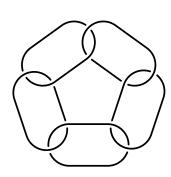


FIGURE 11. $(3, \langle 2 \rangle)$. [Bak81, Fig. I-9] [DT03, Fig. 2].

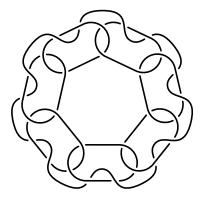


FIGURE 12. $(3, \langle \frac{5+\sqrt{-3}}{2} \rangle)$. [Thu98]. Also see [Ago].

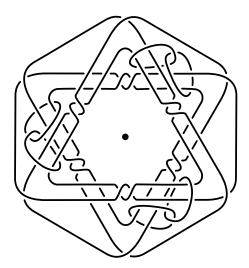


Figure 13. (3, \langle 3 \rangle). [Goe11, Fig. 1.7] .




Figure 14. (3, $\langle 3 + \sqrt{-3} \rangle$). [Goe11, Fig. 1.27] .

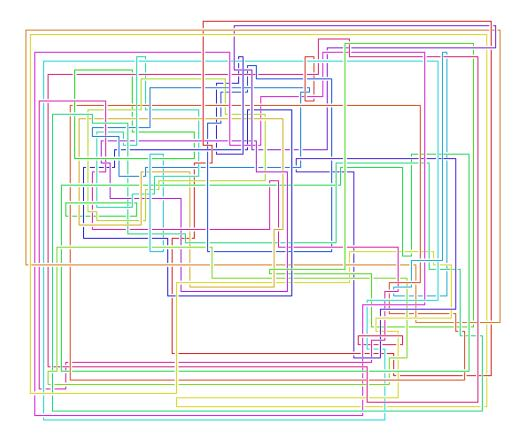


Figure 15. $(3, \langle \frac{7+\sqrt{-3}}{2} \rangle)$. [DOR22].

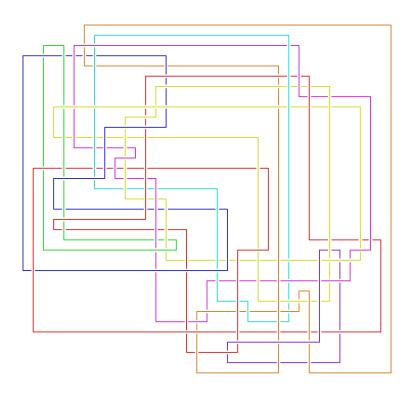


Figure 16. $(5, \langle 3, 1 + \sqrt{-5} \rangle)$. [DOR22].

Missing: $(7, \langle 2+\sqrt{-7} \rangle), (7, \langle \frac{7+\sqrt{-7}}{2} \rangle), (7, \langle \frac{1+3\sqrt{-7}}{2} \rangle).$

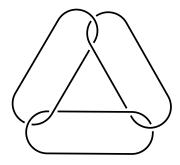


FIGURE 17. $(7, \langle \frac{1+\sqrt{-7}}{2} \rangle)$. [GS93, Fig 1(a)] [BR14, Fig. 3].

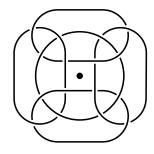


FIGURE 18. $(7, \langle \frac{3+\sqrt{-7}}{2} \rangle)$. By second author.

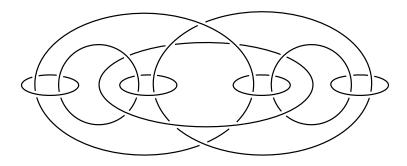


FIGURE 19. $(7, \langle 2 \rangle)$. [Bak81, Fig. I-5] [BR14, Fig. 1d].

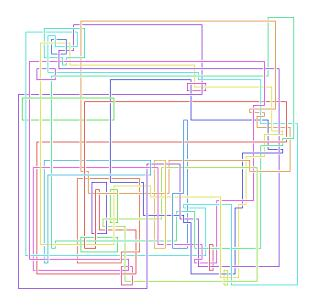


Figure 20. $(7, \langle \sqrt{-7} \rangle)$. [DOR22].

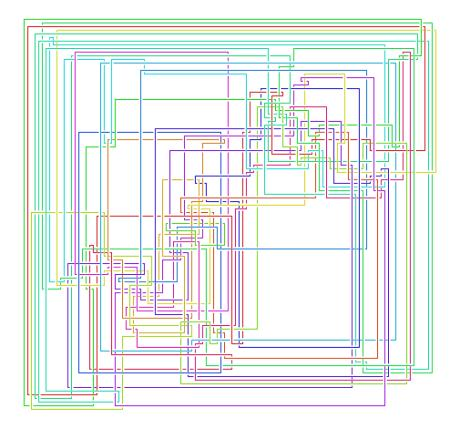


Figure 21. $(7, \langle \frac{5+\sqrt{-7}}{2} \rangle)$. [DOR22].

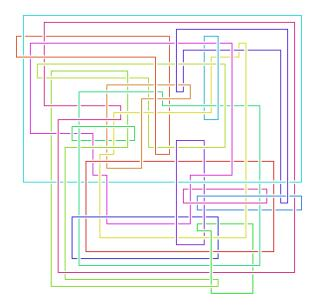


Figure 22. $(7, \langle 1+\sqrt{-7} \rangle)$. [DOR22].

Missing: $(11, \langle \frac{5+\sqrt{-11}}{2} \rangle)$.

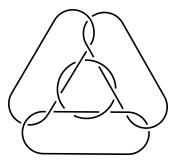


Figure 23. (11, $\langle \frac{1+\sqrt{-11}}{2} \rangle$). [Hat83, Fig. 9] [BR14, Fig. 5b].

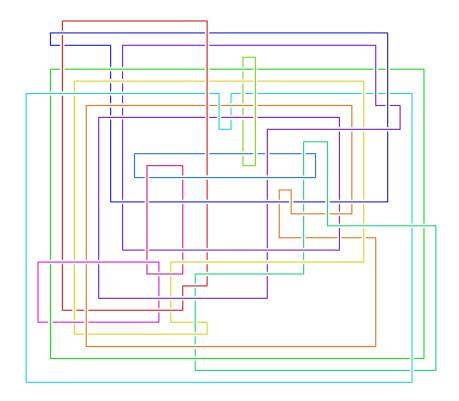


Figure 24. (11, $\langle \frac{3+\sqrt{-11}}{2} \rangle$). [DOR22].

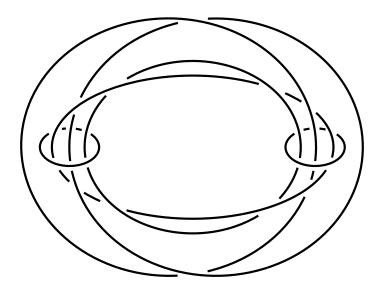


Figure 25. $(15, \langle 2, \frac{1+\sqrt{-15}}{2} \rangle)$. [Bak92, Fig. 1] [BR14, Fig. 4a].

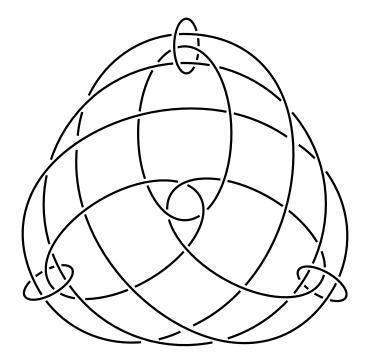


Figure 26. (15, \langle 3, $\frac{3+\sqrt{-15}}{2}$ $\rangle).$ Symmetrized by second author from diagram created by [DOR22].

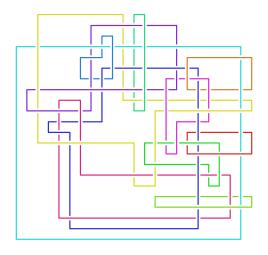


Figure 27. (15, $\langle \frac{1+\sqrt{-15}}{2} \rangle$). [DOR22].

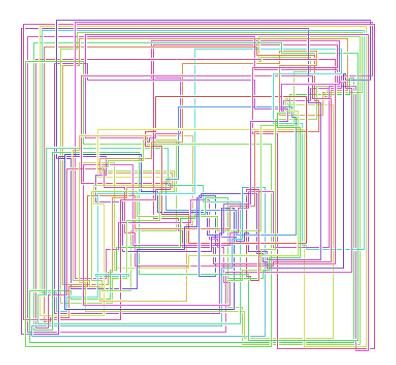


Figure 28. (15, $\langle 5, \frac{5+\sqrt{-15}}{2} \rangle$). [DOR22].

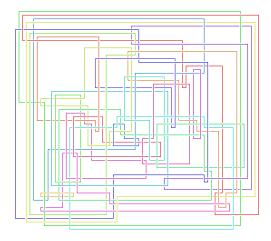


Figure 29. $(15, \langle \frac{3+\sqrt{-15}}{2} \rangle)$. [DOR22].

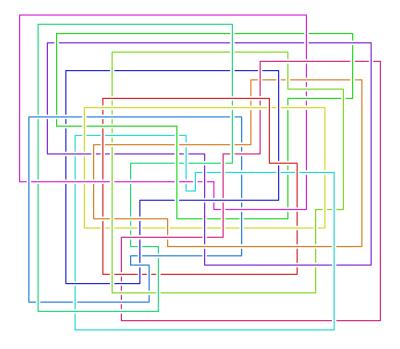


Figure 30. (19, $\langle \frac{1+\sqrt{-19}}{2} \rangle$). [DOR22].

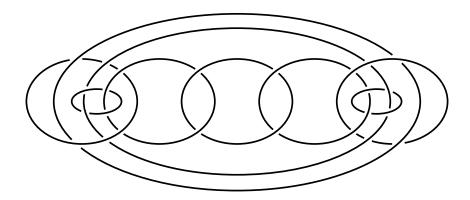


Figure 31. $(23, \langle 2, \frac{1+\sqrt{-23}}{2} \rangle)$. [Bak92, Fig. 2] [BR14, Fig. 4b].

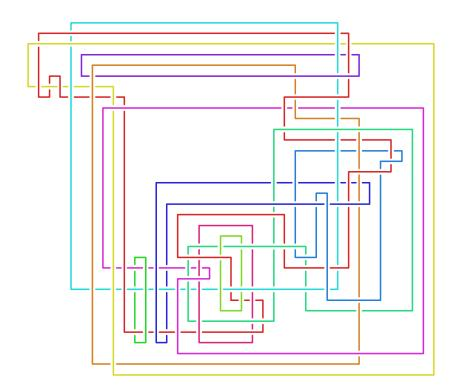


Figure 32. (23, $\langle 3, \frac{1+\sqrt{-23}}{2} \rangle$). [DOR22].

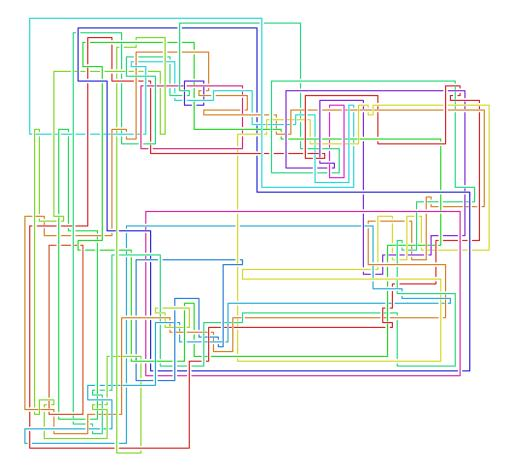


Figure 33. $(23, \langle 4, \frac{3+\sqrt{-23}}{2} \rangle)$. [DOR22].

Missing: $(31, \langle 5, \frac{3+\sqrt{-31}}{2} \rangle)$.

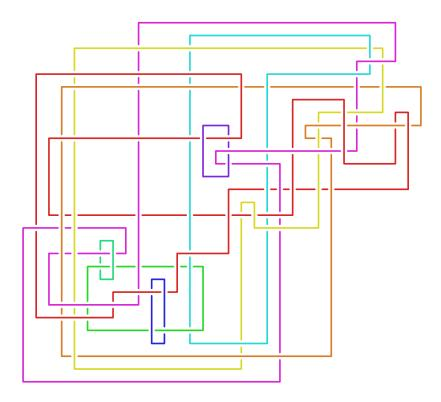


Figure 34. (31, $\langle 2, \frac{1+\sqrt{-31}}{2} \rangle$). [DOR22].




Figure 35. (31, $\langle 4, \frac{1+\sqrt{-31}}{2} \rangle$). [DOR22].

Missing: $(47, \langle 4, \frac{1+\sqrt{-47}}{2} \rangle)$.

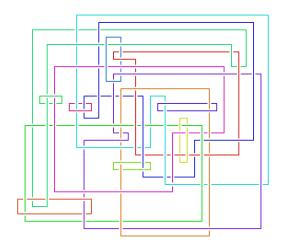


Figure 36. $(47, \langle 2, \frac{1+\sqrt{-47}}{2} \rangle)$. [DOR22].

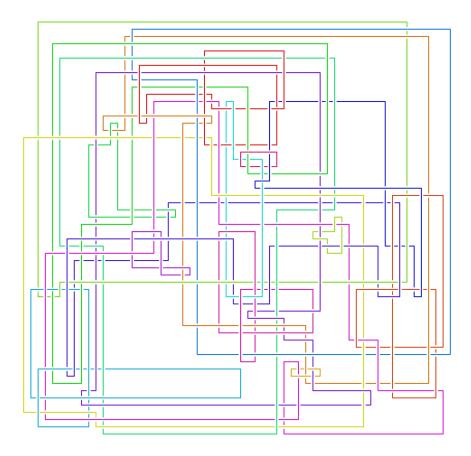


Figure 37. (47, $\langle 3, \frac{1+\sqrt{-47}}{2} \rangle$). [DOR22].

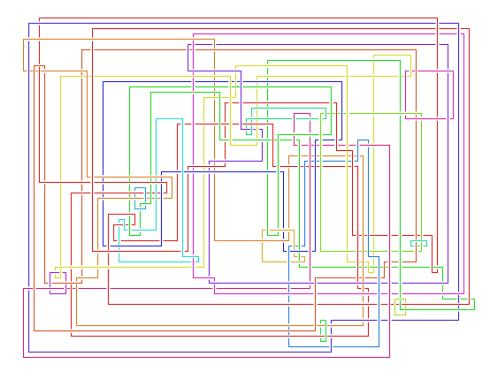


Figure 38. (71, $\langle 2, \frac{1+\sqrt{-71}}{2} \rangle$). [DOR22].

Cubical

The link in Figure 39 is a regular tessellation link (as defined in [Gör15]) but not a principal congruence link. Similar to a principal congruence manifold, a regular tessellation manifold is a regular covering space of an orbifold. In case of a regular tessellation manifold, this orbifold is the quotient of \mathbb{H}^3 by a Coxeter group instead of a Bianchi group $\mathrm{PSL}(2, O_d)$. In the case of the link shown in Figure 39, the complement admits a tessellation into 6 regular ideal cubes such that the symmetries of the complement act transitively on flags. The complement is also arithmetic as it is also a non-regular cover of the Bianchi orbifold $Q_3 = \mathbb{H}^3/\mathrm{PSL}(2, O_3)$. We refer the reader to [Gör15] for further details.

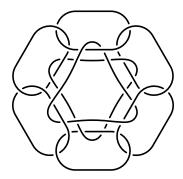


FIGURE 39. $\mathcal{U}_{\frac{3+\sqrt{-3}}{2}}^{\{4,3,6\}}$. By second author.

References

- [Ago] I. Agol. Thurston's congruence link.
- [Bak81] M. D. Baker. Link Complements and Imaginary Quadratic Number Fields. PhD thesis, M.I.T., 1981. Available at https://dspace.mit.edu/handle/1721.1/115445.
- [Bak92] M. D. Baker. Link complements and integer rings of class number greater than one. In Topology '90. Contributions from a research semester in low dimensional topology, held at Ohio State University, Columbus, OH (USA), from Feb. through June 1990, pages 55–59, Berlin: Walter de Gruyter, 1992.
- [BGR19] M. D. Baker, M. Goerner and A. W. Reid. All principal congruence link groups. J. Algebra 528, 497–504 (2019), arXiv:1802.01275.
- [BR14] M. D. Baker and A. W. Reid. *Principal congruence link complements*. Ann. Fac. Sci. Toulouse, Math. (6) **23**(5), 1063–1092 (2014).
- [BR18] M. D. Baker and A. W. Reid. Congruence link complements a 3-dimensional Rademacher Conjecture. In Cohomology of Arithmetic Groups, Proceedings of the 66th Birthday Conference of Joachim Schwermer, pages 177–200, Springer-Verlag, 2018.
- [CDGW18] M. Culler, N. M. Dunfield, M. Goerner and J. R. Weeks. SnapPy, a computer program for studying the geometry and topology of 3-manifolds, Version 2.6. Available at http://snappy.computop.org (08/01/2018), 2018.
- [DOR22] N. M. Dunfield, M. Obeidin and C. G. Rudd. Computing a link diagram from its exterior. In Proceedings of the 38th International Symposium on Computational Geometry (SoCG 2022), 2022. To appear. arXiv:2112.03251.
- [DT03] N. M. Dunfield and W. P. Thurston. The virtual Haken conjecture: experiments and examples. Geom. Topol. 7, 399–441 (2003), arXiv:math/0209214.

- [Goe11] M. Goerner. Visualizing Regular Tessellations: Principal Congruence Links and Equivariant Morphisms from Surfaces to 3-Manifolds. PhD thesis, U. C. Berkeley, 2011. Available at http://unhyperbolic.org/thesis.pdf.
- [Goe18] M. Goerner, 2018. http://unhyperbolic.org/prinCong/ (updated 2022).
- [Gör15] M. Görner. Regular tessellation link complements. Exp. Math. 24(2), 225–246 (2015), arXiv:1406.2827.
- [GS93] F. Grunewald and J. Schwermer. Subgroups of Bianchi groups and arithmetic quotients of hyperbolic 3- space. Trans. Am. Math. Soc. **335**(1), 47–78 (1993).
- [Hat83] A. E. Hatcher. Hyperbolic structures of arithmetic type on some link complements. J. Lond. Math. Soc., II. Ser. 27, 345–355 (1983).
- [Thu79] W. P. Thurston. The Geometry and Topology of 3-Manifolds, 1979. Princeton University mimeographed notes. Available at http://library.msri.org/books/gt3m/.
- [Thu98] W. P. Thurston. How to see 3-manifolds. Classical Quantum Gravity 15(9), 2545–2571 (1998). Topology of the Universe Conference (Cleveland, OH, 1997).

IRMAR, Université de Rennes 1, 35042 Rennes Cedex, France.

Email address: mark.baker@univ-rennes1.fr

PIXAR ANIMATION STUDIOS, 1200 PARK AVENUE, EMERYVILLE, CA 94608, USA.

 $Email\ address: {\tt enischte@gmail.com}$

DEPARTMENT OF MATHEMATICS, RICE UNIVERSITY, HOUSTON, TX 77005, USA

Email address: alan.reid@rice.edu