Thermalization and chaos in QED₃

Julia Steinberg,¹ Brian Swingle²

¹Department of Physics, Harvard University, Cambridge MA 02138, USA.

²Condensed Matter Theory Center, Maryland Center for Fundamental Physics, Joint Center for Quantum Information and Computer Science, and Department of Physics, University of Maryland, College Park, MD 20742, USA

ABSTRACT: We study the real time dynamics of N_F flavors of fermions coupled to a U(1)gauge field in 2 + 1 dimensions to leading order in a $1/N_F$ expansion. For large enough N_F , this is an interacting conformal field theory and describes the low energy properties of the Dirac spin liquid. We focus on thermalization and the onset of many-body quantum chaos which can be diagnosed from the growth of initially anti-commuting fermion field operators. We compute such anti-commutators in this gauge theory to leading order in $1/N_F$. We find that the anti-commutator grows exponentially in time and compute the quantum Lyapunov exponent. We briefly comment on chaos, locality, and gauge invariance.

KEYWORDS: Scrambling, Quantum chaos, Butterfly effect

Contents

1	Introduction	1
2	Preliminaries	5
3	Diagrammatic expansion for the squared fermion anti-commutator	11
4	Bethe Salpeter equation and the Lyapunov exponent	14
5	Numerics	18
6	Discussion	18
7	Acknowledgements	2 0
Α	Real time Polarization bubble	2 0
в	Fermion damping rate	2 8
\mathbf{C}	Full expressions for the scalar kernel	29
D	Feynman rules for ladder diagrams	31
\mathbf{E}	Details of numerical computations	36
Re	eferences	36

1 Introduction

Remarkably, closed quantum systems exhibiting chaotic dynamics can act as their own heat bath, leading to an effective thermal state at late time [1][2][3][4]. One of the great challenges in condensed matter physics is to understand this process of thermalization in closed manybody systems in the vicinity of interacting quantum critical points. These systems have fast dynamics and relax on a timescale set by the temperature, $\tau_{\varphi} \sim \frac{\hbar}{k_B T}$. At early times, the timescales of thermalization can be probed via the time dependence of simple local correlation functions. At intermediate times, a process called "scrambling" spreads information about the initial state or perturbation throughout the entire system [5][6][7][8]. Scrambling after local relaxation has occurred is not easily accessible in local correlation functions, as it must be described by objects that probe degrees of freedom of the entire system.

In quantum systems with many degrees of freedom, the rate of scrambling can be characterized by a quantum Lyapunov exponent which controls the onset of quantum chaos [9][5][10]. In classical systems, one aspect of chaos is the divergence of initially nearby phase space trajectories. This gives a schematic definition for a classical Lyapunov exponent λ_L as

$$|\delta \boldsymbol{x}(t)| = e^{\lambda_L t} |\delta \boldsymbol{x}(0)|. \tag{1.1}$$

An analogous notion in quantum systems is obtained from the behavior of an out-of-time-order correlation function (OTOC) [9][5][10]. This object has an elegant description in AdS/CFT as the correlation between two entangled black holes connected by a wormhole [5][11]. In fermionic systems, this object is contained in the regulated squared anti-commutator of two fermionic operators. We denote this object as $\mathcal{F}(t, \boldsymbol{x})$ which is defined as follows

$$\mathcal{F}(t, \boldsymbol{x}) = \langle \{W(t, \boldsymbol{x}), V(0)\} \{W(t), V(0)\}^{\dagger} \rangle_{\beta}$$
(1.2)

where V and W are two fermionic operators separated in space-time.

The squared anti-commutator can be understood as characterizing the effect that one local measurements has on another. For spatially local systems, causality implies that initially separated V and W must have zero anti-commutator (since we are dealing with fermions). However, the squared anti-commutator grows exponentially with time in systems with many local degrees of freedom, and it saturates to its late time value after the "scrambling" time t_* . During this process, the anti-commutator behaves like

$$\mathcal{F}(t, \boldsymbol{x}) \sim \epsilon e^{\lambda_L \left(t - \frac{|\boldsymbol{x}|}{v_B}\right)} \tag{1.3}$$

where λ_L is identified as a Lyapunov exponent in analogy with classical chaos, and v_B is called the butterfly velocity which acts as an effective speed limit. We emphasize that this is expected to hold when there are a large number of local degrees of freedom. More generally, it has been argued recently that the exponential form above is modified by quantum fluctuations in a non-trivial way. Here we focus for simplicity on the spatially averaged object, $\int d^2x \mathcal{F}(x,t)$, which diagnoses scrambling within the local Hilbert space.

Quantum Lyapunov exponents have by now received intense scrutiny. They can be measured experimentally [12] [13] [14] [15] [16] [17] [18] [19] [20] [21] [22], are related to operator growth [23] [24] [25] [26] [27] [28] [29] [30], and can be computed either numerically or analytically in many model systems [10] [23] [24] [25] [31] [32] [33] [34] [35] [36] [37] [38] [39] [40] [41] [42] [43] [44] [45] [46] [47] [48] [49] [50].

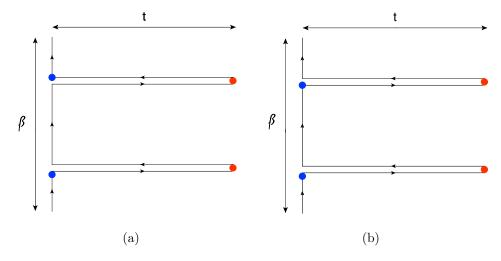


Figure 1: 1a represents the time ordered correlation function on the two fold contour and 1b represents the OTOC. The red represent A^{μ} and blue represents A^{ν} . These are two of the terms in the squared commutator for the photon field. There are two more times, one which is time ordered and one which is out of time order.

In particular, chaos exponents have been computed for several interesting field theories including scalar matrix theory, the O(N) model, the critical fermi surface, the diffusive metal, and graphene [51]. In this paper, we study many-body chaos in QED₃ with N_f flavors of massless fermions in the large N_f limit. This theory is described by the Lagrangian

$$\mathcal{L} = -\frac{1}{4e^2 N_f} F^2 + \sum_{a=1}^{N_F} i \bar{\psi}_a(x) \gamma^{\mu} D_{\mu} \psi_a(x)$$
(1.4)

where we define the covariant derivative $D_{\mu} = \partial_{\mu} - \frac{iA_{\mu}}{\sqrt{N_F}}$ and the Lorentzian Dirac matrices are given by $\gamma^{\mu} = (\sigma^z, i\sigma^x, i\sigma^y)$ and we work in the + - signature. QED₃ appears throughout condensed matter as the proposed low energy theory for several lattice systems such as the the Kagome antiferromagnet for $N_f = 2$. It also relevant for a variety of quantum critical points [52] [53]. While these lattice models also contain monopole operators which can drastically modify the long-wavelength physics, for large enough N_f these become irrelevant and the theory flows to a strongly coupled renormalization group fixed point. It is known that the large N_f expansion breaks down below some critical value of N_f , below which the theory is confining [54][55][56][57].

Our motivations for studying this model are the following. First, we wanted to understand possible subtleties in the quantum Lyapunov exponent story associated with gauge invariance. In particular, the anti-commutator by itself is not gauge invariant, although the squared anticommutator is. The anti-commutator can be made gauge invariant by attaching a Wilson line, so this non-locality might conceivably modify the chaos story. Second, it is interesting to understand how to detect failures of the large N_f expansion. One idea is that the chaos bound of Ref. [58] might be in tension with the large N_f result for λ_L , indicating a transition. Of course, the leading $1/N_f$ term is not reliable away from large N_f , but it might still be suggestive of an issue. Third, we wanted to compare chaos in conventional and unconventional quantum critical points, for example, how does chaos in the O(N) model compare to chaos in QED₃?

To analyze chaos in QED₃, we choose to study the index averaged squared anti-commutator

$$\mathcal{F}(t,\boldsymbol{x}) = \frac{1}{N_f^2} \sum_{a,b=1}^{N_F} \operatorname{Tr} \left[\sqrt{\hat{\rho}} \{ \psi_a(t,\boldsymbol{x}), \bar{\psi}_b(0) \} \sqrt{\hat{\rho}} \{ \psi_a(t,\boldsymbol{x}), \bar{\psi}_b(0) \}^{\dagger} \right].$$
(1.5)

We restrict attention to the spatial average of \mathcal{F} to avoid issues associated with spatial propagation and focus on chaos within the large local Hilbert space. However, our results could be easily extended to the compute the butterfly velocity at large N_f .

We briefly summarize our main results. We numerically calculate the photon polarization bubble in real time and analyze analytically it in the limit of high temperature and the limit of low frequency. We use it to numerically calculate the fermion decay rate which scales as

$$\Gamma_{\boldsymbol{k}} \sim \frac{T}{N_F} \tag{1.6}$$

and vanishes as $k \to 0$. The Lyapunov exponent takes the form

$$\lambda_L = \frac{2\pi T}{N_F} \mathcal{C} \tag{1.7}$$

with $C \approx 0.65$. This form is analogous to the form of λ_L in the O(N) model with here the value of C is slightly higher. Because C < 1, the chaos bound is satisfied for all values of N_F despite the known breakdown of the large N_F expansion. Also, chaos is not significantly stronger in this unconventional quantum critical point as compared to the usual O(N) critical theory, at least at large N.

Notation guide: Throughout we will use lower case letters to denote Lorentz vectors $k^{\mu} = (k^0, \mathbf{k})$ where the inner product is defined as

$$k^2 = (k^0)^2 - k^2 \tag{1.8}$$

For Euclidean vectors we will use capital letter $K_{\mu} = (k_n, \mathbf{k})$ vectors and the Euclidean inner product is defined as

$$K^2 = k_n^2 + \boldsymbol{k}^2 \tag{1.9}$$

Integrals in Minkowski space are defined as

$$\int_{x} \equiv \int \mathrm{d}t \int_{x} \tag{1.10a}$$

$$\int_{k} \equiv \int \frac{\mathrm{d}k^{0}}{2\pi} \int_{k} \tag{1.10b}$$

Integrals and sums in Euclidean space are defined as are defined

$$\int_{X} \equiv \int \mathrm{d}\tau \int_{\boldsymbol{x}}$$
(1.11a)

$$\sum_{K} \equiv \frac{1}{\beta} \sum_{k_n} \int_{k}$$
(1.11b)

For Feynman slash notation $\not k \equiv \gamma^{\mu}k_{\mu}$, we will use the shorthand $\not k^{0} = \gamma^{0}k_{0}$, $\not k = \gamma^{i}k_{i}$ and $\not k = \gamma^{0}k_{0} + \gamma^{i}k_{i} = \gamma^{0}k_{0} - \gamma \cdot \mathbf{k}$ where $\gamma = (i\sigma^{x}, i\sigma^{y})$. In Euclidean time $\not k \equiv \tilde{\gamma}^{\mu}K_{\mu}$ $\not k = \tilde{\gamma}^{0}ik_{n} + \tilde{\gamma}^{i}\mathbf{k}_{i}$ To go from to $\not k$ back to $\not k$ we have $i\not k \to \not k$. Further conventions are specified in the appendices.

2 Preliminaries

In this section, we set up the formalism required to compute $\mathcal{F}(t, \boldsymbol{x})$ in a $1/N_f$ expansion The generating function corresponding to Eqn. 1.4 is

$$\mathcal{Z} = \int \mathcal{D}A\mathcal{D}\psi \mathcal{D}\bar{\psi} \exp\left(iS_M\right) \tag{2.1}$$

In the limit $e \to \infty$, we can neglect the Maxwell term.

It will also be useful to consider the theory in Euclidean time. Setting $it \to \tau$ and $A_0 \to i A_{\tau}$ we obtain the following Euclidean action

$$\mathcal{L}_{E} = -\frac{1}{4e^{2}N_{F}}F^{2} + \sum_{a=1}^{N_{F}} \bar{\psi}_{a}(X)\tilde{\gamma}_{\mu}D_{\mu}\psi_{a}(X)$$
(2.2)

where the Euclidean and Minkowski Dirac matrices are related by $\tilde{\gamma}^0 \equiv \gamma^0$ and $\tilde{\gamma}^i \equiv -i\gamma^i$ and $\tilde{\gamma}^i = \tilde{\gamma}_i$. We will use repeated lower indices and capital letters when using the Euclidean metric This gives us the generating functional

$$\mathcal{Z}_E = \int \mathcal{D}A\mathcal{D}\psi \mathcal{D}\bar{\psi} \exp\left(-\int_X \mathcal{L}_E\right)$$
(2.3)

where $\int_X \equiv \int_0^\beta \mathrm{d}\tau \int_{\boldsymbol{x}}$.

To compute $F(t, \boldsymbol{x})$, we will need the Wightman, Euclidean, and Euclidean propagators for the fermions and the gauge field. For fermions these are defined as

$$\tilde{G}^{ab}(t,\boldsymbol{x}) = \operatorname{Tr}\left[\sqrt{\hat{\rho}}\psi_a(t,\boldsymbol{x})\sqrt{\hat{\rho}}\bar{\psi}_b(0,\boldsymbol{0})\right]$$
(2.4a)

$$G_E^{ab}(\tau, \boldsymbol{x}) = \operatorname{Tr}\left[\hat{\rho}\psi_a(\tau, \boldsymbol{x})\bar{\psi}_b(0, \boldsymbol{0})\right]$$
(2.4b)

$$G_R^{ab}(t, \boldsymbol{x}) = -i \operatorname{Tr} \left[\hat{\rho} \{ \psi_a(t, \boldsymbol{x}), \bar{\psi}_b(0, \boldsymbol{0}) \} \theta(t) \right]$$
(2.4c)

In momentum space these propagators can be written in the spectral representation

$$G_W(k) = \frac{\not\!\!\!/(k)}{2\cosh\frac{\beta k^0}{2}} \tag{2.5a}$$

$$G_E(\mathbf{k}) = \int \frac{\mathrm{d}\omega}{2\pi} \frac{\mathbf{p}(K)}{ik_n - \omega}$$
(2.5b)

$$G_R(k) = \int \frac{\mathrm{d}\omega}{2\pi} \frac{\rho(k)}{k^0 - \omega + i\epsilon}$$
(2.5c)

where we have defined the spectral function as

$$\boldsymbol{p}(k) = -2\Im[G_R(\boldsymbol{k})] \tag{2.6}$$

For free fermions the spectral function is

$$\boldsymbol{\rho}(k^0, \boldsymbol{k}) = \frac{\pi \boldsymbol{k}}{E_{\boldsymbol{k}}} [\delta(k^0 - E_{\boldsymbol{k}}) - \delta(k^0 + E_{\boldsymbol{k}})]$$
(2.7)

which gives us the retarded and Wightman propagators

$$G_W(k) = \sum_s \frac{sk\!\!\!/\delta(k^0 - sE_k)}{2\cosh\frac{\beta E_k}{2}}$$
(2.8a)

$$G_R(k) = \frac{k}{(k^0 + i\epsilon)^2 - E_k^2}$$
(2.8b)

Similarly, for the gauge field we define the propagators as

$$\mathcal{D}_{W}^{\mu\nu}(t,\boldsymbol{x}) = \operatorname{Tr}\left[\sqrt{\hat{\rho}}A^{\mu}(t,\boldsymbol{x})\sqrt{\hat{\rho}}A^{\nu}(0,\boldsymbol{0})\right]$$
(2.9a)

$$\mathcal{D}_{E}^{\mu\nu}(\tau, \boldsymbol{x}) = i \operatorname{Tr} \left[\hat{\rho} A^{\mu}(\tau, \boldsymbol{x}) A^{\nu}(0, \boldsymbol{0}) \right]$$
(2.9b)

$$\mathcal{D}_{R}^{\mu\nu}(t,\boldsymbol{x}) = -i \mathrm{Tr}\Big[\hat{\rho}\left[A^{\mu}(t,\boldsymbol{x}), A^{\nu}(0,\boldsymbol{0})\right]\theta(t)\Big]$$
(2.9c)

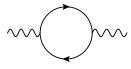


Figure 2: The fermion polarization bubble is the O(1) contribution to the gauge field propagator and dominates over the bare term at low energies.

In the spectral representation we can write these as

$$\mathcal{D}_W^{\mu\nu}(k) = \frac{\mathcal{A}^{\mu\nu}(k)}{2\sinh\frac{\beta k^0}{2}} \tag{2.10a}$$

$$\mathcal{D}_{E}^{\mu\nu}(K) = \int \frac{\mathrm{d}\omega}{2\pi} \frac{\mathcal{A}^{\mu\nu}(\omega, \mathbf{k})}{ik_{n} - \omega}$$
(2.10b)

$$\mathcal{D}_{R}^{\mu\nu}(k) = \int \frac{\mathrm{d}\omega}{2\pi} \frac{\mathcal{A}^{\mu\nu}(\omega, k)}{k^{0} - \omega + i\epsilon}$$
(2.10c)

(2.10d)

where we define the spectral function as

$$\mathcal{A}^{\mu\nu} = -2\Im \mathcal{D}_{B}^{\mu\nu}(k)] \tag{2.11}$$

The gauge field propagator $\mathcal{D}^{\mu\nu}$ is O(1) in N_f and hence a non-perturbative object. Since the self energy dominates at low energies and $\mathcal{D}^{\mu\nu}$ completely in terms of the self energy.

At finite temperature, the choice of frame breaks Lorentz invariance. As a result, longitudinal and transverse become distinct. In 2 + 1d, the photon has one longitudinal and one transverse polarization with associated polarization vectors $\epsilon_L^{\mu}(k) \epsilon_T^{\mu}(k)$. A thermal mass can appear in the longitudinal component of the longitudinal part without violating gauge invariance. To make calculation simpler we will use Coulomb gauge throughout with gauge fixing condition $\nabla \cdot \mathbf{A} = 0$. In this gauge, we define the longitudinal polarization vector $\epsilon_L^{\mu}(k) = u^{\mu} = (1, 0, 0)$, where u^{μ} is the rest frame of the medium. For \mathbf{k} lying along the x axis we can write the transverse polarization vector as following

$$\epsilon_T^{\mu}(k) = \frac{1}{|\mathbf{k}|} \left(0, -k^y, k^x \right) \tag{2.12}$$

In this gauge, we can write the bare propagator in the following form

$$i\mathcal{D}^{\mu\nu}(k^0, \mathbf{k}) = -\frac{i}{\mathbf{k}^2} u^{\mu} u^{\nu} - \frac{i}{k^2} P_T^{\mu\nu}(k)$$
(2.13)

where $P_T^{\mu\nu}(k)$ is a transverse projection tensor defined as

$$P_T^{\mu\nu}(k) = \left(\delta^{ij} - \frac{k^i k^j}{|\mathbf{k}|^2}\right) g_i^{\mu} g_j^{\nu}$$
(2.14)

We can also write $P_T^{\mu\nu}(k)$ as a tensor product of the transverse polarization vectors

$$P_T^{\mu\nu}(k) = \epsilon_T^{\mu}(k)\epsilon_T^{\mu}(k)$$
(2.15)

For the self energy, current conservation requires

$$k_{\mu}\Pi^{\mu\nu}(k) = 0 \tag{2.16}$$

This allows us to write it with the following tensor structure.

$$\Pi^{\mu\nu}(k) = \frac{k^2}{k^2} \Pi^{00}(k) P_L^{\mu\nu}(k) + \Pi^{yy} P_T^{\mu\nu}(k)$$
(2.17)

where longitudinal projector is defined as

$$P_L^{\mu\nu}(k) = \left(-g^{\mu\nu} + \frac{k^{\mu}k^{\nu}}{k^2}\right) - P_T^{\mu\nu}(k)$$
(2.18)

Since the tensor 2.17 has only two independent components, we can calculate everything in terms of the spatial components of the self energy $\Pi^{xx}(k^0, \mathbf{k})$, $\Pi^{yy}(k^0, \mathbf{k})$ and write $\Pi^{00}(k^0, \mathbf{k})$ in terms of these functions.

We start with the following expression for $\Pi_{\mu\nu}(K)$ in Euclidean time

$$\Pi_{\mu\nu}(ik_n, \boldsymbol{k}) = \sum_{P} \operatorname{Tr}\left[\tilde{\gamma}_{\mu} \frac{-i\boldsymbol{k}}{P^2} \tilde{\gamma}_{\nu} \frac{-i(\boldsymbol{k} - \boldsymbol{k})}{(K-P)^2}\right]$$
(2.19)

For For Euclidean gamma matrices we have

$$\operatorname{Tr}[\tilde{\gamma}_{\mu} \not\!\!\!P \tilde{\gamma}_{\nu} \not\!\!Q] = -2(P_{\mu}(K_{\nu} - P_{\nu}) + P_{\nu}(K_{\mu} - P_{\mu}) - \delta_{\mu\nu}(P \cdot (K - P))$$
(2.20)

which gives us

$$\Pi_{\mu\nu}(K) = -2 \sum_{\{P\}} \left[\frac{P_{\mu}(K - P_{\nu}) + P_{\nu}(K - P_{\mu}) - \delta_{\mu\nu}P \cdot (K - P)}{P^2(K - P)^2} \right]$$
(2.21)

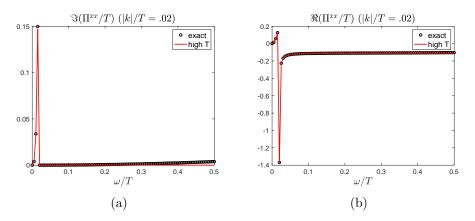


Figure 3: The imaginary and real parts of the full polarization component $\Pi^{xx}(k^0, \mathbf{k})$ are plotted against the high temperature limits in Fig. 3a and Fig. 3b respectively.

We can simplify the $K^{\mu}P^{\nu} + K^{\nu}P^{\mu}$ terms by shifting $P \to K - P$ in half of this term to get

$$\Pi_{\mu\nu}(K) = -\sum_{\{P\}} \left[\frac{2\delta_{\mu\nu}}{P^2} + \frac{-K^2 \delta_{\mu\nu} + 2K_{\mu}K_{\nu} - 4P_{\mu}P_{\nu}}{P^2(K-P)^2} \right]$$
(2.22)

We leave the rest of the calculation of the polarization bubble to appendix A. We write the full photon propagator in terms of $\Pi^{00}(k^0, \mathbf{k})$ and $\Pi^{yy}(k^0, \mathbf{k})$ the as

$$i\mathcal{D}^{\mu\nu}(k) = -\frac{i}{\frac{1}{e^2}k^2 - \Pi^{00}(k^0, \mathbf{k})}u^{\mu}u^{\nu} - \frac{i}{\frac{1}{e^2}k^2 - \Pi^{yy}(k^0, \mathbf{k})}P_T^{\mu\nu}(k)$$
(2.23)

Since the self energy is O(1), it will always dominate over the bare term. Thus we drop the bare term and write

$$i\mathcal{D}^{\mu\nu}(k) = \frac{i}{\Pi^{00}(k^0, \mathbf{k})} u^{\mu} u^{\nu} + \frac{i}{\Pi^{yy}(k^0, \mathbf{k})} P_T^{\mu\nu}(k)$$
(2.24)

At finite temperature, a thermal mass $m_{thermal} = \frac{\sqrt{eT \log 2}}{\pi}$ will appear in the longitudinal part of the propagator Π^{00} . This does not violate gauge invariance and is due to the Debye screening of the gauge field.

Next we consider the first correction to the fermion self energy. Since the fermion mass is $1/N_f$ suppressed, to leading order the physical effects are controlled by the imaginary. This introduce a damping rate $\Gamma_{\mathbf{k}}$ leading to a finite lifetime to the fermions. In terms of the photon and free fermion spectral functions, we can write the self energy as

$$\Sigma(\mathbf{k}) = -\frac{1}{N_F} \sum_{\{P\}} \int \frac{\mathrm{d}\nu}{2\pi} \int \frac{\mathrm{d}\omega}{2\pi} \tilde{\gamma}_{\mu} \frac{\mathbf{p}(\omega, \mathbf{p})}{ip_n - \omega} \tilde{\gamma}_{\nu} \frac{\mathcal{A}_{\mu\nu}(\nu, \mathbf{k} - \mathbf{p})}{ik_n - ip_n - \nu}$$
(2.25)




Figure 4: The leading contribution to the fermion self energy is $O(\frac{1}{N_F})$ so the correction to the mass can be neglected.

Doing the Matsubara sum gives us

$$\Sigma(\mathbf{k}) = \frac{1}{N_F} \int_{\mathbf{p}} \int \frac{\mathrm{d}\nu}{2\pi} \int \frac{\mathrm{d}\omega}{2\pi} \tilde{\gamma}_{\mu} \mathbf{p}(\omega, \mathbf{p}) \tilde{\gamma}_{\nu} \mathcal{A}_{\mu\nu}(\nu, \mathbf{k} - \mathbf{p}) \Big(\frac{1 - n_F(\omega) + n_B(\nu)}{ik_n - \omega - \nu} \Big) \quad (2.26)$$

Analytically continuing back to real time and inserting the free fermion spectral function gives us

$$\Sigma_{R}(\mathbf{k}) = \frac{1}{N_{F}} \int_{\mathbf{p}} \int \frac{\mathrm{d}\nu}{2\pi} \int \frac{\mathrm{d}\omega}{2\pi} \sum_{s=\pm} \frac{\pi s \delta(\omega - sE_{\mathbf{p}}) \gamma_{\mu} \mathbf{p} \gamma_{\nu}}{E_{\mathbf{p}}} \mathcal{A}^{\mu\nu}(\nu, \mathbf{k} - \mathbf{p}) \frac{1 - n_{F}(\omega) + n_{B}(\nu)}{ik_{n} - \omega - \nu} (2.27)$$
$$= \frac{1}{N_{F}} \int_{\mathbf{p}} \frac{\mathrm{d}\nu}{2\pi} \sum_{s=\pm} \frac{s}{2E_{\mathbf{p}}} \gamma_{\mu} \mathbf{p}_{s} \gamma_{\nu} \mathcal{A}^{\mu\nu}(\nu, \mathbf{k} - \mathbf{p}) \frac{1 - n_{F}(sE_{\mathbf{p}}) + n_{B}(\nu)}{k^{0} - sE_{\mathbf{p}} - \nu + i\epsilon}$$

where $p_s = (sE_p, p)$ and $E_p = |p|$. Defining Γ_k as the imaginary part of the pole in the propagator, Γ_k can be written in terms of the self energy as

$$\Gamma_{\boldsymbol{k}} = -\frac{1}{2E_{\boldsymbol{k}}} \Im \operatorname{Tr}[\boldsymbol{k} \Sigma_{R}(\boldsymbol{k})] \Big|_{\boldsymbol{k}^{0} = E_{\boldsymbol{k}}}$$
(2.28)

Taking the imaginary part of Eq. 2.28 we have

$$\Im \Sigma_{R}(\boldsymbol{k}) = -\frac{1}{N_{F}} \int_{\boldsymbol{p}} \int \frac{\mathrm{d}\nu}{2\pi} \sum_{s=\pm} \frac{\pi s}{2E_{\boldsymbol{p}}} \gamma_{\mu} \boldsymbol{p}_{s} \gamma_{\nu} \mathcal{A}^{\mu\nu}(\nu, \boldsymbol{k} - \boldsymbol{p}) \delta(k^{0} - sE_{\boldsymbol{p}} - \nu) \qquad (2.29)$$
$$(1 - n_{F}(sE_{\boldsymbol{p}}) + n_{B}(\nu))$$
$$= -\frac{1}{N_{F}} \int_{\boldsymbol{p}} \frac{s}{4E_{\boldsymbol{p}}} \sum_{s=\pm} \left[\gamma_{\mu} \boldsymbol{p}_{s} \gamma_{\nu} \mathcal{A}^{\mu\nu}(k - p_{s})(1 - n_{F}(sE_{\boldsymbol{p}}) + n_{B}(k^{0} - sE_{\boldsymbol{p}})) \right]$$

Expanding the photon propagator into its longitudinal and transverse components, this becomes

$$\Gamma_{\boldsymbol{k}} = -\frac{1}{2E_{\boldsymbol{k}}} \Im \operatorname{Tr}[\boldsymbol{k} \Sigma_{R}(\boldsymbol{k})] \Big|_{\boldsymbol{k}^{0} = E_{\boldsymbol{k}}}$$

$$= \frac{1}{N_{F}} \int_{\boldsymbol{p}} \sum_{s=\pm} \sum_{\lambda=L,T} \frac{s}{4E_{\boldsymbol{k}}E_{\boldsymbol{p}}} \mathcal{A}_{\lambda}(\boldsymbol{k} - p_{s})(2(\boldsymbol{k} \cdot \epsilon_{\lambda}(\boldsymbol{k} - p_{s}))(p_{s} \cdot \epsilon_{\lambda}(\boldsymbol{k} - p_{s})) - \boldsymbol{k} \cdot p_{s}(\epsilon_{\lambda}(\boldsymbol{k} - p_{s}) \cdot \epsilon_{\lambda}(\boldsymbol{k} - p_{s})))$$

$$(1 - n_{F}(sE_{\boldsymbol{p}}) + n_{B}(\boldsymbol{k}^{0} - sE_{\boldsymbol{p}}))\Big|_{\boldsymbol{k}^{0} = E_{\boldsymbol{k}}}$$

$$(2.30)$$

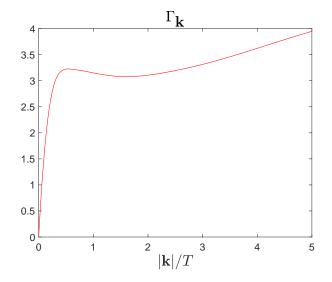


Figure 5: A plot of the fermion decay rate Γ_k in units of temperature which vanishes as $k \to 0$.

We can evaluate Eq. 2.30 in Coulomb gauge by choosing the longitudinal polarization vector $\epsilon_L^{\mu} = u^{\mu}$. The complete expression is given in B. We also note that this expression is consistent with the finite temperature optical theorem. Implementing $\Gamma_{\mathbf{k}}$ as a shift in the pole, we can write the retarded propagator as

$$G_R(\mathbf{k}) = \frac{1}{2E_{\mathbf{k}}} \Big(\frac{\gamma^0 E_{\mathbf{k}} - \gamma \cdot \mathbf{k}}{k^0 - E_{\mathbf{k}} + i\Gamma_{\mathbf{k}}} - \frac{-\gamma^0 E_{\mathbf{k}} + \gamma \cdot \mathbf{k}}{k^0 + E_{\mathbf{k}} + i\Gamma_{\mathbf{k}}} \Big).$$
(2.31)

Note that the fermion 2-point function is not gauge invariant, so this decay rate is not manifestly gauge invariant and is defined in the Coulomb gauge which we use. It is consistently used below in the $1/N_F$ expansion to compute gauge-invariant observables, and it presumably manifests in other gauge-invariant response functions.

3 Diagrammatic expansion for the squared fermion anti-commutator

We now consider the diagrammatic expansion of the squared anti-commutator of two fermion operators by expanding $\mathcal{F}(t, \boldsymbol{x})$ in the interaction on both time folds and keeping only diagrams to order $1/N_F$ which are uncrossed. The rules are very similar to those summarized in [59] except all of the propagators and hence rungs have a matrix structure. In summary:

1. Vertex insertions are restricted to lie on real time folds

2. Horizontal lines correspond to retarded or advanced photon or fermions propagators including self energy corrections

3. Vertical lines correspond to full photon propagators or bare fermion Wightman propaga-

 tors

4. Each rung or pair of rails is a matrix in spinor space and can be written in terms of a tensor product basis of gamma matrices. A rung or pair of rails is added to the ladder by matrix multiplication.

We now consider the two rungs at this order. The first rung involves a single photon Wightman function sandwiched between two gamma matrices. The whole rung can be giving us the following expression

$$\mathcal{R}_1(k-k') = \frac{1}{N_F} \gamma_\mu \mathcal{D}_W^{\mu\nu}(k-k')\gamma_\nu$$

$$= \frac{1}{N_F} \gamma_\mu \mathcal{Q}_B(k^0 - k'^0) \mathcal{A}^{\mu\nu}(k-k')\gamma_\nu$$
(3.1)

where we define $\mathcal{Q}_B(\omega) = (2\sinh(\frac{\beta\omega}{2}))^{-1}$ for bosons and $\mathcal{Q}_F(\omega) = (2\cosh(\frac{\beta\omega}{2}))^{-1}$ for fermions. We can write the longitudinal and transverse contributions to $\mathcal{R}_1(k-k')$ in terms of a tensor products of polarization vectors. In 2 + 1d, we can express the transverse projector $P_T^{\mu\nu}(k)$ as the tensor product of a single transverse polarization vector

$$P_T^{\mu\nu}(k) = \epsilon_T^{\mu}(\boldsymbol{k})\epsilon_T^{\nu}(\boldsymbol{k})$$
(3.2)

where we define $\epsilon_T^{\nu}(\mathbf{k})$ lying along the x axis as

$$\epsilon_T^{\mu}(\boldsymbol{k} - \boldsymbol{k}') = \frac{1}{|\boldsymbol{k}|} \left(0, -k^y, k^x \right) \tag{3.3}$$

Defining $\bar{k} = k - k'$ as the relative momentum, we can write a general expression for $\mathcal{R}_1(\bar{k})$

$$\mathcal{R}_1(\bar{k}) = \frac{1}{N_F} \sum_{\lambda=L,T} \mathcal{Q}_B(\bar{k}^0) \mathcal{A}_\lambda(\bar{k}) (\not{\epsilon}_\lambda(\bar{k}) \not{\epsilon}_\lambda(\bar{k}))$$
(3.4)

where we have separated the longitudinal and transverse parts of the rung. Using the definitions of the longitudinal and transverse polarization vectors this becomes

$$\mathcal{R}_1(\bar{k}) = \frac{\mathcal{Q}_B(\bar{k}^0)}{N_F} \left(\mathcal{A}_L(\bar{k})(\gamma_0\gamma_0) + \mathcal{A}_T(\bar{k})(\gamma_i\gamma_j)(\delta^{ij} - \hat{\bar{k}}^i\hat{\bar{k}}^j) \right)$$
(3.5)

The second rung is a box structure consisting of two fermion Wightman functions and two retarded photon propagators. We can write this as

$$\mathcal{R}_2(k,k') = \frac{1}{N_F} \int_p \gamma_\rho G_W(\not p - \not k') \gamma_\sigma \gamma_\nu G_W(\not k - \not p) \gamma_\mu \mathcal{D}_R^{\sigma\nu}(p) \mathcal{D}_R^{\mu\rho}(q-p)$$
(3.6)

where $p^{\mu} = (p^0, \mathbf{p})$ Inserting the free fermion spectral functions, we get

$$\mathcal{R}_{2}(k,k') = \frac{1}{N_{F}} \int_{p} \sum_{ss'=\pm} \frac{\pi^{2} ss' \delta((p^{0} - k'^{0}) - s' E_{k'-p}) \delta((k^{0} - p^{0}) - s E_{k-p})}{E_{k'-p} E_{k-p}} \qquad (3.7)$$
$$\mathcal{Q}_{F}(p^{0} - k'^{0}) \mathcal{Q}_{F}(k^{0} - p^{0}) (\gamma_{\rho}(\not p - \not k') \gamma_{\sigma} \gamma_{\nu}(\not k - \not p) \gamma_{\mu}) \mathcal{D}_{R}^{\mu\rho}(q-p) \mathcal{D}_{R}^{\sigma\nu}(p)$$

defining the absolute Lorentz momentum $K = \frac{k+k'}{2}$ corresponding to the Lorentz vector $K^{\mu} = (K^0, \mathbf{K})$ and the relative momentum $\bar{k} = k - k'$ corresponding to the Lorentz vector $\bar{k}^{\mu} = (\bar{k}^0, \bar{k})$. Shifting $p \to p + K$, we define $E_{\pm} = E_{\bar{k}/2\pm p}$ given by

$$E_{\pm} = \sqrt{|\bar{\boldsymbol{k}}|^2/4 + |\boldsymbol{p}|^2 \pm |\bar{\boldsymbol{k}}||\boldsymbol{p}|\cos\theta}$$
(3.8)

where θ is the angle between \bar{k} and p This gives us

$$\mathcal{R}_{2}(k,k') = \frac{1}{N_{F}} \int_{p} \sum_{ss'=\pm} \frac{\pi^{2} ss' \delta(\bar{k}^{0}/2 + p^{0} - sE_{+}) \delta(\bar{k}^{0}/2 - p^{0} - s'E_{-})}{E_{+}E_{-}}$$

$$\mathcal{Q}_{F}(-\bar{k}^{0}/2 - p^{0}) \mathcal{Q}_{F}(\bar{k}^{0}/2 - p^{0}) (\gamma_{\rho}(\bar{k}/2 + p)\gamma_{\sigma}\gamma_{\nu}(\bar{k}/2 - p)\gamma_{\mu}) \mathcal{D}_{R}^{\mu\rho}(q - p - K) \mathcal{D}_{R}^{\sigma\nu}(p + K)$$
(3.9)

performing the p^0 integral in Eq. 3.8, we get

$$\mathcal{R}_{2}(\bar{k},K) = \frac{1}{N_{F}} \int_{\mathcal{P}} \sum_{ss'=\pm} \frac{\pi s s' \delta(\bar{k}^{0} - sE_{+} - s'E_{-})}{2E_{+}E_{-}} \mathcal{Q}_{F}(s'E_{-}) \mathcal{Q}_{F}(\bar{k}^{0} - s'E_{-}) \qquad (3.10)$$
$$(\gamma_{\rho}(\bar{k}/2 + \tilde{p})\gamma_{\sigma}\gamma_{\nu}(\bar{k}/2 - \tilde{p})\gamma_{\mu}) \mathcal{D}_{R}^{\sigma\nu}(\tilde{p} + K) \mathcal{D}_{R}^{\mu\rho}(-\tilde{p} - K)$$

where $\tilde{p}^{\mu} = (\bar{k}^0/2 - s'E_-, \mathbf{p})$. In three dimensions $\gamma^{\mu}\gamma^{\nu}\gamma^{\rho} = g^{\mu\nu}\gamma^{\rho} - g^{\mu\rho}\gamma^{\nu} + g^{\nu\rho}\gamma^{\mu}$ which allows us to write Eqn. 3.11 in terms of the polarization vectors as follows

$$\mathcal{R}_{2,\lambda\lambda'}(\bar{k},K) = \frac{1}{N_F} \int_{\boldsymbol{p}} \sum_{\lambda\lambda'=L,T} \sum_{ss'=\pm} \frac{\pi ss'\delta(\bar{k}^0 - sE_+ - s'E_-)}{2E_+E_-} \mathcal{Q}_F(s'E_-) \mathcal{Q}_F(\bar{k}^0 - s'E_-(\mathfrak{F}.\mathfrak{1}))$$

$$((\bar{k}+2\tilde{p})\cdot\epsilon_{\lambda'}(-\tilde{p}-K)) \not\in_{\lambda}(\tilde{p}+K) - (\bar{k}/2 + \tilde{p})\epsilon_{\lambda}(\tilde{p}+K) \cdot \epsilon_{\lambda'}(-\tilde{p}-K))$$

$$((\bar{k}-2\tilde{p})\cdot\epsilon_{\lambda}(\tilde{p}+K)) \not\in_{\lambda'}(-\tilde{p}-K) - (\bar{k}/2 - \tilde{p})\epsilon_{\lambda}(\tilde{p}+K) \cdot \epsilon_{\lambda'}(-\tilde{p}-K))$$

$$\mathcal{D}_{R\lambda}(\tilde{p}+K) \mathcal{D}_{R\lambda'}(-\tilde{p}-K)$$

Since the external momentum \boldsymbol{q} is $O\left(\frac{1}{N_F}\right)$, the momenta of the two photon propagators are approximately anti-parallel. Therefore, we only need to consider terms in the sum over λ where $\lambda = \lambda'$.

We can now write the whole rung in the tensor product form

$$\mathcal{R}_{2}(\bar{k},K) = \frac{1}{N_{F}} \int_{\boldsymbol{p}} \sum_{ss'=\pm} \sum_{\lambda=L,T} \frac{\pi ss' \delta(\bar{k}^{0} - sE_{+} - s'E_{-})}{2E_{+}E_{-}} \mathcal{Q}_{F}(s'E_{-}) \mathcal{Q}_{F}(\bar{k}^{0} - s'E_{-}) (3.12)$$
$$\mathcal{D}_{R,\lambda}(\tilde{p}+K) \mathcal{D}_{R,\lambda}(-\tilde{p}-K) \left(\mathcal{R}_{2,\lambda}^{(1)}(\bar{k},K,\boldsymbol{p})^{\mu} \gamma_{\mu} \mathcal{R}_{2,\lambda}^{(2)}(\bar{k},K,\boldsymbol{p})^{\nu} \gamma_{\nu} \right)$$

where we define the coefficients of $\gamma_{\mu} \otimes \gamma_{\nu}$ as

$$\mathcal{R}_{2}^{\mu\nu}(\bar{k},K) = \frac{1}{N_{F}} \int_{p} \sum_{\pi s s' = \pm} \sum_{\lambda = L,T} \frac{s s' \delta(\bar{k}^{0} - sE_{+} - s'E_{-})}{2E_{+}E_{-}} \mathcal{Q}_{F}(s'E_{-}) \mathcal{Q}_{F}(\bar{k}^{0} - E_{-})$$
(3.13)
$$\mathcal{D}_{R,\lambda}(\tilde{p} + K) \mathcal{D}_{R,\lambda}(-\tilde{p} - K) \mathcal{R}_{2,\lambda}^{(1)}(\bar{k},K,\boldsymbol{p})^{\mu} \mathcal{R}_{2,\lambda}^{(2)}(\bar{k},K,\boldsymbol{p})^{\nu}$$

The expressions for the matrix elements defined in 3.14 are contained in appendix.

We can do the integral over $|\mathbf{p}|$ where the zeroes of the delta function are given by

$$|\mathbf{p}|_{0} = \frac{\bar{k}^{0}}{2} \sqrt{\frac{(\bar{k}^{0})^{2} - |\bar{\mathbf{k}}|^{2}}{(\bar{k}^{0})^{2} - |\bar{\mathbf{k}}|^{2} \cos^{2} \theta_{\mathbf{p}}}}$$
(3.14)

where θ_{p} is the angle between the loop momenta p and the relative momenta \bar{k} . For the root to be positive, we have condition $(k^{0})^{2} < |\mathbf{k}|^{2} \cos^{2} \theta$ or $(k^{0})^{2} > |\mathbf{k}|^{2}$, which occurs for (s, s') = (1, 1) and $(s, s') = (\pm 1, \pm 1)$.

4 Bethe Salpeter equation and the Lyapunov exponent

Our diagrammatic expansion of the squared fermion anti-commutator will give us an integral equation we will solve to obtain the Lyapunov exponent and butterfly velocity. This equation is reminiscent of the original Bethe-Salpeter equations first used to study bound states in quantum electrodynamics in [60][61][62].

In matrix form, the equation for the ladder is basis dependent. However it, turns out that at long times, we can take advantage of the matrix structure of this equation and turn it into two scalar equations for components of a "wave-function" To illustrate this, we start define the Lorentz vectors $q^{\mu} = (\nu, q) k^{\mu} = (k^0, \mathbf{k})$ and the following on-shell projectors

$$\Lambda_{\pm}^{(i)}(\boldsymbol{k}) = \frac{E_{\boldsymbol{k}} \pm \gamma^0 \boldsymbol{\gamma} \cdot \boldsymbol{k}}{2E_{\boldsymbol{k}}}$$
(4.1)

where i = 1, 2 refers to the particle index and $\gamma \cdot \mathbf{k} = -\gamma^i k_i$. These have the following properties

$$\Lambda_{\pm}^{(i)}(\boldsymbol{k})\Lambda_{\pm}^{(i)}(\boldsymbol{k}) = \Lambda_{\pm}^{(i)}(\boldsymbol{k}), \quad \Lambda_{\pm}^{(i)}(\boldsymbol{k})\Lambda_{\mp}^{(i)}(\boldsymbol{k}) = 0, \quad \Lambda_{+}^{(i)}(\boldsymbol{k}) + \Lambda_{-}^{(i)}(\boldsymbol{k}) = \mathbb{1}$$
(4.2)

The eigenvectors of $\Lambda_{\pm}^{(i)}(\boldsymbol{k})$ are

$$u_{+}(k) = \left(\frac{E_{k}}{ik^{x} + k^{y}}, 1\right)$$
(4.3a)

$$u_{-}(k) = \left(-\frac{E_{\boldsymbol{k}}}{ik^x + k^y}, 1\right) \tag{4.3b}$$

From Eqns. 4.3a and 4.3b we see $u_{-}(\mathbf{k}) = u_{+}(-\mathbf{k})$. Acting with the projectors on $u_{\pm}(\mathbf{k})$ we get

$$\Lambda_{\pm}(\boldsymbol{k})u_{\pm}(\boldsymbol{k}) = u_{\pm}(\boldsymbol{k}) \quad \Lambda_{\mp}(\boldsymbol{k})u_{\pm}(\boldsymbol{k}) = 0$$
(4.4a)

From this, we conclude that $u_{\pm}(\mathbf{k})$ are eigenvectors of $\Lambda_{\pm}(\mathbf{k})$ with eigenvalue one and $u_{\pm}(\mathbf{k})$ are an eigenvectors of $\Lambda_{\mp}(\mathbf{k})$ with eigenvalue zero. We define $\Lambda_s^{(1)}(\mathbf{k})\Lambda_{s'}^{(2)}(\mathbf{k})$ as the tensor product of two projection operators. Eq. 4.2 gives us the additional four properties

$$(\Lambda_{+}^{(1)}(\boldsymbol{k})\Lambda_{+}^{(2)}(\boldsymbol{k}) + (\Lambda_{-}^{(1)}(\boldsymbol{k})\Lambda_{+}^{(2)}(\boldsymbol{k}) + (\Lambda_{+}^{(1)}(\boldsymbol{k})\Lambda_{-}^{(2)}(\boldsymbol{k})) + (\Lambda_{-}^{(1)}(\boldsymbol{k})\Lambda_{-}^{(2)}(\boldsymbol{k})) = \mathbb{1}$$
(4.5)

The eigenvectors of $u_{\pm}^{(1,2)}$. $\Lambda_s^{(1)}(\mathbf{k})\Lambda_{s'}^{(2)}(\mathbf{k})$ can be written as tensor products of the form

$$u_{ss'}^{(1,2)}(\boldsymbol{k}) = u_s^{(1)}(\boldsymbol{k})u_{s'}^{(2)}(\boldsymbol{k})$$
(4.6)

We can use the free fermion spectral function to write the retarded Green's function in the form $kg_R(k)$.

$$G_R^*(k - q)G_R(k) = (k - q)kg_R^*(k - q)g_R(k)$$
(4.7)

Consider the product $g_R^*(q-k)g_R(k)$. Writing it explicitly in terms of momentum and frequency arguments we have

$$g_{R}^{*}(k-q)g_{R}(k) = \sum_{ss'=\pm} \frac{ss'}{4E_{k}E_{k-q}} \left(\frac{1}{k^{0}-\nu-sE_{k-q}-i\epsilon}\right) \left(\frac{1}{k^{0}-s'E_{k}+i\epsilon}\right)$$
(4.8)

Evaluating the k^0 integral we have four poles: $k^0 = \nu - sE_{k-q} + i\epsilon$ and $k^0 = s'E_k - i\epsilon$ which give residues proportional to $\sim (\nu + sE_{k-q} - s'E_k)^{-1}$. To get the longtime behavior, we keep only the contribution from the most singular terms $\sim (\nu \pm E_{k-q} \mp E_k)^{-1}$ where we close the contour clockwise on the lower half plane In the end we have

$$g_R^*(k-q)g_R(k) \to \sum_{s=\pm} -\frac{\pi i\delta(k^0 - sE_k)}{2E_{k-q}E_k} \left[\frac{1}{\nu - s(E_k - E_{k-q}) + i\epsilon}\right]$$
(4.9)

Note that for q = 0, these terms become proportional to ν^{-1} . Assuming $\Gamma_{q-k} \approx \Gamma_q$ we can shift the poles in 4.9 to get

$$g_{R}^{*}(k-q)g_{R}(k) \to \sum_{s=\pm} \frac{\pi i\delta(k^{0} - sE_{k})}{2E_{k-q}E_{k}} \left[\frac{1}{\nu - s(E_{k} - E_{k-q}) + 2i\Gamma_{k}}\right]$$
(4.10)

For small q, we can express Eqn. 4.9 in terms of projection operators as follows

$$G_R^*(\mathbf{k} - \mathbf{q})G_R(\mathbf{k}) \approx \sum_{s=\pm} s2\pi i\delta(k^0 - sE_{\mathbf{k}}) \frac{\Lambda_s^{(1)}(\mathbf{k})\gamma^0 \Lambda_s^{(2)}(\mathbf{k})\gamma^0}{\nu - s(E_{\mathbf{k}} - E_{\mathbf{k}-\mathbf{q}}) + 2i\Gamma_{\mathbf{k}}}$$
(4.11)

where we used using $(\gamma^0)^2 = 1$. Consider the first term in the ladder, which is the tensor product of two retarded Green's functions

$$\mathcal{F}_0(t, \boldsymbol{x}) = \frac{1}{N_F} [G_R(t, \boldsymbol{x}) G_R^*(t, \boldsymbol{x})]$$
(4.12)

In momentum space we can define the object f(q, k) as

$$\mathcal{F}(q) = \frac{1}{N_F} \int_k f(q,k) \tag{4.13}$$

And write the first term as

$$\mathcal{F}_0(q) = \frac{1}{N_F} \int_k G_R^*(k - q) G_R(k)$$
(4.14)

We can now write the infinite ladder as

$$\mathcal{F}(q) = \frac{1}{N_F} \int_k G_R^*(\not k - \not q) G_R(\not k) \left(\mathbb{1} + \int_{k'} \mathcal{R}(k, k') f(k, k', q) \right)$$
(4.15)

Where $q^{\mu} = (\nu, \boldsymbol{q}), k^{\mu} = (k^0, \boldsymbol{k})$ and $k'^{\mu} = (k'^0, \boldsymbol{k}')$, and $\mathcal{R}(k, k')$ is the sum of the two rungs. It is important to note that we have computed the two rungs in a different basis, and we would need to use the Fierz identities to explicitly write $\mathcal{R}(k, k')$ in the correct matrix form. Assuming exponential growth at long times, the ladder will remain invariant under the addition of one rung. For \boldsymbol{q} small, we can make the approximation $E_{\boldsymbol{k}} - E_{\boldsymbol{k}-\boldsymbol{q}} = \delta E_{\boldsymbol{q}} \approx \boldsymbol{q} \cdot v_{\boldsymbol{k}}$ where $v_{\boldsymbol{k}} = \nabla_{\boldsymbol{k}} E_{\boldsymbol{k}}$ is the group velocity. Dropping the constant term and inserting Eqn. 4.11

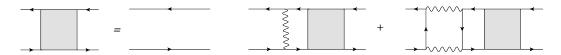


Figure 6: A diagrammatic picture of the square of the fermion anticommutator. The lower rails and retarded propagators and upper rails are advanced propators and the rails are Wightman functions.

into 4.15, we get

$$(-i\nu + i\delta E_{\boldsymbol{q}} + 2\Gamma_{\boldsymbol{k}})f(q,k) = \frac{1}{N_F} \int_{k'} \sum_{s=\pm} (\Lambda_s^{(1)}(\boldsymbol{k})\gamma^0 \Lambda_s^{(2)}(\boldsymbol{k})\gamma^0)\delta(k^0 - E_{\boldsymbol{k}})\mathcal{R}(k,k')f(q,k')$$
(4.16)

Acting on both sides of Eqn. 4.16 with $(\Lambda_s^{(1)}(\mathbf{k})\gamma^0\Lambda_s^{(2)}(\mathbf{k})\gamma^0)$, we see from Eqn. 4.5 that Eqn. 4.16 is just multiplied by one or zero. So instead of considering the matrix f(q, k), we can consider an eigenvalue equation for a vector v(q, k) which is an eigenvector of the projection operators. We can now propose the following on-shell form of v(q, k)

$$v(\nu, \boldsymbol{q}, \boldsymbol{k}) = \sum_{s=\pm} \Lambda_s^{(1)}(\boldsymbol{k}) \Lambda_s^{(2)}(\boldsymbol{k}) \delta(k^0 - sE_{\boldsymbol{k}}) v_s(\nu, \boldsymbol{q}, \boldsymbol{k})$$
(4.17)

Since $v_{\pm}(\nu, \boldsymbol{q}, \boldsymbol{k})$ are eigenstates of $\Lambda_{\pm}^{(1)}(\boldsymbol{k})\Lambda_{\pm}^{(2)}(\boldsymbol{k})$ for small \boldsymbol{q} we can write $v_{\pm}^{(i)}(\nu, \boldsymbol{q}, \boldsymbol{k})$ in the form

$$v_{\pm}(\nu, \boldsymbol{q}, \boldsymbol{k}) = u_{\pm}^{(1,2)}(\boldsymbol{k})\psi_{\pm}(\nu, \boldsymbol{q}, \boldsymbol{k})$$
(4.18)

where $\psi_{\pm}(\nu, \boldsymbol{q}, \boldsymbol{k})$ is a scalar function. To write equations for $\psi_{\pm}(\nu, \boldsymbol{q}, \boldsymbol{k})$ we take the inner product of both sides, defining a scalar kernel written in terms of both rungs and as

$$K_{ss'}(\boldsymbol{k}, \boldsymbol{k}') = \frac{\langle u_s^{(1,2)}(\boldsymbol{k}) | \gamma_{(1)}^0 \gamma_{(2)}^0 (\mathcal{R}_1(s\boldsymbol{k}, s'\boldsymbol{k}') + \mathcal{R}_2(s\boldsymbol{k}, s'\boldsymbol{k}')) | u_{s'}^{(1,2)}(\boldsymbol{k}') \rangle}{\langle u_s^{(1,2)}(\boldsymbol{k}) | u_s^{(1,2)}(\boldsymbol{k}) \rangle}$$
(4.19)

Because inner product is basis independent, it does not matter that the rungs are written in different bases.

$$(-i\nu + is\delta E_{\boldsymbol{q}} + 2\Gamma_{\boldsymbol{k}})\psi_s(\nu, \boldsymbol{q}, \boldsymbol{k}) = \sum_{s'=\pm} \frac{1}{N_F} \int_{\boldsymbol{k}'} K_{ss'}(\boldsymbol{k}, \boldsymbol{k}')\psi_{s'}(\nu, \boldsymbol{q}, \boldsymbol{k}')$$
(4.20)

Eqns. 4.20 now looks like two coupled effective Dirac equations for a scalar wave function. We can now define a kernel matrix in the ss' indices as

$$\hat{K}_{ss} = K_{ss} - 2N_F \Gamma_{\boldsymbol{k}} \delta_{ss'} \tag{4.21}$$

and $\Psi(\nu, \boldsymbol{q}, \boldsymbol{k}) = (\psi_+(\nu, \boldsymbol{q}, \boldsymbol{k}), \psi_-(\nu, \boldsymbol{q}, \boldsymbol{k})^T$

$$(-i\nu\hat{\sigma}_0 + i\delta E_{\boldsymbol{q}}\hat{\sigma}_z)\Psi(\nu, \boldsymbol{q}, \boldsymbol{k}) = \frac{1}{N_F} \int_{\boldsymbol{k}'} \hat{K}(\boldsymbol{k}, \boldsymbol{k}')\Psi(\nu, \boldsymbol{q}, \boldsymbol{k}')$$
(4.22)

In the time domain, this becomes

$$(\partial_t \hat{\sigma}_0 + i\boldsymbol{q} \cdot \boldsymbol{v}_{\boldsymbol{k}} \hat{\sigma}_z) \Psi(t, \boldsymbol{q}, \boldsymbol{k}) = \frac{1}{N_F} \int_{\boldsymbol{k}'} \hat{K}(\boldsymbol{k}, \boldsymbol{k}') \Psi(t, \boldsymbol{q}, \boldsymbol{k}')$$
(4.23)

5 Numerics

We define the Lyapunov exponent to be the largest eigenvalue of \hat{K} at $\boldsymbol{q} = 0$ with eigenvector ψ_1 . We assume ψ_1 is rotationally symmetric so the eigenvalue equation can be simplified by projecting both sides onto states with angular momentum l = 0. The resulting eigenvalue equation involves a one dimensional integral transform, involving only the magnitude of the momentum. Below we summarize the computational procedure, with further details in Appendix E.

First, we compute Π^{xx} and Π^{yy} numerically on a fine grid in $(\omega, |\mathbf{k}|)$ space and use these to construct the full photon spectral function matrix. We then use these to calculate the fermion decay rate and the matrix components of the rung functions. Since these quantities effectively vanish when the norms of their arguments greatly exceed T, we use a simple linearly spaced grid with a hard momentum cutoff of order 10 T. The temperature is the only scale in the problem, so the entire numerical computation is set up in terms of the scaled variables $\mathbf{t} = k/T$ and $\mathbf{w} = \omega/T$.

We can write λ_L in the form

$$\lambda_L = \frac{2\pi T}{N_F} \mathcal{C} \tag{5.1}$$

Numerics give $C \approx 0.65$. λ_L takes the same form for the O(N) model with C = 0.51. For nonzero q we can also calculate a butterfly velocity v_B which we expect to be $v_B \sim 1$. We do not give a precise number as computing v_B is more numerically involved and the spatial propagation is expected to be significantly modified by higher order in $\frac{1}{N_F}$ corrections [63].

6 Discussion

In this work we studied thermalization and chaos in QED_3 at finite temperature in a large N_F expansion. We calculated the photon polarization tensor in real time numerically and also obtained exact expressions in the limits of high temperature and high frequency. We numerically computed the fermion decay rate and obtained the Lyapunov exponent from a two-body Dirac-like equation for the squared anti-commutator.

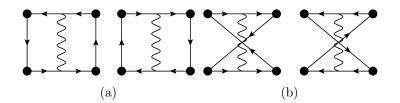


Figure 7: We get four types of terms from expanding the squared current-current commutator to first order. The first nontrivial diagrams can be divided into two group and are shown in a and b. The black dots are current insertions. Each group contains a diagram corresponding to each direction of particle flow. Only the diagrams with uncrossed rungs will contribute to chaos.

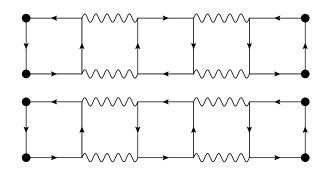


Figure 8: Terms contributing to the current current commutator at higher order.

While the object we have computed, $\mathcal{F}(t, \boldsymbol{x})$, is gauge invariant, the fermion anti-commutator by itself is not. Furthermore, because of their anti-commutation relations, fermions are inherently non-local, thus the squared anti-commutator we are computing is actually a non-local object even though the growth is causal.

We can compare the growth of the squared fermion anti-commutator with the growth of local operators. The most natural local operator in QED_3 is the fermion current. This is defined as

$$j_a^{\mu}(t, \boldsymbol{x}) = \bar{\psi}_a(t, \boldsymbol{x}) \gamma^{\mu} \psi_a \tag{6.1}$$

We can consider the squared commutator of two current operators

$$\mathcal{C}(t,\boldsymbol{x}) = \frac{1}{N_F} \delta_{\mu\rho} \delta_{\nu\sigma} \operatorname{Tr} \left[\sqrt{\hat{\rho}} \left[j_a^{\mu}(t,\boldsymbol{x}), j_b^{\nu}(0,0) \right] \sqrt{\hat{\rho}} \left[j_a^{\rho}(t,\boldsymbol{x}), j_b^{\sigma}(0,0) \right]^{\dagger} \right]$$
(6.2)

Another object we could have considered is the squared commutator for the gauge field. Due to current conservation, we know that the photon and current correlation functions are related up to contact terms which vanish on shell.

We expect composite operators will grow as fast as elementary operators [64]. However, it is not guaranteed that these grow at the same rate. We can compare $C(t, \mathbf{x})$ to $\mathcal{F}(t, \mathbf{x})$ by looking at the structure of the ladder diagrams. The technical details are left to appendix D.1). We see that all of the rungs in $\mathcal{F}(t, \boldsymbol{x})$ are also contained in $\mathcal{C}(t, \boldsymbol{x})$ as well as additional structures with crossed legs and particle arrows oriented in opposite directions. The internal structure of this ladder contains the same terms in the squared fermion anti-commutator as well as other pieces. If we expand $\mathcal{C}(t, \boldsymbol{x})$ further, we obtain diagrams containing particle flows in opposing directions as shown in Fig. 8. In principle, these can also occur in the ladder expansion for $\mathcal{F}(t, \boldsymbol{x})$. However, these terms are suppressed by $\frac{1}{N_F}$, so they do not contribute to chaos to leading order. Thus, we argue that the diagrams in $\mathcal{F}(t, \boldsymbol{x})$ are all contained in $\mathcal{C}(t, \boldsymbol{x})$, so chaos must grow at least as fast as the rate obtained from $\mathcal{F}(t, \boldsymbol{x})$.

In the future it would be interesting to see if one could adapt a kinetic method such as described in [45] to simplify the calculation. It would also be interesting to improve numerics so that the Lyapunov exponent can be calculated to higher accuracy and get an estimate for the butterfly velocity. Our work also serves as a starting point to compute other dynamical quantities in finite temperature QED_3 such as the charge diffusion coefficient in systems with disorder. While the decay rate we computed is not gauge invariant, it is the first step in the computation of physical response functions.

7 Acknowledgements

We thank G. Cheng, D. Chowdhury, M. Pate, A. Patel, S. Sachdev, and S. Whitsitt for valuable disussions. We espcially thank G. Cheng for a valuable check on our calculations. JS is supported by the National Science Foundation Graduate Research Fellowship under Grant No. DGE1144152. BGS acknowledges support from the Simons Foundation as part of the It From Qubit Collaboration.

A Real time Polarization bubble

In this appendix we will describe the calculation of the components photon polarization tensor We start with the expression for the spatial components in Euclidean time

$$\Pi_{ij} = T \sum_{p_n} \int_p \left[\frac{2\delta_{ij}}{P^2} + \frac{-K^2 \delta_{ij} + 2k_i k_j - 4p_i p_j}{P^2 (K - P)^2} \right]$$
(A.1)

where K and P are Euclidean vectors. Note that the numerator does not involve the summedover Matsubara frequencies. The Matsubara sums can be performed to give

$$T\sum_{p_n} \frac{1}{p_n^2 + E_p^2} = \frac{1 - 2n_F(E_p)}{2E_p}$$
(A.2)

and

$$T\sum_{p_n} \frac{1}{p_n^2 + E_p^2} \frac{1}{(k_n - p_n)^2 + E_{k-p}^2} = \frac{1}{4E_p E_{k-p}} \sum_{s,s'} \frac{ss' \left[n_F(sE_p) + n_F(s'E_{p-k}) - 1\right]}{ik_n - sE_p - s'E_{k-p}}.$$
 (A.3)

The first term, after subtracting the zero temperature value, gives

$$2\int_{p} \frac{1 - 2n_{F}(E_{p})}{2E_{p}} - 2\int_{p} \frac{1}{2E_{p}} = -\frac{T}{\pi} \int_{0}^{\infty} du \frac{1}{e^{u} + 1} = -\frac{T\log 2}{\pi}.$$
 (A.4)

where $\mathbf{k} = (|\mathbf{k}|, 0)$ and $\mathbf{p} = |\mathbf{p}|(\cos \theta, \sin \theta)$. The numerators of the second term are

$$L^{xx} = -(k_n^2 + |\mathbf{k}|^2) + 2|\mathbf{k}|^2 - 4|\mathbf{p}|^2 \cos^2\theta$$
(A.5)

and

$$L^{yy} = -(k_n^2 + |\mathbf{k}|^2) - 4|\mathbf{p}|^2 \sin^2 \theta.$$
(A.6)

A.1 Tensor structure

The full real-time polarization can be expanded in two tensor structures. While the transverse component is spatially transverse, the longitudinal component is spacetime transverse. This tensor structure ensures that the full polarization bubble obeys the Ward identity required by current conservation.

At finite temperature there is a new vector available set by the rest frame of the medium. The tensor structures are

$$P_L^{\mu\nu} = -g^{\mu\nu} + \frac{k^{\mu}k^{\nu}}{k^2} - P_T^{\mu\nu}$$
(A.7)

and

$$P_T^{\mu\nu} = \delta^{\mu i} \delta^{\nu j} \left(\delta^{ij} - \frac{k^i k^j}{|\mathbf{k}|^2} \right).$$
(A.8)

From these two structures we can define

$$\tilde{P}^{\mu\nu} = P_L^{\mu\nu} + P_T^{\mu\nu} \tag{A.9}$$

These obey

$$k_{\mu}\tilde{P}^{\mu\nu} = 0, \tag{A.10}$$

$$k_{\mu}P_T^{\mu\nu} = 0, \tag{A.11}$$

and

$$k_i P_T^{ij} = 0. (A.12)$$

To give an invariant definition of $P_T^{\mu\nu}$, let u^{μ} denote the velocity of the medium, which in the medium's rest frame is u = (1, 0, 0). Let the transverse u projector be

$$P_T^{\mu\nu}(u) = -g^{\mu\nu} + \frac{u^{\mu}u^{\nu}}{u^2},\tag{A.13}$$

and define

$$\bar{k}^{\mu} = P_T^{\mu\nu}(u)k_{\nu} = -k^{\mu} + (k \cdot u)u^{\mu}.$$
(A.14)

In the medium's rest frame, $k = (k^0, \mathbf{k})$, then

$$\bar{k} = (0, -k). \tag{A.15}$$

The transverse projector to \bar{k} is

$$P_T^{\mu\nu}(\bar{k}) = -g^{\mu\nu} + \frac{\bar{k}^{\mu}\bar{k}^{\nu}}{\bar{k}^2}, \qquad (A.16)$$

which in the medium's rest frame is

$$P_L^{00}(\bar{k}) = -1 = -u^0 u^0, \tag{A.17}$$

$$P_L^{0i}(\bar{k}) = 0, (A.18)$$

and

$$P_T^{ij}(\bar{k}) = \delta^{ij} - \frac{k^i k^j}{|k|^2} = P_T^{ij}.$$
(A.19)

Hence we may identify $P_T^{\mu\nu}$ with $u^{\mu}u^{\nu} + P_T^{\mu\nu}(\bar{k})$ (with $\tilde{P}^{\mu\nu}$ with $\tilde{P}^{\mu\nu}(k)$). We write the full polarization as

$$\Pi_B^{\mu\nu} = \tilde{\Pi}\tilde{P}^{\mu\nu} + \Pi\tilde{P}_T^{\mu\nu}.$$
(A.20)

The non-vanishing terms are

$$\Pi_R^{00} = \Pi \frac{|\boldsymbol{k}|^2}{(k^0)^2 - |\boldsymbol{k}|^2},\tag{A.21}$$

$$\Pi_R^{xx} = \Pi \left(1 + \frac{(k^x)^2}{(k^0)^2 - |\mathbf{k}|^2} \right) + \tilde{\Pi} \left(1 - \frac{(k^x)^2}{|\mathbf{k}|^2} \right), \tag{A.22}$$

and

$$\Pi_R^{yy} = \Pi \left(1 + \frac{(k^y)^2}{(k^0)^2 - |\mathbf{k}|^2} \right) + \tilde{\Pi} \left(1 - \frac{(k^2)^2}{|\mathbf{k}|^2} \right).$$
(A.23)

For kinematics where $\mathbf{k} = (|\mathbf{k}|, 0)$, these expressions simplify to

$$\Pi_R^{00} = \Pi \frac{|\mathbf{k}|^2}{(k^0)^2 - |\mathbf{k}|^2},\tag{A.24}$$

$$\Pi_R^{xx} = \Pi \frac{(k^0)^2}{(k^0)^2 - |\mathbf{k}|^2},\tag{A.25}$$

and

$$\Pi_R^{yy} = \Pi + \tilde{\Pi}. \tag{A.26}$$

Hence Π_R^{xx} and Π_R^{yy} are sufficient to determine the two functions Π and $\tilde{\Pi}$.

A.2 Imaginary part, full expressions

The first contribution to both Π^{xx}_R and Π^{yy}_R is the constant term,

$$2\int_{p} \frac{1 - 2n_F(E_p)}{2E_p} = -\frac{T\log 2}{\pi} + \Pi_{T=0}.$$
 (A.27)

where $\Pi_{T=0}$ is the zero temperature contribution. Because this contribution is pure real, it drops out of the imaginary part.

Thus the full imaginary part of Π_R^{ij} can be obtained from

$$\Im \Pi_R^{ij} = \Im \sum_{s,s'} \int_{\boldsymbol{p}} \frac{L^{ij}}{4E_{\boldsymbol{p}}E_{\boldsymbol{k}-\boldsymbol{p}}} \frac{ss' \left[n_F(sE_{\boldsymbol{p}}) + n_F(s'E_{\boldsymbol{k}-\boldsymbol{p}}) - 1\right]}{\omega + i\epsilon - sE_{\boldsymbol{p}} - s'E_{\boldsymbol{k}-\boldsymbol{p}}},\tag{A.28}$$

where the numerator is

$$L^{ij} = -(-(k^0)^2 + |\mathbf{k}|^2)\delta^{ij} + 2k^i k^j - 4p^i p^j.$$
(A.29)

Using kinematics where $\mathbf{k} = (|\mathbf{k}|, 0)$ and $\mathbf{p} = (|\mathbf{p}| \cos \theta, |\mathbf{p}| \sin \theta)$, we find

$$L^{xx} = (k^0)^2 + |\mathbf{k}|^2 - 4|\mathbf{p}|^2 \cos^2\theta$$
(A.30)

and

$$L^{yy} = (k^0)^2 - |\mathbf{k}|^2 - 4|\mathbf{p}|\sin^2\theta.$$
 (A.31)

We can check that $\Im \Pi_R^{ij}$ is an odd function of frequency. For positive k^0 , only the (1,1), (1,-1), and (-1,1) terms contribute. Furthermore, the (1,-1) and (-1,1) terms give the same result. The (1,1) contribution is

$$\Im \Pi_R^{ij} \Big|_{ss'=1} = -\int_p \frac{\pi L^{ij}}{4E_p E_{k-p}} \left[n_F(E_p) + n_F(E_{k-p}) - 1 \right] \delta(k^0 - E_p - E_{k-p}).$$
(A.32)

The (1, -1) contribution (counted twice) is

$$\Im \Pi_{R}^{ij} \bigg|_{ss'=-1} = 2 \int_{\boldsymbol{p}} \frac{\pi L^{ij}}{4E_{\boldsymbol{p}}E_{\boldsymbol{p}-\boldsymbol{k}}} \left[n_{F}(E_{\boldsymbol{p}}) - n_{F}(E_{\boldsymbol{k}-\boldsymbol{p}}) \right] \delta(k^{0} - E_{\boldsymbol{p}} + E_{\boldsymbol{k}-\boldsymbol{p}}).$$
(A.33)

The delta function condition (with s = 1) is

$$k^0 - E_p = s' E_{k-p}.$$
 (A.34)

To solve it, let us square both sides,

$$(k^0 - |\boldsymbol{p}|)^2 = (|\boldsymbol{k}| - |\boldsymbol{p}|\cos\theta)^2 + |\boldsymbol{p}|^2\sin^2\theta.$$
(A.35)

The result is

$$(k^{0})^{2} - 2k^{0}|\mathbf{p}| = |\mathbf{k}|^{2} - 2|\mathbf{p}||\mathbf{k}|\cos\theta$$
(A.36)

or

$$|\mathbf{p}| = |\mathbf{p}|_0 = \frac{(k^0)^2 - |\mathbf{k}|^2}{2(k^0 - |\mathbf{k}|\cos\theta)}.$$
(A.37)

We need either $k^0 > |\mathbf{k}|$ or $k^0 < |\mathbf{k}| \cos \theta$ to have a positive solution for $|\mathbf{p}|$. The former is

realized for ss' = 1 while the latter is realized for ss' = -1. To complete the evaluation of the delta function, we also need

$$v_{s'} = \frac{\partial (E_{\boldsymbol{p}} + s' E_{\boldsymbol{k}-\boldsymbol{p}})}{\partial |\boldsymbol{p}|} \Big|_{|\boldsymbol{p}|=|\boldsymbol{p}|_0} = 1 + s' \frac{|\boldsymbol{p}| - |\boldsymbol{k}| \cos \theta}{E_{\boldsymbol{k}-\boldsymbol{p}}}.$$
 (A.38)

The ss' = 1 contribution is

$$\Im \Pi_R^{ij}\Big|_{ss'=1} = -\frac{1}{(2\pi)^2} \int_0^{2\pi} d\theta \int_0^\infty d|\mathbf{p}||\mathbf{p}| \frac{\delta(|\mathbf{p}| - |\mathbf{p}|_0)}{|v_1|} \frac{\pi L^{ij} \left(n_F(E_{\mathbf{p}}) + n_F(E_{\mathbf{k}-\mathbf{p}}) - 1\right)}{4E_{\mathbf{p}}E_{\mathbf{k}-\mathbf{p}}} (A.39)$$

The ss' = -1 contribution is

$$\Im \Pi_{R}^{ij} \bigg|_{ss'=-1} = \frac{1}{(2\pi)^{2}} \int_{-\cos^{-1}\frac{k^{0}}{|\boldsymbol{k}|}}^{\cos^{-1}\frac{k^{0}}{|\boldsymbol{k}|}} d\theta \int_{0}^{\infty} d|\boldsymbol{p}||\boldsymbol{p}| \frac{\delta(|\boldsymbol{p}|-|\boldsymbol{p}|_{0})}{|v_{-1}|} \frac{\pi L^{ij} \left(n_{F}(E_{\boldsymbol{p}}) - n_{F}(E_{\boldsymbol{k}-\boldsymbol{p}})\right)}{4E_{\boldsymbol{p}}E_{\boldsymbol{k}-\boldsymbol{p}}} (A.40)$$

The real part is then obtained from a subtracted Kramers-Kronig relation. For a function $\chi(\omega) = \chi_1 + i\chi_2$ obeying the assumptions of Kramers-Kronig, the real part in terms of the imaginary part is

$$\chi_1(\omega) = \frac{2}{\pi} \int_0^\infty d\nu \frac{\omega \chi_2(\omega) - \nu \chi_2(\nu)}{\omega^2 - \nu^2}.$$
 (A.41)

A.3 Low temperature limit

Suppose $\omega \gg T$ and |k| = 0. Only the ss' = 1 term contributes to $\Im \Pi_R^{ij}$. The contribution is

$$\Im \Pi_R^{ij} = \frac{1}{(2\pi)^2} \int d|\mathbf{p}| |\mathbf{p}| \frac{\delta(|\mathbf{p}| - k^0/2)}{2} \frac{\pi L^{ij}}{4|\mathbf{p}|^2} \tag{A.42}$$

with $L^{xx} \to (k^0)^2 - 4|\mathbf{p}|^2 \cos^2 \theta$ and $L^{yy} \to (k^0)^2 - 4|\mathbf{p}|^2 \sin^2 \theta$. Because of the simple dependence on θ , we conclude the $\Im \Pi_R^{xx} = \Im \Pi_R^{yy}$ in this limit. (Physically, since $|\mathbf{k}| = 0$, there is no difference between longitudinal and transverse.)

We find

$$\Im \Pi_R^{yy} = \frac{1}{16\pi k^0} \int d\theta ((k^0)^2 - (k^0)^2 \sin^2 \theta) = \frac{k^0}{16}.$$
 (A.43)

A.4 High temperature limit

In the high temperature limit, $k/T \ll 1$, we neglect $|\mathbf{k}|$ and k^0 relative to T and the loop momentum whenever the dependence on k is non-singular. The numerators limit to

$$L^{xx} = -4|\boldsymbol{p}|^2\cos^2\theta \tag{A.44}$$

$$L^{yy} = -4|\boldsymbol{p}|^2 \sin^2 \theta. \tag{A.45}$$

The xx polarization is

$$\Pi_{R}^{xx} = \left(-\frac{T\log 2}{\pi} + \sum_{s,s'} \int_{\boldsymbol{p}} \frac{L^{xx}}{4|\boldsymbol{p}|^2} \frac{ss' \left[n_F(sE_{\boldsymbol{p}}) + n_F(s'E_{\boldsymbol{k}-\boldsymbol{p}}) - 1 \right]}{k^0 + i\epsilon - sE_{\boldsymbol{p}} - s'E_{\boldsymbol{k}-\boldsymbol{p}}} \right).$$
(A.46)

Both ss' = 1 terms inside the parenthesis contribute the same value (in the small k/T limit, both are real), as do both ss' = -1 terms. These are

$$ss' = 1: 2\int_{p} \frac{-4\cos^{2}\theta}{4} \frac{2n_{F}(|\boldsymbol{p}|) - 1}{-2|\boldsymbol{p}|} = \frac{T\log 2}{2\pi} + (T = 0 \text{ value})$$
(A.47)

and

$$ss' = -1: 2\int_{\boldsymbol{p}} \frac{-4\cos^2\theta}{4} \frac{-\frac{\partial n_F}{\partial |\boldsymbol{p}|} |\boldsymbol{k}| \cos\theta}{k^0 + i\epsilon - |\boldsymbol{k}| \cos\theta} = -\frac{T\log 2}{2\pi^2} \int d\theta \cos^2\theta \frac{\cos\theta}{z - \cos\theta}, \quad (A.48)$$

where $z = (k^0 + i\epsilon)/|k|$. Further processing the ss' = -1 term gives

$$ss' = -1: -\frac{T\log 2}{2\pi^2} \left(-\pi + \int d\theta \cos^2 \theta \frac{z}{z - \cos \theta} \right).$$
(A.49)

Then we see that the constant term, the ss' = 1 terms, and the constant part of the ss' = -1 terms combine to give zero. Thus the xx polarization is

$$\Pi_R^{xx} = -\frac{T\log 2}{2\pi^2} \int d\theta \frac{z\cos^2\theta}{z-\cos\theta}.$$
(A.50)

The only difference between xx and yy is the replacement $\cos^2\theta \to \sin^2\theta$ when going from L^{xx} to L^{yy} . Hence it follows that

$$\Pi_R^{yy} = -\frac{T\log 2}{2\pi^2} \int d\theta \frac{z\sin^2\theta}{z-\cos\theta}.$$
(A.51)

The two integrals we must calculate are

$$I_1 = \int d\theta \frac{z \cos^2 \theta}{z - \cos \theta} \tag{A.52}$$

and

and

$$I_2 = \int d\theta \frac{z \sin^2 \theta}{z - \cos \theta}.$$
 (A.53)

The sum of I_1 and I_2 is

$$I_1 + I_2 = -\int \frac{dw}{iw} \frac{2wz}{w^2 - 2wz + 1},$$
(A.54)

where we converted the expression to a contour integral around the unit circle. The integrand has poles at $w = w_{\pm} = z \pm \sqrt{z^2 - 1}$. The $w = w_{-}$ pole is inside the unit circle for $\Im z > 0$. The integral is thus

$$I_1 + I_2 = -2\pi \frac{2z}{w_- - w_+} = \frac{2\pi z}{\sqrt{z^2 - 1}}.$$
(A.55)

The difference of I_1 and I_2 is

$$I_1 - I_2 = -\int \frac{dw}{iw} \frac{2wz}{w^2 - 2wz + 1} \frac{w^4 + 1}{2w^2},$$
(A.56)

where again we converted to a contour integral. The integrand now has poles at w = 0 (double pole) and at $w = w_{\pm} = z \pm \sqrt{z^2 - 1}$. The integral is thus

$$I_1 - I_2 = -2\pi \left(2z^2 + \frac{2z}{w_- - w_+} \frac{w_-^4 + 1}{2w_-^2} \right).$$
(A.57)

Simplifying gives

$$I_1 - I_2 = -2\pi \left(2z^2 - \frac{z}{\sqrt{z^2 - 1}} \left(\frac{(w_-^2 + 1)^2}{2w_-^2} - 1 \right) \right), \tag{A.58}$$

or using $w_{-}^2 + 1 = 2zw_{-}$,

$$I_1 - I_2 = 2\pi \left(\frac{z}{\sqrt{z^2 - 1}}(2z^2 - 1) - 2z^2\right).$$
 (A.59)

Hence

$$\Pi_R^{xx} = -\frac{T\log 2}{2\pi} \left[\frac{z}{\sqrt{z^2 - 1}} + \frac{z}{\sqrt{z^2 - 1}} (2z^2 - 1) - 2z^2 \right]$$
(A.60)

or

$$\Pi_R^{xx} = -\frac{T\log 2}{2\pi} \left[\frac{2z^3}{\sqrt{z^2 - 1}} - 2z^2 \right].$$
(A.61)

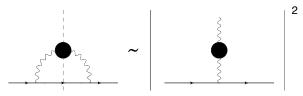


Figure 9: The decay rate is related to the imaginary part of the fermion self energy via the optical theorem.

Similarly,

$$\Pi_R^{yy} = -\frac{T\log 2}{2\pi} \left[\frac{z}{\sqrt{z^2 - 1}} - \frac{z}{\sqrt{z^2 - 1}} (2z^2 - 1) + 2z^2 \right]$$
(A.62)

or

$$\Pi_R^{yy} = -\frac{T\log 2}{2\pi} \left[\frac{z(2-2z^2)}{\sqrt{z^2-1}} + 2z^2 \right].$$
 (A.63)

B Fermion damping rate

We can verify the expression for the fermion damping directly from the optical theorem using the finite temperature cutting rules [65]. This relates the decay rate to the imaginary part of the tree level cross-section which in turn is related to the imaginary part of the self-energy. We can define \mathcal{M}_L and \mathcal{M}_T as the longitudinal and transverse matrix elements for the tree level scattering processes of an electron emitting a soft photon

$$\mathcal{M}_{L(T)} = \frac{1}{\sqrt{N_F}} \bar{u}(p)(-i\gamma_\mu) u(k) \epsilon^\mu_{L(T)}(q^0, \boldsymbol{k} - \boldsymbol{p})$$
(B.1)

where $\bar{u}(p)$ and u(k) are massless on shell spinors. We can write Γ_{k} in terms of these matrix elements as

$$\Gamma_{\boldsymbol{k}} \equiv \frac{1}{2E_{\boldsymbol{k}}} \int_{\boldsymbol{p}} \int \frac{\mathrm{d}p^{0}}{2\pi} \frac{\mathrm{d}q^{0}}{2\pi} \sum_{\lambda=L,T} \mathcal{A}_{\lambda}(q^{0}, \boldsymbol{k} - \boldsymbol{p}) 2\pi \delta((p^{0})^{2} - E_{\boldsymbol{p}}^{2}) |\mathcal{M}_{\lambda}|^{2} (1 - n_{F}(p^{0}) + n_{B}(q^{0})) \quad (B.2)$$

$$= 2\pi \delta(k^{0} - p^{0} - q^{0})$$

$$= \int_{\boldsymbol{p}} \int \frac{\mathrm{d}q^{0}}{2\pi} \sum_{s=\pm} \sum_{\lambda=L,T} \frac{s}{8E_{\boldsymbol{k}}E_{\boldsymbol{p}}} \mathcal{A}_{\lambda}(q^{0}, \boldsymbol{k} - \boldsymbol{p}) |\mathcal{M}_{\lambda}|^{2} (1 - n_{F}(sE_{\boldsymbol{p}}) + n_{B}(q^{0})) 2\pi \delta(k^{0} - sE_{\boldsymbol{p}} - q^{0})$$

$$= \sum_{\lambda=L,T} \sum_{s=\pm} \int_{\boldsymbol{p}} \frac{s}{8E_{\boldsymbol{k}}E_{\boldsymbol{p}}} \mathcal{A}_{\lambda}(k - p_{s}) |\mathcal{M}_{\lambda}|^{2} (1 - n_{F}(sE_{\boldsymbol{p}}) + n_{B}(k^{0} - sE_{\boldsymbol{p}}))$$

where $k = (k^0, \mathbf{k})$ and $p_s = (sE_p, \mathbf{p})$. Plugging $\mathcal{M}_{L(T)}$ into B.3 and using the relation

 $u(k)\bar{u}(k) = k$ we get

we find the relation for the self energy and the decay rate given in Eqn. 2.28. We can now write the decay rate Γ_k in Coulomb gauge as

$$\Gamma_{\boldsymbol{k}} = \frac{1}{N_F} \sum_{s=\pm} \int_{\boldsymbol{p}} \frac{s}{4E_{\boldsymbol{k}}E_{\boldsymbol{p}}} \Big(\mathcal{A}_L(k-p_s)(2(k\cdot u)(p_s\cdot u) - k\cdot p_s u\cdot u) + \mathcal{A}_T(k-p_s)(2(k\cdot\epsilon_T(\boldsymbol{k}-\boldsymbol{p}))(p_s\cdot\epsilon_T(\boldsymbol{k}-\boldsymbol{p})) - k\cdot p_s(\epsilon_T(\boldsymbol{k}-\boldsymbol{p})\cdot\epsilon_T(\boldsymbol{k}-\boldsymbol{p})) \Big) \Big)$$

$$(1 - n_F(sE_{\boldsymbol{p}}) + n_B(k^0 - sE_{\boldsymbol{p}})) \Big|_{k^0 = E_{\boldsymbol{k}}}$$
(B.4)

Defining the Lorentz vectors $k = (k^0, |\mathbf{k}|, 0), p_s = (sE_{\mathbf{p}}, |\mathbf{p}| \cos \theta, |\mathbf{p}| \sin \theta)$, and the transverse polarization vector $\epsilon_T^{\mu}(\mathbf{k} - \mathbf{p}) = \frac{1}{|\mathbf{k} - \mathbf{p}|} (0, |\mathbf{p}| \sin \theta, |\mathbf{k}| - \mathbf{p} \cos \theta)$, we get the final expression for $\Gamma_{\mathbf{k}}$ in Coulomb gauge

$$\Gamma_{\boldsymbol{k}} = \frac{1}{N_F} \int_{\boldsymbol{p}} \sum_{s=\pm} \frac{s}{4E_{\boldsymbol{k}}E_{\boldsymbol{p}}} \left[\left(\mathcal{A}_L(k-\tilde{p}_s) \left(sE_{\boldsymbol{k}}E_{\boldsymbol{p}} + |\boldsymbol{k}||\boldsymbol{p}|\cos\theta \right) + \mathcal{A}_T(k-\tilde{p}_s) \left(sE_{\boldsymbol{k}}E_{\boldsymbol{p}} - |\boldsymbol{k}||\boldsymbol{p}|\cos\theta + \frac{2|\boldsymbol{k}|^2|\boldsymbol{p}|^2(1-\cos^2\theta)}{|\boldsymbol{k}|^2 + |\boldsymbol{p}|^2 - 2|\boldsymbol{k}||\boldsymbol{p}|\cos\theta} \right) \right) (1 - n_f(sE_{\boldsymbol{p}}) + n_b(E_{\boldsymbol{k}} - sE_{\boldsymbol{p}})) \right].$$
(B.5)

C Full expressions for the scalar kernel

Using the definition in Eq. 4.19, we can write an expression for the scalar kernel in the Bethe-Salpeter equation in terms of the rung matrix elements.

$$K_{ss'}(\mathbf{k}, \mathbf{k}') = e^{2i(\theta_{\mathbf{k}'} - \theta_{\mathbf{k}})} \mathcal{R}_{11} - e^{i(\theta_{\mathbf{k}'} - \theta_{\mathbf{k}})} s_1 s_2 (\mathcal{R}_{22} + \mathcal{R}_{23} + \mathcal{R}_{32} + \mathcal{R}_{33}) + \mathcal{R}_{44}$$
(C.1)
$$- e^{-2i\theta_{\mathbf{k}}} \mathcal{R}_{14} - e^{2i\theta_{\mathbf{k}'}} \mathcal{R}_{41} + i e^{i(2\theta_{\mathbf{k}'} - \theta_{\mathbf{k}})} s_1 (\mathcal{R}_{21} + \mathcal{R}_{31}) + i e^{i(\theta_{\mathbf{k}'} - 2\theta_{\mathbf{k}})} s_2 (\mathcal{R}_{12} + \mathcal{R}_{13}) - i e^{i\theta_{\mathbf{k}'}} s_2 (\mathcal{R}_{42} + \mathcal{R}_{43}) - i e^{-i\theta_{\mathbf{k}}} s_1 (\mathcal{R}_{24} + \mathcal{R}_{34})$$

where θ_{k} is the angle between k and the x axis and $\theta_{k'}$ is the angle between k' and the x axis.

If we make a rotationally symmetric ansatz for the wavefunction, only terms depending on $\theta_{k'} - \theta_k$ remain, which leaves us

$$K_{ss'}(\mathbf{k}, \mathbf{k}') = e^{2i(\theta_{\mathbf{k}'} - \theta_{\mathbf{k}})} \mathcal{R}_{11} - e^{i(\theta_{\mathbf{k}'} - \theta_{\mathbf{k}})} s_1 s_2 (\mathcal{R}_{22} + \mathcal{R}_{23} + \mathcal{R}_{32} + \mathcal{R}_{33}) + \mathcal{R}_{44} \quad (C.2)$$

Both rungs can be written in the form

$$\mathcal{R} = \mathcal{R}_{0,0}\gamma_0 \otimes \gamma_0 + \mathcal{R}_{i,j}\gamma_i \otimes \gamma_j + \mathcal{R}_{i,0}\gamma_i \otimes \gamma_0 + \mathcal{R}_{0,j}\gamma_0 \otimes \gamma_j$$
(C.3)

For the first rung, we can write these coefficients as

$$\begin{aligned} \mathcal{R}_{1}(\bar{k})_{(0,0)} &= -\frac{\mathcal{Q}_{b}(\bar{k}^{0})}{N_{F}} \mathcal{A}_{L}(\bar{k}) \end{aligned} \tag{C.4} \\ \mathcal{R}_{1}(\bar{k})_{(x,x)} &= -\frac{\mathcal{Q}_{b}(\bar{k}^{0})}{N_{F}} \mathcal{A}_{T}(\bar{k}) \left(1 - \frac{(|\boldsymbol{k}| - |\boldsymbol{k}'| \cos \theta_{\boldsymbol{k},\boldsymbol{k}'})^{2}}{|\bar{\boldsymbol{k}}|^{2}} \right) \right) \\ \mathcal{R}_{1}(\bar{k})_{(y,y)} &= -\frac{\mathcal{Q}_{b}(\bar{k}^{0})}{N_{F}} \mathcal{A}_{T}(\bar{k}) \left(1 - \frac{(|\boldsymbol{k}'| \sin \theta_{\boldsymbol{k},\boldsymbol{k}'})^{2}}{|\bar{\boldsymbol{k}}|^{2}} \right) \right) \\ \mathcal{R}_{1}(\bar{k})_{(x,y)} &= -\frac{\mathcal{Q}_{b}(\bar{k}^{0})}{N_{F}} \mathcal{A}_{T}(\bar{k}) \left(\frac{(|\boldsymbol{k}| - |\boldsymbol{k}'| \cos \theta_{\boldsymbol{k},\boldsymbol{k}'})(|\boldsymbol{k}'| \sin \theta_{\boldsymbol{k},\boldsymbol{k}'})}{|\bar{\boldsymbol{k}}|^{2}} \right) \right) \\ \mathcal{R}_{1}(\bar{k})_{(y,x)} &= -\frac{\mathcal{Q}_{b}(\bar{k}^{0})}{N_{F}} (\mathcal{A}_{T}(\bar{k}) \left(\frac{(|\boldsymbol{k}| - |\boldsymbol{k}'| \cos \theta_{\boldsymbol{k},\boldsymbol{k}'})(|\boldsymbol{k}'| \sin \theta_{\boldsymbol{k},\boldsymbol{k}'})}{|\bar{\boldsymbol{k}}|^{2}} \right) \right) \end{aligned}$$

where $\theta_{k,k'}$ is the angle between k and k'. For the second rung, we use the general expression given in 3.14. Defining θ_p as the angle between p and \bar{k} and ϕ as the angle between \bar{k} and K, the transverse polarization vector with respect to the \bar{k} axis can be written as

$$\epsilon_T^{\mu}(\boldsymbol{p} + \boldsymbol{K}) = \frac{1}{|\boldsymbol{p} + \boldsymbol{K}|} \left(0, -(|\boldsymbol{p}| \sin \theta_{\boldsymbol{p}} + |\boldsymbol{K}| \sin \phi), |\boldsymbol{p}| \cos \theta_{\boldsymbol{p}} + |\boldsymbol{K}| \cos \phi \right)$$
(C.5)

We use these to define the following Lorentz vectors which are contained in the numerators of the longitudinal and transverse components of the second rung in

$$\mathcal{R}_{2,L}^{(1)}(\bar{k}, K, \boldsymbol{p})^{\mu} = \left(\bar{k}^0 - s'E_{-}, -\bar{\boldsymbol{k}}/2 - \boldsymbol{p}\right)$$
(C.6a)

$$\mathcal{R}_{2,L}^{(2)}(\bar{k}, K, \boldsymbol{p})^{\mu} = \left(s' E_{-}, -\bar{\boldsymbol{k}}/2 + \boldsymbol{p}\right)$$
(C.6b)

$$\mathcal{R}_{2,T}^{(1)}(\bar{k},K,\boldsymbol{p})^{\mu} = \left(\bar{k}^0 - s'E_{-}, (\bar{\boldsymbol{k}} + 2\boldsymbol{p}) \cdot \epsilon_T(\boldsymbol{p} + \boldsymbol{K})\epsilon_T(-\boldsymbol{p} - \boldsymbol{K}) + \bar{\boldsymbol{k}}/2 + \boldsymbol{p}\right)$$
(C.6c)

$$\mathcal{R}_{2,T}^{(2)}(\bar{k},K,\boldsymbol{p})^{\mu} = \left(s'E_{-},(\bar{\boldsymbol{k}}-2\boldsymbol{p})\cdot\epsilon_{T}(\boldsymbol{p}+\boldsymbol{K})\epsilon_{T}(-\boldsymbol{p}-\boldsymbol{K})+\bar{\boldsymbol{k}}/2-\boldsymbol{p}\right)$$
(C.6d)

Plugging C.5 into C.6, we can write the spatial components of the Lorentz vectors for the longitudinal polarizations as

$$\mathcal{R}_{2,L}^{(1)}(\bar{k}, K, \boldsymbol{p})^x = -|\bar{\boldsymbol{k}}|/2 - |\boldsymbol{p}|\cos\theta_{\boldsymbol{p}}$$
(C.7a)

$$\mathcal{R}_{2,L}^{(1)}(\bar{k}, K, \boldsymbol{p})^y = -|\boldsymbol{p}| \sin \theta_{\boldsymbol{p}}$$
(C.7b)

$$\mathcal{R}_{2,L}^{(2)}(\bar{k}, K, \boldsymbol{p})^{x} = -|\bar{\boldsymbol{k}}|/2 + |\boldsymbol{p}|\cos\theta_{\boldsymbol{p}}$$
(C.7c)

$$\mathcal{R}_{2,L}^{(2)}(\bar{k}, K, \boldsymbol{p})^{\boldsymbol{y}} = |\boldsymbol{p}| \sin \theta_{\boldsymbol{p}}$$
(C.7d)

and the transverse polarizations as

$$\begin{split} \mathcal{R}_{2,T}^{(1)}(\bar{k}, K, \boldsymbol{p})^{x} &= \frac{(2|\boldsymbol{K}||\boldsymbol{p}|\sin(\theta_{\boldsymbol{p}} - \phi) - |\boldsymbol{k}|(|\boldsymbol{p}|\sin\theta_{\boldsymbol{p}} + |\boldsymbol{K}|\sin\phi))(|\boldsymbol{p}|\sin\theta_{\boldsymbol{p}} + |\boldsymbol{K}|\sin\phi)}{|\boldsymbol{p} + \boldsymbol{K}|^{2}} + \frac{|\bar{\boldsymbol{k}}| + 2|\boldsymbol{p}|\cos\theta_{\boldsymbol{p}}|}{2} \\ & \text{(C.8a)} \\ \mathcal{R}_{2,T}^{(1)}(\bar{k}, K, \boldsymbol{p})^{y} &= -\frac{(2|\boldsymbol{K}||\boldsymbol{p}|\sin(\theta_{\boldsymbol{p}} - \phi) - |\boldsymbol{k}|(|\boldsymbol{p}|\sin\theta_{\boldsymbol{p}} + |\boldsymbol{K}|\sin\phi))(|\boldsymbol{p}|\cos\theta_{\boldsymbol{p}} + |\boldsymbol{K}|\cos\phi)}{|\boldsymbol{p} + \boldsymbol{K}|^{2}} + p\sin\theta_{\boldsymbol{p}} \\ & \text{(C.8b)} \\ \mathcal{R}_{2,T}^{(2)}(\bar{k}, K, \boldsymbol{p})^{x} &= \frac{(2|\boldsymbol{K}||\boldsymbol{p}|\sin(\theta_{\boldsymbol{p}} - \phi) + |\boldsymbol{k}|(|\boldsymbol{p}|\sin\theta_{\boldsymbol{p}}|\boldsymbol{K}|\sin\phi))(|\boldsymbol{p}|\sin\theta_{\boldsymbol{p}} + |\boldsymbol{K}|\sin\phi)}{|\boldsymbol{p} + \boldsymbol{K}|^{2}} + \frac{|\bar{\boldsymbol{k}}| - 2|\boldsymbol{p}|\cos\theta_{\boldsymbol{p}}}{2} \\ & \text{(C.8c)} \\ \mathcal{R}_{2,T}^{(2)}(\bar{k}, K, \boldsymbol{p})^{y} &= -\frac{(2|\boldsymbol{K}||\boldsymbol{p}|\sin(\theta_{\boldsymbol{p}} - \phi) + |\boldsymbol{k}|(|\boldsymbol{p}|\sin\theta_{\boldsymbol{p}} + |\boldsymbol{K}|\sin\phi))(|\boldsymbol{p}|\cos\theta_{\boldsymbol{p}} + |\boldsymbol{K}|\sin\phi)}{|\boldsymbol{p} + \boldsymbol{K}|^{2}} - |\boldsymbol{p}|\cos\theta_{\boldsymbol{p}} - |\boldsymbol{p}|\sin\theta_{\boldsymbol{p}} \\ & \text{(C.8c)} \\ \mathcal{R}_{2,T}^{(2)}(\bar{k}, K, \boldsymbol{p})^{y} &= -\frac{(2|\boldsymbol{K}||\boldsymbol{p}|\sin(\theta_{\boldsymbol{p}} - \phi) + |\boldsymbol{k}|(|\boldsymbol{p}|\sin\theta_{\boldsymbol{p}} + |\boldsymbol{K}|\sin\phi))(|\boldsymbol{p}|\cos\theta_{\boldsymbol{p}} + |\boldsymbol{K}|\cos\phi)}{|\boldsymbol{p} + \boldsymbol{K}|^{2}} - |\boldsymbol{p}|\sin\theta_{\boldsymbol{p}} \\ \end{aligned}$$

We can now now plug the expressions in C.8 into 3.14 and evaluate the momentum integrals to get complete expressions for the matrix coefficients of rung II.

D Feynman rules for ladder diagrams

We derive the Feynman rules for the ladder diagrams in the $\frac{1}{N_F}$ expansion. Ignoring thermal corrections, we can start by going into the interaction picture with respect to the the free Hamiltonian. The time evolution operator is given by

$$U_I = \mathcal{T} \exp\left(-\frac{1}{\sqrt{N_F}} \sum_{a=1}^{N_F} \int_0^t \mathrm{d}s \int_{\boldsymbol{x}} A_{\mu}(s, \boldsymbol{x}) j_a^{\mu}(s, \boldsymbol{x})\right)$$
(D.1)

here A is the free photon field and j_{μ} is the free fermion current $j^{\mu}(t) = \bar{\psi}(t)\gamma^{\mu}\psi(t)$. We can expand this (dropping spatial arguments) as

$$U_{I} = 1 + \frac{i}{2} \int_{0}^{t} \mathrm{d}s_{1} A^{\mu}(s_{1}) j_{\mu}(s) + \left(\frac{i}{2}\right)^{2} \int_{0}^{t} \mathrm{d}s_{1} \int_{0}^{s_{1}} \mathrm{d}s_{2} A^{\mu}(s_{1}) j_{\mu}(s_{1}) A^{\mu}(s_{2}) j_{\mu}(s_{2}) + \dots (\mathrm{D.2})$$

for U_I^{\dagger} we have

$$U_{I}^{\dagger} = 1 - \frac{i}{2} \int_{0}^{t} \mathrm{d}s_{1} A^{\mu}(s_{1}) j_{\mu}(s_{1}) + \left(\frac{-i}{2}\right)^{2} \int_{0}^{t} \mathrm{d}s_{1} \int_{0}^{s_{1}} \mathrm{d}s_{2} A^{\mu}(s_{2}) j_{\mu}(s_{2}) A^{\mu}(s_{1}) j_{\mu}(s_{1})$$
 (D.3)
+

We start by stating the usual anti-commutation relations for free fermions

$$\{\psi_a(t, \boldsymbol{x}), \psi_b(0)\} = 0 \tag{D.4a}$$

$$\{\bar{\psi}_a(t, \boldsymbol{x}), \bar{\psi}_b(0)\} = 0$$
 (D.4b)

$$\{\psi_a(t, \boldsymbol{x}), \bar{\psi}_b(0)\} = \gamma^0 \delta_{ab} \delta(t) \delta(\boldsymbol{x}).$$
 (D.4c)

For currents we have

$$[\psi_a(t, \boldsymbol{x}), j_b^{\mu}(0)] = \{\psi_a(t, \boldsymbol{x}), \bar{\psi}_b(0)\}\gamma^{\mu}\psi_b(0)$$
(D.5a)

$$[\bar{\psi}_a(t, \boldsymbol{x}), j_b^{\mu}(0)] = -\bar{\psi}_b(0)\gamma^{\mu}\{\bar{\psi}_a(t, \boldsymbol{x}), \psi_b(0)\}$$
(D.5b)

$$[j_a^{\mu}(t, \boldsymbol{x}), j_b^{\nu}(0)] = \bar{\psi}_a(t, \boldsymbol{x})\gamma^{\mu}\{\psi(t, \boldsymbol{x}), \bar{\psi}_b(0)\}\gamma^{\nu}\psi_b(0)$$
(D.5c)

$$-\psi_b(0)\gamma^{\nu}\{\psi_a(t,\boldsymbol{x}),\psi_b(0)\}\gamma^{\mu}\psi_a(t,\boldsymbol{x}).$$

The current-fermion and current-current commutators can be written in terms of the retarded propagator terms of the retarded propagator is now

$$[\psi_a(t, \boldsymbol{x}), j_b^{\mu}(0)] = G_{R,ab}(t, \boldsymbol{x})\gamma^{\mu}\psi_b(0)$$
(D.6a)

$$[\bar{\psi}_a(t, \boldsymbol{x}), j_b^{\mu}(0)] = -\bar{\psi}_b(0)\gamma^{\mu}G^*_{R,ab}(t, \boldsymbol{x})$$
(D.6b)

$$[j_a^{\mu}(t, \boldsymbol{x}), j_b^{\nu}(0)] = \bar{\psi}_a(t, \boldsymbol{x})\gamma^{\mu}G_{R,ab}(t, \boldsymbol{x})\gamma^{\nu}\psi_b(0) - \bar{\psi}_b(0)\gamma^{\nu}G_{R,ab}^*(t, \boldsymbol{x})\gamma^{\mu}\psi_a(t, \boldsymbol{x}).$$
(D.6c)

Lastly for free fields, both $j_a^{\mu}(t, \boldsymbol{x})$ and $\tilde{\psi}(t, \boldsymbol{x})$ commute with the photon operator so we have

$$[j_a^{\mu}(t, \boldsymbol{x}), A^{\nu}(0)] = [A_i^{\mu}(t, \boldsymbol{x}), \psi(0)] = [A_i^{\mu}(t, \boldsymbol{x}), \bar{\psi}(0)] = 0.$$
(D.7)

D.1 Fermion Ladder

In the interaction picture, $\mathcal{F}(t, \boldsymbol{x})$ is given by

$$\mathcal{F}(t,\boldsymbol{x}) = \frac{1}{N_F^2} \sum_{i,j=1}^{N_F} \operatorname{Tr} \left[\sqrt{\hat{\rho}} \{ U_I^{\dagger} \psi_i(t,\boldsymbol{x}) U_I, \bar{\psi}_j(0) \} \sqrt{\hat{\rho}} \{ U_I^{\dagger} \psi_i(t,\boldsymbol{x}) U_I, \bar{\psi}_j(0) \}^{\dagger} \right]$$
(D.8)

where $U_I^{\dagger} \tilde{\psi}(t) U_I$ is given by the expansion

$$U_{I}^{\dagger}\psi(t)U_{I} = \psi(t) + \frac{i}{2} \int_{0}^{t} \mathrm{d}s_{1}[\psi(t), iA^{\rho}(s_{1})j_{\rho}(s_{1})]$$

$$+ \left(\frac{-i}{2}\right)^{2} \int_{0}^{t} \mathrm{d}s_{1} \int_{0}^{s_{1}} \mathrm{d}s_{2}[[\psi(t), iA^{\rho}(s_{1})j_{\rho}(s_{1})], iA^{\sigma}(s_{2})j_{\sigma}(s_{2})]$$

$$+ \dots$$
(D.9)

From Eqn. D.10 and using the definition of the retarded propagator, we can immediately see that the zeroth order term in $\mathcal{F}(t, \boldsymbol{x})$ is given by

$$\mathcal{F}_0(t, \boldsymbol{x}) = [iG_R(t, \boldsymbol{x})][iG_R^*(t, \boldsymbol{x})]$$
(D.10)

The first nontrivial term is given by

$$\mathcal{F}_{1}(t,\boldsymbol{x}) \sim \operatorname{Tr}\left[\sqrt{\hat{\rho}}\left\{\frac{i}{2}\int_{0}^{t} \mathrm{d}s \int_{\boldsymbol{y}} [\psi(t,\boldsymbol{x}), iA^{\mu}(s,\boldsymbol{y})j_{\mu}(s,\boldsymbol{y})], \bar{\psi}(0)\right\}$$

$$\sqrt{\hat{\rho}}\left\{\frac{i}{2}\int_{0}^{t} \mathrm{d}s' \int_{\boldsymbol{y}'} [\psi(t,\boldsymbol{x}), iA^{\nu}(s',\boldsymbol{y}')j_{\nu}(s',\boldsymbol{y}')], \bar{\psi}(0)\right\}^{\dagger}\right]$$
(D.11)

Expanding the anti-commutator for each time fold, we get

$$\begin{aligned} \{ [\psi(t, \boldsymbol{x}), iA^{\mu}(s, \boldsymbol{y}) j_{\mu}(s, \boldsymbol{y})], \bar{\psi}(0) \} &= i \{ A^{\mu}(s, \boldsymbol{y}) [\psi(t, \boldsymbol{x}), j_{\mu}(s, \boldsymbol{y})], \bar{\psi}(0) \} \\ &= iA^{\mu}(s, \boldsymbol{y}) \{ \{ \psi(t, \boldsymbol{x}), \bar{\psi}(s, \boldsymbol{y}) \} \gamma_{\mu} \psi(s, \boldsymbol{y}), \bar{\psi}(0) \} \\ &= iA^{\mu}(s, \boldsymbol{y}) (iG_{R}(t - s, \boldsymbol{x} - \boldsymbol{y})) \gamma_{\mu} (iG_{R}(s, \boldsymbol{y})) \end{aligned}$$

Putting everything together gives us

$$\mathcal{F}_{1}(t,\boldsymbol{x}) = -\frac{1}{4N_{F}} \int_{ss'} \mathcal{D}_{W}^{\mu\nu}(s-s',\boldsymbol{y}-\boldsymbol{y}') G_{R}(s,\boldsymbol{y}) \gamma_{\mu} G_{R}(t-s,\boldsymbol{x}-\boldsymbol{y})$$
(D.13)

$$\times [G_{R}^{*}(s',\boldsymbol{y}')] \gamma_{\nu} [G_{R}^{*}(t-s',\boldsymbol{x}-\boldsymbol{y}')]$$

which we identify as a ladder with one type one rung.

Now we can expand to second order on both time folds. We consider the expansion of the commutator contained inside the anti-commutator on one time fold

$$[[,],] = [[\psi(t), iA^{\mu}(s_{1})j_{\mu}(s_{1})], iA^{\nu}(s_{2})j_{\nu}(s_{2})]$$

$$= i^{2}\{\psi(t), \bar{\psi}(s_{1})\}\gamma_{\mu}\psi(s_{1})j_{\nu}(s_{2})[A^{\mu}(s_{1}), A^{\nu}(s_{2})]$$

$$+ i^{2}\{\psi(t), \bar{\psi}(s_{1})\}\gamma_{\mu}[\psi(s_{1}), j_{\nu}(s_{2})]A^{\mu}(s_{1})A^{\nu}(s_{2})$$
(D.14)

From the first term we get

$$\{[[,],],\}_{1} = i^{2}\{\{\psi(t),\bar{\psi}(s_{1})\}\gamma_{\mu}\psi(s_{1})j_{\nu}(s_{2})[A^{\mu}(s_{1}),A^{\nu}(s_{2})],\bar{\psi}(0)\}$$
(D.15)
$$= i^{2}\{\psi(t),\bar{\psi}(s_{1})\}\gamma_{\mu}\psi(s_{1})\bar{\psi}(s_{2})\gamma_{\nu}\{\bar{\psi}(0),\psi(s_{2})\}[A^{\mu}(s_{1}),A^{\nu}(s_{2})]$$
$$= i^{2}(iG_{R}(t-s_{1}))\gamma_{\mu}\psi(s_{1})\bar{\psi}(s_{2})\gamma_{\nu}(iG_{R}^{*}(s_{2})[A^{\mu}(s_{1}),A^{\nu}(s_{2})]$$

which will give us the type II rung. This can be written as

$$\mathcal{F}_{2}(t,\boldsymbol{x}) = -\frac{1}{4N_{F}} \int_{s_{1}s_{1}'} \int_{s_{2}s_{2}'} \mathcal{D}^{\mu\nu}(s_{1}-s_{2}) \mathcal{D}^{\mu'\nu'}(s_{1}'-s_{2}')$$

$$G_{R}(t-s_{1}))\gamma_{\mu}G_{W}(s_{1}-s_{1}')\gamma_{\mu'}G_{W}^{*}(s_{2}-s_{2}')\gamma_{\nu}G_{R}^{*}(s_{2})\gamma_{\nu'}$$
(D.16)

The second term gives

$$\{[[,],]\}_{2} = i^{2}\{[[\psi(t), j_{\mu}(s_{1})], j_{\nu}(s_{2})]A^{\mu}(s_{1})A^{\nu}(s_{2}), \bar{\psi}(0)\}$$

$$= i^{2}\{\psi(t), \bar{\psi}(s_{1})\}\gamma_{\mu}\{\psi(s_{1}), \bar{\psi}(s_{2})\}\gamma_{\nu}\{\psi(s_{2}), \bar{\psi}(0)\}A^{\mu}(s_{1})A^{\nu}(s_{2})$$

$$= i^{2}G_{R}(t - s_{1})\gamma_{\mu}G_{R}(s_{1} - s_{2})\gamma_{\nu}G_{R}(s_{2})A^{\mu}(s_{1})A^{\nu}(s_{2})$$
(D.17)

This will give two copies of the type I rung or a self energy term for ψ .

D.2 Squared Current-Current Commutator

In thr interaction $\mathcal{C}(t, \boldsymbol{x})$ is given by

$$\mathcal{C}(t,\boldsymbol{x}) = \frac{1}{N_F^2} \sum_{i,j=1}^{N_F} \delta_{\mu\rho} \delta_{\nu\sigma} \operatorname{Tr} \left[\sqrt{\hat{\rho}} \{ U_I^{\dagger} j_i^{\mu}(t,\boldsymbol{x}) U_I, j_j^{\nu}(0) \} \sqrt{\hat{\rho}} \{ U_I^{\dagger} j_i^{\rho}(t,\boldsymbol{x}) U_I, j_j^{\sigma}(0) \}^{\dagger} \right]$$
(D.18)

The zeroth order term can be deduced from the expression in D.6c

$$\mathcal{C}_{0}(t,\boldsymbol{x}) = G_{W}^{*}(t,\boldsymbol{x})\gamma^{\mu}iG_{R}(t,\boldsymbol{x})\gamma^{\nu}G_{W}(0)\gamma^{\nu}G_{R}^{*}(t,\boldsymbol{x})\gamma^{\mu}]$$

$$+ G_{W}^{*}(0)\gamma^{\nu}iG_{R}^{*}(t,\boldsymbol{x})\gamma^{\mu}G_{W}(t,\boldsymbol{x})\gamma^{\mu}iG_{R}(t,\boldsymbol{x})\gamma^{\nu}$$

$$- G_{W}^{*}(t,\boldsymbol{x})\gamma^{\mu}iG_{R}(t,\boldsymbol{x})\gamma^{\nu}G_{W}^{*}(t,\boldsymbol{x})\gamma^{\mu}iG_{R}(t,\boldsymbol{x})\gamma^{\nu}$$

$$- G_{W}^{*}(t,\boldsymbol{x})\gamma^{\nu}iG_{R}^{*}(t,\boldsymbol{x})\gamma^{\mu}G_{W}^{*}(t,\boldsymbol{x})\gamma^{\nu}iG_{R}^{*}(t,\boldsymbol{x})\gamma^{\mu}$$

$$(D.19)$$

Diagrammatically the first terms each look like a box but have momentum flowing in the opposite directions. The second two terms also have opposite momentum flow but have Wightman functions which are crossed. However, ladders with crossed legs should not contribute to chaos given the pole structure [64].

The first nontrivial in the expansion for the current-current commutator is

$$C_{1}(t, \boldsymbol{x}) = \operatorname{Tr}\left[\sqrt{\hat{\rho}}\left\{\frac{i}{2}\int_{0}^{t} \mathrm{d}s \int_{\boldsymbol{y}} [j^{\mu}(t, \boldsymbol{x}), iA^{\nu}(s, \boldsymbol{y})j_{\nu}(s, \boldsymbol{y})], j^{\rho}(0)\right\}$$

$$\sqrt{\hat{\rho}}\left\{\frac{i}{2}\int_{0}^{t} \mathrm{d}s' \int_{\boldsymbol{y}'} [j^{\mu}(t, \boldsymbol{x}), iA^{\nu}(s', \boldsymbol{y}')j_{\nu}(s', \boldsymbol{y}')], j^{\rho}(0)\right\}^{\dagger}\right]$$
(D.20)

Expanding the commutator on one of the time folds (again supressing spatial arguments) gives us

$$\begin{split} [[j_{\mu}(t), A^{\nu}(s_{1})j_{\nu}(s_{1})], j_{\rho}(0)] &= A^{\nu}(s_{1})[[j_{\mu}(t), j_{\nu}(s_{1})], j_{\rho}(0)] \\ &= A^{\nu}(s_{1})\bar{\psi}(t)\gamma^{\mu}G_{R}(t-s_{1})\gamma^{\nu}G_{R}(s_{1})\gamma^{\rho}\psi(0) \\ &- A^{\nu}(s_{1})\bar{\psi}(0)\gamma^{\rho}G_{R}^{*}(s_{1})\gamma^{\nu}G_{R}^{*}(t-s_{1})\gamma^{\mu}\psi(t) \\ &- A^{\nu}(s_{1})\bar{\psi}(0)\gamma^{\rho}G_{R}^{*}(t)\gamma^{\mu}G_{R}(t-s_{1})\gamma^{\nu}\psi(s_{1}) \\ &+ A^{\nu}(s_{1})\bar{\psi}(s_{1})\gamma^{\nu}G_{R}^{*}(t-s_{1})\gamma^{\mu}G_{R}(t)\gamma^{\rho}\psi(0) \end{split}$$
(D.21)

The whole first order term will have 16 terms. However, most contain a photon three point function and will vanish due to Furry's theorem. The nonvanishing terms will gives us

$$C_{1}(t, \boldsymbol{x}) = -\frac{1}{4N_{F}} \int_{s_{i}s'_{i}} \left[\mathcal{D}_{W}^{\nu\nu'}(s_{1})(G_{W}^{*}(t)\gamma^{\mu}G_{R}(t-s_{1})\gamma^{\nu}G_{R}(s_{1})\gamma^{\rho}G_{W}(0) \right]$$

$$\gamma^{\mu'}G_{R}^{*}(t-s'_{1})\gamma^{\nu}G_{R}^{*}(s'_{1})\gamma^{\rho}$$

$$+ G_{W}^{*}(0)\gamma^{\rho}G_{R}^{*}(s_{1})\gamma^{\nu}G_{R}^{*}(t-s_{1})\gamma^{\mu}G_{W}(t)\gamma^{\rho'}G_{R}^{*}(s'_{1})\gamma^{\nu'}G_{R}^{*}(t'-s'_{1})\gamma^{\mu'}$$

$$- G_{W}^{*}(t)\gamma^{\mu}G_{R}(t-s_{1})\gamma^{\nu}G_{R}(s_{1})\gamma^{\rho}G_{W}^{*}(t)\gamma^{\rho'}G_{R}^{*}(s'_{1})\gamma^{\nu'}G_{R}^{*}(t'-s'_{1})\gamma^{\mu'}$$

$$- G_{W}(t)\gamma^{\rho}G_{R}^{*}(s_{1})\gamma^{\nu}G_{R}^{*}(t-s_{1})\gamma^{\mu}G_{W}(t)\gamma^{\mu'}G_{R}^{*}(t-s'_{1})\gamma^{\nu}G_{R}^{*}(s'_{1})\gamma^{\rho} + \dots \right]$$
(D.22)

where the primes will technically be contracted with the unprimed terms. These correspond to boxes with one rung with momenta flowing in opposite directions. The parts in between the Wightman functions are the same as the first order correction to the fermion ladder. These are pictured in Fig. 7. To second order

$$\begin{split} [[[j_{\mu}(t), A^{\nu}j_{\nu}(s_{1})], A^{\rho}j_{\rho}(s_{2})], j_{\sigma}(0)] &= A^{\nu}(s_{1})A^{\rho}(s_{2})[[[j_{\mu}(t), j_{\nu}(s_{1})], j_{\rho}(s_{2})], j_{\sigma}(0)] \text{ (D.23)} \\ &+ [A^{\nu}(s_{1}), A^{\rho}(s_{2})][j_{\mu}(t), j_{\nu}(s_{1})][j_{\rho}(s_{2}), j_{\sigma}(0)] \\ &+ [A^{\nu}(s_{1}), A^{\rho}(s_{2})][[j_{\mu}(t), \tilde{j}_{\nu}(s_{1})], j_{\sigma}(0)]j_{\rho}(s_{2}) \end{split}$$

By inspection, the first term will give us terms with two photon rails or a self energy correction. The second term will give the second type of rung appearing in the fermion diagram. This give four terms where the momentum flow in the boxes at either end can go in the opposite direction. The third term can give us a ladder with self energy corrections on the rails.

E Details of numerical computations

Here we discuss the details of our numerical computation of $\Gamma_{\mathbf{k}}$ and λ_L . Our methods are similar to those used in [64], with some adjustments made to address various issues. The most challenging aspect of the numerics is managing the light-cone singularities that appear throughout the computation, which require additional care. To compute the components of the polarization bubble, we dealt with this issue by a slight off-shift in the grid. From our analysis in App. A, we know that all singularities that appear in the decay rate and the kernel should be integrable, so we can manually remove them during each integration.

The first step in our computation is to compute the analytic continuation of the xx and yy components of the polarization bubble. The imaginary parts are computed by numerical integration of Eqn. A.28 using a standard MATLAB routine. The integral is computed separately for $k^0 < |\mathbf{k}|$ and $k^0 > |\mathbf{k}|$ because of the non-analyticity at $k^0 = |\mathbf{k}|$. The real parts are then obtained by a stable version of Kramers-Kronig given in the Eqn. A.41. These are then used to precompute the values of the spectral function, retarded propagator, and Wightman propagator on 200×200 grids for $k^0/T \in [0, 12.1]$, $|\mathbf{k}|/T \in [0, 12.21]$. These grids are then used to create two dimensional cubic interpolations for all propagators. $\Gamma_{\mathbf{k}}$ is calculated from Eqn. B.6 on a 60 point grid for $|\mathbf{k}|/T \in [0, 12]$ where 60 grid points are used for the angular integral. To calculate the exponent on varying grid sizes, we use a one dimensional spline interpolation for the decay rate.

The kernel is computed using Eqn. C.2 on a 40 × 40 grid for $|\mathbf{k}|/T$, $|\mathbf{k}'|/T \in [0, 12]$ where 40 grid points are used for the angular integral. We find that most eigenvalues are complex with negative real parts, but the eigenvalue with the largest real part is completely real. This eigenvalue is identified as the Lyapunov exponent. There are also two eigenvalues which are exactly zero. We also compute the kernel using an interpolation on a grid that is slightly offset and find $\lambda_L \approx 4.06$.

References

- J. M. Deutsch, Quantum statistical mechanics in a closed system, Phys. Rev. A 43 (Feb, 1991) 2046–2049.
- M. Srendnicki, Chaos and quantum thermalization, Phys. Rev. E 50 (1994) 888, [cond-mat/9403051].
- [3] H. Tasaki, From Quantum Dynamics to the Canonical Distribution: General Picture and a Rigorous Example, Phys. Rev. Lett. 80 (1997) 1373, [cond-mat/9707253].

- [4] M. Rigol, V. Dunjko and M. Olshanii, Thermalization and its mechanism for generic isolated quantum systems, Nature 452 (2008) 854, [0708.1324].
- [5] S. H. Shenker and D. Stanford, Black holes and the butterfly effect, JHEP 03 (2014) 067, [1306.0622].
- [6] P. Hayden and J. Preskill, Black holes as mirrors: Quantum information in random subsystems, JHEP 09 (2007) 120, [0708.4025].
- [7] Y. Sekino and L. Susskind, Fast Scramblers, JHEP 10 (2008) 065, [0808.2096].
- [8] P. Hosur, X.-L. Qi, D. A. Roberts and B. Yoshida, *Chaos in quantum channels*, *JHEP* 02 (2016) 004, [1511.04021].
- [9] A. Larkin and Y. N. Ovchinnikov, Quasiclassical method in the theory of superconductivity, Sov Phys JETP 28 (1969) 1200–1205.
- [10] A. Kitaev, A simple model of quantum holography, Part 1 and Part 2 (talks at KITP, Santa Barbara), .
- [11] D. A. Roberts, D. Stanford and L. Susskind, *Localized shocks*, *JHEP* 03 (2015) 051, [1409.8180].
- [12] B. Swingle, G. Bentsen, M. Schleier-Smith and P. Hayden, Measuring the scrambling of quantum information, Phys. Rev. A94 (2016) 040302, [1602.06271].
- [13] G. Zhu, M. Hafezi and T. Grover, Measurement of many-body chaos using a quantum clock, Phys. Rev. A94 (2016) 062329, [1607.00079].
- [14] N. Y. Yao, F. Grusdt, B. Swingle, M. D. Lukin, D. M. Stamper-Kurn, J. E. Moore et al., Interferometric Approach to Probing Fast Scrambling, 1607.01801.
- [15] N. Yunger Halpern, Jarzynski-like equality for the out-of-time-ordered correlator, Phys. Rev. A95 (2017) 012120, [1609.00015].
- [16] N. Yunger Halpern, B. Swingle and J. Dressel, Quasiprobability behind the out-of-time-ordered correlator, Phys. Rev. A97 (2018) 042105, [1704.01971].
- [17] M. Campisi and J. Goold, Thermodynamics of quantum information scrambling, Phys. Rev. E95 (2017) 062127, [1609.05848].
- [18] B. Yoshida and A. Kitaev, Efficient decoding for the Hayden-Preskill protocol, 1710.03363.
- [19] M. Gärttner, J. G. Bohnet, A. Safavi-Naini, M. L. Wall, J. J. Bollinger and A. M. Rey, Measuring out-of-time-order correlations and multiple quantum spectra in a trapped-ion quantum magnet, Nature 13 (2017) 781–786, [1608.08938].

- [20] K. X. Wei, C. Ramanathan and P. Cappellaro, Exploring localization in nuclear spin chains, Phys. Rev. Lett. 120 (Feb, 2018) 070501, [1612.05249].
- [21] J. Li, R. Fan, H. Wang, B. Ye, B. Zeng, H. Zhai et al., Measuring Out-of-Time-Order Correlators on a Nuclear Magnetic Resonance Quantum Simulator, Phys. Rev. X7 (2017) 031011, [1609.01246].
- [22] E. J. Meier, J. Ang'ong'a, F. A. An and B. Gadway, Exploring quantum signatures of chaos on a Floquet synthetic lattice, 1705.06714.
- [23] A. Nahum, S. Vijay and J. Haah, Operator Spreading in Random Unitary Circuits, Phys. Rev. X8 (2018) 021014, [1705.08975].
- [24] C. von Keyserlingk, T. Rakovszky, F. Pollmann and S. Sondhi, Operator hydrodynamics, OTOCs, and entanglement growth in systems without conservation laws, Phys. Rev. X8 (2018) 021013, [1705.08910].
- [25] S. Xu and B. Swingle, Accessing scrambling using matrix product operators, 1802.00801.
- [26] D. A. Roberts, D. Stanford and A. Streicher, Operator growth in the SYK model, JHEP 06 (2018) 122, [1802.02633].
- [27] C. Jonay, D. A. Huse and A. Nahum, Coarse-grained dynamics of operator and state entanglement, 1803.00089.
- [28] M. Mezei, Membrane theory of entanglement dynamics from holography, Phys. Rev. D98 (2018) 106025, [1803.10244].
- [29] Y.-Z. You and Y. Gu, Entanglement Features of Random Hamiltonian Dynamics, Phys. Rev. B98 (2018) 014309, [1803.10425].
- [30] X. Chen and T. Zhou, Operator scrambling and quantum chaos, 1804.08655.
- [31] S. Sachdev and J. Ye, Gapless spin fluid ground state in a random, quantum Heisenberg magnet, Phys. Rev. Lett. 70 (1993) 3339, [cond-mat/9212030].
- [32] Y. Gu, X.-L. Qi and D. Stanford, Local criticality, diffusion and chaos in generalized Sachdev-Ye-Kitaev models, JHEP 05 (2017) 125, [1609.07832].
- [33] D. J. Luitz and Y. Bar Lev, Information propagation in isolated quantum systems, Phys. Rev. B96 (2017) 020406, [1702.03929].
- [34] A. Bohrdt, C. B. Mendl, M. Endres and M. Knap, Scrambling and thermalization in a diffusive quantum many-body system, New J. Phys. 19 (2017) 063001, [1612.02434].
- [35] M. Heyl, F. Pollmann and B. Dra, Detecting Equilibrium and Dynamical Quantum Phase Transitions in Ising Chains via Out-of-Time-Ordered Correlators, Phys. Rev. Lett. 121 (2018) 016801, [1801.01684].

- [36] C.-J. Lin and O. I. Motrunich, Out-of-time-ordered correlators in a quantum Ising chain, Phys. Rev. B97 (2018) 144304, [1801.01636].
- [37] A. Nahum, J. Ruhman, S. Vijay and J. Haah, Quantum Entanglement Growth Under Random Unitary Dynamics, Phys. Rev. X7 (2017) 031016, [1608.06950].
- [38] T. Rakovszky, F. Pollmann and C. W. von Keyserlingk, Diffusive hydrodynamics of out-of-time-ordered correlators with charge conservation, Phys. Rev. X8 (2018) 031058, [1710.09827].
- [39] V. Khemani, A. Vishwanath and D. A. Huse, Operator spreading and the emergence of dissipation in unitary dynamics with conservation laws, Phys. Rev. X8 (2018) 031057, [1710.09835].
- [40] V. Khemani, D. A. Huse and A. Nahum, Velocity-dependent Lyapunov exponents in many-body quantum, semiclassical, and classical chaos, Phys. Rev. B98 (2018) 144304, [1803.05902].
- [41] N. Lashkari, D. Stanford, M. Hastings, T. Osborne and P. Hayden, Towards the Fast Scrambling Conjecture, JHEP 04 (2013) 022, [1111.6580].
- [42] S. H. Shenker and D. Stanford, Stringy effects in scrambling, JHEP 05 (2015) 132, [1412.6087].
- [43] I. L. Aleiner, L. Faoro and L. B. Ioffe, Microscopic model of quantum butterfly effect: out-of-time-order correlators and traveling combustion waves, Annals Phys. 375 (2016) 378–406, [1609.01251].
- [44] B. Swingle and D. Chowdhury, Slow scrambling in disordered quantum systems, Phys. Rev. B 95 (2017) 060201, [1608.03280].
- [45] S. Grozdanov, K. Schalm and V. Scopelliti, Kinetic theory for classical and quantum many-body chaos, Phys. Rev. E99 (2019) 012206, [1804.09182].
- [46] A. A. Patel, D. Chowdhury, S. Sachdev and B. Swingle, Quantum butterfly effect in weakly interacting diffusive metals, Phys. Rev. X7 (2017) 031047, [1703.07353].
- [47] B. Swingle and N. Yunger Halpern, Resilience of scrambling measurements, Phys. Rev. A97 (2018) 062113, [1802.01587].
- [48] J. Dressel, J. R. Gonzlez Alonso, M. Waegell and N. Yunger Halpern, Strengthening weak measurements of qubit out-of-time-order correlators, Phys. Rev. A98 (2018) 012132, [1805.00667].
- [49] G. Menezes and J. Marino, Slow scrambling in sonic black holes, EPL 121 (2018) 60002, [1712.05456].
- [50] T. Scaffidi and E. Altman, Semiclassical Theory of Many-Body Quantum Chaos and its Bound, 1711.04768.

- [51] M. J. Klug, M. S. Scheurer and J. Schmalian, *Hierarchy of information scrambling, thermalization, and hydrodynamic flow in graphene*, *Phys. Rev.* B98 (2018) 045102, [1712.08813].
- [52] R. K. Kaul and S. Sachdev, Quantum criticality of U(1) gauge theories with fermionic and bosonic matter in two spatial dimensions, Phys. Rev. B77 (2008) 155105, [0801.0723].
- [53] A. Thomson and S. Sachdev, Quantum electrodynamics in 2+1 dimensions with quenched disorder: Quantum critical states with interactions and disorder, Phys. Rev. B95 (2017) 235146, [1702.04723].
- [54] R. D. Pisarski, Chiral Symmetry Breaking in Three-Dimensional Electrodynamics, Phys. Rev. D29 (1984) 2423.
- [55] T. Appelquist, D. Nash and L. C. R. Wijewardhana, Critical Behavior in (2+1)-Dimensional QED, Phys. Rev. Lett. 60 (1988) 2575.
- [56] V. P. Gusynin and P. K. Pyatkovskiy, Critical number of fermions in three-dimensional QED, Phys. Rev. D94 (2016) 125009, [1607.08582].
- [57] O. Raviv, Y. Shamir and B. Svetitsky, Nonperturbative beta function in three-dimensional electrodynamics, Phys. Rev. D90 (2014) 014512, [1405.6916].
- [58] J. Maldacena, S. H. Shenker and D. Stanford, A bound on chaos, JHEP 08 (2016) 106, [1503.01409].
- [59] D. Stanford, Many-body chaos at weak coupling, JHEP 10 (2016) 009, [1512.07687].
- [60] M. Gell-Mann and F. Low, Bound states in quantum field theory, Phys. Rev. 84 (1951) 350–354.
- [61] E. E. Salpeter, Mass corrections to the fine structure of hydrogen like atoms, Phys. Rev. 87 (1952) 328–342.
- [62] E. E. Salpeter and H. A. Bethe, A Relativistic equation for bound state problems, Phys. Rev. 84 (1951) 1232–1242.
- [63] S. Xu and B. Swingle, Locality, Quantum Fluctuations, and Scrambling, 1805.05376.
- [64] D. Chowdhury and B. Swingle, Onset of many-body chaos in the O(N) model, Phys. Rev. D96 (2017) 065005, [1703.02545].
- [65] H. A. Weldon, Simple Rules for Discontinuities in Finite Temperature Field Theory, Phys. Rev. D28 (1983) 2007.