Charge density functional plus U calculation of lacunar spinel GaM₄Se₈ (M = Nb, Mo, Ta, and W)

Hyunggeun Lee,¹ Min Yong Jeong,¹ Jae-Hoon Sim,¹

Hongkee Yoon,¹ Siheon Ryee,¹ and Myung Joon Han^{1,*}

¹Department of Physics, KAIST, 291 Daehak-ro, Yuseong-gu, Daejeon 34141, Republic of Korea

Abstract

Charge density functional plus U calculations are carried out to examine the validity of molecular $J_{\text{eff}}=1/2$ and 3/2 state in lacunar spinel GaM₄X₈ (M = Nb, Mo, Ta, and W). With LDA (spin-unpolarized local density approximation)+U, which has recently been suggested as the more desirable choice than LSDA (local spin density approximation)+U, we examine the band structure in comparison with the previous prediction based on the spin-polarized version of functional and with the prototypical $J_{\text{eff}}=1/2$ material Sr₂IrO₄. It is found that the previously suggested $J_{\text{eff}}=1/2$ and 3/2 band characters remain valid still in LDA+U calculations while the use of charge-only density causes some minor differences. Our result provides the further support for the novel molecular J_{eff} state in this series of materials, which can hopefully motivate the future exploration toward its verification and the further search for new functionalities.

I. INTRODUCTION

A series of 'lacunar spinel' compounds, GaM_4X_8 (M = V, Nb, Mo, and Ta; X = S, Se, and Te), have attracted great attention due to their interesting physical properties and promising material characteristics. For example, multiferroicity has been observed in GaV₄Se₈ and GaV₄Se₈ carrying a great potential for memory device applications¹⁻⁴. In GaTa₄Se₈, resistive switching phenomena which can be used for resistive random access memory (RRAM) have been reported⁵. In the case of M=Nb and Ta, the insulator-to-metal transition followed by superconducting transition is known to occur by applying pressure^{6,7}. Their intriguing low temperature behaviors in susceptibility and specific heat measurement⁷⁻⁹ can possibly be related to the unconventional superconductivity. Further, novel 'molecular J_{eff} ' ground states have been suggested recently. According to the first-principles band calculations, the molecular J_{eff} =1/2 and 3/2 state are realized in the case of M = Mo, W, and Nb, Ta, respectively, due to the crucial role of spin-orbit interaction while this effect has been ignored in earlier studies¹⁰. For GaTa₄Se₈, the novel J_{eff} =3/2 ground state has been verified by resonant inelastic x-ray scattering (RIXS) experiment combined with theoretical calculations¹¹.

One important next step is therefore to study the other materials (i.e., $GaNb_4Se_8$, $GaMo_4Se_8$, and GaW_4Se_8) and to confirm their characteristic molecular J_{eff} states, which can provide a new exciting playground in search for the novel quantum phenomena^{12–21}. While the similar type of experiments such as RIXS and RXMS (resonant x-ray magnetic scattering) can be utilized^{11,22}, only available at this moment is the band structure prediction¹⁰. On the one hand, the successful verification of $J_{\rm eff}=3/2$ for the case of M = Ta¹¹ supports the reliability of the previous theoretical prediction¹⁰. On the other, a series of recent DFT (density functional theory) + U studies require the further investigation. According to recent careful studies, the use of charge-only density functional (such as LDA and GGA (spin-unpolarized generalized gradient approximation)) is highly desirable for DFT+U type of calculation rather than the use of spin density functional (such as LSDA and SGGA $(\text{spin-polarized GGA})^{23-28}$. In LSDA+U or SGGA+U scheme, the intrinsic Stoner type exchange interactions can likely cause the unphysical magnetic behaviors through the uncontrolled competition and double counting with the interaction term like Hund exchange. This feature has been noticed in some case studies $^{23-25}$ and then further analyzed in a formal way^{26,27}. Since the previous band structure prediction of molecular J_{eff} states has been based on SGGA+U calculation with the functional form suggested by Dudarev et al.^{10,29,30}, it is necessary to confirm the validity of it.

In this paper, we performed LDA+U calculations and confirmed the robustness of J_{eff} band structure for the 4d and 5d lacunar spinels. It is found that $J_{\text{eff}} = 1/2$ and 3/2Mott ground states are well maintained in the reasonably large range of Hubbard U and Hund J parameters. By introducing a new quantity b_{avg} , which is designed to measure the $J_{\text{eff}} = 1/2$ and 3/2 band separation, we present the quantitative argument in comparison to the previous SGGA+U results and the prototype $J_{\text{eff}} = 1/2$ material, Sr₂IrO₄. By confirming the previous theoretical prediction, our result hopefully motivates the further research toward the verification of these exotic quantum states and the search for the new functionality.

II. COMPUTATION DETAILS

Band structure calculations were carried out using 'OpenMX' software package which is based on the linear combination of pseudo-atomic orbital (LCPAO) formalism³¹. LDA+Ucalculations were performed with the (so-called) fully localized limit (FLL) functional form^{32–35}. The spin-orbit coupling (SOC) was treated within the fully relativistic *j*dependent pseudopotential^{36–38}. We adopted the energy cutoff of 400 Rydberg for real space grid and $12 \times 12 \times 12$ *k*-points for the primitive unit cell. For the reasonable values of Hubbard *U* and Hund *J*, we took the previous cRPA (constrained random-phase approximation) results for each transition-metal element as our reference³⁹. Considering that our lacunar spinels are all insulating, we used the 25% larger values of *U* than the cRPA results for elements since the Mott gap is opened at around this value for GaNb₄Se₈ and GaTa₄Se₈: U = 3.4, 4.5, 3.0, and 4.4 eV for GaNb₄Se₈, GaMo₄Se₈, GaTa₄Se₈ and GaW₄Se₈, respectively. The crystal structures were optimized, and for the band structure, we present the 2-formula-unit cell results with the antiferromagnetic inter-cluster order.

In order to discuss the robustness of J_{eff} nature in a quantitative way, we introduce a new parameter:

$$b_{n,\boldsymbol{k}} = \frac{\left|2P_{1/2}^{n,\boldsymbol{k}} - P_{3/2}^{n,\boldsymbol{k}}\right|}{2P_{1/2}^{n,\boldsymbol{k}} + P_{3/2}^{n,\boldsymbol{k}}}.$$
(1)

Here

$$P_{1/2}^{n,\boldsymbol{k}} = \left| \left\langle \frac{1}{2} + \frac{1}{2} | \psi_{n,\boldsymbol{k}} \right\rangle \right|^2 + \left| \left\langle \frac{1}{2} - \frac{1}{2} | \psi_{n,\boldsymbol{k}} \right\rangle \right|^2$$
(2)
and
$$P_{3/2}^{n,\boldsymbol{k}} = \left| \left\langle \frac{3}{2} + \frac{3}{2} | \psi_{n,\boldsymbol{k}} \right\rangle \right|^2 + \left| \left\langle \frac{3}{2} + \frac{1}{2} | \psi_{n,\boldsymbol{k}} \right\rangle \right|^2 + \left| \left\langle \frac{3}{2} - \frac{1}{2} | \psi_{n,\boldsymbol{k}} \right\rangle \right|^2 + \left| \left\langle \frac{3}{2} - \frac{3}{2} | \psi_{n,\boldsymbol{k}} \right\rangle \right|^2,$$

where *n* and *k* represent the band index and the momentum, respectively. Also, the atomic J_{eff} states are written as $\langle J_{\text{eff}} m_{J_{\text{eff}}} |$. The $b_{n,k}$ quantifies the ratio between $J_{\text{eff}} = 1/2$ and $J_{\text{eff}} = 3/2$ with a factor 2 which represents the statistical ratio, 2:1, for the ideal t_{2g} or molecular t_2 states. Thus, ideally, $b_{n,k}$ becomes 0 if the given state is a purely atomic t_{2g} or molecular t_2 state (i.e., well identified just by $|xy \pm \sigma\rangle$, $|xz \pm \sigma\rangle$, and $|yz \pm \sigma\rangle$) while it becomes 1.0 when the eigenstate is identical with the pure J_{eff} states. Now the separation of $J_{\text{eff}} = 1/2$ and $J_{\text{eff}} = 3/2$ bands of a given material can be represented by taking the average for the entire space:

$$b_{\text{avg}} = \frac{\sum_{k} \sum_{n} \left(P_{1/2}^{n,k} + P_{3/2}^{n,k} \right) b_{n,k}}{\sum_{k} \sum_{n} \left(P_{1/2}^{n,k} + P_{3/2}^{n,k} \right)}.$$
(3)

This value therefore provides a single number with which the J_{eff} nature of band structure can be expressed. As an example, let us consider the prototypical $J_{\text{eff}}=1/2$ material Sr₂IrO₄. The calculated b_{avg} based on the '(so-called) Dudarev functional²⁹, with U = 2.0 yields $b_{\text{avg}} =$ 0.486. This is the case for the original calculation result by Kim et al.⁴⁰. If we performed the calculation with the SOC turned off, b_{avg} becomes zero. Here we also performed LDA+Ucalculation for Sr₂IrO₄ with the 25% larger value of U than the cRPA value for elemental Ir. The result remains same; $b_{\text{avg}} = 0.487$. Here it should be noted that b_{avg} depends on the degree of d orbitals hybridization with other orbitals (e.g., oxygen or chalcogen p), the local structure, and crystal field splitting, etc. Therefore the interpretation and the comparison of the absolute values of b_{avg} need to be careful.

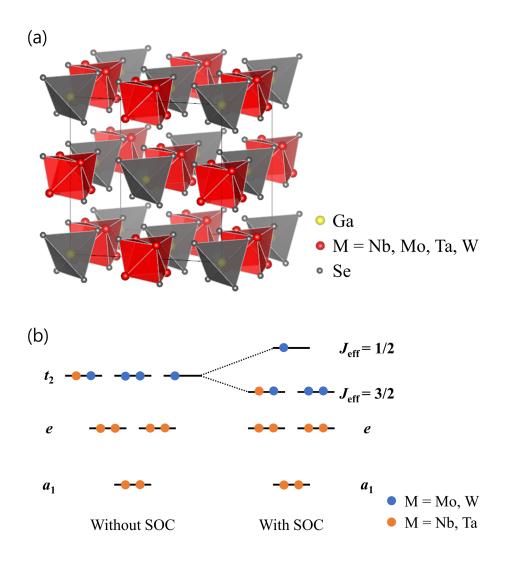


FIG. 1. (a) Crystal structure of GaM₄Se₈ (cubic F43*m*). The yellow, red, and grey spheres represent Ga, M (= Nb, Mo, Ta, and W) and Se atoms respectively. GaM₄Se₈ is composed of M₄Se₄ (red) and GaSe₄ (grey) clusters. (b) Schematic energy level diagrams for M₄ cluster with and without SOC. Without SOC, t_2 molecular orbital states are 6-fold degenerate. SOC splits them into 2-fold $J_{\text{eff}} = 1/2$ and 4-fold degenerate $J_{\text{eff}} = 3/2$ states.

III. RESULTS AND DISCUSSION

The crystal structure of lacunar spinel GaM_4Se_8 (space group F43m) can be understood as deduced from the spinel, GaM_2Se_4 , with half-deficient Ga atoms^{7,41}. A characteristic feature is that the well-defined molecular units of M_4Se_4 and $GaSe_4$ are arranged to be NaCl structure as shown in Fig. 1(a). The 12-fold M-M bonding complex is split into 6-fold t_2 , 4-fold e and 2-fold degenerate a_1 states due to T_d molecular symmetry^{10,42-47} as shown in

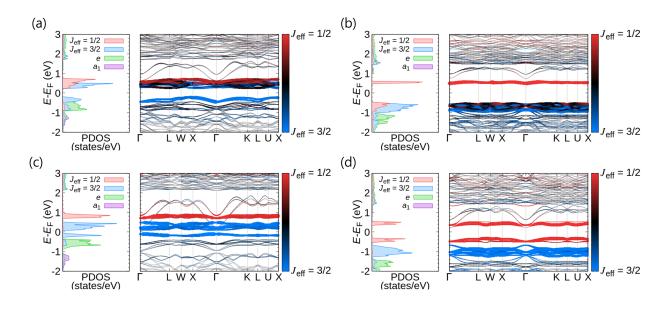


FIG. 2. The calculated J_{eff} -projected DOS and the band dispersions for (a) GaNb₄Se₈ (U = 3.4 eV, J = 0.45 eV), (b) GaMo₄Se₈ (U = 4.5 eV, J = 0.5 eV), (c) GaTa₄Se₈ (U = 3.0 eV, J = 0.4 eV) and (d) GaW₄Se₈ (U = 4.4 eV, J = 0.45 eV). The red, blue, green and violet colors in DOS represent the $J_{\text{eff}} = 1/2$, $J_{\text{eff}} = 3/2$, e and a_1 character, respectively. In the band dispersion, the $J_{\text{eff}} = 1/2$ (red) and 3/2 (blue) character are represented by the line thickness.

Fig. 1(b). The electronic structure near the Fermi level is governed by molecular t_2 states which are derived from the atomic t_{2g} orbitals of transition metals^{7,10,42,46,47}. It is noted that the molecular t_2 orbitals have the same symmetry with atomic t_{2g} , and the SOC leads them to split into the 'effective' angular momentum $J_{\text{eff}} = 1/2$ doublet and $J_{\text{eff}} = 3/2$ quartet¹⁰. Depending on the number of valence electrons, GaMo₄Se₈ and GaW₄Se₈ have $J_{\text{eff}} = 1/2$ while GaNb₄Se₈ and GaTa₄Se₈ carry $J_{\text{eff}} = 3/2$ moment; see Fig. 1(b). These 'molecular' J_{eff} ground states were first predicted by band structure calculation¹⁰, and the case for $J_{\text{eff}} = 3/2$ has recently been confirmed for M = Ta¹¹.

Fig. 2 presents the projected density of states (PDOS; left panels) and the fat band dispersion (right panels) obtained by LDA+U calculations; (a) GaNb₄Se₈, (b) GaMo₄Se₈, (c) GaTa₄Se₈, and (d) GaW₄Se₈. First of all, we note that the characteristic molecular J_{eff} states are well maintained as in the previous calculation of SGGA+U functional¹⁰. The upper/lower Hubbard bands are predominantly of $J_{\text{eff}} = 1/2$ and $J_{\text{eff}} = 3/2$ character for GaW₄Se₈ and GaTa₄Se₈, respectively; see Fig. 2(c) and (d). For 4d materials, the mixture between the two J_{eff} states is noticed in the upper and lower Hubbard part for GaNb₄Se₈

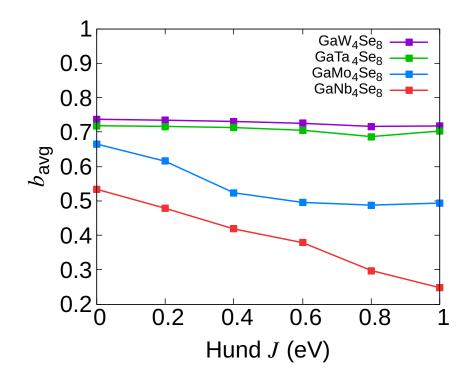


FIG. 3. The calculated b_{avg} of four lacunar spinel compounds as a function of Hund J. The violet, green, blue, and red color represents the results of GaW₄Se₈, GaTa₄Se₈, GaMo₄Se₈, and GaNb₄Se₈, respectively.

and $GaMo_4Se_8$, respectively (see Fig.2(a) and (b)), which is a comparable feature with the case of $Sr_2IrO_4^{48}$.

In particular, for GaTa₄Se₈, the higher-lying $J_{\text{eff}} = 1/2$ peak is located at around +0.8 eV and well identified (i.e., having a negligible mixture with other states). This feature together with the lower-lying 'e' bands at <-0.3 eV (see the green-colored PDOS in Fig.2(c)) is mainly responsible for the novel quantum interference observed in a recent RIXS experiment which is the first direct experimental evidence for $J_{\text{eff}} = 3/2$ moment in a real material¹¹. Thus, our current result provides the further confirmation of the characteristic electronic structure of GaTa₄Se₈ and other lacunar spinels by using the charge-only LDA+U calculations which have recently been suggested as the more desirable functional choice than SGGA+ $U^{25,26}$.

The differences in the two calculated band structure, namely by LDA+U and LSDA+U, are relatively minor. For all four compounds, the calculated band gaps are smaller in LDA+Uthan LSDA+U by about 0.1–0.2 eV at the same interaction parameters of U and J. It implies that the larger U is required to open the Mott gap in LDA+U. The band separation between $J_{\text{eff}} = 1/2$ and $J_{\text{eff}} = 3/2$ is slightly more pronounced in LDA+U results. This feature can also be seen by comparing the calculated b_{avg} which will be discussed in the below.

One obvious limitation of Dudarev formalism is its inability to calculate Hund-J-dependent electronic structure^{10,29}. In order to check the robustness of $J_{\rm eff}$ band character in lacunar spinels, we performed the calculations as a function of Hund J; see Fig. 3. The results show that the degree of separation of $J_{\rm eff} = 1/2$ and $J_{\rm eff} = 3/2$ bands as represented by $b_{\rm avg}$ is well maintained in the wide range of J, especially for 5d compounds. The calculated $b_{\rm avg}$ for GaTa₄Se₈ and GaW₄Se₈ are quite large ($b_{\rm avg} > 0.68$) in the entire range of Hund J considered in this study (see the violet and green line). Due to the smaller SOC, on the other hand, the calculated $b_{\rm avg}$ for 4d compounds depends more severely on Hund J. In the large J limit, the calculated $b_{\rm avg}$ becomes as small as ~0.49 and ~0.25 for GaMo₄Se₈ and GaNb₄Se₈, respectively (see the blue and red line). In the reasonable range of Hund $J \approx 0.5$ eV, $b_{\rm avg}$ is just a simple measure of the degree of separation of $J_{\rm eff} = 1/2$ and $J_{\rm eff} = 3/2$ bands based on the calculated electronic structure, our calculation clearly supports the robustness of the molecular $J_{\rm eff}$ character of lacunar spinels.

In order to further check if the J_{eff} band character remains valid, we calculated b_{avg} as a function of U with the fixed J to the cRPA values: J = 0.45, 0.50, 0.40, and 0.45 eV for GaNb₄Se₈, GaMo₄Se₈, GaTa₄Se₈, and GaW₄Se₈. In a wide range of U value from 2.0 to 4.5 eV, we found that b_{avg} does not change much. For 5d compounds of M = Ta and W, the calculated b_{avg} remains well above $b_{\text{avg}} = 0.6$ and mainly close to 0.7 for $U \leq 4.0$ eV. In the case of GaMo₄Se₈, the calculated b_{avg} remains not smaller than 0.5. For M = Nb, the calculated b_{avg} is gradually reduced from 0.43 at U = 3.0 eV to 0.33 at U = 4.5 eV, which is noticeably smaller than the other three compounds. While the quantified b_{avg} is certainly smaller in 4d materials, we think that GaNb₄Se₈ can also be well identified as a molecular $J_{\text{eff}} = 3/2$ material especially considering that its material properties are quite similar with those of GaTa₄Se₈ including the insulator-to-metal transition and superconductivity under pressure⁶. It would be an interesting experimental challenge to confirm this exotic ground state for M = Nb just as in the recent report on GaTa₄Se₈¹¹.

IV. CONCLUSION

With LDA+U calculations, we confirm the previous theoretical prediction based on SGGA+U for the molecular J_{eff} band structures in 4d/5d lacunar spinels. By introducing a new parameter, b_{avg} , we performed the quantitative examination of J_{eff} band separation as a function of J which was not feasible in the previous study. It is found that 5d compounds have the quite robust J_{eff} band character while both 4d and 5d materials have well-identified J_{eff} feature at around the realistic J values. This J_{eff} nature is also quite well maintained in the reasonable range of U. Our results provide the solid guidance for future study of this materials by strengthening the theoretical prediction of the novel material characteristic. In particular, the detailed magnetic property at low temperature and under pressure need to be further identified and understood, which can also elucidate the nature of superconductivity found in $J_{\text{eff}}=3/2$ materials.

ACKNOWLEDGMENTS

This work was supported by Basic Science Research Program through the National Research Foundation of Korea (NRF) funded by the Ministry of Education (2018R1A2B2005204) and Creative Materials Discovery Program through the NRF funded by Ministry of Science and ICT (2018M3D1A1058754).

* mj.han@kaist.ac.kr

- ² S. Widmann, E. Ruff, A. Günther, H.-A. K. v. Nidda, P. Lunkenheimer, V. Tsurkan, S. Bordács, I. Kézsmárki, and A. Loidl, Philos. Mag. 97, 3428 (2017).
- ³ S. Reschke, F. Mayr, Z. Wang, P. Lunkenheimer, W. Li, D. Szaller, S. Bordács, I. Kézsmárki, V. Tsurkan, and A. Loidl, Phys. Rev. B 96, 144302 (2017).
- ⁴ E. Ruff, A. Butykai, K. Geirhos, S. Widmann, V. Tsurkan, E. Stefanet, I. Kézsmárki, A. Loidl, and P. Lunkenheimer, Phys. Rev. B 96, 165119 (2017).

¹ E. Ruff, S. Widmann, P. Lunkenheimer, V. Tsurkan, S. Bordács, I. Kézsmárki, and A. Loidl, Sci. Adv. 1, e1500916 (2015).

- ⁵ V. Dubost, T. Cren, C. Vaju, L. Cario, B. Corraze, E. Janod, F. Debontridder, and D. Roditchev, Nano Lett. **13**, 3648 (2013).
- ⁶ M. M. Abd-Elmeguid, B. Ni, D. I. Khomskii, R. Pocha, D. Johrendt, X. Wang, and K. Syassen, Phys. Rev. Lett. **93**, 126403 (2004).
- ⁷ R. Pocha, D. Johrendt, B. Ni, and M. M. Abd-Elmeguid, J. Am. Chem. Soc. **127**, 8732 (2005).
- ⁸ H. B. Yaich, J. C. Jegaden, M. Potel, M. Sergent, A. K. Rastogi, and R. Tournier, J. Less-Common Met. **102**, 9 (1984).
- ⁹ S. Kawamoto, T. Higo, T. Tomita, S. Suzuki, Z. M. Tian, K. Mochitzuki, A. Matsuo, K. Kindo, and S. Nakatsuji, J. Phys. Conf. Ser. 683, 012025 (2016).
- ¹⁰ H.-S. Kim, J. Im, M. J. Han, and H. Jin, Nat. Commun. 5, 3988 (2014).
- ¹¹ M. Y. Jeong, S. H. Chang, B. H. Kim, J.-H. Sim, A. Said, D. Casa, T. Gog, E. Janod, L. Cario, S. Yunoki, M. J. Han, and J. Kim, Nat. Commun. 8, 782 (2017).
- ¹² G. Jackeli and G. Khaliullin, Phys. Rev. Lett. **102**, 017205 (2009).
- ¹³ J. Chaloupka, G. Jackeli, and G. Khaliullin, Phys. Rev. Lett. **105**, 027204 (2010).
- ¹⁴ H. Watanabe, T. Shirakawa, and S. Yunoki, Phys. Rev. Lett. **105**, 216410 (2010).
- ¹⁵ F. Wang and T. Senthil, Phys. Rev. Lett. **106**, 136402 (2011).
- ¹⁶ J. Kim, D. Casa, M. H. Upton, T. Gog, Y.-J. Kim, J. F. Mitchell, M. van Veenendaal, M. Daghofer, J. van den Brink, G. Khaliullin, and B. J. Kim, Phys. Rev. Lett. **108**, 177003 (2012).
- ¹⁷ T. Dey, A. V. Mahajan, P. Khuntia, M. Baenitz, B. Koteswararao, and F. C. Chou, Phys. Rev. B 86, 140405 (2012).
- ¹⁸ I. Kimchi and A. Vishwanath, Phys. Rev. B **89**, 014414 (2014).
- ¹⁹ Y. K. Kim, O. Krupin, J. D. Denlinger, A. Bostwick, E. Rotenberg, Q. Zhao, J. F. Mitchell, J. W. Allen, and B. J. Kim, Science **345**, 187 (2014).
- ²⁰ S. H. Chun, J.-W. Kim, J. Kim, H. Zheng, C. C. Stoumpos, C. D. Malliakas, J. F. Mitchell, K. Mehlawat, Y. Singh, Y. Choi, T. Gog, A. Al-Zein, M. M. Sala, M. Krisch, J. Chaloupka, G. Jackeli, G. Khaliullin, and B. J. Kim, Nat. Phys. **11**, 462 (2015).
- ²¹ Y. K. Kim, N. H. Sung, J. D. Denlinger, and B. J. Kim, Nat. Phys. **12**, 37 (2016).
- ²² B. J. Kim, H. Ohsumi, T. Komesu, S. Sakai, T. Morita, H. Takagi, and T. Arima, Science **323**, 1329 (2009).
- ²³ J. Chen, A. J. Millis, and C. A. Marianetti, Phys. Rev. B **91**, 241111 (2015).

- ²⁴ H. Park, A. J. Millis, and C. A. Marianetti, Phys. Rev. B **92**, 035146 (2015).
- ²⁵ H. Chen and A. J. Millis, Phys. Rev. B **93**, 045133 (2016).
- ²⁶ S. Ryee and M. J. Han, Sci. Rep. **8**, 9559 (2018).
- ²⁷ S. Ryee and M. J. Han, J. Phys.: Condens. Matter **30**, 275802 (2018).
- $^{28}\,$ We hereafter clearly distinguish LDA and GGA from LSDA and SGGA.
- ²⁹ S. L. Dudarev, G. A. Botton, S. Y. Savrasov, C. J. Humphreys, and A. P. Sutton, Phys. Rev. B 57, 1505 (1998).
- ³⁰ M. J. Han, T. Ozaki, and J. Yu, Phys. Rev. B **73**, 045110 (2006).
- ³¹ T. Ozaki, Phys. Rev. B **67**, 155108 (2003).
- ³² V. I. Anisimov, I. V. Solovyev, M. A. Korotin, M. T. Czyżyk, and G. A. Sawatzky, Phys. Rev. B 48, 16929 (1993).
- ³³ I. V. Solovyev, P. H. Dederichs, and V. I. Anisimov, Phys. Rev. B **50**, 16861 (1994).
- ³⁴ M. T. Czyżyk and G. A. Sawatzky, Phys. Rev. B **49**, 14211 (1994).
- ³⁵ A. I. Liechtenstein, V. I. Anisimov, and J. Zaanen, Phys. Rev. B **52**, R5467 (1995).
- ³⁶ A. H. MacDonald, J. Phys. C: Solid State Phys. **16**, 3869 (1983).
- ³⁷ G. B. Bachelet, D. R. Hamann, and M. Schlüter, Phys. Rev. B **26**, 4199 (1982).
- ³⁸ G. Theurich and N. A. Hill, Phys. Rev. B **64**, 073106 (2001).
- ³⁹ E. Şaşıoğlu, C. Friedrich, and S. Blügel, Phys. Rev. B **83**, 121101 (2011).
- ⁴⁰ B. J. Kim, H. Jin, S. J. Moon, J.-Y. Kim, B.-G. Park, C. S. Leem, J. Yu, T. W. Noh, C. Kim, S.-J. Oh, J.-H. Park, V. Durairaj, G. Cao, and E. Rotenberg, Phys. Rev. Lett. **101**, 076402 (2008).
- ⁴¹ M. François, W. Lengauer, K. Yvon, H. Ben Yaich-Aerrache, P. Gougeon, M. Potel, and M. Sergent, Z. Kristallogr. Cryst. Mater. **196**, 111 (1991).
- ⁴² D. Johrendt, Z. Anorg. Allg. Chem. **624**, 952 (1998).
- ⁴³ R. Pocha, D. Johrendt, and R. Pöttgen, Chem. Mater. **12**, 2882 (2000).
- ⁴⁴ H. Nakamura, H. Chudo, and M. Shiga, J. Phys.: Condens. Matter **17**, 6015 (2005).
- ⁴⁵ V. Guiot, E. Janod, B. Corraze, and L. Cario, Chem. Mater. **23**, 2611 (2011).
- ⁴⁶ V. Ta Phuoc, C. Vaju, B. Corraze, R. Sopracase, A. Perucchi, C. Marini, P. Postorino, M. Chligui, S. Lupi, E. Janod, and L. Cario, Phys. Rev. Lett. **110**, 037401 (2013).
- ⁴⁷ A. Camjayi, C. Acha, R. Weht, M. G. Rodríguez, B. Corraze, E. Janod, L. Cario, and M. J. Rozenberg, Phys. Rev. Lett. **113**, 086404 (2014).

⁴⁸ R. Arita, J. Kuneš, A. V. Kozhevnikov, A. G. Eguiluz, and M. Imada, Phys. Rev. Lett. **108**, 086403 (2012).