The Connectivity of the Dual

Drago Bokal Faculty of Natural Sciences and Mathematics, University of Maribor, Slovenia drago.bokal@um.si

Gunnar Brinkmann Applied Mathematics, Computer Science and Statistics, Ghent University, Krijgslaan 281 S9, B 9000 Ghent, Belgium gunnar.brinkmann@ugent.be

Carol T. Zamfirescu* Applied Mathematics, Computer Science and Statistics, Ghent University, Krijgslaan 281 S9, B 9000 Ghent, Belgium czamfirescu@gmail.com

Abstract

The dual of a polyhedron is a polyhedron – or in graph theoretical terms: the dual of a 3-connected plane graph is a 3-connected plane graph. Astonishingly, except for sufficiently large facewidth, not much is known about the connectivity of the dual on higher surfaces. Are the duals of 3-connected embedded graphs of higher genus 3-connected, too? If not, which connectivity guarantees 3-connectedness of the dual? In this article, we give answers to some of these and related questions. We prove that there is no connectivity that guarantees the 3-connectedness or 2-connectedness of the dual for every genus, and give upper bounds for the minimum genus for which (with c > 2) a c-connected embedded graph with a dual that has a 1-or 2-cut can occur. We prove that already on the torus, we need 6-connectedness to guarantee 3-connectedness of the dual and 4-connectedness to guarantee 2-connectedness of the dual.

In the last section, we answer a related question by Plummer and Zha on orientable embeddings of highly connected non-complete graphs.

1 Introduction

Relations between dual polyhedra have been observed at least since Kepler in 1619 [7], but it was not until several centuries later that duality was formally defined. One of the first definitions was given by Brückner [4, 15]. With graph embeddings, duality can be abstractly defined for any

^{*}also: Department of Mathematics, Babeş-Bolyai University, Cluj-Napoca, Roumania

embedded graph: the dual G^* of an embedded graph G is an embedded graph, whose vertices are faces of G; two faces of G being adjacent as vertices of G^* whenever they share an edge in G [8, 9]. It is folklore that the dual of a plane polyhedral embedding (i.e. of a 3-connected plane graph) is again a plane polyhedral embedding and in the planar case a graph and its dual are often considered to be *almost the same* – e.g. some algorithms for listing certain classes of cubic plane graphs work in fact by generating the corresponding dual graphs – that is: triangulations – and dualizing them for output. Mohar ([8], Proposition 3.8, Proposition 3.9, Proposition 3.2) generalized the relation between the connectivity of an embedded graph and its dual to higher surfaces in the following restricted setting – with fw(G) the facewidth of the embedded graph G:

Theorem 1.1 ([8]) Let G be an embedded graph of genus g > 0, G^* the dual embedded graph, and $c \in \{1, 2, 3\}$. Then, the following are equivalent:

- $fw(G) \ge c$ and G is c-connected,
- $fw(G^*) \ge c$ and G^* is c-connected.

The theorem cannot be extended to $c \ge 4$ due to triangular faces, which – except for trivial cases – imply a 3-cut in the dual.

In this contribution, we are mainly interested in *simple graphs*, that is graphs that have neither double edges nor loops, but *multigraphs*, that is graphs with multiedges and loops allowed, are used as tools too. In places where it is not obvious from the context which kind of graph is dealt with, we explicitly use the term *simple graph* or *multigraph* instead of just *graph*. We study simple embedded graphs with simple duals and the general case of the relationship between the connectivity of the graph and its dual without restrictions on the facewidth. All cuts discussed in this article are vertex cuts.

Our main results are that already on the torus, even the dual of a 5-connected graph need not be 3-connected and that, for each c > 0, there is a genus g and an embedded c-connected graph Gof this genus so that the dual has a 1-cut. We give upper bounds for the minimum genus g with this property. Note that in simple graphs there is an essential difference between 3-cuts on one side and 1- and 2-cuts on the other: unlike 3-cuts, 1- or 2-cuts in the dual cannot occur as trivial cuts resulting from facial cycles.

Unless explicitly mentioned otherwise, all embedded graphs in this article are connected. They come with a combinatorial embedding in an oriented manifold. We will deal with embeddings only in their combinatorial representation. The equivalence of this representation with the topological description is well described in standard books on topological graph theory like [6, 9]. A combinatorial embedding in an oriented manifold is given in the following way: all undirected edges $\{v, w\}$ are interpreted as a pair of directed edges $\{v, w\}$ and (w, v), where $(v, w)^{-1} = (w, v)$. For each vertex v, all incident directed edges (v, .) are assigned a cyclic order around the vertex, called the *(local) rotation*, so that for an edge (v, x), we can talk about the previous and next edge around v. The set of all cyclic orders is called a *rotation system*. Faces are cyclic sequences $(v_0, v_1), (v_1, v_2), \ldots, (v_{k-1}, v_0)$ of pairwise different directed edges, so that, for $0 \le i \le k - 1$, $(v_{(i+1) \mod k}, v_{(i+2) \mod k})$ follows the edge $(v_{(i+1) \mod k}, v_i)$ in the cyclic order around $v_{(i+1) \mod k}$. In this case, we call $(v_{(i+1) \mod k}, v_i), (v_{(i+1) \mod k}, v_{(i+2) \mod k})$ an *angle* of the face and say that the face has size k. The genus g(G) of an embedded graph G is given by the Euler formula v(G) - e(G) + f(G) = 2 - 2g(G) with v(G), e(G), and f(G) the number of vertices, edges and faces, respectively. This must not be mixed up with the genus of an abstract, not embedded, graph,

which is defined as the minimum of all genera of the different embeddings of the graph. In this article we will only discuss genera of embedded graphs. The Euler formula and the fact that in a simple graph each face contains at least three edges imply that $\left\lceil \frac{(c-2)(c-3)}{12} \right\rceil$ is a lower bound on the genus on which any simple graph with minimum degree c can be embedded. The fact that this bound is best possible is the celebrated map colour theorem [13] determining the genus of complete graphs.

We will not only investigate whether some connectivity guarantees 3-connectedness of the dual, but also whether other connectivities can be guaranteed and in how far this depends on the genus of the embedded graph. To this end we define the function $\delta_k(c)$:

For $c \ge k \ge 1$ we define $\delta_k(c)$ as the minimum genus s so that there is a simple c-connected embedded graph G with genus s, so that the dual graph G^* is a simple graph with a k-cut.

At this point it is not yet clear that such a minimum genus exists, but it will turn out that $\delta_k(c)$ is well defined for all $c \ge k \ge 1$.

Some values for $\delta_k(c)$ are known or can be easily determined. To determine some of the others, we need some definitions and basic results.

2 Notation and basic results

In this article, a face and the corresponding vertex in the dual graph are denoted by the same symbol, so that it makes sense to write $v \in f$ for a vertex v of a graph and a vertex f of the dual graph if it is contained in a directed edge of the face f.

- Let G = (V, E) be a simple embedded graph and $V_c \subset V$ a cutset in G. A boundary face is a face $(v_0, v_1), (v_1, v_2), \ldots, (v_{k-1}, v_0)$, so that there exist $0 \leq i < j \leq k-1$ with $v_i \in V_c$ and $v_j \in V_c$. Note that $v_i = v_j$ is possible. The set F_b is the set of all boundary faces. For a component C of $G - V_c$, let $F_b(C)$ be the subset of faces of F_b that contain at least one vertex of C.
- The embedded boundary multigraph G_b is the bipartite graph with vertex set $V_c \cup F_b$, where a vertex $v \in V_c$ is adjacent to $f \in F_b$ if $v \in f$. For each time v occurs in the closed boundary walk of $f \in F_b$, there is an edge $\{v, f\}$ and the embedding is given by the rotation around v, respectively by the boundary walk. We consider the embedding to be given by the rotation system, so the genus of G_b is bounded from above by the genus of G. In general, G_b needs not be connected, but in all cases where we apply the Euler formula to G_b , it will be connected. Face sizes in this graph will later be used to determine bounds on the size of cut sets in the dual.
- The multigraph \bar{G}_b is the graph $G \cup G_b$ where the rotation around vertices in V_c is such that the edges to vertices in F_b are inside the corresponding faces. The genus of \bar{G}_b is equal to the genus of G.
- For a component C of $G V_c$, the set F_C^{int} is the set of (*interior*) faces of C, that is faces of G that are not in F_b and contain only vertices of $C \cup V_c$ in the boundary.
- If G is an embedded multigraph and G' = (V', E') a subgraph with an embedding induced by G, a (G'-)bridge B of G is either a subgraph of G that is a single edge of G - E' with both ends in V', or a component C_B of G - V' together with the edges of G with one endpoint in

V' and one in C_B and the endpoints of these edges in G'. We say that a bridge B is *inside* a face f of G', if there is an angle e_1, e_2 of f so that there is an edge of B in the rotation between e_1 and e_2 .

- Bridges can be inside different faces. If for a face of G' we have that all bridges inside this face are inside no other face of G', we call this face simple, otherwise bridged. Note that if a face f is bridged, there is at least one other bridged face f' with which f shares bridges, but there could be more.
- Let G be an embedded multigraph, G' a subgraph with an embedding induced by G and f a simple face of G'. We define the *internal component* of f as follows: we first replace each vertex v that occurs k > 1 times in the facial walk around f by pairwise different vertices v_1, \ldots, v_k . If the angle at the *i*-th occurence of v is (v, x), (v, y), the neighbours of v_i and the rotation are given by all edges (v, z) in the cyclic order around v from (v, x) to (v, y) including (v, x) and (v, y). The internal component of f is then given by all vertices and edges on the modified boundary walk (which is now a simple cycle) of f together with all bridges inside f. This implies that the boundary corresponding to f in the internal component of f is always a simple cycle.

If the internal component of a simple face f has genus 0, we call this face a simple internally plane face, otherwise a simple internally non-plane face.

The following lemma has the combinatorial version of the Jordan curve theorem as the special case g = g' = 0 and G' a cycle. If a subgraph G' of a graph G has bridged faces, then the edges in a bridge connecting two faces force a higher genus of G than that of G'. The same is true for simple faces containing a bridge in the interior that has itself already a nonzero genus. This is formalized in the following lemma.

Lemma 2.1 Let G be an embedded multigraph of genus g and G' an embedded (also connected) subgraph of genus g' with the embedding induced by G. Let b denote the number of bridged faces of G' and s_{np} denote the number of simple internally non-plane faces. Then $s_{np} + \frac{b}{2} \leq g - g'$.

Proof: Note first that if f is a simple face of G' such that the internal component C has genus g_C , the subgraph G'_f of G that consists of all vertices and edges of G' and C has genus $g'_f = g' + g_C$: if v', e', f', respectively v_C, e_C, f_C and v'_f, e'_f, f'_f are the numbers of vertices, edges and faces of G', resp. C and G'_f , then – with l the length of the boundary cycle of f in C – we have

$$v'_f - e'_f + f'_f = (v' + v_C - l) - (e' + e_C - l) + (f' + f_C - 2) = (v' - e' + f') + (v_C - e_C + f_C) - 2.$$

This gives by Euler's formula

$$g'_{f} = \frac{2 - (v'_{f} - e'_{f} + f'_{f})}{2} = \frac{2 - ((v' - e' + f') + (v_{C} - e_{C} + f_{C}) - 2)}{2} = \frac{2 - ((2 - 2g') + (2 - 2g_{C}) - 2)}{2} = \frac{2g' + 2g_{C}}{2} = g' + g_{C}.$$

We will prove the result by induction on the number d of edges that are in G, but not in G'. If d = 0, we have G = G' and $s_{np} = b = g - g' = 0$, so the result holds.

If d > 0 and there is a simple internally plane face f of G' with an internal component C, that contains a bridge, we can apply induction to G'_f , and as (with the notation from above) $g_C = 0$, neither s_{np} nor b or g' change, the result follows immediately.

If d > 0 and $s_{np} > 0$, let f be a simple internally non-plane face of G' and G'_f as above. For G'_f , we have (with the notation from above) that $g'_f = g' + g_C \ge g' + 1$, and with s'_{np} respectively b' the number of simple internally non-plane faces of G'_f , respectively the number of bridged faces of G'_f , we have b' = b and $s'_{np} = s_{np} - 1$. By induction $s'_{np} + \frac{b'}{2} \le g - g'_f$, so $s_{np} + \frac{b}{2} = (s'_{np} + 1) + \frac{b'}{2} \le g - g'_f + 1 \le g - g'$.

Let now $f \neq f'$ be bridged faces of G' so that there is a bridge B inside both faces f and f'. Let e, e' be edges of B with endpoints in f, f', respectively. Note that e = e' is possible if B is a single edge. In B, there is a path starting in an angle of f with edge e and ending in an angle of f' with edge e'. Adding this path to G' to obtain G'_P , we get a graph with the same faces as G' – except for f, f', which become one new face.

Because in addition the number of edges added is one larger than the number of vertices added, we have, for the genus g'_P of G'_P , that $g'_P = g' + 1$. Old simple internally non-plane faces are not changed, but the new face can be a new simple internally non-plane face. So if s'_{np} denotes the new number of simple internally non-plane faces, we have $s'_{np} \ge s_{np}$. The new face can be simple or bridged, but in any case, with b' the number of bridged faces of G'_P , we have $b' \ge b - 2$ because other bridged faces stay bridged. We get

$$s_{np} + \frac{b}{2} \le s'_{np} + \frac{b'+2}{2} \le s'_{np} + \frac{b'}{2} + 1 \le g - g'_P + 1 = g - g'.$$

Let V_c be a cutset of a simple embedded graph G and f be a face. If f contains vertices v_1, v_2 of different components of $G - V_c$, then going from v_1 in the two possible directions along f we reach at least two different positions in the facial walk with vertices from V_c before reaching v_2 . This implies that $f \in F_b$.

Lemma 2.2 Let G = (V, E) be a simple embedded graph and $V_c \subset V$ a cutset, so that, for at least two components C_1, C_2 of $G - V_c$, we have that $F_{C_1}^{int}$ and $F_{C_2}^{int}$ are not empty. Then $F_b(C_1)$ is a cutset in the dual graph G^* .

Proof: Let $f_1 \in F_{C_1}^{int}, f_2 \in F_{C_2}^{int}$ and $v_1 \in f_1, v_1 \notin V_c$ and $v_2 \in f_2, v_2 \notin V_c$. If $G^* - F_b(C_1)$ is connected, then there is a path $f_1 = f'_1, f'_2, f'_3, \ldots, f'_n = f_2$ in $G^* - F_b(C_1)$. Let f'_i be the first face that is not in $F_{C_1}^{int}$. Since it is adjacent to f'_{i-1} in $G^* - F_b(C_1)$, it shares an edge with f'_{i-1} in G, so it shares at least one vertex from C_1 with f'_{i-1} . This means that $f'_i \in F_{C_1}^{int}$ or $f'_i \in F_b(C_1)$ - both of which are impossible.

Note that such a cutset $F_b(C_1)$ in G_b can contain vertices from different faces of G_b if the component is bridging two or more faces.

Corollary 2.3 Let G = (V, E) be a simple embedded graph and $V_c \subset V$ a cutset, so that G_b as subgraph of \overline{G}_b has a simple face \overline{f}_1 whose interior and exterior contain faces of G. Then $\{f \in F_b | f \in \overline{f}_1\}$ (note that a face $f \in F_b$ is also a vertex in G_b) is a cutset in the dual graph G^* of size at most $\frac{l}{2}$ if l is the number of directed edges in \overline{f}_1 .

Lemma 2.4 Let G be a simple embedded graph with a 1-cut $\{v_c\}$ and a simple dual. If G_b has a vertex $f_0 \in F_b$ with (as face of G) an internal component C and $F_C^{int} = \emptyset$, then $|F_b| \ge 5$. Note that, for a 1-cut $\{v_c\}$, G_b is connected.

Proof: Let C be such a component and x_1 a neighbour of $v_c = x_0$ in C. Let $(x_0, x_1), (x_1, x_2), \ldots, (x_{i-1}, x_i)$ be a maximal path in the face $f_0 \in F_b$ containing (x_0, x_1) , so that $v_c \notin \{x_1, \ldots, x_{i-1}\}$. We have $x_i = v_c$, but the path cannot be the whole face, because in that case, the face would contain v_c only once and would therefore be in F_C^{int} . As G has no double edges, we have $i \ge 3$. For $0 < j \le i$, we denote the face containing (x_j, x_{j-1}) by f_j , so the faces f_0, f_1, \ldots, f_i are pairwise different, since the dual has no double edges or loops. See the left hand side of Figure 1 for an illustration.

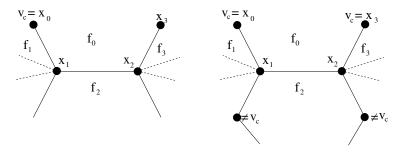


Figure 1: Paths in faces of F_b .

Because all faces f_0, f_1, \ldots, f_i contain vertices of C, they are either in F_C^{int} or in F_b , and because $F_C^{int} = \emptyset$, they are in F_b . If $i \ge 4$, we have that $|F_b| \ge 5$, so assume that i = 3. Then (see the right part of Figure 1) (x_2, x_1) is contained in a facial path starting and ending with v_c showing that, in that case, even $|F_b| \ge 6$.

Lemma 2.5 Let G be a simple embedded graph with a simple dual and a given cutset V_c . If G_b has a face f of size 2, then (as subgraph of \overline{G}_b) there is exactly one component C inside f and (no matter whether f is bridged or not) $F_C^{int} \neq \emptyset$.

Proof: Let f_b, v_c be the vertices forming the 2-face f in G_b and let the order around v_c (in \overline{G}_b) inside f be $(v_c, f_b), (v_c, x_1), \ldots, (v_c, x_k), (v_c, f_b)$. Then $k \ge 2$ because otherwise the face f_b in G would imply a loop in the dual. Furthermore, for $1 \le i < k$, the edges (x_i, v_c) and (v_c, x_{i+1}) belong to the same face f_i . This face f_i contains v_c as the only element of V_c and only at one position, because otherwise we would not have a 2-face in G_b . This means that $f_i \in F_c^{int}$ and that the face boundary without v_c connects x_i and x_{i+1} so that they belong to the same component. Since each component inside f must contain at least one of these vertices, there is only one component.

Lemma 2.6 Let G be a simple embedded graph with a simple dual and a given cutset V_c of G. Each cycle Z in a component C of $G - V_c$ is either

- (a) in a simple face f of G_b so that a face of the internal component is also a face of G, or
- (b) in a bridged face of G_b , or
- (c) in a simple internally non-plane face of G_b .
- **Proof:** If C is connected to more than one face, we have (b), so assume that C is inside a simple face f. Embedding f (with vertices occuring more than once replaced by copies), Z and a path from f to Z, we have a plane graph with (a directed version of) Z forming a face f_0 inside f. If f_0 is a face of G, we are in case (a). Otherwise we can recursively argue, that if we add the remaining edges to form the internal component containing C in the cyclic order given by G, we either connect two faces in one of the steps (which means that we have case (c)) or we will just subdivide f_0 producing faces inside of it, which means that we end up in case (a).

Corollary 2.7 Let G be a simple embedded graph with a simple dual and a 1-cut $\{v_c\}$. Then each G_b -bridge B of \overline{G}_b is

- (a) in a simple face of G_b containing an interior face of G, or
- (b) in a bridged face, or
- (c) in a simple face with nonplane interior.
- **Proof:** Because $\{v_c\}$ is a 1-cut, there are no bridges of G_b that are just edges, since they would be loops. Furthermore the minimum degree in G is 3, because otherwise the dual would have a double edge, which implies that each vertex has at least two neighbours that are in the same component of $G \{v_c\}$. Together this implies that each bridge of G_b contains a cycle, so that the result follows with Lemma 2.6.

Lemma 2.8 Let G be a simple embedded graph with a given cutset V_c . If C_1, C_2 are different G_b -bridges of \overline{G}_b , then they are in different faces of G_b .

Proof: Let f be a face of G_b . If $v_c, v'_c \in V_c$ are two vertices following each other in the cyclic order around f with one vertex f_b representing a face of G in between, then there is a path in f_b and inside f connecting v_c and v'_c without vertices of V_c in between. This path is part of a bridge, so each two vertices of V_c following each other in the cyclic order around f are contained in a common bridge. If we can show that there are no two different bridges inside f sharing a vertex at the same angle in f, this implies that there are no two such different bridges at vertices following each other in the cyclic order and finally that there is only one bridge.

Now let $v_c \in V_c$ be a vertex of a face f of G_b and C_1, C_2 be two different bridges sharing v_c at the same position of the face f. Without loss of generality assume that if $(f_{b,1}, v_c), (v_c, f_{b,2})$ are the edges of f at that position, that the first edge in the rotation from $(v_c, f_{b,1})$ to $(v_c, f_{b,2})$ around v_c belongs to C_1 and that the first edge (v_c, c_2) that does not belong to C_1 belongs to C_2 . Let (v_c, c_1) be the previous edge of (v_c, c_2) , so $c_1 \in C_1$. As there is no edge to a face in F_b between (v_c, c_1) and (v_c, c_2) in \overline{G}_b , a vertex of V_c occurs only once in the face containing $(c_1, v_c), (v_c, c_2)$, so the path connecting c_1 and c_2 along the side not containing v_c shows that they belong to the same bridge – a contradiction.

G

The following lemma will be used to show the existence of small faces in the boundary multigraph G_b of a graph G with a given 1-cut. Together with Lemma 2.2 these small faces will then imply a small cut in the dual.

Lemma 2.9 Let $G = (V_1 \cup V_2, E)$ be an embedded bipartite multigraph of genus g with bipartition classes V_1, V_2 , so that $|V_1| = 1$ and that each vertex in V_2 has degree at least 2. If, for some k, we have that i faces have size less than 2k, then

$$i \ge \frac{k}{k-1} - \frac{2k}{k-1}g + \frac{k-2}{k-1}|V_2|.$$

If additionally there is at most one face of size 2, then

$$i \ge \frac{k-1}{k-2} - \frac{2k}{k-2}g + |V_2|.$$

Proof: Summing up the face sizes and using lower bounds for the faces of size at least 2k as well

as for the smaller faces, we get with
$$f$$
 the number of faces and e the number of edges of $2e \ge 2k(f-i) + 2i$, so $f \le \frac{e+(k-1)i}{k}$.

Inserting this, with $1 + |V_2|$ as the number of vertices of G into the Euler formula we get

$$\begin{aligned} 2 - 2g &= 1 + |V_2| - e + f \le 1 + |V_2| - e + \frac{e + (k-1)i}{k} = 1 + |V_2| - \frac{k-1}{k}e + \frac{k-1}{k}i. \\ \text{Since } e \ge 2|V_2| \text{ we get} \\ 2 - 2g \le 1 + |V_2| - \frac{2k-2}{k}|V_2| + \frac{k-1}{k}i = 1 - \frac{k-2}{k}|V_2| + \frac{k-1}{k}i, \quad \text{so} \\ \frac{k-1}{k}i \ge 1 - 2g + \frac{k-2}{k}|V_2|, \quad \text{thus} \quad i \ge \frac{k}{k-1} - \frac{2k}{k-1}g + \frac{k-2}{k-1}|V_2| \\ \text{which is the first result.} \end{aligned}$$

If there is at most one face of size 2, then

 $2e \ge 2k(f-i) + 4i - 2$, so $f \le \frac{e + (k-2)i + 1}{k}$.

Starting with this formula, a completely analogous computation gives the second result.

3 Results on small genus

Lemma 3.1

- (a) Let G be a simple embedded graph with a 1-cut that has a simple dual G^* .
 - If g(G) = 1, then G^* has a cut of size at most 3.
 - If g(G) = 2, then G^* has a cut of size at most 5.
- (b) Let G be a simple embedded graph with a 2-cut that has a simple dual G^* . If g(G) = 1, then G^* is at most 5-connected.
- **Proof:** (a) Let v be a cutvertex of G. Due to Corollary 2.3, it is sufficient to show that G_b has a simple face \bar{f}_1 with a face of G in the interior and exterior and, for g = 1, boundary length at most 6 (and thus $|F_b(C)| \leq 3$ for some component C) and, for g = 2, boundary length at most 10 (and thus $|F_b(C)| \leq 5$).

Due to Lemma 2.8, G_b has at least two faces. If $|F_b| < 5$, they both contain a face of G (Lemma 2.4), so that F_b is a cutset in the dual (Lemma 2.2). If g = 1 and $|F_b| < 4$ or g = 2 and $|F_b| < 5$ we are done.

We will use that the graph G_b satisfies the conditions of Lemma 2.9 with $V_1 = \{v\}$ and $V_2 = F_b$.

Now assume g = 1 and $|F_b(C)| \ge 4$. Then – with g' the genus of G_b , i as in Lemma 2.9, and k = 4 – Lemma 2.9 gives:

$$i \ge \frac{4}{3} - \frac{8}{3}g' + \frac{8}{3} = 4 - \frac{8}{3}g'.$$

If g' = 1, then $i \ge \frac{4}{3}$, so $i \ge 2$. Due to Corollary 2.7 and Lemma 2.1, at least two faces of G_b with at most 3 elements of F_b in the boundary are simple and contain an interior face of G, so that we can apply Lemma 2.2.

If g' = 0, then $i \ge 4$, so again at least two faces of G_b with at most 3 elements of F_b in the boundary are simple and internally planar and contain an interior face of G. Again Lemma 2.2 gives the desired result.

Assume now g = 2 and $|F_b(C)| \ge 5$. Then – with g' the genus of G_b and k = 6 – Lemma 2.9 gives:

$$i \ge \frac{6}{5} - \frac{12}{5}g' + 4$$

If g' = 2, then $i \ge \frac{2}{5}$, so there is a face f of G_b with at most 5 elements of F_b in the boundary and, due to Corollary 2.7 and Lemma 2.1, this and also at least one other face are simple, internally planar, and have an interior face of G. We can apply Lemma 2.2 to f.

If g' = 1, then $i \ge \frac{14}{5}$, so $i \ge 3$. This implies that there is at least one simple, internally planar face of G_b with an interior face of G and at most 5 elements of F_b in the boundary. If there is another simple internally planar face of G_b or another face of G_b with an internal face of G, we are done, but in principle it is possible that there are just 3 faces of G_b , and that the other two are bridged and do not contain an internal face of G. In this case, we have (Lemma 2.5) that there is at most one face of G_b of size 2 and the second part of Lemma 2.9 gives:

$$i \ge \frac{5}{4} - \frac{12}{4} + 5 = \frac{13}{4}.$$

To this end $i \ge 4$ and there is at least one more simple internally planar face of G_b – which in fact even has a short boundary.

If g' = 0, then $i \ge \frac{26}{5}$, so $i \ge 6$ and it follows immediately that we have at least two simple internally planar faces of G_b with sufficiently short boundary.

(b) Suppose that G^* has no cut of size at most 5, but is the simple dual of a graph G with a 2-cut. The simple 6-connected toroidal graphs have been described in [10]. They are the duals of hexagonal tilings of the torus and can be parametrized by three values p, r > 0, $0 \le q < p$. The construction is given in Figure 2: for a segment of $p \times r$ hexagons of the hexagonal lattice, the upper and lower as well as the left and right boundaries are identified and the left (*p*-) part is shifted by *q* positions before identification. For small values of p, r, the graph or the dual can have multiple edges, but if the graph and the dual are simple, the graph G – that is, the hexagonal tiling – is also 3-connected:

Let v_1, v_2 be two vertices, $V' = V \setminus \{v_1, v_2\}$ and h an arbitrary hexagon. If h does not contain a vertex of $\{v_1, v_2\}$, all vertices of $V' \cap h$ belong to the same component of V'. Assume $v_1 \in h$. Because the dual is simple, all vertices in the three hexagons around v_1 are pairwise distinct. This implies that all vertices in the boundary cycle of the three hexagons that are also in V' belong to the same component (even if the cycle contains v_2). So for each hexagon, all vertices in the boundary that are not in V' belong to the same component. Since the dual is 6-connected, for each pair of hexagons, a path of hexagons can be found showing that the boundary vertices are in the same component – so G has no 2-cut.

Without the assumption of G^* being simple, the statement (a) of Lemma 3.1 is not true. An easy counterexample would be the dual of K_7 embedded on the torus with an extra vertex of degree 1 added inside one of the faces. The dual of this graph with a 1-cut would be 6-connected: K_7 with an extra loop at one of the vertices.

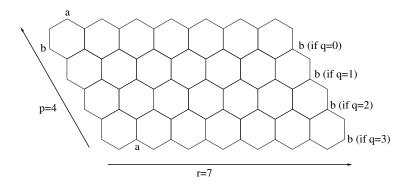


Figure 2: The parametrization of hexagonal tilings on the torus.

4 The H-operation

In order to prove an upper bound for $\delta_2(c)$ we will now describe an operation that introduces a 2-cut in an embedded graph without changing the (abstract) dual graph.

Definition 1 Let G be a simple embedded graph and x, x' be different vertices of G with e_1, e_2, \ldots, e_n the rotation of incident edges around x and e'_1, e'_2, \ldots, e'_m the rotation around x'. Then we say that the graph where the vertices x, x' are replaced by one vertex y with rotation $e_1, e_2, \ldots, e_n, e'_1, e'_2, \ldots, e'_m$ of incident edges is obtained from G by identifying the angles e_n, e_1 and e'_m, e'_1 .

By counting vertices, edges, and faces it is easy to see that if two angles in different faces are identified, the genus is increased by one, and if two angles in the same face are identified, the genus remains the same.

Definition 2 Let G be a simple embedded graph with a simple dual and minimum degree at least 2. Let x, y be adjacent vertices of G with degree 3 and pairwise different neighbours. Let the rotations around x respectively y be (in vertex notation) y, w', v respectively x, w, v' (compare Figure 3), a_1 be the vertex before x in the rotation around v, b_m be the vertex after x in the rotation around w', a_n be the vertex after y in the rotation around w, and b_1 be the vertex before y in the rotation around v'.

Then the result of identifying the two angles $(v, a_1), (v, x)$ and $(v', b_1), (v', y)$ and also the angles $(w, y), (w, a_n)$ and $(w', x), (w', b_m)$ is called the result of the H-operation applied to the edge $\{x, y\}$. We write $H_{\{x,y\}}(G)$. See Figure 3 for an illustration. It is possible that the H-operation produces double edges and loops.

After one of the angle identifications, the genus is increased by one, but the second identification is then applied to angles in the same face, so the H-operation increases the genus only by one. After the operation, the former vertices v, w, v', w' are identified to 2 vertices that separate x and y from the rest. The H-operation has an impact on two faces that are replaced by two other faces. Following the face boundaries of the new faces, one sees that there is a 1-1 correspondence between the old and new faces that induces an isomorphism of the dual graph. In fact it would not have been necessary to require a simple dual, so that the faces A, C in Figure 3 are different, but as we only need the operation in this restricted setting, we only discussed the case of a simple dual. We will condense these observations in a note:

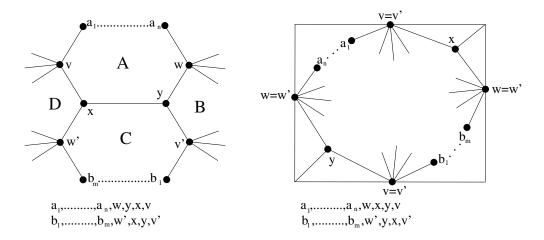


Figure 3: The H-operation applied to an embedded graph and the vertices in the facial walk around the boundaries of the old and new faces.

Note 4.1 If G is a simple embedded graph of genus g with a simple dual and an edge e to which the H-operation can be applied without producing double edges or loops, then $H_e(G)$ is a simple graph of genus g + 1 with a 2-cut and a dual graph that is isomorphic to the dual of G.

Lemma 4.2 Let G be a simple embedded graph with all faces of size at least 5 that has a simple dual. If v_1 is a vertex where all vertices at distance at most 2 of v_1 have degree 3, then, for each edge e incident with v_1 , the graph $H_e(G)$ is simple.

Proof: We use the notation of Figure 4 and without loss of generality let $e = \{v_1, v_2\}$. We have to show that v_4 and v_6 are different, non-adjacent and do not have a common neighbour, i.e. that the distance $d(v_4, v_6)$ is at least 3. Furthermore we have to show that the same is true for v_3 and v_5 – even after v_4 and v_6 have been identified.

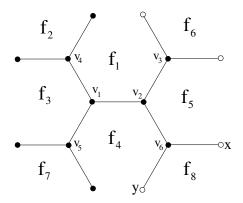


Figure 4: A part of an embedded graph with a vertex v_1 , so that all vertices at distance at most 2 have degree 3. Vertices with degree 3 are marked by a filled circle, while vertices with degree 3 or larger are marked by an empty circle.

As the dual is simple, the faces f_1, f_2, \ldots, f_6 are pairwise distinct. If we had, e.g., $v_4 = v_6$, then $f_5 \in \{f_1, f_2, f_3\}$, which would imply a loop or double edge at f_1 in the dual. Analogously, we can conclude that v_1, \ldots, v_6 are pairwise distinct.

Furthermore, v_3, v_4, v_5, v_6 are pairwise non-adjacent:

 v_4 cannot be adjacent to v_5 since this would imply $f_2 = f_3$ or that f_3 is a triangle. The same argument shows that there is no edge $\{v_3, v_6\}$, because both have degree 3. In addition, v_4 cannot be adjacent to any other vertex $v_i \neq v_1$ in the boundary of f_4 (and analogously for v_5 and f_1). At this neighbour (which would have degree 3) at least one of the faces f_1, f_3 would have a double edge with f_4 in the dual.

If $\{v_3, v_4\}$ was an edge of G, we had $f_6 \in \{f_1, f_2, f_3\}$, which is again impossible. The case for $\{v_5, v_6\}$ is symmetric.

Suppose now that $d(v_4, v_6) = 2$. Then v_4 is adjacent to x since y is in the boundary of f_4 . Then x had degree 3, so that $\{f_5, f_8\} \cap \{f_1, f_2, f_3\} \neq \emptyset$. The only possibility that does not immediately imply double edges or loops in the dual is $f_8 = f_2$. Looking at the rotation around v_4 , we would get that f_5 would share a second edge with f_1 .

After v_4 and v_6 have been identified, a shortest path between v_3 and v_5 was already present before the identification (and thus have length at least 3) or contain $v_4 = v_6$ after the identification as an intermediate vertex. If this path had length 2, v_3 and v_5 would be adjacent to v_4 or v_6 already before the identification, which is not the case, so $d(v_3, v_5) \ge 3$ (and in fact equal to 3) after the identification of v_4 and v_6 .

Lemma 4.3 For $c \ge 3$, let K_{c+1} be embedded with minimal genus and $d \ge 0$ be minimal so that $(c-2)(c-3) + d \equiv 0 \pmod{12}$. Let F_L denote the set of faces that are not triangles and s(f) the size of a face f. Then, K_{c+1} has $f = \frac{c^2}{3} + \frac{c}{3} - \frac{d}{6}$ faces and we have $\sum_{f' \in F_L} (s(f') - 3) = \frac{d}{2}$.

Proof: The minimum genus g is $\left\lceil \frac{(c-2)(c-3)}{12} \right\rceil$ [13]. The number e of edges in K_{c+1} is $\frac{(c+1)c}{2}$ and the number v of vertices is c+1. So, with f the number of faces, we get by Euler's formula $2-2\frac{(c-2)(c-3)+d}{12}=c+1-\frac{(c+1)c}{2}+f$ and thus $f=\frac{c^2}{3}+\frac{c}{3}-\frac{d}{6}$. For all $f' \in F_L$, we have that s(f') > 3, so $2e = 3f + \sum_{f' \in F_L}(s(f')-3)$ so $f=\frac{2e-\sum_{f' \in F_L}(s(f')-3)}{3}=\frac{c^2+c-\sum_{f' \in F_L}(s(f')-3)}{3}$. Inserting this into the previous equation, we get $\frac{c^2+c-\sum_{f' \in F_L}(s(f')-3)}{3}=\frac{c^2}{3}+\frac{c}{3}-\frac{d}{6}$ and finally $\sum_{f' \in F_L}(s(f')-3)=\frac{d}{2}$.

Lemma 4.4 For $c \geq 3$, the complete graph K_{c+1} can be embedded in a surface of minimal genus in a way that the dual is simple.

Proof: In a simple embedded graph with minimum degree at least 2, all faces f with $s(f) \leq 5$ are simple – that is: each vertex v of the face occurs exactly in two directed edges of the face. Otherwise, the distance between two occurrences as start- and end-vertex of a directed edge would be at most 2, so the graph would have a loop (distance 1) or the face would contain a path $(v, v_1), (v_1, v)$ which would imply that there is a double edge or that v_1 has degree 1.

No two different faces in an embedded graph G with minimum degree 3 and only simple faces can share two consecutive edges $(v_1, v_2), (v_2, v_3)$ that are part of a face, as in that case v_2 would have degree 2. This implies that in such a graph a triangle cannot share more than one edge with another face.

Let now $(v_1, v_2), (v_2, v_3), (v_3, v_4)$ be a subpath in a facial walk of a face f in a (simple) embedded graph G with minimum degree 3 and simple faces. We will show that there is no face different from f that is a triangle or quadrangle and contains two of the directed edges $(v_2, v_1), (v_3, v_2), (v_4, v_3)$. As shown, no face different from f can contain two of these edges sharing a vertex v_i . The only remaining case is that a quadrangle f_q contains (v_2, v_1) and (v_4, v_3) and, in addition for each of $\{v_1, v_3\}$ and $\{v_2, v_4\}$, exactly one of the two corresponding directed edges. Because there must be a directed edge with initial vertex v_1 , f_q must contain (v_1, v_3) – which implies that there is no edge in f_q with initial vertex v_3 . Since each two edges in a quadrangle are contained in a facial path of length 3, this implies that two quadrangles cannot share more than one edge with each other.

As a consequence, we have that duals of embeddings of the complete graph with maximum face size 5 and at most one pentagon are simple, because in a face f that is a quadrangle or a pentagon, each pair of different edges is contained in a path in f of length 3.

From the main result of [14] (Theorem 3.3 in the arXiv paper and Theorem 2.2 in the paper in *Journal of Graph Theory*) it follows that for each $n \ge 3$ there is a minimum genus embedding of K_n with at most one pentagon and all other faces of size at most 4. This proves the result.

Lemma 4.5 For each $c \ge 6$, the complete graph K_{c+1} can be embedded in a surface of minimal genus g in a way that the dual is simple and that there is an edge to which the H-operation can be applied without producing double edges or loops.

Proof: Let K_{c+1} be embedded with minimal genus in a way that the dual is simple. We want to prove that in the dual, there is a vertex v with only vertices of degree 3 at distance at most 2 to v. Because vertices with degree 3 in the dual are triangles in the primal graph, we will discuss triangles in the primal graph.

With the notation of Lemma 4.3, each $f' \in F_L$ is a vertex in the dual with degree s(f'). We say that a vertex f is *blocked* by a vertex $f' \in F_L$ if (in the dual) $d(f, f') \leq 2$ and d(f, f') is minimal among all vertices $f' \in F_L$. A vertex f' of degree s(f') can block at most 3s(f') + 1 vertices (including itself). All vertices in F_L together can block at most

$$\sum_{f' \in F_L} (3s(f') + 1) = 3 \sum_{f' \in F_L} (s(f') - 3) + 10|F_L| = \frac{3d}{2} + 10|F_L|$$

vertices. As, for $f' \in F_L$, we have $s(f') - 3 \ge 1$, this implies $|F_L| \le \frac{d}{2}$ and the number b_l of blocked vertices in the dual is at most $\frac{13d}{2}$.

If a vertex is not blocked, we can apply the H-operation to any edge incident with it without creating double edges or loops (Lemma 4.2).

Since d is always even, we have $d \leq 10$, so, for $c \geq 14$, we get with Lemma 4.3

 $f = \frac{c^2}{3} + \frac{c}{3} - \frac{d}{6} \ge \frac{410}{6} > \frac{130}{2} \ge \frac{13d}{2} \ge b_l,$

hence, for $c \ge 14$, there is always a vertex so that we can apply the H-operation to each incident edge.

For c < 14, consider the following table:

c	d	f	upper bound	b_l for just one
			for b_l	face not a triangle
13	10	59	65	25
12	6	51	39	19
11	0	44	0	0
10	4	36	26	16
9	6	29	39	19
8	6	23	39	19
7	4	18	26	16
6	0	14	0	0

For $c \in \{6, 10, 11, 12\}$, the dual of each embedding has a vertex that is not blocked. For $c \in \{7, 8, 9, 13\}$, we can only draw this conclusion for an embedding with only one face that is not a triangle. In the appendix, we give such embeddings with a simple dual for K_{c+1} with $c \in \{8, 9, 13\}$ to show that they exist. For c = 7, such an embedding does not exist, but we give an embedding and an edge to which the H-operation can be applied.

5 Bounds and exact values for $\delta_k(c)$

For $k \ge 3$, it is easy to determine the values of $\delta_k()$, because simple graphs can contain triangles which imply 3-cuts in the dual, but also some other exact values and bounds can now be determined:

Theorem 5.1 (a) $\delta_k(c) \ge \left\lceil \frac{(c-2)(c-3)}{12} \right\rceil$ for $c \ge k \ge 1, c > 5$.

(b) $\delta_1(1) = 0, \ \delta_1(2) = \delta_1(3) = 1, \ \delta_1(4) = \delta_1(5) = 2, \ \delta_1(6) = 3.$

(c)
$$\delta_2(2) = 0, \ \delta_2(3) = \delta_2(4) = \delta_2(5) = 1, \ \delta_2(6) = 2.$$

For $c \ge 7$: $\delta_2(c) \in \{\left\lceil \frac{(c-2)(c-3)}{12} \right\rceil, \left\lceil \frac{(c-2)(c-3)}{12} \right\rceil + 1\},\$

(d) For $k \ge 3$ we have: If $c \in \{3, 4, 5\}$ and $c \ge k$, then $\delta_k(c) = 0$. If c > 5 and $c \ge k$ then $\delta_k(c) = \left\lceil \frac{(c-2)(c-3)}{12} \right\rceil$.

Proof: (a) The value $\left\lceil \frac{(c-2)(c-3)}{12} \right\rceil$ is on one hand the genus of the complete graph K_{c+1} [13], and on the other the smallest genus on which any graph with minimum degree c can be embedded,

so that for $s < \left\lceil \frac{(c-2)(c-3)}{12} \right\rceil$ no *c*-connected graph embedded in a surface of genus *s* can exist – no matter what the structure of the dual is.

(b) The case $\delta_1(1) = 0$ is trivial, and for $c \in \{2,3\}$ the well known fact that simple *c*-connected plane graphs have a simple *c*-connected dual implies $\delta_1(c) \ge 1$. The 3-connected graph embedded in the torus and displayed in Figure 5 shows $\delta_1(2) = \delta_1(3) = 1$. The graph in Figure 6 shows $\delta_1(4) \le 2$, $\delta_1(5) \le 2$, while equality follows with Lemma 3.1, part (a). The graph in Figure 7 shows $\delta_1(6) \le 3$ and again equality follows with Lemma 3.1, part (a).

(c) The case $\delta_2(2) = 0$ is trivial, and for $c \in \{3, 4, 5\}$ the fact that simple 3-connected plane graphs have a simple 3-connected dual implies $\delta_2(c) \ge 1$. Applying Note 4.1 to the dodecahedron embedded in the plane and with dual the 5-connected icosahedron implies – together with Lemma $4.2 - \delta_2(3) = \delta_2(4) = \delta_2(5) = 1$.

Lemma 3.1, part (b) implies that $\delta_2(6) > 1$, and applying Note 4.1 and Lemma 4.2 to an edge of the Heawood graph embedded in the torus (with dual the 6-connected graph K_7), we get $\delta_2(6) = 2$.

Already in part (a) we showed that $\delta_2(c) \ge \left\lceil \frac{(c-2)(c-3)}{12} \right\rceil$. Applying Note 4.1 to a suitable edge of the dual of K_{c+1} embedded in a surface of genus $\left\lceil \frac{(c-2)(c-3)}{12} \right\rceil$, and applying Lemma 4.5, shows that $\delta_2(c) \le \left\lceil \frac{(c-2)(c-3)}{12} \right\rceil + 1$.

(d) For $c \in \{3, 4, 5\}$ the icosahedron shows that $\delta_k(c) = 0$. For c > 5 the result follows directly from Lemma 4.4, since for c > 5 embeddings of K_{c+1} on a surface of genus $\left\lceil \frac{(c-2)(c-3)}{12} \right\rceil$ exist that have a simple dual and triangles.

The remaining – and most interesting – values are $\delta_1(c)$ for c > 6 and the exact values of $\delta_2(c)$ for c > 6. We will not be able to decide which of the two possible values for $\delta_2(c)$ is the correct one, but we will be able to achieve some progress on the problem for $\delta_1(c)$ by giving an upper bound on $\delta_1(c)$. As the definition of $\delta_k(c)$ requires G to be c-connected, it follows directly from the Euler formula that $\delta_1(c) \in \Omega(c^2)$, so at least in the Omega-notation, the bound we will prove will be optimal.

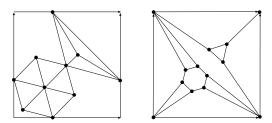


Figure 5: A 3-connected graph on the torus (left) with a dual that has a 1-cut (right).

Theorem 5.2 For $c \geq 7$, we have $\delta_1(c) \leq \frac{c^2 + 6c - 5}{4}$.

Proof: Let $c \ge 7$, $p \ge c$ minimal with the property that p is odd, and let $q \ge \frac{c}{2} + 1$ minimal with the property $q \equiv 2 \pmod{4} - \operatorname{so} q \ge 6$. We will define an embedding of a graph G containing

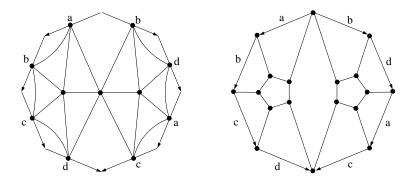


Figure 6: The 5-connected graph K_7 minus an edge embedded in the double torus (left) so that the dual has a 1-cut (right).

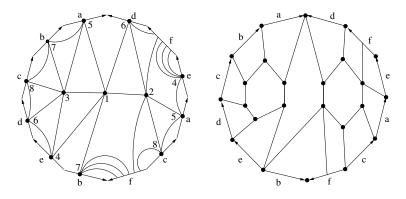


Figure 7: The 6-connected graph K_8 minus a matching with three edges embedded in the triple torus (left) so that the dual (right) has a 1-cut.

 $K_{p,2(q-1)}$ as a spanning subgraph, so that the dual is simple and has a 1-cut. As $K_{p,2(q-1)}$ is a spanning subgraph with $c' = \min\{p, 2(q-1)\}$, we have that G is c'-connected and therefore also c-connected.

In Figure 8, a part of a minimum genus embedding of $K_{p,q}$ as described by Ringel [12] is displayed. If the vertex bipartition is $V_p = \{1, 2, ..., p\}, V_q = \{1', 2', ..., q'\}$, then the cyclic order around the vertices given by Ringel is

For $1 \in V_p$:	$(q-1)', q', (q-3)', (q-2)', \dots, 3', 4', 1', 2'$
	(alternating index differences $+1$ and -3).
For $2 \in V_p$:	$2', 3', 6', 7', \dots, q', 1', \dots, (q-5)', (q-2)', (q-1)'$
	(alternating index differences $+1$ and $+3$
	and replacing $(q+1)'$ by 1').
For odd $i \in V_p, i \ge 3$:	$q',(q-1)',\ldots,1'.$
For even $i \in V_p, i \ge 3$:	$1', 2', \ldots, q'.$
For odd $i' \in V_q$:	$1, 2, \ldots, p.$
For even $i' \in V_q$:	$p, p-1, \ldots, 1.$

For p odd and $q \equiv 2 \pmod{4}$, the genus is equal to $\frac{(p-2)(q-2)}{4}$ and all faces are quadrangles [12], so (see the proof of Lemma 4.4) no two faces can share more than one edge and the dual is simple.

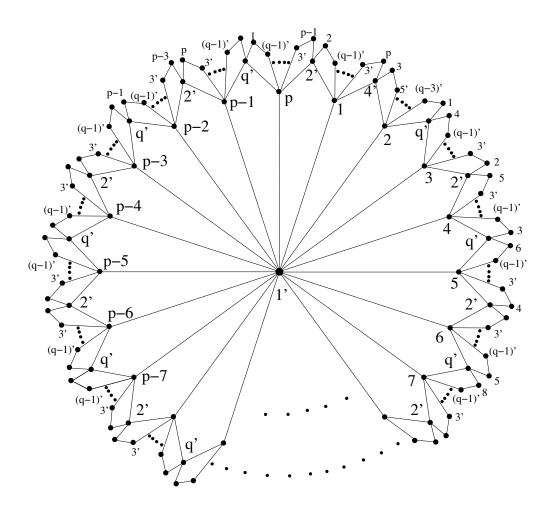


Figure 8: An embedding of $K_{p,q}$ with p odd and $q \equiv 2 \pmod{4}$.

Removing vertex $1' \in V_q$, we get one big face with all vertices of V_p in the boundary. In this new embedded graph G_1 , some of the old quadrangles share 2 edges with the new, large face. The pattern in which faces occur two times in the boundary can be described based on the rotation system, but can best be seen in Figure 9. In order to make sure that each face shares only one edge with another face, we construct the graph G_2 by adding edges $\{4k - 1, 4k\}$ and $\{4k, 4k + 1\}$, for $1 \leq k \leq \frac{p}{4}$, and an additional edge $\{p, 1\}$, if $p \equiv 3 \pmod{4}$.

 G_1 is isomorphic to $K_{p,(q-1)}$. Taking two copies G_1^a, G_1^b of G_1 and identifying the vertex sets V_p^a, V_p^b with p vertices in any way using a bijection, we get $K_{p,2(q-1)}$. Doing the same with copies $G_2^a = (V_p^a \cup V_q^a, E^a)$ and $G_2^b = (V_p^b \cup V_q^b, E^b)$ of G_2 we get a graph that contains $K_{p,2(q-1)}$ as a spanning subgraph, so it is at least c-connected. Since in G_2^a and G_2^b , some vertices in V_p^a respectively V_p^b are adjacent, and because we neither want to delete edges, nor create double edges, we will have to identify V_p^a and V_p^b in a way that no two vertices in V_p^a that are adjacent in G_2^a are identified with vertices adjacent in G_2^b .

Denoting the vertices in V_p^b as $1^b, 2^b, \ldots$ in order to distinguish them from vertices in V_p^a , which we denote as $1^a, 2^a, \ldots$, we identify, for $1 \le i \le p-2$, vertex i^a with vertex $(i+2)^b$, vertex $(p-1)^a$ with 1^b and vertex p^a with 2^b . The rotation around the vertices is given

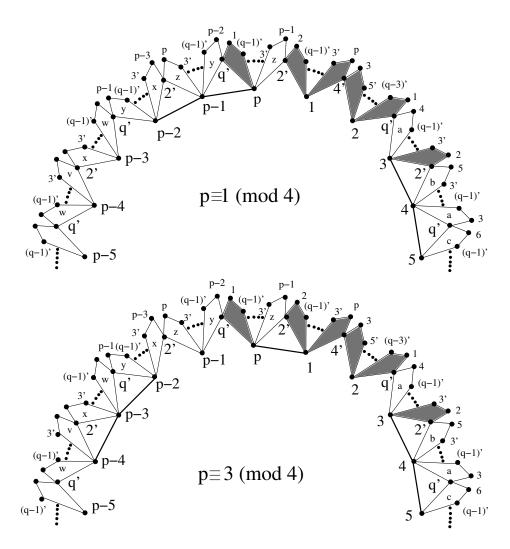


Figure 9: Quadrangles sharing just one edge with the large face are shaded. The other quadrangles are assigned letters to indicate the two places where they occur in the boundary of the large face. The graph G_2 is formed by adding new edges to avoid that a quadrangle shares more than one edge with the large face.

by adding the edges coming from the other graph in the formerly large face obtained by removing vertex $1' \in V_q$. This identification is displayed in Figure 10, where, for the case $p \equiv 3 \pmod{4}$, also the edges between vertices of V_p^a and the edges between vertices of V_p^b are drawn to show that no double edges exist. It is easy to check that this also holds for $p \equiv 1 \pmod{4}$.

With s(e) denoting the starting point of an arrow and t(e) denoting the endpoint, for $1 \leq i \leq p-2$, the right hand side of the fundamental polygon gives $s(e_i) = t(e_{i+1})$ and the left hand side gives $t(e_{i+1}) = s(e_{i+2})$, for $0 \leq i \leq p-3$. Together this gives $s(e_i) = s(e_{i+2})$, for $1 \leq i \leq p-3$. This means that all starting points of arrows with odd index are the same and all starting points of arrows with even index are the same. Together with $s(e_1) = s(e_{p-1})$ (note that p-1 is even) and $t(e_{p-1}) = t(e_1) = s(e_2)$, this gives that all start- and endpoints

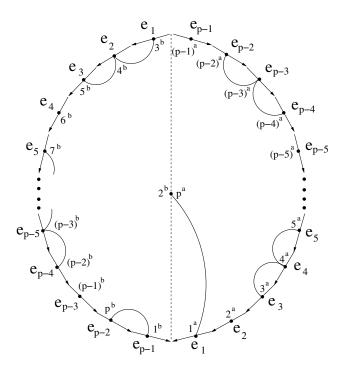


Figure 10: A fundamental polygon split into two parts and with instructions on how G_2^a and G_2^b are embedded into the two parts. The identification along the boundary is described by labelling arrows to be identified by the same symbol e_i . The gluing into the polygon is described by giving the positions of the vertices i^a , respectively i^b . The extra edges not belonging to $K_{p,q-1}$ are given.

of arrows in the fundamental polygon correspond to the same point. We get exactly one face that is not one of the triangles or quadrangles contained in G_2^a and G_2^b .

The same conclusion can also be obtained without use of the fundamental polygon in Figure 10 and arguing only with the rotation around the vertices.

In order to compute the genus of the graph, we can neglect the edges added after removing the vertex $1' \in V_q$ and compute the genus of the graph without these edges: each of the edges subdivides a face, so we have one more edge and one more face, and the Euler characteristic does not change.

The embedding of $K_{p,q}$ is a minimum genus embedding with all faces quadrangles, so it has p + q vertices, pq edges and (pq)/2 faces. After removing vertex 1', the graph has p + q - 1 vertices, pq - p edges and (pq)/2 - p + 1 faces. If G_3 is the result of identifying the vertices, G_3 has $v(G_3) = 2(p + q - 1) - p$ vertices, $e(G_3) = 2(pq - p)$ edges and, because during the identification the two large faces are replaced by one new face, $f(G_3) = 2((pq)/2 - p + 1) - 2 + 1 = pq - 2p + 1$ faces. The genus of the resulting graph G_3 equals

$$g(G_3) = \frac{(p-2)(q-1) + 1}{2}$$

Because all edges in G_3 have one of the small faces in G_2^a and G_2^b on one side, no two faces share more than one edge and the dual is a simple graph. All paths between vertices in the dual corresponding to small faces in different copies must pass through the new large face – so the vertex corresponding to the new face is a cut-vertex of the dual graph.

Since we have chosen p and q minimal, we have $c \le p \le c+1$ and $c/2+1 \le q \le c/2+\frac{9}{2}$. As q > 1, we have

$$\delta_1(c) \le g(G_3) \le \frac{c^2 + 6c - 5}{4}.$$

6 The uniqueness of graphs with high connectivity and small genus

A key to investigate, for which c we have $\delta_2(c) = \left\lceil \frac{(c-2)(c-3)}{12} \right\rceil + 1$, and, for which c, we have $\delta_2(c) = \left\lceil \frac{(c-2)(c-3)}{12} \right\rceil$, is provided by Plummer and Zha [11]. Their Theorem 2.4 (A) states

Theorem 6.1 Suppose $c \ge 7$ and let g be the genus of the complete graph K_{c+1} . Then K_{c+1} is the only c-connected graph that has an embedding of genus g if and only if $c \notin \{7, 8, 9, 10, 12, 13, 16\}$.

In fact in [11], the uniqueness of the complete graph for c = 9 and c = 13 is not decided, and is explicitly posed as an open question. In the appendix, we give an embedding of the 9-connected graph K_{11} minus a maximum matching with genus $g = g(K_{10}) = 4$, and an embedding of the 13-connected graph K_{15} minus a maximum matching with genus $g = g(K_{14}) = 10$, showing that, for these last two cases, the complete graphs are also not unique. The embeddings were computed by the program described in [1].

Theorem 6.1 implies that, in order to decide whether $\delta_2(c) = \left\lceil \frac{(c-2)(c-3)}{12} \right\rceil + 1$ or $\delta_2(c) = \left\lceil \frac{(c-2)(c-3)}{12} \right\rceil$, it is – except for a finite number of exceptions – sufficient to study only genus embeddings of complete graphs and decide whether their dual can be a simple graph with a 2-cut.

7 Conclusions, future work, and further results

Though the general bounds for higher genus are relevant, it was most important to solve the problem for the first nontrivial case – the torus – completely, that is, be able to give exact values for the minimum connectivities that guarantee 3-connectivity, respectively 2-connectivity of the dual.

It was also astonishing to see that, if g(c) is the minimum genus on which a *c*-connected graph can be embedded, already on genus g(c) + 1 and maybe even on genus g(c), *c*-connectedness does not guarantee 3-connectivity of the dual.

The fact that arbitrarily highly connected graphs can even have a cutvertex in the (simple) dual is also intriguing – though this may happen only for much higher genus than the occurrence of 2-cuts.

Nevertheless there are still many relevant open questions:

- It would be very interesting to characterize when $\delta_2(c) = \left\lceil \frac{(c-2)(c-3)}{12} \right\rceil$ and when $\delta_2(c) = \left\lceil \frac{(c-2)(c-3)}{12} \right\rceil + 1$.
- The upper bounds for $\delta_1()$ are very far from the lower bounds. Using the same techniques as in the proof of the upper bound, a small improvement might be possible by choosing p, q less generous and also considering the cases for bipartite graphs when $q \not\equiv 2 \pmod{4}$. For a substantial improvement of the upper bound or the lower bound, new ideas are necessary.
- In all examples constructed in this article, the embedded graph with high connectivity can also be embedded with smaller genus so it is not minimum genus embedded. In Figure 11, we give an example of a minimum genus embedding of a 3-connected graph on the torus where the dual has a 2-cut and is also minimum genus embedded. So also minimum genus embeddings of graphs with connectivity at least 3 exist that have a simple dual that is not 3-connected, but also minimum genus embedded. It would be interesting to know which of the results given are also valid for minimum genus embeddings.

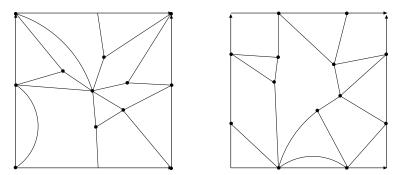


Figure 11: A 3-connected minimum genus embedded graph on the torus (left) with a minimum genus embedded dual with a 2-cut (right).

- Due to Whitney's theorem, the statement that a planar 3-connected graph has a planar embedding with a 3-connected dual is equivalent to the statement that all its planar embeddings have this property. For higher genus, the statement that all embeddings have this property is false, but does there exist $c \geq 3$ such that, for c-connected graphs, we have that, whenever an embedding with a simple dual exists, there also exists an embedding with a simple 3-connected dual of the same genus?
- In [3], a general approach to local symmetry preserving operations (encompassing the dual, truncation, ambo, chamfer, etc.) is described and it is proven (Theorem 5.2 in [3]) that all operations captured by this approach preserve the 3-connectedness of polyhedra. In the original manuscript we mentioned the task of extending this result to polyhedral embeddings and of classifying operations that always preserve 3-connectedness. These aims have in the meantime been achieved. In [2], the theorem from [3] is generalized to polyhedral embeddings and to operations that are only guaranteed to preserve orientation preserving symmetries. In [5], a classification of operations that always preserve 3-connectedness is given. A publication of this result is in preparation.

8 Acknowledgement

Zamfirescu's research was supported by a Postdoctoral Fellowship of the Research Foundation Flanders (FWO).

Bokal's research was supported by Slovenian Research Agency programme P1–0297 and projects J1–8130 and J1–2452.

We want to thank one of the referees for very careful reading and numerous remarks that helped to improve the paper.

References

- [1] G. Brinkmann. A practical algorithm for the computation of the genus. submitted, arXiv identifier 2005.08243, 2020.
- [2] G. Brinkmann and H. Van den Camp. On local operations that preserve symmetries and on preserving polyhedrality of embeddings. submitted, arXiv identifier 2110.06047.
- [3] G. Brinkmann, P. Goetschalckx, and S. Schein. Comparing the constructions of Goldberg, Fuller, Caspar, Klug and Coxeter, and a general approach to local symmetry-preserving operations. *Proceedings of the Royal Society A-Mathematical Physical and Engineering Sciences*, 473(2206), 2017.
- [4] M. Brückner. Vielecke und Vielflache. Teubner, Leipzig, Germany, 1900.
- [5] H. Van den Camp. The effect of local symmetry-preserving operations on the connectivity of embedded graphs. Master's thesis, Ghent University, 2020.
- [6] J.L. Gross and T.W. Tucker. Topological Graph Theory. John Wiley and Sons, 1987.
- [7] J. Kepler. Harmonices Mundi. Johann Planck, Linz, Austria, 1619.
- [8] B. Mohar. Face-width of embedded graphs. *Mathematica Slovaca*, 47(1):35–63, 1997.
- [9] B. Mohar and C. Thomassen. *Graphs on Surfaces*. Johns Hopkins University Press, 2001.
- [10] S. Negami. Uniqueness and faithfulness of embedding of toroidal graphs. Discrete Mathematics, 44:161–180, 1983.
- [11] M. D. Plummer and X. Zha. On the connectivity of graphs embedded in surfaces. J. Combin. Theory, Ser. B, 72:208–228, 1998.
- [12] G. Ringel. Das Geschlecht des vollständigen paaren Graphen. Abh. Math. Sem. Univ. Hamburg, 28:139–150, 1965.
- [13] G. Ringel and J.W.T. Youngs. Solution of the Heawood map-coloring problem. Proceedings of the National Academy of Sciences, 60(2):438–445, 1968.
- T. Sun. Face distributions of embeddings of complete graphs. J. Graph Theory, 97(2):281–304, 2021. arXiv:1708.02092v3.
- [15] M. J. Wenninger. Dual Models. Cambridge University Press, England, 1983.

8.1 Embeddings of complete graphs and duals to which the H-operation can be applied

An embedding of K_8 with genus 2:

		vertex	order of	vertex	order of
vertex	order of		neighbours		neighbours
	neighbours	1	234	10	4 7 16
1	$2\ 4\ 8\ 3\ 6\ 7\ 5$	2	1 5 6	11	$5\ 16\ 18$
2	$1\ 5\ 8\ 7\ 3\ 6\ 4$	3	178	12	5 9 17
3	$1\ 8\ 2\ 7\ 5\ 4\ 6$	4	$1 \ 9 \ 10$	13	6 18 7
4	$1\ 2\ 6\ 3\ 5\ 7\ 8$	5	2 11 12	14	6 9 15
5	$2\ 1\ 7\ 4\ 3\ 6\ 8$	6	$2 \ 13 \ 14$	15	7 14 18
6	$5\ 7\ 1\ 3\ 4\ 2\ 8$	7	$3\ 15\ 10\ 13$	16	8 11 10
7	$6\ 3\ 2\ 8\ 4\ 5\ 1$	8	$3 \ 16 \ 17$	17	8 18 12
8	$7\ 2\ 5\ 6\ 3\ 1\ 4$	9	4 12 14	18	11 13 17 15

The dual of the embedding of K_8 :

The result (genus 3) of the H-operation applied to edge $\{1,2\}$ of the dual of the embedding of K_8 :

vertex	order of	vertex	order of
	neighbours		neighbours
1	234	9	4 6 12
2	$1 \ 3 \ 4$	10	4713
3	$1\ 5\ 6\ 2\ 7\ 8$	11	4 14 7
4	$1 \ 9 \ 10 \ 2 \ 11 \ 12$	12	4 9 16
5	$3\ 13\ 14$	13	8 5 10
6	$3 \ 9 \ 15$	14	$5\ 11\ 15\ 16$
7	3 16 10 11	15	8 14 6
8	$3\ 13\ 15$	16	7 12 14

An embedding of K_9 with genus 3 and only one face not a triangle:

order of		
neighbours		
$2\ 3\ 4\ 5\ 6\ 7\ 8\ 9$		
$1 \ 9 \ 6 \ 4 \ 8 \ 5 \ 3 \ 7$		
$1\ 6\ 8\ 7\ 2\ 5\ 9\ 4$		
$1\;3\;9\;8\;2\;6\;7\;5$		
$1\ 4\ 7\ 9\ 3\ 2\ 8\ 6$		
$1\ 5\ 8\ 3\ 4\ 2\ 9\ 7$		
$1\ 6\ 9\ 5\ 4\ 2\ 3\ 8$		
$1\ 7\ 3\ 6\ 5\ 2\ 4\ 9$		
$1\ 8\ 4\ 3\ 5\ 7\ 6\ 2$		

The dual of the embedding of K_9 :

vertex	order of	vertex	order of
	neighbours		neighbours
1	$2\ 3\ 4\ 5\ 6\ 7$	13	4 22 7
2	189	14	5 18 20
3	1 10 11	15	$6\ 22\ 20$
4	1 12 13	16	7 21 18
5	1 14 9	17	8 23 11
6	1 15 11	18	8 14 16
7	1 16 13	19	9 12 23
8	2 17 18	20	10 14 15
9	2 19 5	21	10 12 16
10	3 20 21	22	$13 \ 15 \ 23$
11	3 6 17	23	17 22 19
12	4 19 21		,
		i.	

An embedding of K_{10} with genus
4 and only one face not a trian-
gle:

vertex	order of
	neighbours
1	$2\ 3\ 4\ 5\ 6\ 7\ 8\ 9\ 10$
2	$1\ 10\ 9\ 7\ 6\ 4\ 8\ 5\ 3$
3	$1\ 2\ 5\ 9\ 6\ 8\ 10\ 7\ 4$
4	$1\ 3\ 7\ 9\ 8\ 2\ 6\ 10\ 5$
5	$1\ 4\ 10\ 7\ 9\ 3\ 2\ 8\ 6$
6	$1\ 5\ 8\ 3\ 9\ 10\ 4\ 2\ 7$
7	$1\ 6\ 2\ 9\ 4\ 3\ 5\ 10\ 8$
8	$1\ 7\ 10\ 3\ 6\ 5\ 2\ 4\ 9$
9	$1\ 8\ 4\ 7\ 2\ 10\ 6\ 3\ 5$
10	$1\ 3\ 8\ 7\ 5\ 4\ 6\ 9\ 2$

The dual of the embedding of K_{10} :

vertex	order of	vertex	order of
	neighbours		neighbours
1	234	16	7 28 23
2	156	17	$7 \ 25 \ 21$
3	178	18	$8 \ 14 \ 25$
4	1 9 10	19	$9\ 15\ 23$
5	$2\ 11\ 8\ 12\ 9\ 13$	20	$10\ 26\ 12$
6	2 14 15	21	$10\ 17\ 29$
7	3 16 17	22	$11 \ 29 \ 24$
8	3 5 18	23	$11 \ 16 \ 19$
9	4 5 19	24	$12 \ 13 \ 22$
10	4 20 21	25	$13 \ 18 \ 17$
11	5 22 23	26	$14 \ 20 \ 28$
12	5 20 24	27	$15 \ 29 \ 28$
13	$5\ 25\ 24$	28	$16 \ 27 \ 26$
14	6 26 18	29	$21 \ 27 \ 22$
15	6 19 27		
		i.	

An embedding of K_{14} with genus 10 and
only one face not a triangle:

vertex	order of neighbours
1	2 3 4 5 6 7 8 9 10 11 12 13 14
2	$1 \ 14 \ 8 \ 11 \ 9 \ 13 \ 6 \ 12 \ 5 \ 7 \ 4 \ 10 \ 3$
3	$1\ 2\ 10\ 9\ 5\ 8\ 7\ 14\ 11\ 6\ 13\ 12\ 4$
4	$1\ 3\ 12\ 9\ 6\ 11\ 13\ 8\ 14\ 10\ 2\ 7\ 5$
5	$1\ 4\ 3\ 9\ 14\ 13\ 11\ 7\ 2\ 12\ 8\ 10\ 6$
6	$1\ 5\ 10\ 12\ 2\ 13\ 3\ 11\ 4\ 9\ 8\ 14\ 7$
7	$1\ 6\ 4\ 2\ 5\ 11\ 10\ 13\ 9\ 12\ 14\ 3\ 8$
8	$1\ 7\ 3\ 4\ 13\ 10\ 5\ 12\ 11\ 2\ 14\ 6\ 9$
9	$1\ 8\ 6\ 4\ 12\ 7\ 13\ 2\ 11\ 14\ 5\ 3\ 10$
10	$1 \ 9 \ 3 \ 2 \ 4 \ 14 \ 12 \ 6 \ 5 \ 8 \ 13 \ 7 \ 11$
11	$1\ 10\ 7\ 5\ 13\ 4\ 6\ 3\ 14\ 9\ 2\ 8\ 12$
12	$1\ 11\ 8\ 5\ 2\ 6\ 10\ 14\ 7\ 9\ 4\ 3\ 13$
13	$1\ 12\ 3\ 6\ 2\ 9\ 7\ 10\ 8\ 4\ 11\ 5\ 14$
14	$1 \ 13 \ 5 \ 9 \ 11 \ 3 \ 7 \ 12 \ 10 \ 4 \ 6 \ 8 \ 2$

The dual of the embedding of K_{14} :

		0	
vertex	order of	vertex	order of
	neighbours		neighbours
1	234	30	16 46 47
2	1 5 6	31	$17 \ 48 \ 23$
3	178	32	$17 \ 49 \ 26$
4	1 9 10	33	19 50 51
5	2 11 12	34	$20 \ 46 \ 52$
6	2 13 14	35	$20 \ 26 \ 53$
7	3 15 16	36	$21 \ 49 \ 22$
8	3 17 18	37	$21 \ 40 \ 54$
9	4 19 20	38	$21 \ 49 \ 55$
10	4 21 22	39	22 56 47
11	$5\ 23\ 19$	40	$24 \ 37 \ 53$
12	$5\ 24\ 25$	41	$24 \ 48 \ 29$
13	6 21 26	42	$25 \ 28 \ 57$
14	$6\ 27\ 28$	43	27 56 45
15	7 29 21	44	28 52 51
16	7 21 30	45	29 58 43
17	8 31 32	46	30 55 34
18	8 25 21	47	30 58 39
19	9 33 11	48	31 59 41
20	9 34 35	49	$32 \ 36 \ 38$
21	$10\ 15\ 36\ 13$	50	$33 \ 57 \ 53$
	$16 \ 37 \ 38 \ 18$	51	$33 \ 58 \ 44$
22	10 39 36	52	34 59 44
23	11 31 27	53	35 50 40
24	12 40 41	54	37 59 56
25	12 18 42	55	$38 \ 46 \ 57$
26	$13 \ 35 \ 32$	56	$39 \ 43 \ 54$
27	$14 \ 43 \ 23$	57	42 50 55
28	14 42 44	58	$45 \ 51 \ 47$
29	$15 \ 45 \ 41$	59	48 54 52

8.2 Graphs for the last open cases in the theorem of Plummer and Zha

An embedding with genus 4 of the 9connected graph K_{11} minus a maximum matching:

vertex	order of neighbours
1	$3\ 7\ 5\ 11\ 8\ 4\ 10\ 6\ 9$
2	$3\ 6\ 8\ 9\ 11\ 4\ 7\ 10\ 5$
3	$1 \ 9 \ 8 \ 11 \ 6 \ 2 \ 5 \ 10 \ 7$
4	$1\ 8\ 5\ 9\ 6\ 7\ 2\ 11\ 10$
5	$1\ 7\ 9\ 4\ 8\ 10\ 3\ 2\ 11$
6	$2\ 3\ 11\ 7\ 4\ 9\ 1\ 10\ 8$
7	$6\ 11\ 9\ 5\ 1\ 3\ 10\ 2\ 4$
8	$9\ 2\ 6\ 10\ 5\ 4\ 1\ 11\ 3$
9	$7\ 11\ 2\ 8\ 3\ 1\ 6\ 4\ 5$
10	$8\ 6\ 1\ 4\ 11\ 2\ 7\ 3\ 5$
11	$10\;4\;2\;9\;7\;6\;3\;8\;1\;5$

An embedding with genus 10 of the 13-connected graph K_{15} minus a maximum matching:

vertex	order of neighbours
	<u> </u>
1	$3\ 6\ 5\ 10\ 13\ 4\ 15\ 14\ 8\ 11\ 9\ 12\ 7$
2	$3\ 10\ 8\ 9\ 6\ 14\ 7\ 12\ 15\ 4\ 11\ 13\ 5$
3	$1\ 7\ 15\ 10\ 2\ 5\ 9\ 8\ 14\ 12\ 13\ 11\ 6$
4	$1\ 13\ 8\ 10\ 12\ 9\ 5\ 6\ 7\ 14\ 11\ 2\ 15$
5	$1\ 4\ 9\ 3\ 2\ 13\ 15\ 7\ 11\ 8\ 12\ 14\ 10$
6	$2 \ 9 \ 7 \ 4 \ 1 \ 3 \ 11 \ 15 \ 8 \ 13 \ 12 \ 10 \ 14$
7	$6 \ 9 \ 13 \ 10 \ 11 \ 5 \ 15 \ 3 \ 1 \ 12 \ 2 \ 14 \ 4$
8	9 2 10 4 13 6 15 12 5 11 1 14 3
9	$7\ 6\ 2\ 8\ 3\ 5\ 4\ 12\ 1\ 11\ 14\ 15\ 13$
10	$8\ 2\ 3\ 15\ 11\ 7\ 13\ 1\ 5\ 14\ 6\ 12\ 4$
11	$10\ 15\ 6\ 3\ 13\ 2\ 4\ 14\ 9\ 1\ 8\ 5\ 7$
12	$13\ 3\ 14\ 5\ 8\ 15\ 2\ 7\ 1\ 9\ 4\ 10\ 6$
13	$11\ 3\ 12\ 6\ 8\ 4\ 1\ 10\ 7\ 9\ 15\ 5\ 2$
14	$12\ 3\ 8\ 1\ 15\ 9\ 11\ 4\ 7\ 2\ 6\ 10\ 5$
15	$14\ 1\ 4\ 2\ 12\ 8\ 6\ 11\ 10\ 3\ 7\ 5\ 13\ 9$