# Photon-photon scattering in the resonance region at midrapidity at the LHC.\*

RAINER SCHICKER

Phys. Inst., Heidelberg MARIOLA KŁUSEK-GAWENDA, ANTONI SZCZUREK

Inst. Nucl. Phys., PAN Kraków, Univ. of Rzeszów

A study is presented to extend the measurements of photon-photon scattering in ultra-peripheral Pb-Pb collisions at the LHC into the mass region of the pseudoscalar resonances  $\eta$  and  $\eta'$ . The elementary photonphoton scattering cross section is presented. The cross section for photonphoton scattering in Pb-Pb is derived by convoluting the elementary photonphoton cross section with the Pb-Pb photon luminosity. The main background to two-photon final states, arising from double  $\pi^0$  production with two of the four decay photons escaping detection, is examined, and possible kinematical conditions are discussed to optimize the signal-to-background ratio for such measurements at mid-rapidity.

PACS numbers: 25.20.Dc,25.20.Lj

#### 1. Introduction

Classical electrodynamics is epitomised by Maxwell's equations

$$\partial_{\alpha}F^{\alpha\beta} = \frac{4\pi}{c}J^{\beta}, \qquad \partial_{\alpha}\mathcal{F}^{\alpha\beta} = 0.$$
 (1)

The Maxwell equations in vacuum are linear in the electromagnetic fields  $\mathbf{E}$  and  $\mathbf{B}$ . Two electromagnetic waves will pass through each other without scattering. The superposition principle conveniently expresses the non-interaction of electromagnetic fields at the classical level. The electromagnetic field energy carried by the electron, however, poses a conceptual challenge at the classical level. Attempts to circumvent the infinite Coulomb

 $<sup>^{\</sup>ast}$  Presented at Diffraction and Low-x Conference 2018, Reggio Calabria, Aug 26 - Sept 1

energy of a point charge resulted in Born-Infeld electrodynamics which affirms the linearity of Maxwell's equations down to some length scale intrinsic to the electron, and introduces non-linear equations for smaller lengths scales [1]. The polarisation of the vacuum in view of Dirac's positron theory led to the Euler-Kockel-Heisenberg Lagrangian which modifies the classical Maxwell's equation in vacuum by leading non-linear terms [2]. The advent of accelerating heavy-ions at the LHC has opened up the possibility of measuring the photon-photon scattering cross section due to the large associated photon luminosity of the heavy-ion beams. Evidence of such events have been reported by the ATLAS and CMS collaborations at the LHC [3, 4]. These measurements are, however, restricted to photon-photon invariant masses  $W_{\gamma\gamma} > 5$  and 6 GeV for the CMS and ATLAS data, respectively. The purpose of the analysis presented here is to study the feasibility of measuring photon-photon scattering in the range  $0.4 < W_{\gamma\gamma} < 5$  GeV. As a first step, we analyse the corresponding cross section in this range, and examine the background which is dominated by  $\pi^0$  pair production with only two of the four decay photons being within the detector acceptance.

## 2. The elementary photon-photon scattering cross section

Different mechanisms contribute to the elementary  $\gamma \gamma \rightarrow \gamma \gamma$  scattering.

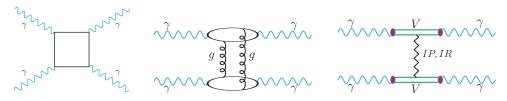


Fig. 1. Mechanisms of  $\gamma \gamma \rightarrow \gamma \gamma$  scattering (Fig. taken from Ref. [5]).

In Fig. 1, the different mechanisms of  $\gamma\gamma$  scattering are presented. On the left, the loop diagram for fermions, leptons and quarks, is shown. In the center, a QCD correction is displayed corresponding to a three-loop mechanism. On the right, the analogous process as expressed in the vector dominance approach is shown [5].

# 3. Photon-photon scattering in ultra-peripheral heavy-ion reactions

The cross section for photon-photon scattering in ultra-peripheral heavyion collisions can be calculated by folding the cross section of the elementary mechanisms shown in Fig. 1 with the equivalent photon flux [6],

$$N(\omega, b) = \frac{Z^2 \alpha}{\pi^2} \frac{1}{\beta^2 b^2} \left| \int_0^\infty dv \ v^2 J_1(v) \frac{F_{el}(-\frac{u^2 + v^2}{b^2})}{u^2 + v^2} \right|^2.$$
(2)

The equivalent photon flux is defined in Eq. 2. Here,  $\omega$  denotes the energy of the photon, and b represents the transverse distance from the center of the nucleus where the photon density is evaluated. The integral in Eq. 2 represents the form factor of the charge distribution of the source.

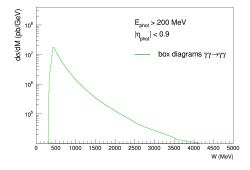


Fig. 2. Differential cross section  $d\sigma/dM$  for photon scattering in PbPb-collisions.

The cross section for  $\gamma \gamma \rightarrow \gamma \gamma$  in PbPb-collisions is calculated by convoluting the elementary cross section with the photon flux of Eq. 2,

$$\sigma_{PbPb\to PbPb\gamma\gamma}^{EPA} = \iint dn_{\gamma}^1 \, dn_{\gamma}^2 \, \sigma_{\gamma\gamma\to\gamma\gamma}(\omega_1,\omega_2) \,. \tag{3}$$

The differential cross section for photon-photon scattering in PbPbcollisions at  $\sqrt{s}=5.02$  TeV resulting from the convolution of Eq. 3 is shown in Fig. 2. This cross section is derived with the box diagrams of Fig. 1, and with conditions of the two final state photons being within the pseudorapidity range  $|\eta| < 0.9$ , and having an energy  $E_{phot} > 200$  MeV.

# 4. Resonance signal from $\eta, \eta'$ decays

The cross section for photoproduction of  $\eta, \eta'$  is taken according to [7]

$$\sigma_{\gamma\gamma\to R} = 8\pi (2J+1) \frac{\Gamma_{\gamma\gamma}\Gamma_{tot}}{(W^2 - M_R^2)^2 + M_R^2\Gamma_{tot}^2} \,. \tag{4}$$

The cross section for photoproduction of  $\eta, \eta'$  in PbPb-collisions is calculated according to the convolution defined in Eq. 3.

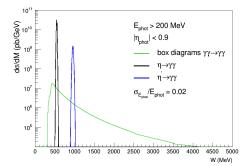


Fig. 3. Cross section for photoproduction of  $\eta, \eta'$ .

The  $\eta, \eta'$  cross section in PbPb-collisions at  $\sqrt{s}=5.02$  TeV multiplied by the branching ratio  $\eta, \eta' \to \gamma \gamma$  is shown in Fig. 3. The values shown are derived with conditions of the two decay photons being within the pseudorapidity range  $|\eta| < 0.9$ , and having an energy  $E_{phot} > 200$  MeV. The finite width of these two resonances results from the detector resolution of the photon measurements which is taken here to be  $\sigma_{E_{phot}}/E = 0.02$ .

# 5. Photoproduction of $\pi^0 \pi^0$ pairs

The main background to the signal of two photons in the final state results from  $\pi^0\pi^0$  production with two of the four decay photons escaping detection. The two measured photons from this  $\pi^0\pi^0$  decay cannot be distinguished from the signal of photon-photon scattering.

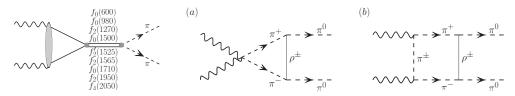


Fig. 4. Mechanisms of  $\pi^0 \pi^0$  photoproduction (Fig. taken from [8]).

The contribution of resonance decays to the  $\pi^0 \pi^0$  final state is shown in Fig. 4 on the left. Here, the resonances  $\sigma(600)$ ,  $f_0(980)$ ,  $f_0(1500)$ ,  $f_0(1710)$ ,  $f_2(1270)$ ,  $f_2(1525)$ ,  $f_2(1565)$ ,  $f_2(1950)$  and  $f_4(2050)$  are considered [8]. The cross section  $\gamma \gamma \to \pi^+ \pi^-$  is much larger than for  $\gamma \gamma \to \pi^0 \pi^0$ , hence even a small coupling between the charged and neutral pion channel might have an influence on the  $\gamma \gamma \to \pi^0 \pi^0$  cross section. Examples of processes leading to such channel couplings are shown in Fig. 4 in the middle and on the right.

# 6. Background from $\pi^0 \pi^0$ decays

The  $\pi^0 \pi^0$  cross section in PbPb-collisions is calculated by convoluting the elementary  $\pi^0 \pi^0$  cross section with the photon flux according to Eq. 2. The background from  $\pi^0 \pi^0$  decays is shown in Fig. 5 by the solid red line. This background cross section is derived by the conditions that exactly one decay photon from each of the two  $\pi^0$ 's is within the pseudorapidity range  $|\eta| < 0.9$ , and that these photons have an energy  $E_{phot} > 200$  MeV.

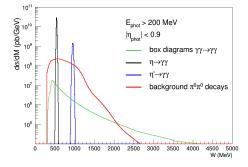


Fig. 5. Signal and background from  $\pi^0 \pi^0$  decays.

## 6.1. Background suppression by asymmetry cuts

The two photons of the signal are of equal transverse momentum and are back-to-back in azimuth. These correlations are smeared out due to finite resolution in the measurement of photon energy and azimuthal angle. The two photons from  $\pi^0 \pi^0$  decay do not show these correlations. A scalar  $(A_S)$ and vector  $(A_V)$  asymmetry can be defined for background suppression,

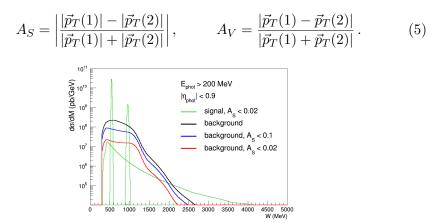


Fig. 6. Background suppression by asymmetry cut  $A_s$ .

The background reduction for condition  $A_S < 0.1$  and  $A_S < 0.02$  is shown in Fig. 6 by the blue and red line, respectively. The condition  $A_S < 0.02$  reduces the background by about a factor  $\sim 10$  while keeping 98% of the signal.

### 6.2. Background correction by sideband subtraction

The background remaining after the cut  $A_S < 0.02$  can be subtracted by sideband correction. The signal band is given by  $0.0 < A_s < 0.02$ , with sideband 1 and 2 defined by  $0.02 < A_s < 0.04$  and  $0.04 < A_s < 0.06$ , respectively. An estimator for the background in the signal region can be defined by linear extrapolation of the sidebands 1 and 2 into the signal region.

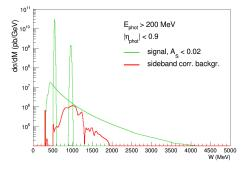


Fig. 7. Sideband corrected background.

The background remaining after sideband correction is shown in Fig. 7 by the red line. The sideband correction could be further improved by defining more than two sidebands, and by a non-linear extrapolation of the background into the signal region.

## 7. ACKNOWLEDGMENTS

This work is supported by the German Federal Ministry of Education and Research under promotional reference 05P15VHCA1.

## REFERENCES

- [1] M.Born, Nature 132:3329 (1933) 282.
- [2] W.Heisenberg, H.Euler, Zeitschrift für Physik 98: 11-12 (1936) 714.
- [3] ATLAS Collaboration, Nature Phys. 13 (2017) no.9, 852.
- [4] CMS Collaboration, arXiv:1810.04602.
- [5] M.Kłusek-Gawenda et al., Phys.Rev. C93 (2016), no.4, 044907.
- [6] G.Baur et al., Phys.Rept. 364 (2002) 359.
- [7] V.M.Budnev, I.F.Ginzburg, G.V.Meledin, V.G.Serbo, Phys.Rept.15, (1975) 181.
- [8] M.Kłusek-Gawenda, A.Szczurek, Phys.Rev. C87 (2013), no.5, 054908.