Calculated Curie temperatures for rare-earth permanent magnets: ab initio inspection on localized magnetic moments in d-electron ferromagnetism

Munehisa Matsumoto^{1, 2, *} and Hisazumi Akai^{1, 2}

¹Institute for Solid State Physics (ISSP), University of Tokyo,

Kashiwa-no-ha 5-1-5, Kashiwa 277-8581, JAPAN

²Elements Strategy Initiative Center for Magnetic Materials (ESICMM),

National Institute for Materials Science (NIMS), Sengen 1-2-1, Tsukuba 305-0047, JAPAN

(Dated: March 24, 2020)

We present a data set of calculated Curie temperatures for the main-phase compounds of rareearth permanent magnets. We employ *ab initio* electronic structure calculations for the itinerant ferromagnetism and an effective spin model for the finite-temperature magnetism. Curie temperatures are derived on the basis of a classical Heisenberg model mapped via Liechtenstein's formula for atomic-pair-wise exchange couplings. Relative trends with respect to the species of rare-earth elements in calculated Curie temperatures for $R_2Fe_{14}B$ are in agreement with experimental trends. Quantitative comparison between calculation and experimental data found in the literature points to an effective range of the exchange couplings imposing a limit on the validity range of the effective spin model.

PACS numbers: 75.50.Ww, 75.10.Lp, 75.50.Bb

I. INTRODUCTION

Global concern for sustainable energy supply in terms of environmental friendliness, preservation of natural resources puts rare-earth permanent magnets (REPM's) as one of the most critically important materials for the future of human society. Today's commercial REPM's are made of Fe and rare-earth elements like Nd, and issues associated with the usage of REPM at high temperatures have posed a renewed interest in the magnetism of Fe-based materials at finite temperatures. In today's commercial champion magnet the main-phase compound $Nd_2Fe_{14}B^{1-3}$ comes with a relatively low Curie temperature 585 K, almost only a half of the Curie temperature of elemental Fe at 1043 K. Considering the hightemperature range of practical usage of traction motors of cars up to 450 K, it has been in high demand to find a way to supplement the high-temperature performance of Nd-Fe-B magnets or to design a new champion magnet desirably with higher Curie temperatures with a good structure stability.

The question posed to solid state physics may boil down to finding an optimal material in a space spanned by a) magnetization, b) magnetic anisotropy, and c) Curie temperature, all of which backed-up by d) structure stability⁴. In the present study we focus on Curie temperature and magnetization which come from the leadingorder energy scales in the intrinsic electronic structure of those 4f-3d intermetallic compounds. The Curie temperature comes from the dominating 3d-3d direct exchange couplings in the order of 10 meV for each exchange path. which is multiplied by the coordination number in the lattice that is typically from 10 to up to around 20 in the immediate neighborhood of the magnetic $atom^5$. Even a tiny amount of coupling in the long-range exchange path could contribute a lot considering the huge coordination number⁶. However, consideration of too long-

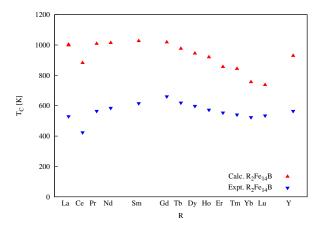


FIG. 1. (Color online) Calculated Curie temperature $T_{\rm C}$ for the champion magnet compound, Nd₂Fe₁₄B, and isostructural materials R₂Fe₁₄B (R=rare earth) compared with experimental data. The input lattice information is taken from past experimental data³.

range exchange path involves a problem in resolving the localized magnetic moment contribution and the obvious itinerant contribution to the intrinsic magnetism. It is an important problem to understand how well we can make *ab initio* prediction for those important properties a) - d) both for fundamental theory of metallic magnetism and for practical demands in the past and upcoming decades. The leading-order answer to the materials family including the champion magnet compound is presented in Fig. 1.

Clarification of the validity range of a spin model for itinerant magnetism would possibly lead to several possibilities for an optimal compound for permanent magnet utility in the middle of subtle interplay between localized and delocalized nature in the d-electron state. Here a possible lesson may be found in the case of an exceptionally high Curie temperature for a Ce-based ferromagnet $CeRh_3B_2$ at 120 $K^{7,8}$ that is even higher than that of the Gd-counterpart at 90 K. This problem has been known for almost the same duration of history as for $Nd_2Fe_{14}B$ since the early 1980's and the particular dual nature showing both of localization and delocalization as probed by X-ray absorption spectroscopy⁹ in 4felectron state of Ce has been discussed. Electronic states on the crossover between localized and delocalized electronic states are most fertile both in terms of fundamental solid state physics and practical functionalities and we inspect the problem for *d*-electron ferromagnetism with some additional resolution of the particular exceptional contribution from Ce in $Ce_2Fe_{14}B$.

The present paper is organized as follows. In the next section, our computational methods are described. Main results are shown in Sec. III. Discussions on the difference between Fe-rich limit and Co-rich limit and lattice structure variants are given in Sec. IV. The final section is devoted for conclusions and outlook.

II. METHODS

For the champion magnet compound Nd₂Fe₁₄B and related ferromagnets, we address the ferromagnetism and the expected Curie temperature on top of it via *ab initio* electronic structure calculations on the basis of Korringa-Kohn-Rostoker Green's function method as implemented in "AkaiKKR"¹⁰. Our calculations are based on local density approximation (LDA), taking the exchange correlation function following Vosko, Wilk and Nusair¹¹. Presented below are data on the basis of atomic-sphere approximation (ASA). Muffin-tin approximation basically yields the same trends as has been given by ASA for the present purpose to address magnetization and exchange couplings. No further parameters are involved in our first principles calculations: we will see that plain LDA works for 4f-3d intermetallics which may be compared to the description of the ferromagnetic ground state of bcc-Fe on the basis of LDA.

Electronic state of rare-earth elements are treated within open-core approximation in order to inspect the trends among the exchange couplings between 3delectrons that dominate the Curie temperature in the leading order^{5,12}. Trivalent state is assumed for rareearth elements except for Ce. Ce is set to be in tetravalent state in Ce-Fe/Co intermetallics, due to the exchange splitting of conduction bands spanning the energy width of a few eV's while the 4f-electron level in Ce compounds, if localized, sits at a position as shallow as only up to 2 eV below the Fermi level¹³. Thus it is not very likely for the 4f-electron in Ce to be kept in the localized level when it is put in the exchange-split conduction band made of 3d-electrons coming from Fe or Co.

Recently, construction of spin models for finite-

temperature magnetism of Nd₂Fe₁₄B has been attempted by several groups $^{6,14-20}$. We employ most simplified form of them to give an overview of the trend in the calculated Curie temperatures. Non-relativistic calculations are employed which should be sufficiently precise to extract the trends in magnetization and exchange couplings. For a converged ferromagnetic state of each target material, inter-atomic exchange couplings are determined following Liechtenstein *et al.*²¹. An effective spin Hamiltonian which goes like the following $\mathcal{H} = -\sum_{\langle i,j \rangle} 2J_{i,j}S_iS_j\mathbf{e}_i \cdot \mathbf{e}_j$ is used to survey the trends in the Curie temperature on the basis of mean-field approximation (MFA). Here the site index i specifies an atom on which localized magnetic moment of the magnitude S_i and the direction as pointed by the unit vector \mathbf{e}_i is assumed. Summation over the exchange path between sites i and j runs only once on each path $\langle i, j \rangle$. The range of the exchange couplings is incorporated without any cutoff and all of the exchange couplings in the metallic ferromagnetism are directly plugged into the mean-field approximation on the basis of KKR Green's function method. Only 3delectrons from Fe or Co and 5d-electrons from rare earth elements are considered in the spin Hamiltonian, on the basis of the open-core approximation for rare-earth elements. Systematic error originating in MFA can be eliminated by a numerically exact solution of the spin Hamiltonian via Monte Carlo methods 5,6,22 while more fundamental error between theory and experiment can come in from the discrepancy between itinerant ferromagnetism and localized spin model. This is what we wish to address through the inspection of the trends between the MFA data on the basis of *ab initio* electronic structure and the experimental data.

III. RESULTS

Calculated magnetization for $R_2Fe_{14}B$ is shown in Fig. 2. Taken together with the results shown in Fig. 1, experimental trends of the intrinsic ferromagnetism in the 2:14:1 material family with respect to the species of rare-earth (RE) elements are reasonably well reproduced on the basis of our electronic structure calculations involving only *d*-electrons. Intrinsic ferromagnetism concerning the exchange couplings has been well described up to the leading-order, on the basis of the precision for the total magnetization where the 4f-electron contribution can be restored on top of the results from opencore calculations. Results for Co-analogues are shown in Fig. 3. Overall parallel trends between theory and experiments again hold but with even a better quantitative precision.

The decreasing trend in the Curie temperature of $R_2Fe_{14}B$ with R being the heavy rare-earth elements can be attributed to lanthanide contraction which seems to trigger the lattice contraction as we overlap another calculated Curie temperatures with the lattice fixed to be that of $Nd_2Fe_{14}B$ and dependence on the chemical com-

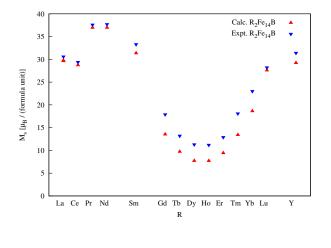


FIG. 2. (Color online) Calculated magnetization for R₂Fe₁₄B (R=rare earth) compared with experimental data³. In our results based on open-core treatment for rare earth, the contribution from 4f-electrons has been manually added by $\pm g_J \sqrt{J(J+1)}$ where the sign +/- is used for light/heavy rare earth, respectively, except for R=La, Ce, Lu, and Y where no 4f electron contribution was assumed. Here J is the total magnetic moment for each rare earth and g_J is Landé g-factor.

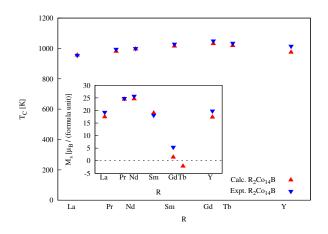


FIG. 3. (Color online) Calculated Curie temperature for $R_2Co_{14}B$ (R=La, Pr, Nd, Sm, Gd, Tb, and Y). In the inset, magnetization of $R_2Co_{14}B$ calculated in the same way as is done in Fig. 2 is shown. For the input to our calculations, experimental lattice constants are taken from Ref. 3. Experimental Curie temperature and magnetization are also found in Ref. 3.

position R is monitored. The results for this line of reasoning is presented in Fig. 4. The particular drop of the Curie temperature for Ce₂Fe₁₄B in the overall trend in R₂Fe₁₄B can be attributed to the exceptional tetravalent state and the corresponding lattice shrinkage. As seen in Fig. 4, fictitiously restoring trivalent state for Ce brings up the Curie temperature and putting Ce₂³⁺Fe₁₄B on the same fixed lattice of Nd₂Fe₁₄B brings about the smooth trend in calculated Curie temperatures, in strong

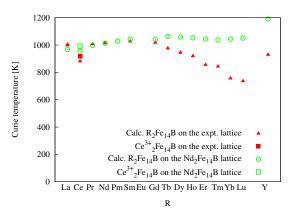


FIG. 4. (Color online) Comparison of calculated Curie temperatures for $R_2Fe_{14}B$ on the fixed lattice of $Nd_2Fe_{14}B$ compared to the calculated data with the experimental lattice constants. For a further comparison, results with Ce^{3+} has been included. See the text for details.

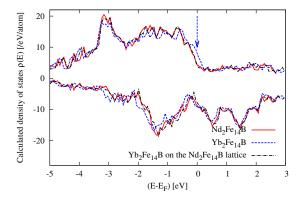


FIG. 5. (Color online) Comparison of calculated density of states for $Nd_2Fe_{14}B$, $Yb_2Fe_{14}B$ with the experimental lattice constants and a fictitious $Yb_2Fe_{14}B$ on the $Nd_2Fe_{14}B$. The arrow in the figure points to the majority-spin density of states for the experimental-lattice $Yb_2Fe_{14}B$ indicating the weak-ferromagnetism.

contrast to the parallel trends of calculated Curie temperatures and experimental ones in Fig. 1. Inspecting the difference in the density of states (DOS) for $R_2Fe_{14}B$ on the fixed lattice and that on the experimental lattice with the lanthanide contraction, say for $R=Yb^{3+}$ as shown in Fig. 5, we see that the lanthanide contraction has made the *d*-electron magnetism to weak ferromagnetism in contrast to the strong ferromagnetism found for Nd₂Fe₁₄B²³.

IV. DISCUSSIONS

A. Inspection on the range of exchange interaction

We have seen that the effective Heisenberg model can describe the trends of magnetization and Curie temperature for $R_2T_{14}B$ with respect to R while the quantitative levels achieved for T=Fe and T=Co look quite different. To see how a spin model can be acceptable for the itinerant ferromagnetism, we come back to the reference elemental case studies with bcc-Fe (a = 5.417 a.u.) and hcp-Co (a = 4.7377 a.u. and c/a = 1.623). Calculated Curie temperature is 1200 K for bcc-Fe and 1411 K for hcp-Co, in a reasonable agreement with experimental data 1043 K for bcc-Fe and 1394 K for hcp-Co on the basis of MFA. The exchange couplings in the spin Hamiltonian as calculated following Liechtenstein et al's $approach^{21}$ is shown in Fig. 6 together with the corresponding data for Nd₂Fe₁₄B and Nd₂Co₁₄B. The range of Fe-Fe exchange couplings is longer than Co-Co exchange couplings. Long-range couplings reflect the inherently itinerant electronic states²⁴. The trend from weak ferromagnetism to strong ferromagnetism goes like bcc-Fe, Nd₂Fe₁₄B, Nd₂Co₁₄B and hcp-Co as can be seen in the calculated DOS shown in Fig. 7. Long-range exchange couplings comes from the metallic nature in the electronic state. The overall trend is that the less metallic the better description has been achieved on the basis of the spin model. The description of bcc-Fe could have been worse if the minority spin band had more DOS around the Fermi level. An apparent reasonable description of bcc-Fe on the basis of the simplified spin model might depend on the particular density of states where the diminishing DOS in the minority-spin band renders the system less metallic. This may compensate for the weak ferromagnetic nature with significant DOS in the majority-spin band, out of which yielded ferromagnetism may not have been very suited for the description based on localized spins.

Strictly speaking, a spin-only model for itinerant magnetism is invalid by construction for quantitative studies while discussions focusing on relative trends in a restricted range of the chemical composition and the lattice structure may well be justified 5,6 up to the leading order. Besides, anomalous temperature dependence of the lattice constants²⁵ observed in R₂Fe₁₄B has been completely dropped from our present description of Curie temperature. Proper incorporation of finite-temperature lattice dynamics should improve the calculated Curie temperature that is dominated by itinerant *d*-electron magnetism. Incorporation of the lattice effect in the description of finite-temperature magnetism on elemental Fe and Co has been done recently and relevance of lattice effects especially for bcc-Fe has been shown²⁶. Common physics may well be at work in $Nd_2Fe_{14}B$.

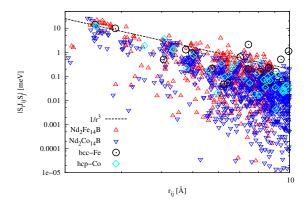


FIG. 6. (Color online) Calculated exchange couplings for $Nd_2T_{14}B$ (T=Fe and Co) are shown with the absolute values plotted as a function of the inter-atomic distances. The analogous data for bcc-Fe and hcp-Co are overlapped as a reference.

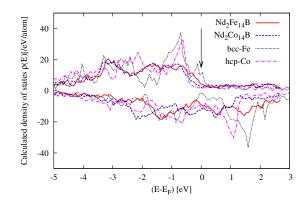


FIG. 7. (Color online) Calculated density of states for $Nd_2T_{14}B$ (T=Fe and Co) overlapped with bcc-Fe and hcp-Co. The arrow on the Fermi level points to the majority-spin states which show the weak ferromagnetism.

B. Crystal structure trends

For Nd₂Fe₁₇ our calculated Curie temperature is $T_{\text{Curie}} = 670$ K. Compared with the experimental data 326 K²⁷, the systematic overestimate is coming by a factor of 2.1 which is on a par with what we got for Nd₂Fe₁₄B where $T_{\text{Curie}}^{\text{calc.}}/T_{\text{Curie}}^{\text{expt.}} \simeq 1.7$. For Sm₂Co₁₇, our calculated Curie temperature is $T_{\text{Curie}} = 1173$ K which compares well with the experimental number for 1200K. Calculated Curie temperature is strongly influenced by the chemical composition: in the overall virtual parameter space spanned by the chemical composition and crystal structure, the composition of 3*d*-metals plays a dominant role. In a "cross section" specified by a fixed chemical composition the relative trends with respect to RE elements can be satisfactorily addressed.

V. CONCLUSIONS AND OUTLOOK

We have shown that the leading-order trends of the Curie temperature in the champion magnet compound family with respect to the species of rare-earth elements can be described from first principles focusing on the dominating *d*-electrons. Care must be taken in addressing the trend of calculated Curie temperatures in Fe-Co alloy on the basis of the effective spin model. The validity range of the spin-only description quantitatively differs between the all-Fe limit and all-Co limit. The strong ferromagnetism region in the Co-rich side characterized by the robust localized magnetic moment seems to be better suited for the spin model for a quantitative description. Within a subspace of fixed chemical composition, the relative trends in the intrinsic magnetism can be satisfactorily addressed on the basis of the effective

- * Present address: Institute of Materials Structure Science, High Energy Accelerator Research Organization, 1-1 Oho, Tsukuba, Ibaraki 305-0801, Japan
- ¹ M. Sagawa, S. Fujimura, N. Togawa, H. Yamamoto, and Y. Matsuura, J. Appl. Phys. **55**, 2083 (1984).
- ² J. J. Croat, J. F. Herbst, R. W. Lee, and F. E. Pinkerton, J. Appl. Phys. 55, 2078 (1984).
- ³ For a review, see e.g. J. F. Herbst Rev. Mod. Phys. **63**, 819 (1991).
- ⁴ For a review, see Y. Hirayama, T. Miyake, K. Hono, JOM 67, 1344 (2015).
- ⁵ M. Matsumoto, H. Akai, Y. Harashima, S. Doi, T. Miyake, J. Appl. Phys. **119**, 213901 (2016).
- ⁶ Y. Toga, M. Matsumoto, S. Miyashita, H. Akai, S. Doi, T. Miyake, A. Sakuma, Phys. Rev. B **94**, 174433 (2016).
- ⁷ H. C. Ku, G. P. Meisner, F. Acker, D. C. Johnston, Solid State Communications **35**, 91 (1980).
- ⁸ S. K. Dhar, S. K. Malik, R. Vijayaraghavan, J. Phys. C: Solid State Phys. **14** L321 (1981).
- ⁹ S. Imada, A. Yamasaki, M. Tsunekawa, A. Higashiya, A. Sekiyama, H. Sugawara, H. Sato, S. Suga, J. Electron Spectroscopy Related Phenomena **156-158**, 436 (2007),
- ¹⁰ http://kkr.issp.u-tokyo.ac.jp
- ¹¹ S. H. Vosko, L. Wilk, and M. Nusair, Can. J. Phys. 58, 1200 (1980).
- ¹² R. Skomski, J. Appl. Phys. **83**, 6724 (1998).
- ¹³ Identification of the position of the 4*f*-electron level was attempted in M. Matsumoto, M.-J. Han, J. Otsuki, S. Y. Savrasov, Phys. Rev. B **82**, 180515 (2010).
- ¹⁴ M. Nishino, Y. Toga, S. Miyashita, H. Akai, A. Sakuma,

spin model.

Having clarified the validity range of the spin model written in terms of localized degrees of freedom for the intrinsically delocalized ferromagnetism of 4f-3d intermetallics, it is hoped that several possibilities for an optimal ferromagnetism for permanent magnet utility can be identified in the middle of subtle interplay between localized and delocalized nature in the *d*-electron state.

ACKNOWLEDGMENTS

This work was supported by Toyota Motor Corporation and the Elements Strategy Initiative Center for Magnetic Materials (ESICMM) under the outsourcing project of the Ministry of Education, Culture, Sports, Science and Technology (MEXT), Japan. Helpful discussions with collaborators in related projects are gratefully acknowledged.

S. Hirosawa, Phys. Rev. B 95, 094429 (2017).

- ¹⁵ Y. Toga, M. Nishino, S. Miyashita, T. Miyake, A. Sakuma, Phys. Rev. B **98**, 054418 (2018).
- ¹⁶ S. C. Westmoreland, R. F. L Evans, G. Hrkac, T. Schrefl, G. T. Zimanyi, M. Winklhofer, N. Sakuma, M. Yano, A. Kato, T. Shoji, A. Manabe, M. Ito, R. W. Chantrell, Scr. Mater. **148**, 56 (2018).
- ¹⁷ H. Tsuchiura, T. Yoshioka, P. Novák, Scr. Mater. **154**, 248 (2018).
- ¹⁸ Q. Gong, M. Yi, R. F. L. Evans, B.-X. Xu, Phys. Rev. B **99**, 214409 (2019).
- ¹⁹ Q. Gong, M. Yi, B.-X. Xu, Phys. Rev. Mater. **3**, 084406 (2019).
- ²⁰ Q. Gong, M. Yi, R. F. L. Evans, O. Gutfleisch, B.-X. Xu, Mater. Res. Lett. 8, 89 (2020).
- ²¹ A. I. Liechtenstein, M. I. Katsnelson, V. P. Antropov, and V. A. Gubanov, J. Mag. Mag. Mater. **67**, 65 (1987).
- ²² R. F. Sabiryanov and S. S. Jaswal, Phys. Rev. Lett. **79**, 155 (1997).
- ²³ Observation of the strong ferromagnetism for Nd₂Fe₁₄B is consistent with the past electronic structure calculation in I. Kitagawa and Y. Asari, Phys, Rev. B **81**, 214408 (2010).
- ²⁴ Y. O. Kvashnin, R. Cardias, A. Szilva, I. Di Marco, M. I. Katsnelson, A. I. Lichtenstein, L. Nordström, A. B. Klautau, and O. Eriksson, Phys. Rev. Lett. **116**, 217202 (2016).
- ²⁵ for a review, see A. V. Andreev, Handbook of Magnetic Materials, Ed. K. H. J. Buschow, Vol. 8, Chapter 2 (1995).
- ²⁶ A. V. Ruban and O. E. Peil, Phys. Rev. B **97**, 174426 (2018).
- ²⁷ J. J. M. Franse and R. J. Radwański, Handbook of Magnetic Materials, Vol. 7, Chapter 5 (1993).