
On Uncensored Mean First-Passage-Time Performance Experiments with Multiwalk in \mathbb{R}^p : a New Stochastic Optimization Algorithm



Summary. A rigorous empirical comparison of two stochastic solvers is important when one of the solvers is a prototype of a new algorithm such as multiwalk (MWA). When searching for global minima in \mathbb{R}^p , the key data structures of MWA include: p rulers with each ruler assigned m marks and a set of p neighborhood matrices of size up to m * (m - 2), where each entry represents absolute values of *pairwise differences* between m marks. Before taking the next step, a controller links the tableau of neighborhood matrices and computes new and improved positions for each of the m marks. The number of columns in each neighborhood matrix is denoted as the *neighborhood radius* $r_n <= m - 2$. Any variant of the DEA (differential evolution algorithm) has an effective population neighborhood of radius not larger than 1. Uncensored first-passage-time performance experiments that vary the neighborhood radius of a MW-solver can thus be readily compared to existing variants of DE-solvers.

This paper considers seven test cases of increasing complexity and demonstrates, under uncensored first-passage-time performance experiments: (1) significant variability in convergence rate for seven DE-based solver configurations, and (2) consistent, monotonic, and significantly faster rate of convergence for the MW-solver prototype as we increase the neighborhood radius from 4 to its maximum value.

NOTE: Unlike the original IEEE publication, this reprint has been typeset in LATEX using the vanilla document class 'article'. This class generates more pages when compared to the 6-page limit of the IEEE original. Please cite the paper as follows: *Franc Brglez. On Uncensored Mean First-Passage-Time Performance Experiments with Multiwalk in* \mathbb{R}^p : a New Stochastic Optimization Algorithm. Invited talk, IEEE Proc. 7th Int. Conf. on Reliability, InfoCom Technologies and Optimization (ICRITO'2018); Aug. 29–31, 2018, Amity University, Noida, India, 2018. For the 6-page download, see https://people.engr.ncsu.edu/brglez/publications/OPUS2-2018-mwR-ICRITO-Brglez.pdf

Throwing Darts and Needles under Four Configurations: the Uncensored Mean First-Passage-Time of Hitting the k Decimal Digits Value of π

https://people.engr.ncsu.edu/brglez/publications/OPUS2-2018-pi-tufte-Brglez.pdf

For on-going work and additional context, see

On Uncensored Global Stochastic Optimization in $\mathbb{R}^p/\mathbb{D}^p$ and Multi-Walk Algorithms under Problem-Specific Tableau Formulations

https://people.engr.ncsu.edu/brglez/publications/OPUS2-2018-mwRD-Brglez-talk.pdf

On Uncensored Mean First-Passage-Time Performance Experiments with Multiwalk in \mathbb{R}^p : a New Stochastic Optimization Algorithm

Franc Brglez Computer Science, NC State University Raleigh, NC 27695, USA brglez@ncsu.edu

Abstract. A rigorous empirical comparison of two stochastic solvers is important when one of the solvers is a prototype of a new algorithm such as multiwalk (MWA). When searching for global minima in \mathbb{R}^p , the key data structures of MWA include: p rulers with each ruler assigned *m* marks and a set of *p* neighborhood *matrices* of size up to m * (m - 2), where each entry represents absolute values of pairwise differences between *m* marks. Before taking the next step, a controller links the tableau of neighborhood matrices and computes new and improved positions for each of the m marks. The number of columns in each neighborhood matrix is denoted as the *neighborhood radius* $r_n <= m - 2$. Any variant of the DEA (differential evolution algorithm) has an effective population neighborhood of radius not larger than 1. Uncensored first-passage-time performance experiments that vary the neighborhood radius of a MWsolver can thus be readily compared to existing variants of DE-solvers.

This paper considers seven test cases of increasing complexity and demonstrates, under uncensored firstpassage-time performance experiments: (1) significant variability in convergence rate for seven DE-based solver configurations, and (2) consistent, monotonic, and significantly faster rate of convergence for the MW-solver prototype as we increase the neighborhood radius from 4 to its maximum value.

I. INTRODUCTION

A rigorous empirical performance comparison of two stochastic solvers is of particular importance when one of the solvers is new and under investigation for potential improvements. The book on *First-Passage Processes* [1] explains that

... first passage underlies many stochastic processes in which the event, such as a dinner date, a chemical reaction, the firing of a neutron, or the triggering of a stock option relies on a variable reaching a specified value *for the first time* ...

In the context of two stochastic solvers, the variable we monitor for reaching a specified value is the *target value* of the objective function. Typically, the target value is also the best-known-value (bkv) since the optimum value may not been proven. If the target value is not an integer, its value is specified by the total number of digits it contains before and after the decimal point. We define the first-passage-time (fpt) stopping criterion for any solver as the *stopping time* of the solver when it returns the target value for the first time. We say that a solver run is *censored* if it stops due to a timeout limit before reaching the target value. In this paper, we compare the performance of two stochastic solvers by repeating the experiment with at least 100 random seeds and evaluate the answer to this question: "what is the uncensored mean time for each solver to reach the same target value?" We say that the comparison is reliable if at least one of the solvers has 0 censored runs.

In contrast, typical computational experiments to rank the performance stochastic optimization solvers are based on a much simpler approach: take *S* solvers, *P* problem instances, N random seeds, run each solver under the stopping criterion of *a fixed runtime limit*. Then, for each solver, tabulate distances from best-knownvalues and related statistics. In [2], most insights are revealed in Figure 2 which tallies successes with 18 solvers over all 100 runs for each of 48 objective functions. Here is a verbatim quote: "A 'success' was defined as a solution less than 0.005 more than the minimum of the objective function between the default bounds." In other words, $bkv \leq a$ solution value < bkv + 0.005. Our experiments with this stopping criterion show that solver rankings become increasingly unreliable as the percentage of censored results increases. This observation is also supported with arguments by statisticians [3]. Under criteria defined in Figure 2, the percentage of censored results ranges from (4800 - 3800)/4800 = 21% to (4800 - 1200)/4800 = 75%. If the error tolerance that defines a 'success' is reduced from 0.005 to 0.0005, the percentage of censored results in Figure 2 is most likely to increase rapidly towards 100%.

In this paper, the concept of first-passage-time and runtime limit is measured in units that are platformindependent: on a granular scale we count the number of objective function evaluations (*probes*). On a higher level, we report the rate of solver convergence towards

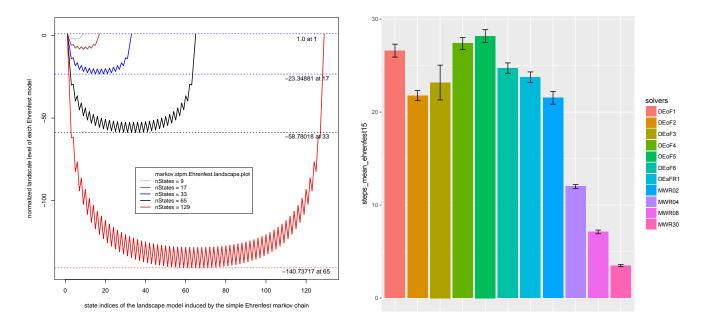


Figure 1: Summary of first-passage-time experiments with the function ehrefest (a model representing $2^{15} + 1 = 32769$ states) and eleven solvers. The first seven solvers implement documented variants of the well-known DE algorithm.

the target value by counting the number of iterations or steps. We replace the value of runtime limit with the value of *iterations/steps limit*.

II. BACKGROUND AND MOTIVATION

In a seminal paper Kac explains the Ehrenfest model of diffusion with an s * s state-transition probability matrix and makes a connection to random walks on graphs [4]. As part of an on-going research to be reported elsewhere, we have transformed this matrix to an objective function ehrenfest(x) defined on the set of integers in the range [1, s]. See Figure 1 for plot of function values for $s \in (9, 17, 33, 65, 129)$. The adjacent bargraph represents a template that summarizes a statistical experiment with sampleSize = 100, reporting the mean values of steps returned by each of 11 solver configurations upon finding the minimum value solution for the function ehrenfest15(x). All parameters relevant to results in this bargraph are summarized in the table below:

OFname	= ehrenfest15	solvers are configured for				
nStates	= 2^15 + 1	first-passage-time stopping				
coordBest	= 16384, 16386	DEoF1, DEoptim, strategy=1				
valueTarget	= -78544.9529	DEoF2, DEoptim, strategy=2				
digitsTarget	= 9	DEoF3, DEoptim, strategy=3				
OFtol	= 5e-04	DEoF4, DEoptim, strategy=4				
rulerMarks	= 32	DEoF5, DEoptim, strategy=5				
agentId	= 1,2,,32	DEoF6, DEoptim, strategy=6				
dither	= 0.01	DEsFR1, simpleDE, restarts, r=1				
neighbRadius	= 2,4,8,30	MWRxx, multiwalk, xx=2,4,8,30				

We briefly explain the solvers and the most important names and values of variables in this table. The first six solvers, DEoF1 to DEoF6 represent six configurations of the same solver DEoptim, readily accessible as an Rpackage [5]. A very useful property of DEoptim is that it accepts a user-defined entry for *valueTarget*, which then allows for implementation of the first-passage-time stopping criterion. Importantly, we must pass the variable *targetDigits* to the objective function so that the value returned by the objective function is 'quantized' with the R-command 'signif'. For example, signif (1234.5789 – 0.0004999, 9) returns 1234.5784 in R-shell.

The solver DEsFR1 is our extension of 'simpleDE' code supplied with the R-package 'adagio' [6]. The code has been extended to support both the first-passage termination criterion as well as *restarts*, matching the capabilities of solver HWR. The most important data structures in HWR are the *ruler*, the *maximum ruler neighborhood*, and the *neighborhood radius*. The number of *marks* in the ruler is equivalent to the *size of population* in DE-based solvers. For details, see Section III.

By default, *valueTarget*, *digitsTarget* represent the bestknown-value of the objective function, expressed with 9 digits. In the spirit of [8], we maintain digitsTarget = 9 for each valueTarget associated with each objective function and with each solver.

The consistent performance of the four multiwalk solver configurations HWRxx is a great motivator to review its details in the next section. As we increase the In mathematics, a ruler is a set of marks in \mathbb{R} or \mathbb{Z} . A function such as ehrenfest4 in Figure 1 is defined on the range $[1, 2^4 + 1 = 17]$. In this example we choose a ruler with 6 marks. For illustration we choose all initial marks as integers (1, 2, 4, 10, 12, 17), relating them as close as possible to the familiar optimal Golomb ruler with 6 marks [7]. A very important data structure for the MW algorithm is the *maximum ruler neighborhood*, illustrated below: we create it by first constructing the adjacent *ruler difference matrix* with all pairs of marks in the ruler.

ru	ler =	= (1	, 2,	4,	10,	12, 17)				
	ruler difference matrix						ruler neighborhood			
	[1]	[2]	[3]	[4]	[5]	[6]	[1]	[2]	[3]	[4]
1	NA	2	4	10	12	17	2	4	10	12
2	4	NA	3	9	11	16	3	9	11	16
3	4	3	NA	7	9	14	3	7	9	14
4	10	9	7	NA	3	8	9	7	3	8
5	12	11	9	3	NA	6	11	9	3	6
6	17	16	14	8	6	NA	16	14	8	6

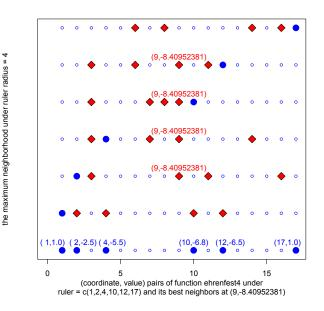


Figure 2: A ruler with 6 marks and its maximum neighborhood under ruler radius of 4. For the initial ruler = (1,2,4,10,12,17), the MW solver finds the minimum value of function ehrenfest4 in a single step. With population size of 6, DE solvers cannot solve this instance in thousands of steps. However, very rarely, a DE solver has found a solution under 500 steps!

neighborhood radius from 2 to the maximum of 30, the mean number of steps reduces from 21.5 to 3.5!

For DE-based solvers, the best best mean value of 21.77 steps is returned by solver DEoF2 under the strategy=2 configuration. The increase in standard error observed for solver DEoF3 is due to a single run that has been censored at 200 steps. The next best mean value of 23.75 steps is returned by solver DEsF1, our extension of 'simpleDE' code supplied with the R-package 'adagio' [6]. The bargraph in Figure 1 is a template for the harder test functions introduced in Figure 5.

III. THE MULTI-WALK ALGORITHM (MWA)

To outline the intuition that underlies the multi-walk algorithm without loss of generality, we use a simple example of search for the minimum of the function ehrenfest(x) in Figure 1. The function ehrenfest4(x) is defined on the range [1,17]: we select randomly 4 points in this range, say 4,12,10,2. The choice of integers is for simplicity only. By combining the two end points from the range and the four random points into an ordered arrangement of m = 6 marks, we construct the *ruler*:

$$ruler = (1, 2, 4, 10, 12, 17)$$

Next, we consider a complete graph with m = 6 vertices and m * (m - 1) = 30 edges, where marks serve as coordinates for each vertex. We define weight of

each edge as the absolute value of differences between each pair of marks. The resulting structure is called the *ruler difference matrix*, shown in Figure 2. Creating this matrix is only an intermediate step, what we need is the *ruler neighborhood matrix* next to it: it has m = 6rows and m - 2 columns. The number of columns in each neighborhood matrix is denoted as *neighborhood radius* $r_n <= m - 2$. The red marks in the adjacent plot represent coordinate positions of difference in the ruler neighborhood matrix. Moreover, the ruler coordinates at the bottom of this plot are presented as (coordinate,value) pairs where each value is computed by evaluating the function ehrenfest4(x). Since, for this function, valueTarget=-8.40952381, the pair (9,-8.40952381) is the solution found by this search already on step=1.

For steps s = 0, 1, 2, ..., the multi-walk can be formulated recursively:

$$(\mathcal{R}^{s+1}, \mathcal{F}^{s+1}) = \Psi(\mathcal{R}^s, \mathcal{F}^s, \mathcal{RN}^s)$$

 \mathcal{R} the matrix of ruler coordinates

 \mathcal{F} the matrix of objective function values

 \mathcal{RN} the ruler neighborhood matrix

 Ψ the R-based implementation in Figure 3

The implementation of *MWA* in Figure 3 has two main parts: the left column implements MW without the support for random restart, the column on the right implements MWR which supports a random restart. At the bottom of the column on the right, we show a snip-

```
1 MWR = function(OFname, pLB, pUB, rulerMarks, valueTarget,
                                                                        1 MWR = function(OFname, pLB, pUB, rulerMarks, valueTarget,
                                                                                digitsTarget, stepsLmt, dither, seed, plateauLmt, ...)
        digitsTarget, stepsLmt, dither, seed, ...)
                                                                        2
2
                                                                        3 {
3 {
                                                                        4 fun = match.fun(OFname)
4
   fun = match.fun(OFname)
                                                                            m = rulerMarks ;# number of ruler marks
   m = rulerMarks ;# number of ruler marks
                                                                        5
5
                                                                        6
                                                                                = length(pLB) ;# number of rulers
       = length(pLB) ;# number of rulers
                                                                            р
6
   р
                                                                               = OF$neighbRadius
                                                                        7
                                                                            W
7
       = OF$neighbRadius
    w
                                                                            neighbSize = m*p*w ; neighbRadius = w
   neighbSize = m*p*w ; neighbRadius = w
                                                                        8
                                                                            L = matrix(rep(pLB,each=m), nrow=m, ncol=p)
    L = matrix(rep(pLB,each=m), nrow=m, ncol= p)
                                                                        9
                                                                        10
                                                                            U = matrix(rep(pUB,each=m), nrow=m, ncol=p)
    U = matrix(rep(pUB,each=m), nrow=m, ncol= p)
10
                                                                        11
                                                                            restarts = -1; steps = 0
11
                                                                        12
12
    set.seed(seed) :# initialize RNG
                                                                            while(TRUE) { ;# count restarts
    R = matrix(runif(m*p), nrow=m, ncol=p)
                                                                        13
13
                                                                              restarts = restarts + 1
14
    R = L + R * (U - L) ; R[1,] = pLB ; R[m,] = pUB
                                                                        14
                                                                              set.seed(seed) ;# initialize RNG
                                                                        15
   F = NULL
15
    for (i in 1:m) \{F = c(F, fun(R[i,]))\}
                                                                        16
                                                                              R = matrix(runif(m*p), nrow=m, ncol=p)
16
                                                                              R = L + R * (U - L); R[1,]=pLB; R[m,]=pUB
    Rnext = R ; probes = OF$probes
                                                                        17
17
    valueBest = Inf ; steps = 0
                                                                        18
                                                                              F = NULL; for (i in 1:m) {F = c(F, fun(R[i,]))}
18
                                                                              iMin = which.min(F)
                                                                        19
19
                                                                              errPrev = F[iMin] - valueTarget
    while (TRUE) { ;# count steps
                                                                        20
20
                                                                              Rnext = R ; probes = OF$probes
                                                                        21
21
      steps = steps + 1
      if (neighbRadius == m-2) {
                                                                        22
                                                                              valueBest = Inf ; steps2 = 0 ; plateauCnt = 0
22
        neighbors = ruler_neighborhood_eval(
                                                                        23
23
                                                                              while (TRUE) { :# count steps
                                                                        24
                    R,p,OFname,dither)
24
                                                                        25
                                                                                steps2 = steps2 + 11
25
     } else {
                                                                                if (neighbRadius == m-2) {
26
        neighbors = ruler_neighborhood_eval_rand(
                                                                        26
                                                                        27
                                                                                  neighbors = ruler_neighborhood_eval(
27
                    R,p,neighbRadius,OFname,dither)
                                                                        28
                                                                                              R,p,OFname,dither)
      7
28
                                                                                } else {
      probes = OF$probes
                                                                        29
29
                                                                        30
                                                                                  neighbors = ruler_neighborhood_eval_rand(
      for (i in 1:m) {
30
                                                                                               R,p,neighbRadius,OFname,dither)
                                                                        31
31
        ci = neighbors$Rnext[i,]
                                                                                }
        fi = neighbors$Fnext[i]
                                                                        32
32
                                                                                probes = OF$probes
                                                                        33
33
        if (fi < F[i]) {
                                                                                for (i in 1:m) {
                                                                        34
         Rnext[i,] = ci ; F[i] = fi
34
                                                                                  ci = neighbors$Rnext[i,]
        }
                                                                        35
35
                                                                                  fi = neighbors$Fnext[i]
                                                                        36
        if (fi < valueBest) {</pre>
36
                                                                                  if (fi < F[i]) {
                                                                        37
37
          coordBest = ci
                                                                                    Rnext[i,] = ci ; F[i] = fi
          valueBest = signif(fi, digitsTarget)
                                                                        38
38
39
        }
                                                                        39
                                                                                  }
      7
                                                                        40
                                                                                  if (fi < valueBest) {
40
                                                                                    coordBest = ci
      R = Rnext
                                                                        41
41
                                                                                     valueBest = signif(fi, digitsTarget)
                                                                        42
42
      if (valueBest == valueTarget) {
                                                                                  }
                                                                        43
43
       isCensored = FALSE ; break
                                                                                }
                                                                        44
44
                                                                        45
                                                                                R = Rnext ; error = valueBest - valueTarget
45
      if (steps
                    >= stepsLmt)
                                     ſ
                                                                                if (error == 0) {isCensored = FALSE ; break}
        isCensored = TRUE ; break
                                                                        46
46
                                                                        47
                                                                                if (error >= errPrev) {
      ŀ
47
                                                                                  # no reduction of error
   } # end steps
                                                                        48
48
    agentId = which.min(F)
                                                                        49
                                                                                  plateauCnt = plateauCnt + 1
49
                                                                                } else {
    return(c(coordBest,valueBest,agentId,steps, ...))
                                                                        50
50
                                                                        51
                                                                                  # error reducing step; reset plateauCnt
51 }
                                                                                  plateauCnt = 0 ; errPrev = error
                                                                        52
                                                                                }
                                                                        53
    In our 'DEfpt/DEfptR' prototypes, 'ci, fi' are
1
                                                                                if (plateauCnt == plateauLmt) {
                                                                        54
    based on expressions from original code 'simpleDE'
2
                                                                                  isCensored = TRUE ; break ;# and restart
                                                                        55
    below, with 'isConfined = TRUE' and 'rDE = 1.0':
3
                                                                                }
                                                                        56
                                                                        57
                                                                                if (steps2 >= stepsLmt) {isCensored=TRUE ; break}
5
      for (i in 1:m) {
                                                                              } # end steps2
                                                                        58
        ii = sample(1:m, 3)
6
                                                                        59
                                                                              steps = steps + steps2
        ci = R[ii[1],] + rDE*(R[ii[2],] - R[ii[3],])
7
                                                                              agentId = which.min(F)
                                                                        60
        if (isConfined) {
8
                                                                              if (!isCensored)
                                                                                                      {break}
                                                                        61
9
          if (any(ci < pLB) || any(ci > pUB)) {
                                                                              if (steps >= stepsLmt) {isCensored=TRUE ; break}
                                                                        62
            ci = pLB + runif(p)*(pUB - pLB)
10
                                                                        63
         }
11
                                                                              # new seed for the next restart
                                                                        64
       }
12
                                                                                seed = round(0.5 + 1e9*runif(1))
                                                                        65
13
        fi = fun(ci)
                                                                              } # end restarts
                                                                        66
14
       ...
                                                                              return(c(coordBest,valueBest,agentId,steps, ...))
                                                                        67
15
                                                                        68 }
16
```

Figure 3: An fpt implementation of the multi-walk algorithm (MWA without/with restarts (MW/MWR) and a snippet from DEfptR.

pet of the original code from [6]. A statement agentId = which.min(F) is contained in both MW and MWR. This statement accesses the value of not only *valueBest* of the objective function but also *agentId* as a number from the range [1, *m*]; a number reported as the index of the mark that reaches *valueTarget*. See Figure 4.

There are traces of four walks in Figure 4. The MW-solver engaged a ruler with 32 marks and *a radius of*

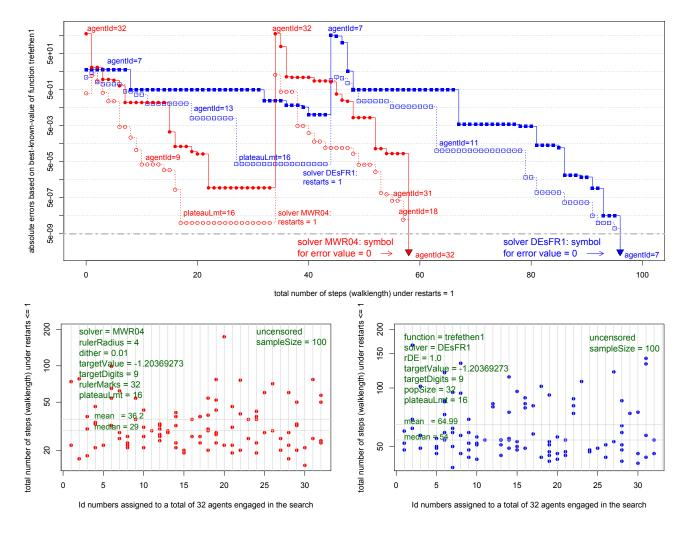


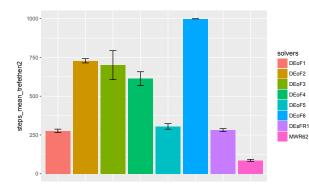
Figure 4: Walks controlled by two solvers, MWR04 and DEsFR1. Each ruler mark is assigned an agentId. Walks with dotted lines are controlled by the value of plateauLmt. Solid line associates with walk and agentId that reaches the valueTarget first.

4, i.e. only 4 neighbors (from the maximum of 30) are considered as candidates for the next step. Since agentId=32 is the first to reach the target value on step=59, the walk with solid line reports its position for the full duration of the walk. We have a similar arrangement for DE-solver where agentId=7 is the first to reach the same target value, but now on step=95.

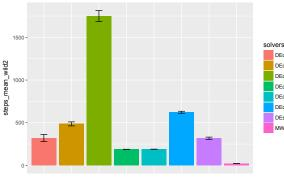
Results in Figures 2 and 4 support our intuition that underlies the multiwalk algorithm. By associating the ruler-based coordinates with differences of such coordinates creates the global neighborhood as the key to accelerating the convergence of *MWA*. The most significant observation we make about the experimental results in Figure 4 is this: a neighborhood with a radius of only 4 (from a maximum of 30) reduces the number of steps from the mean value of 64.99 for the DE-solver to 36.2 for the MW-solver. The best choices of parameters such as *dither* that adds a controlled amount of noise to each entry in the neighborhood matrix (default is at 1% or less), and the *tableauLmt* (default is the number of marks in each ruler) to control restarts, will be discussed elsewhere.

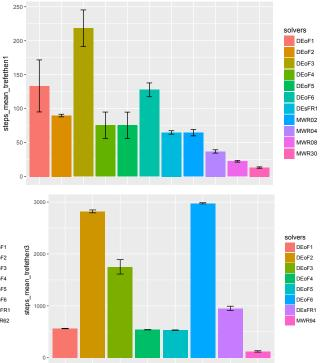
IV. EXPERIMENTS AND COMPARARISONS

For a summary of first-passage-time experiments with eight solvers and two groups of three hard-to-solve functions, see Figure 5. The number of rulers associated with each function increases from 1 to 3. Function wild1 is from [5], functions trefethen2, trefethen3 are from [8]. trefethen1, best DE-solver = DEsFR1: steps_mean = 64.99 trefethen1, best MW-solver = MWR30: steps_mean = 13.33 trefethen1, best DE/MW = 64.99/13.33 = 4.88 trefethen2, best DE-solver = DEsFR1: steps_mean = 281.38 trefethen2, best MW-solver = MWR30: steps_mean = 86.36 trefethen3, best DE/MW = 281.38/86.36 = 3.25 trefethen3, best DE-solver = DEsFR1: steps_mean = 532.15 trefethen3, best MW-solver = MWR30: steps_mean = 121.34 trefethen3, best DE/MW = 532.15/121.34 = 4.39 most outlier bars are heavily censored!



wild1, best DE-solver = DEoF5: steps_mean = 68.47 wild1, best MW-solver = MWR30: steps_mean = 20.83 wild1, best DE/MW = 68.47/20.83 = 4.15 wild2, best DE-solver = DEsFR1: steps_mean = 188.49 wild2, best MW-solver = MWR30: steps_mean = 21.0 wild2, best DE/MW = 188.49/21.0 = 8.98 wild3, best DE-solver = DEsFR1: steps_mean = 532.15 wild3, best DE-solver = MWR30: steps_mean = 17.87 wild3, best DE/MW = 532.15/17.87 = 29.8 most outlier bars are heavily censored!





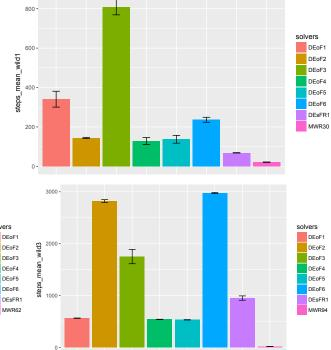


Figure 5: Summary of first-passage-time experiments with eight solvers and two groups of three hard-to-solve functions: trefethen1, trefethen2, trefethen3 and wild1, wild2, wild3. The number of rulers associated with each function increases from 1 to 3. The first seven solvers implement documented variants of the well-known DE algorithm described in the table under Figure 1. The last solver, MWR, is described in Section III and Figure 3.

V. SUMMARY AND FUTURE WORK

We expect to observe consistent and improved rate of convergence with MW-solvers also for other hard test instances in continuous domain. As we increase the neighborhood radius, the increasing cost of computing the neighborhood matrix can be balanced with a parallel implementation.

An adaptation of multiwalk concepts to hard problems in discrete domains will likely accelerate the convergence rate in comparison with the current state-ofthe-art stochastic solvers such as reported in [9], [10], and [11].

Acknowledgements. The solver DEoptim [5] provided a robust foundation which we could not do without. The elegance of simpleDE under [6] is a model for our implementation. Suggestions from Dr. Larry Nevin are much appreciated.

References

- [1] Sidney Redner. *A Guide to First-Passage Processes*. Cambridge University Press, 2001.
- [2] Katharine Mullen. Continuous Global Optimization in R. Journal of Statistical Software, Articles, 60(6):1–45, 2014.
- [3] Pranab Kumar Sen. Censoring in Theory and Practice: Statistical Perspectives and Controversies. *Institute of Mathematical Statistics, Analysis of Censored Data*, 27:177–192, 1995.
- [4] Mark Kac. Random walk and the theory of Brownian motion. *The American Mathematical Monthly*, 54(7P1):369–391, 1947.

- [5] Mullen, K.M, Ardia, D., Gil, D., Windover, D., Cline, J. DEoptim: An R Package for Global Optimization by Differential Evolution. *Journal of Statistical Software*. URL http://www.jstatsoft.org/v40/i06/, 40(6)(1–26), 2011.
- [6] Hans Werner Borchers. Package 'adagio': Discrete and Global Optimization Routines. https://cran.rproject.org/package=adagio, 2018.
- [7] Wikipedia. Golomb Ruler. Published under http: //en.wikipedia.org/wiki/Golomb_ruler, 2018.
- [8] Folkmar Bornemann, Dirk Laurie, Stan Wagon, and Jorg Waldvogel. The SIAM 100-digit challenge: a study in high-accuracy numerical computing, volume 86. SIAM, 2004.
- [9] Franc Brglez. Self-Avoiding Walks across n-Dimensional Dice and Combinatorial Optimization: An Introduction. *Informacije MIDEM, English Edition, https://arxiv.org/abs/1309.7508,* 44(1):53–68, 2014.
- [10] Borko Bošković, Franc Brglez, and Janez Brest. Low-Autocorrelation Binary Sequences: On Improved Merit Factors and Runtime Predictions to Achieve Them. *Applied Soft Computing Journal – Elsevier*, 2017.
- [11] Franc Brglez, Borko Bošković, and Janez Brest. On Asymptotic Complexity of the Optimum Golomb Ruler Problem: From Established Stochastic Methods to Self-Avoiding Walks. Proceedings of the IEEE Congress on Evolutionary Computation, June 5-8, Donostia – San Sebastian, Spain, 2017. For a reprint, see https://people.engr.ncsu.edu/ brglez/publications.html.