

Baryonic or quarkyonic matter?

Owe Philipsen*, Jonas Scheunert

Institut für Theoretische Physik, Goethe-Universität Frankfurt am Main Max-von-Laue-Str. 1, 60438 Frankfurt am Main, Germany E-mail: philipsen, scheunert@th.physik.uni-frankfurt.de

During the last years it has become possible to address the cold and dense regime of QCD directly for sufficiently heavy quarks, where combined strong coupling and hopping expansions are convergent and a 3d effective theory can be derived, which allows to control the sign problem either in simulations or by fully analytic calculations. In this contribution we review the effective theory and study the N_c -dependence of the nuclear liquid gas transition, as well as the equation of state of baryonic matter in the strong coupling limit. We find the transition to become more strongly first order with growing N_c , suggesting that in the large N_c limit its critical endpoint moves to high temperatures to connect with the deconfinement transition. Furthermore, to leading and next-to-leading order in the strong coupling and hopping expansions, respectively, the pressure is found to scale as $p \sim N_c$. This suggests that baryonic and quarkyonic matter might be the same at nuclear densities. Further work is needed to see whether this result is stable under gauge corrections.

XIII Quark Confinement and the Hadron Spectrum - Confinement2018 31 July - 6 August 2018 Maynooth University, Ireland

*Speaker.

1. Introduction

The QCD phase diagram plays a key role for various fields of current research in particle physics, heavy ion collisions and nuclear astrophysics. Unfortunately, because of its complex action, i.e. the "sign problem", lattice QCD with finite chemical potential for baryon number defies Monte Carlo simulations and most of the phase diagram remains unknown. Only the low density sector with $\mu = \mu_B/3 \lesssim T$ is accessible with controlled approximate methods to circumvent this problem [1]. No sign of criticality is found there, and the transition from the hadronic to the quark gluon plasma phase proceeds by an analytic crossover. This is in accord with the results of other non-perturbative methods applied in the continuum, such as Dyson-Schwinger equations [2]. This situation motivates the development of effective lattice theories, whose sign problem can be overcome by algorithmic means or by altogether analytical treatment, such that also the interesting cold and dense region can be addressed. Here we briefly review such an approach and then discuss its extension to QCD with a general number of colours, N_c . This will allow us to establish contact with interesting conjectures about the QCD phase diagram based on a large N_c analysis, in particular the possible existence of a quarkyonic phase [3]. For an early discussion of the (T, μ, N_c) phase diagram using various models and arguments, see [4].

2. An effective lattice theory for QCD with heavy quarks

Starting point is lattice QCD with the standard Wilson action. Finite temperature gets implemented by a compact euclidean time dimension with N_{τ} slices, $T = 1/(aN_{\tau})$, with (anti-)periodic boundary conditions for (fermions) bosons. An effective theory in terms of temporal links only is obtained after integrating over the quark fields and gauge links in spatial directions in the partition function,

$$Z = \int DU_0 DU_i \det Q \ e^{-S_g[U]} \equiv \int DU_0 \ e^{-S_{eff}[U_0]} = \int DW \ e^{-S_{eff}[W]} \ . \tag{2.1}$$

With the spatial links gone, the effective action depends on the temporal links only via Wilson lines closing through the periodic boundary, or Polyakov loops,

$$W(\mathbf{x}) = \prod_{\tau=1}^{N_{\tau}} U_0(\mathbf{x}, \tau), \quad L(\mathbf{x}) = \text{Tr}W(\mathbf{x}).$$
 (2.2)

This effective action is unique and exact. The integration over spatial links causes long-range interactions of Polyakov loops at all distances and to all powers so that in practice truncations are necessary. For non-perturbative ways to define and determine truncated theories, see [5, 6, 7, 8]. Here, we expand the path integral in a combined character and hopping expansion, with interaction terms ordered according to their leading powers in the coefficient of the fundamental character u and the hopping parameter κ ,

$$u(\beta) = \frac{\beta}{18} + \frac{\beta^2}{216} + \dots < 1, \qquad \kappa = \frac{1}{2am_q + 8}.$$
 (2.3)

The dependence of u on the lattice gauge coupling $\beta = 2N_c/g^2$ is known to arbitrary precision, and u is always smaller than one for finite β -values. Since the hopping expansion is in inverse quark

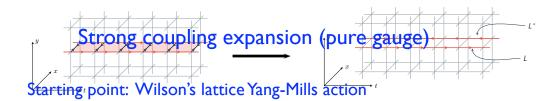


Abbildung 1: Integrating over spatial links transforms the slice of lattice action into a nearest neighbour interaction of a Polyakov loop and the neighbouring conjugate Polyakov loop.

mass, the effective theory to low orders is valid for heavy quarks only. Both expansions result in convergent series within a finite radius of convergence. Truncating these at some finite order, the integration over the spatial gauge links can be performed analytically to provide a closed expression for the effective theory.

The procedure is illustrated for the leading order term of the pure gauge action in Fig. 1. Integrating over the spatial links of a chain of plaquettes along the temporal direction results in

$$e^{S_{\text{eff}}^{(1)}} = \lambda_1(u, N_{\tau}) \sum_{\langle \mathbf{x} \mathbf{y} \rangle} (L_{\mathbf{x}} L_{\mathbf{y}}^* + L_{\mathbf{x}}^* L_{\mathbf{y}}) , \qquad \lambda_1(u, N_{\tau}) = u^{N_{\tau}} [1 + \dots] .$$
 (2.4)

To leading order every plaquette contributes one factor of u [9]. Higher orders consist in deforming the surface by cubic extensions into the other dimensions and, together with a resummation leading to a logarithmic action and sub-leading couplings, can be found in [10]. Going via an effective action results in a resummation to all powers with better convergence properties compared to a direct series expansion of thermodynamic observables as in [11, 12]. Since the Polyakov loop $L(\mathbf{x})$ contains the length N_{τ} of the temporal lattice extent implicitly, the effective theory is three-dimensional. Note that this representation of a 4d Yang-Mills theory by a 3d centre-symmetric effective theory is the basis for the Svetitsky-Yaffe conjecture [13].

Including the quark determinant via the hopping expansion introduces centre symmetry breaking terms and additional effective couplings h_i [14],

$$-S_{\text{eff}} = \sum_{i=1}^{\infty} \lambda_i(u, \kappa, N_{\tau}) S_i^s - 2N_f \sum_{i=1}^{\infty} \left[h_i(u, \kappa, \mu, N_{\tau}) S_i^a + \bar{h}_i(u, \kappa, \mu, N_{\tau}) S_i^{a, \dagger} \right] . \tag{2.5}$$

The λ_i are defined as the effective couplings of the Z(3)-symmetric terms S_i^s , whereas the h_i multiply the asymmetric terms S_i^a . In particular, h_1, \bar{h}_1 are the coefficients of L, L^* , respectively, and to leading order correspond to the fugacity of the quarks and anti-quarks,

$$h_1 = (2\kappa e^{a\mu})^{N_{\tau}}(1+\ldots) = e^{\frac{\mu-m}{T}}(1+\ldots), \quad \bar{h}_1 = (2\kappa e^{-a\mu})^{N_{\tau}}(1+\ldots) = e^{-\frac{\mu+m}{T}}(1+\ldots)$$
 (2.6)

with $m = -\ln(2\kappa)$ the leading order constituent quark mass in a baryon, while $h_2 = \kappa^2 N_\tau / N_c (1 + \dots)$ is the leading order coefficient of an $L_x L_y$ interaction term. As an example, we give the partition

function including just these simplest interactions,

$$Z = \int DW \prod_{\langle \mathbf{x}, \mathbf{y} \rangle} \left[1 + \lambda (L_{\mathbf{x}} L_{\mathbf{y}}^* + L_{\mathbf{x}}^* L_{\mathbf{y}}) \right]$$

$$\times \prod_{\mathbf{x}} \left[1 + h_1 L_{\mathbf{x}} + h_1^2 L_{\mathbf{x}}^* + h_1^3 \right]^{2N_f} \left[1 + \bar{h}_1 L_{\mathbf{x}}^* + \bar{h}_1^2 L_{\mathbf{x}} + \bar{h}_1^3 \right]^{2N_f}$$

$$\times \prod_{\langle \mathbf{x}, \mathbf{y} \rangle} \left(1 - 2h_2 \left(\operatorname{Tr} \frac{h_1 W_{\mathbf{x}}}{1 + h_1 W_{\mathbf{x}}} - \operatorname{Tr} \frac{\bar{h}_1 W_{\mathbf{x}}^{\dagger}}{1 + \bar{h}_1 W_{\mathbf{x}}} \right) \left(\operatorname{Tr} \frac{h_1 W_{\mathbf{y}}}{1 + h_1 W_{\mathbf{y}}} - \operatorname{Tr} \frac{\bar{h}_1 W_{\mathbf{y}}^{\dagger}}{1 + \bar{h}_1 W_{\mathbf{y}}} \right) \right) \times \dots$$

$$(2.7)$$

In this expression the first line comes from the pure gauge sector, the second line is the exact static determinant and the third line the leading correction from spatial quark hops. This partition function has a weak sign problem and can be simulated with either reweighting or complex Langevin methods [14, 15]. Since the effective couplings are expressed by powers of expansion parameters they are themselves small, so the theory can be treated by linked-cluster expansion methods known from statistical physics [16], with results in perfect agreement with the numerical ones. In this way, full control over the sign problem is achieved.

2.1 The deconfinement transition at zero and finite density

In full lattice QCD, for any choice of N_{τ} , there are critical couplings $\beta_c(N_{\tau})$, $\kappa_c(N_{\tau})$ marking the deconfinement transition at finite temperature. These critical values represent non-analyticities in the thermodynamic functions, and hence limit the radius of convergence for the respective series expansions. The effective theory thus gives a valid description of the confined phase only. Nevertheless, it can be used to find the location of phase transitions. In the effective theory, the deconfinement transition is represented as spontaneous centre symmetry breaking at some configuration of critical couplings $\lambda_{i,c} = \lambda_i(u_c, \kappa_c, N_{\tau})$, $h_{i,c}(u_c, \kappa_c, N_{\tau})$. The values of these can be determined by cheap numerical simulations of the effective theory. Inversion of the effective couplings as functions of the QCD couplings then gives predictions for $\beta_c(N_{\tau})$, $\kappa_c(N_{\tau})$, which can be compared with the results from full QCD simulations.

For SU(3)-Yang-Mills theory, the simplest effective theory with only a nearest neighbour coupling correctly reproduces the order of the deconfinement transition to be 3d Ising for SU(2) and first-order for SU(3). Moreover, the predicted $\beta_c(N_\tau)$ are within 10% of the true values for $N_\tau \in [2,16]$ [10]. For QCD with heavy quarks, the explicit centre symmetry breaking weakens the first-order phase transition until it ends in a second-order critical point at some critical quark mass. For the simplest effective theory including only the static determinant, the predicted κ_c agrees to better than 10% with full QCD simulations on $N_\tau = 4$ [14], finer lattices are not available at present.

After successful comparison with the full 4d theory, one can switch on a finite chemical potential and study how the finite temperature deconfinement transition changes. This gives predictions for the phase diagram of QCD with heavy quarks that are unavailable from full lattice QCD simulations.

The resulting phase diagram is shown in Fig. 2. The first-order deconfinement transition is weakened by a real chemical potential and disappears in a critical end point, which has been calculated as a function of pion mass [14]. This qualitative behaviour of the phase transition is reproduced by continuum studies using a Polyakov loop model [17] and in the functional renormalisation group approach [18].

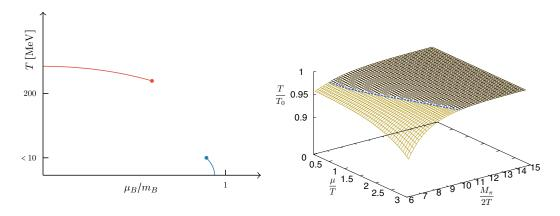


Abbildung 2: Left: Qualitative phase diagram for QCD with very heavy quarks. Right: Phase diagram for $N_f = 2, N_\tau = 6$ from the 3d effective theory [14].

3. The cold and dense regime

The most difficult region to address is that of cold and dense QCD, since the sign problem grows exponentially with μ/T . In order to understand the qualitative features of this region, it is instructive to consider the strong coupling ($\beta = 0$) limit of the effective theory with a static quark determinant only. In this case the partition function factorises into one-site integrals which can be solved analytically. In the zero temperature limit, mesonic contributions are exponentially suppressed by chemical potential and for $N_f = 1$ we have [19, 15]

$$Z(\beta = 0) \xrightarrow{T \to 0} z_0^V$$
 with $z_0 = 1 + 4h_1^3 + h_1^6$, $h_1 = (2\kappa e^{a\mu})^{N_{\tau}} = e^{(m-\mu)/T}$. (3.1)

Note that this corresponds to a free baryon gas with two species. With one quark flavour only, there are no nucleons and the first prefactor indicates a spin 3/2 quadruplet of Δ 's whereas the second term is a spin 0 six quark state or di-baryon. The quark number density is now easily evaluated

$$n = \frac{T}{V} \frac{\partial}{\partial \mu} \ln Z = \frac{1}{a^3} \frac{4N_c h_1^{N_c} + 2N_c h_1^{2N_c}}{1 + 4h_1^{N_c} + h_1^{2N_c}}, \quad \lim_{T \to 0} a^3 n = \begin{cases} 0, & \mu < m \\ 2N_c, & \mu > m \end{cases}, \tag{3.2}$$

and at zero temperature exhibits a discontinuity when the quark chemical potential equals the constituent mass m. This reflects the "silver blaze" property of QCD, i.e. the fact that the baryon number stays zero for small μ even though the partition function explicitly depends on it [20]. Once the baryon chemical potential $\mu_B = 3\mu$ is large enough to make a baryon ($m_B = 3m$ in the static strong coupling limit), a discontinuous phase transition to a saturated baryon crystal takes place. Note that saturation density here is $2N_c$ quarks per flavour and lattice site and reflects the Pauli principle. This is clearly a discretisation effect that has to disappear in the continuum limit.

In the case of two flavours the corresponding expression for the free gas of baryons reads

$$z_0 = (1 + 4h_d^3 + h_d^6) + (6h_d^2 + 4h_d^5)h_u + (6h_d + 10h_d^4)h_u^2 + (4 + 20h_d^3 + 4h_d^6)h_u^3 + (10h_d^2 + 6h_d^5)h_u^4 + (4h_d + 6h_d^4)h_u^5 + (1 + 4h_d^3 + h_d^6)h_u^6,$$
(3.3)

where we have now distinguished between the h_1 coupling for the u- and d-quarks. In this case we easily identify in addition the spin 1/2 nucleons as well has many other baryonic multi-quark

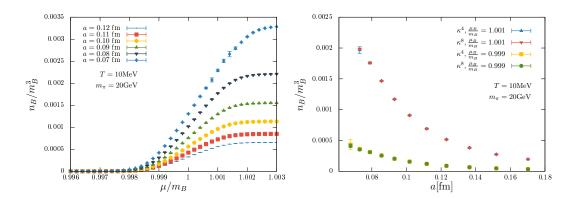


Abbildung 3: Left: Baryon density in continuum units for various lattice spacings. Right: Continuum approach of the baryon density for fixed chemical potentials. From [16].

states with their correct spin degeneracy. A similar result is obtained for mesons if we instead consider an isospin chemical potential in the low temperature limit [15]. Remarkably, the entire spin-flavour-structure of the QCD bound states is obtained in this simple limit.

When corrections are taken into account, the step function transition gets smeared out. With suffiently many corrections at hand, also the lattice spacing can be varied and the approach to the continuum can be studied, as in Fig. 3, which is an analytic evaluation through orders $u^5 \kappa^8$ for a sufficiently heavy quark mass to reach the continuum with the calculated orders [16]. On the left we see how the lattice saturation of the baryon density, when plotted in physical units, grows with decreasing lattice spacing and disappears in the continuum. At the same time, the plot illustrates the enormous difficulties for a continuum limit, even when there is no sign problem: because of the artefact of lattice saturation, a continuum extrapolation as in Fig. 3 (right) is rapidly harder to control with increasing density. Higher densities require finer lattices, $a \ll \mu^{-1}$.

Despite these difficulties, the calculations do reproduce features of continuum physics and give important insights. With interactions, the onset transition is shifted to slightly smaller chemical potentials, as expected for a weak attractive interaction between baryons causing their condensation. Further, the onset transition in the figure is a smooth crossover and not a first-order transition as expected for sufficiently low temperatures and physical quark masses. The reason for this behaviour is indeed the large quark mass. At zero temperature the binding energy per baryon in units of the lowest baryon mass can be extracted from the following thermodynamic quantity, which to leading order is proportional to κ^2 and therefore decreases with growing quark masses,

$$\varepsilon = \frac{e - n_B m_B}{n_B m_B} = -\frac{4}{3} \frac{1}{a^3 n_B} \left(\frac{6h_1^3 + 3h_1^6}{z_0} \right)^2 \kappa^2 + \dots$$
 (3.4)

The binding energy per nucleon sets the scale for the temperature of the critical endpoint of the nuclear liquid gas transition, above which the nuclear "liquid" has completely evaporated. Indeed, calculations for large values of κ confirm that the liquid gas transition becomes first order at large N_{τ} (low T) and crossover at lower N_{τ} (higher T), implying the presence of a critical endpoint [15]. Thus, our effective lattice theory derived from QCD shows all qualitative features of the physical nuclear liquid gas transition.

4. QCD for large N_c

Since we have analytic control, both over the derivation as well as the evaluation of the effective theory, it is intriguing to investigate what happens when the number of colours N_c is varied and made large. In particular, we wish to explore possible contact to the large N_c considerations leading to the prediction of quarkyonic matter [3].

There is a lot of interesting literature on QCD at large N_c which we are unable to represent properly. Here we just summarise the most essential features, most of them established in the early works [21, 22]. The limit of large N_c of $SU(N_c)$ -QCD is defined by

$$N_c \to \infty$$
 with $g^2 N_c = \text{const.}$ (4.1)

In this case the theory has the following properties:

- Quark loops in Feynman diagrams are suppressed by N_c^{-1}
- Non-planar Feynman diagrams are suppressed by N_c^{-2}
- Mesons are free; the leading corrections are cubic interactions $\sim N_c^{-1/2}$ and quartic interactions $\sim N_c^{-1}$
- Meson masses are $\sim \Lambda_{QCD}$
- Baryons consist of N_c quarks, baryon masses are $\sim N_c \Lambda_{OCD}$
- Baryon interactions are $\sim N_c$

The authors of [3] used these and various other ingredients to draw conclusions for the QCD phase diagram. Fig. 4 (left) shows the phase diagram in the large N_c limit. With quark loops suppressed, the phase boundary of the deconfinement transition is unaffected by chemical potential, forming a horizontal line. Statistical mechanics then says that in the hadronic, low density phase, the baryonic contribution to the pressure is exponentially suppressed with their mass, so $p \sim N_c^0$ there. In the plasma phase perturbation theory tells us that $p \sim N_c^2$. In [3] similar arguments for large μ suggest that at low temperatures and $\mu_B > m_B$, the pressure scales as $p \sim N_c$. The authors termed this phase "quarkyonic", since it shows both quark-like and baryon-like aspects, for details we refer to the literature. Here we are interested in what we can say about this region based on the effective lattice theory.

5. The effective theory for general N_c

We now wish to generalise our effective theory to arbitrary N_c . Note that $N_c = 2$ has already been analysed in detail [23], with interesting physics results for two-colour QCD. Our aim here is to go in the other direction and to increase N_c . Before we do so, we need to mention a few important caveats concerning large N_c , some of which we hope to address in the near future. First, our current treatment can not yet follow the prescription (4.1) of keeping the t'Hooft coupling constant, since we work in the strong coupling limit and thus cannot vary g^2 . This can be improved once we include gauge corrections. Second, there is the important question if and under which

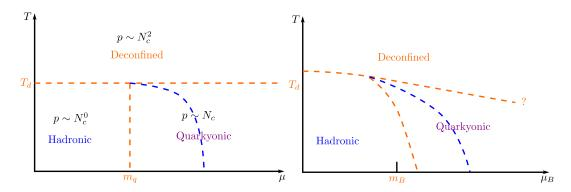


Abbildung 4: Phase diagram in the limit of large N_c (left) and possible consequences for $N_c = 3$ (right) according to [3]. The blue line indicates the chiral transition.

circumstances the strong coupling and large N_c limits commute [24]. The following discussion, in which we recalculate our previous results for general N_c , thus only represents a first step in this direction.

5.1 Integration over $SU(N_c)$

Rather than expanding for the leading behaviour at large N_c , we have been able to generalise the gauge integrations over the link variables to integration over general $SU(N_c)$ groups, by combining various results known in the literature. We consider class functions of $U(N_c)$ group elements, $f(U) = f(VUV^{-1})$, which are invariant under a change of basis. These functions only depend on the eigenvalues z_i of a group element and furthermore for our purposes it is sufficient to specialise to functions which factorise with respect to the eigenvalues,

$$f(U) = \tilde{f}(z_1, \dots, z_{N_c}) = \tilde{f}_1(z_1) \cdot \dots \cdot \tilde{f}_{N_c}(z_{N_c}).$$
 (5.1)

For such functions the integration over the group can be expressed as [25]

$$\int_{U(N_c)} dU f(U) = \frac{1}{(2\pi i)^{N_c}} \det_{1 \le i, j \le N_c} \left(\oint_{\gamma} dz_i \, \tilde{f}_i(z_i) z_i^{j-i-1} \right), \tag{5.2}$$

where γ is a closed curve around the origin in the complex plane. In the next step, this integration has to be extended from $U(N_c)$ to $SU(N_c)$, which can be done according to the formula [26]

$$\int_{SU(N_c)} dU f(U) = \sum_{q=-\infty}^{\infty} \int_{U(N_c)} dU \det(U)^q f(U).$$
 (5.3)

For our evaluation of the effective theory, to the leading order in the hopping expansion, we need the integration over the static determinant, for which we obtain

$$z_{0} = \int_{SU(N_{c})} dU \det(1 + h_{1}U)^{2N_{f}} = \sum_{p=0}^{2N_{f}} \det_{1 \leq i, j \leq N_{c}} \left(\binom{2N_{f}}{i - j + p} \right) h_{1}^{pN},$$
 (5.4)

where the matrix elements are given in terms of binomial coefficients specified by i, j. The corresponding determinant evaluates to

$$\det_{1 \le i, j \le N} \left(\binom{2N_f}{i - j + p} \right) = \prod_{i=1}^{p} \frac{(i - 1 + 2N_f - p + N)^{2N_f - p}}{(i - 1 + 2N_f - p)^{2N_f - p}}, \tag{5.5}$$

where the underline notation indicates falling factorials, $n^{\underline{k}} = n \cdot (n-1) \cdots (n-k+1)$. To evaluate the first correction in the hopping expansion, we need a further integal for which we find

$$\int_{SU(N_c)} dU \det(1 + h_1 U)^{2N_f} \operatorname{Tr}\left(\frac{h_1 U}{1 + h_1 U}\right) = \sum_{p=0}^{2N_f} \det_{1 \le i, j \le N_c} \left(\binom{2N_f}{i - j + p}\right) \frac{pN_c}{2N_f} h_1^{pN_c} . \tag{5.6}$$

5.2 Results for general N_c

Evaluating the integrals according to the last section, we find for the static determinant and the first correction in the strong coupling limit of the $SU(N_c)$ -theory with $N_f = 2$ flavours:

$$z_0 = 1 + \frac{1}{6} (h_1^{N_c} + h_1^{3N_c})(N_c + 3)(N_c + 2)(N_c + 1) + \frac{1}{12} h_1^{2N_c}(N_c + 3)(N_c + 2)^2(N_c + 1) + h_1^{4N_c},$$
(5.7)

$$z_{11} = \frac{1}{24} h_1^{N_c} (N_c + 3)(N_c + 2)(N_c + 1)N_c + \frac{1}{24} h_1^{2N_c} (N_c + 3)(N_c + 2)^2 (N_c + 1)N_c + \frac{1}{8} h_1^{3N_c} (N_c + 3)(N_c + 2)(N_c + 1)N_c + h_1^{4N_c} N_c .$$
(5.8)

In particular, the first expression is to be compared with the special case for $N_c = 3$ in (3.3) and reveals an interesting insight. The spin degeneracy prefactors of the free baryon gas are determined by N_c , which is of course due to the fact that the spins of the N_c quarks in a baryon combine to a baryon spin.

We can now evaluate the thermodynamic functions entering the equation of state for any desired value of N_c . The free energy density is in our approximation given by the static limit plus a correction term,

$$-f = \log(z_0) + \frac{\kappa^2 N_\tau}{N_c} (-6N_f) \left(\frac{z_{11}}{z_0}\right)^2, \tag{5.9}$$

and from it all others can be easily calculated. Fig. 5 (left) shows once more the onset transition to finite baryon density for different choices of N_c , up until lattice saturation is reached. We observe a steepening of the transition with increasing N_c , which asymptotically ends up in a step function, i.e. a first-order transition, even though we started with a smooth crossover at $N_c = 3$. Thus, growing N_c appears to make the onset transition to baryon matter more strongly first-order. This implies that the temperature of the transition's critical endpoint has to increase with growing N_c until it hits another discontinuity, as indicated in Fig. 5 (right). Since we know already that also the deconfinement transition line has to "straighten out" with growing N_c , we observe how the rectangular phase diagram of Fig. 4 (left) emerges smoothly from Fig. 5 (right) by increasing N_c .

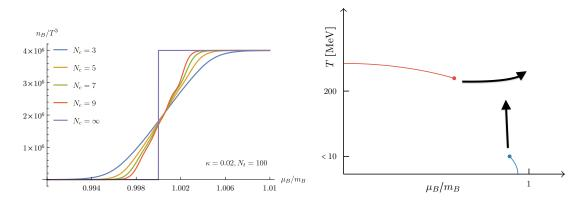


Abbildung 5: Left: Onset transition for different values of N_c . Right: Arrows indicate the smooth change of the phase transition lines with growing N_c .

5.3 Large N_c

Next we extract the terms dominating the thermodynamic functions at large N_c . In this analysis we have to carefully distinguish between the leading and subleading term in the hopping expansion. Beyond the onset of baryon condensation, the leading term represents the lattice saturation, which is an unphysical artefact of discretisation. Interestingly, correction terms do not contribute to saturation, but rather modify the smooth shape of the curves entering their low and high density asymptotes. We then analyse the behaviour of these terms to the left and the right of the onset transition.

$$\mu < m, h_1 < 1: \quad a^4 p_0 \sim \frac{1}{6N_\tau} N_c^3 h_1^{N_c}, \qquad a^4 p_1 \sim -\frac{1}{48} N_c^7 h_1^{2N_c}$$
 (5.10)

$$a^3 n_0 \sim \frac{1}{6} N_c^4 h_1^{N_c}$$
 $a^3 n_1 \sim \frac{N_\tau}{24} N_c^9 h_1^{2N_c}$ (5.11)

$$\mu > m, h_1 > 1:$$
 $a^4 p_0 \sim \frac{4 \log(h_1)}{N_c} N_c$ $a^4 p_1 \sim -12 N_c$ (5.12)

$$\mu > m, h_1 > 1:$$
 $a^4 p_0 \sim \frac{4\log(h_1)}{N_{\tau}} N_c$ $a^4 p_1 \sim -12N_c$ (5.12)
 $a^3 n_0 \sim 4N_c$ $a^3 n_1 \sim -288N_{\tau} \frac{N_c^5}{h_1^{N_c}}$ (5.13)

For chemical potentials below the onset transition, the fugacity h_1 to the power of some N_c always overwhelms the prefactor, leading to an exponential suppression of both pressure and baryon density, thus pushing the silver blaze phenomenon further to the right, causing part of the observed steepening of the onset transition. Note, how our calculation fully reproduces the physics argument based on the statistical mechanics of a weakly interacting baryon gas. For chemical potentials larger than the onset transition, the analysis is more tricky. The first term, representing lattice saturation due to Pauli blocking, trivially scales with N_c , but is unphysical and should disappear to infinity in the continuum, as discussed above. Intriguingly however, we also find the first correction term to the pressure to have a leading linear N_c dependence. This term does not end up in lattice saturation and thus contributes to continuum physics. Taken at face value, this would suggest that, immediately after the onset transition, quarkyonic matter and baryonic matter are the same. Clearly, this preliminary investigation should be supplemented by gauge and possibly higher order corrections, as well as an analysis of the possible caveats mentioned before.

6. Conclusions

We have derived and evaluated an effective 3d lattice theory, which is capable to address the thermodynamics of the cold and dense region of QCD with heavy quarks, in particular the onset transition to baryon matter. The effective theory predicts a first order deconfinement transition terminating in a critical end point, and a nuclear liquid gas transition terminating in a critical end point. We have shown preliminary results of employing this effective theory to QCD with a general number of colours, N_c . In the strong coupling limit we find that the endpoint of the liquid gas transition moves to larger temperatures as N_c is increased, and becomes always first order when $N_c \to \infty$. Moreover, our analytic results indicate that the pressure to the right of the baryon onset scales as $p \sim N_c$, which is consistent with the definition of quarkyonic matter given in [3]. This suggests the intriguing question whether baryonic and quarkyonic matter might be the same in this region of the phase diagram. A necessary next step is the inclusion of gauge corrections and an analysis, how this affects the large N_c -behaviour when keeping g^2N_c fixed.

Acknowledgements This work was partially funded by the Deutsche Forschungsgemeinschaft (DFG, German Research Foundation), project number 315477589 -TRR 211. We also acknowledge support by the Helmholtz International Center for FAIR within the LOEWE program of the State of Hesse.

Literatur

- [1] P. de Forcrand, PoS LAT **2009**, 010 (2009), [arXiv:1005.0539 [hep-lat]].
- [2] C. S. Fischer, arXiv:1810.12938 [hep-ph].
- [3] L. McLerran and R. D. Pisarski, Nucl. Phys. A **796** (2007) 83 doi:10.1016/j.nuclphysa.2007.08.013 [arXiv:0706.2191 [hep-ph]].
- [4] G. Torrieri, S. Lottini, I. Mishustin and P. Nicolini, Acta Phys. Polon. Supp. **5** (2012) 897 doi:10.5506/APhysPolBSupp.5.897 [arXiv:1110.6219 [nucl-th]].
- [5] C. Wozar, T. Kaestner, A. Wipf and T. Heinzl, Phys. Rev. D **76**, 085004 (2007) [arXiv:0704.2570 [hep-lat]].
- [6] J. Greensite and K. Langfeld, Phys. Rev. D 88, 074503 (2013) [arXiv:1305.0048 [hep-lat]].
- [7] J. Greensite and K. Langfeld, Phys. Rev. D **90**, 014507 (2014) [arXiv:1403.5844 [hep-lat]].
- [8] G. Bergner, J. Langelage and O. Philipsen, JHEP 1511, 010 (2015) [arXiv:1505.01021 [hep-lat]].
- [9] J. Polonyi and K. Szlachanyi, Phys. Lett. 110B (1982) 395. doi:10.1016/0370-2693(82)91280-1
- [10] J. Langelage, S. Lottini and O. Philipsen, JHEP 1102, 057 (2011) [JHEP 1107, 014 (2011)] [arXiv:1010.0951 [hep-lat]].
- [11] J. Langelage, G. Münster and O. Philipsen, JHEP **0807**, 036 (2008) [arXiv:0805.1163 [hep-lat]].
- [12] J. Langelage and O. Philipsen, JHEP **1001**, 089 (2010) [arXiv:0911.2577 [hep-lat]].
- [13] B. Svetitsky and L. G. Yaffe, Nucl. Phys. B 210 (1982) 423. doi:10.1016/0550-3213(82)90172-9
- [14] M. Fromm, J. Langelage, S. Lottini and O. Philipsen, JHEP **1201** (2012) 042 doi:10.1007/JHEP01(2012)042 [arXiv:1111.4953 [hep-lat]].

- [15] J. Langelage, M. Neuman and O. Philipsen, JHEP 1409, 131 (2014) [arXiv:1403.4162 [hep-lat]].
- [16] J. Glesaaen, M. Neuman and O. Philipsen, JHEP 1603, 100 (2016) [arXiv:1512.05195 [hep-lat]].
- [17] P. M. Lo, B. Friman and K. Redlich, Phys. Rev. D **90**, no. 7, 074035 (2014) [arXiv:1406.4050 [hep-ph]].
- [18] C. S. Fischer, J. Luecker and J. M. Pawlowski, Phys. Rev. D **91**, no. 1, 014024 (2015) [arXiv:1409.8462 [hep-ph]].
- [19] M. Fromm, J. Langelage, S. Lottini, M. Neuman and O. Philipsen, Phys. Rev. Lett. **110** no. 12, 122001 (2013) [arXiv:1207.3005 [hep-lat]].
- [20] T. D. Cohen, Phys. Rev. Lett. 91, 222001 (2003) doi:10.1103/PhysRevLett.91.222001 [hep-ph/0307089].
- [21] G. 't Hooft, Nucl. Phys. B **72** (1974) 461. doi:10.1016/0550-3213(74)90154-0
- [22] E. Witten, Nucl. Phys. B 160 (1979) 57. doi:10.1016/0550-3213(79)90232-3
- [23] P. Scior and L. von Smekal, Phys. Rev. D **92** (2015) no.9, 094504 doi:10.1103/PhysRevD.92.094504 [arXiv:1508.00431 [hep-lat]].
- [24] D. J. Gross and E. Witten, Phys. Rev. D 21 (1980) 446. doi:10.1103/PhysRevD.21.446
- [25] Y. Nishida, Phys. Rev. D 69 (2004) 094501 doi:10.1103/PhysRevD.69.094501 [hep-ph/0312371].
- [26] L. Ravagli and J. J. M. Verbaarschot, Phys. Rev. D 76 (2007) 054506 doi:10.1103/PhysRevD.76.054506 [arXiv:0704.1111 [hep-th]].