Forward Modeling for Partial Observation Strategy Games - A StarCraft Defogger

Gabriel Synnaeve* Facebook, NYC gab@fb.com	Zeming Lin* Facebook, NYC zlin@fb.com	Jonas Gehring Facebook, Paris jgehring@fb.com	Dan Gant Facebook, NYC danielgant@fb.com
Vegard Mella Facebook, Paris	Vasil Khalidov Facebook, Paris		
vegardmella@fb.com	vkhalidov@fb.c	om alcinos@fb.co	om usunier@fb.com

Abstract

We formulate the problem of *defogging* as state estimation and future state prediction from previous, partial observations in the context of real-time strategy games. We propose to employ encoder-decoder neural networks for this task, and introduce proxy tasks and baselines for evaluation to assess their ability of capturing basic game rules and high-level dynamics. By combining convolutional neural networks and recurrent networks, we exploit spatial and sequential correlations and train well-performing models on a large dataset of human games of StarCraft[®]: Brood War^{®†}. Finally, we demonstrate the relevance of our models to downstream tasks by applying them for enemy unit prediction in a state-of-the-art, rule-based Star-Craft bot. We observe improvements in win rates against several strong community bots.

1 Introduction

A current challenge in AI is to design policies to act in complex and partially observable environments. Many real-world scenarios involve a large number of agents that interact in different ways, and only a few of these interactions are observable at a given point in time. Yet, long-term planning is possible because high-level behavioral patterns emerge from the agents acting to achieve one of a limited set of long-term goals, under the constraints of the dynamics of the environment. In contexts where observational data is cheap but exploratory interaction costly, a fundamental question is whether we can learn reasonable priors – of these purposeful behaviors and the environment's dynamics – from observations of the natural flow of the interactions alone.

We address this question by considering the problems of state estimation and future state prediction in partially observable real-time strategy (RTS) games, taking StarCraft: Brood War as a running example. RTS games are multi-player games in which each player must gather resources, build an economy and recruit an army to eventually win against the opponent. Each player controls their units individually, and has access to a bird's-eye view of the environment where only the vicinity of the player's units is revealed.

Though still artificial environments, RTS games offer many of the properties of real-world scenarios at scales that are extremely challenging for the current methods. A typical state in StarCraft can be represented by a 512×512 2D map of "walk tiles", which contains static terrain and buildings, as

^{*}These authors contributed equally

[†]StarCraft is a trademark or registered trademark of Blizzard Entertainment, Inc., in the U.S. and/or other countries. Nothing in this paper should be construed as approval, endorsement, or sponsorship by Blizzard Entertainment, Inc.

³²nd Conference on Neural Information Processing Systems (NeurIPS 2018), Montréal, Canada.

well as up to 200 units per player. These units can move or attack anywhere in the map, and players control them individually; there are about 45 unit types, each of which has specific features that define the consequences of actions. Top-level human players perform about 350 actions per minute [1]. The high number of units interacting together makes the low-level dynamics of the game seemingly chaotic and hard to predict. However, when people play purposefully, at lower resolution in space and time, the flow of the game is intuitive for humans. We formulate the tasks of state estimation and future state prediction as predicting unobserved and future values of relevant high-level features of the game state, using a dataset of real game replays and assuming full information at training time. These high-level features are created from the raw game state by aggregating low-level information at different resolutions in space and time. In that context, state estimation and future state prediction are closely related problems, because hidden parts of the state can only be predicted by estimating how their content might have changed since the last time they were observed. Thus both state estimation and future state prediction require learning the natural flow of games.

We present encoder-decoder architectures with recurrent units in the latent space, evaluate these architectures against reasonable rule-based baselines, and show they perform significantly better than the baselines and are able to perform non-trivial prediction of tactical movements. In order to assess the relevance of the predictions on downstream tasks, we inform the strategic and tactical planning modules of a state-of-the-art full game bot with our models, resulting in significant increases in terms of win rate against multiple strong open-source bots. We release the code necessary for the reproduction of the project at https://github.com/facebookresearch/starcraft_defogger.

2 Related Work

Employing unsupervised learning to predict future data from a corpus of historical observations is sometimes referred to as "predictive learning". In this context, one of the most fundamental applications for which deep learning has proven to work well is language modeling, i.e. predicting the next word given a sequence of previous words [2–4]. This has inspired early work on predicting future frames in videos, originally on raw pixels [5, 6] and recently also in the space of semantic segmentations [7]. Similar approaches have been used to explicitly learn environment dynamics solely based on observations: in [8], models are being trained to predict future images in generated videos of falling block towers with the aim of discovering fundamental laws of gravity and motion.

Combining the most successful neural network paradigms for image data (CNNs) and sequence modeling (LSTMs) to exploit spatio-temporal relations has led to fruitful applications of the above ideas to a variety of tasks. [9] propose a LSTM with convolutional instead of linear interactions and demonstrate good performance on predicting percipitation based on radar echo images; [10] use a similar approach to forecast passenger demand for on-demand ride services; [11] estimate future traffic in Bejing based on image representations of road networks.

StarCraft: Brood War has long been a popular test bed and challenging benchmark for AI algorithms [12]. The StarCraft domain features partial observability; hence, a large part of the current game state is unknown and has to be estimated. This has been previously attempted with a focus on low-level dynamics, e.g. by modeling the movement of individual enemy units with particle filters [13]. [14] try to anticipate timing, army composition and location of upcoming opponent attacks with a bayesian model that explicitly deals with uncertainty due to the fog of war. [15] do not deal with issues caused by partial information but demonstrate usage of a combat model (which is conditioned on both state and action) learned from replay data that can be used in Monte Carlo Tree Search.

In the above works on StarCraft, features for machine learning techniques were hand-crafted with extensive domain knowledge. Deep learning methods, aiming to learn directly from raw input data, have only very recently been applied to this domain in the context of reinforcement learning in limited scenarios, e.g. [16, 17]. To our best knowledge, the only deep learning approach utilizing replays of human games to improve actual full-game play is [18], which use a feed-forward model to predict the next unit that the player should produce. They apply their model as a production manager in a StarCraft bot and achieve a win rate of 68% against the game's built-in AI.

3 Task Description

Formally, we consider state estimation and future state prediction in StarCraft to be the problem of inferring the full game state, y_{t+s} for $s \ge 0$, given a sequence of past and current partial observations, o_0, \ldots, o_t . In this work, we restrict full state to be the locations and types of all units on the game map, ignoring attributes such as health. A partial observation o_t contains all of a player's units as well as enemy or neutral units (e.g. resource units) in their vicinity, subject to sight range per unit type. Note that during normal play, we do not have access to y_t . We can however utilize past games for training as replaying them in StarCraft provides both o_t and y_t .

We note that humans generally make forward predictions on a high level at a long time-scale – humans will not make fine predictions but instead predict a general composition of units over the whole game map. Thus, we propose to model a low-resolution game state by considering accumulated counts of units by type, downsampled onto a coarse spatial grid. We ignore dynamic unit attributes like health, energy or weapon cool-down. By downsampling spatially, we are unable to account for minute changes in e.g. unit movement but can capture high-level game dynamics more easily. This enables our models to predict relatively far into the future. Good players are able to estimate these dynamics very accurately which enables them to anticipate specific army movements or economic development of their opponents, allowing them to respond by changing their strategy.

StarCraft: Brood War is played on rectangular maps with sizes of up to 8192×8192 pixels. For most practical purposes it is sufficient to consider "walk tiles" instead which consist of 8×8 pixels each. In our setup, we accumulate units over $r \times r$ walk tiles, with a stride of $g \times g$; Figure 4 shows a grid for r = 32 and g = 32 on top of a screenshot of StarCraft.

For a map of size $H \times W$ walk tiles, the observation o_t and output y_t are thus a $H_{r,g} \times W_{r,g} \times C_u$ tensor, with $H_{r,g} = \lceil \frac{H-r}{g} \rceil$, $W_{r,g} = \lceil \frac{W-r}{g} \rceil$, and number of channels C_u corresponding to the number of possible unit types. We use disjoint channels for allied and enemy units. Each element in o_t and y_t thus represents the absolute number of units of a specific type and player at a specific grid location, where o_t only contains the part of the state observed by the current player. Additional static information τ includes (a) terrain features, a $H \times W \times C_T$ tensor that includes elements such as walkability, buildability and ground height, and (b) the faction, $f_{\rm me}$ and $f_{\rm op}$, that each player picks. Thus, each input $x_t = (o_t, \tau, f_{\rm me}, f_{\rm op})$

Additionally, we pick a temporal resolution of at least s = 5 seconds between consecutive states, again aiming to model high-level dynamics rather than small but often irrelevant changes. At the beginning of a game, players often follow a fixed opening and do not encounter enemy units. We therefore do not consider estimating states in the first 3 minutes of the game. To achieve data uniformity and computational efficiency, we also ignore states beyond 11 minutes. In online and professional settings, StarCraft is usually played at 24 frames per second with most games lasting between 10 and 20 minutes [19].

4 Encoder-Decoder Models

The broad class of architectures we consider is composed of convolutional models that can be segmented in two parts: an encoder and a decoder, depicted in Figure 1.

In all models, we preprocess static information with small networks. To process the static terrain information τ , a convolutional network E_M of kernel size r and stride g is used to downsample the $H \times W \times C_T$ tensor into an $H_{r,g} \times W_{r,g} \times F_T$ embedding. The faction of both players is represented by a learned embedding of size F_F . Finally, this is replicated temporally and concatenated with the input to generate a $T \times H_{r,g} \times W_{r,g} \times (F_T + F_F + C_u)$ tensor as input to the encoder.

The encoder then embeds it into a F_E sized embedding and passes it into a recurrent network with LSTM cells. The recurrent cells allow our models to capture information from previous frames, which is necessary in a partially observable environment such as StarCraft, because events that we observed minutes ago are relevant to predict the hidden parts of the current state. Then, the input to the decoder D takes the F_E sized embedding, replicate along the spatial dimension of o_t and concatenates it along the feature dimension of o_t .

The decoder then uses D to produce an embedding with the same spatial dimensions as y_t . This embedding is used to produce two types of predictions. The first one, P_c in Figure 1, is a global head

that takes as input a spatial sum-pooling and is a linear layer with sigmoid outputs for each unit type that predict the existence or absence of at least one unit of the corresponding type. This corresponds to g_op_b described in section 5.1.1. The second type of prediction P_r predicts the number of units of each type across the spatial grid at the same resolution as o_t . This corresponds to the other tasks described in section 5.1.1. The P_c heads are trained with binary cross entropy loss, while the P_r heads are trained with a Huber loss.

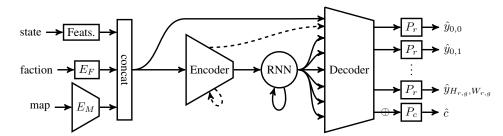


Figure 1: Simplified architecture of the model. Rectangles denote 1×1 convolutions or MLPs, trapezes denote convolutional neural networks, circles and loops denote recurrent neural networks. \oplus denotes spatial pooling. The dashed arrows represent the additional connections in the architecture with the convolutional LSTM encoder.

We describe the two types of encoders we examine, a **ConvNet** (C) encoder and a **Convolutional-LSTMs** (CL) encoder.

Since the maps all have a maximum size, we introduce a simple **ConvNet** encoder with enough downsampling to always obtain a $1 \times 1 \times h$ encoding at the end. In our experiments we have to handle input sizes of up to 16×16 . Thus, we obtain a 1×1 -sized output by applying four convolutional layers with a stride of two each.

Our **CL** encoder architecture is based on what we call a spatially-replicated LSTM: Given that, for a sequence of length T, a convolution outputs a $T \times H \times W \times C$ sized tensor X, a spatially replicated LSTM takes as input each of the X(:, i, j, :) cells, and encodes its output to the same spatial location. That is, the weights of the LSTM at each spatial location is shared, but the hidden states are not. Thus, at any given layer in the network, we will have HW LSTMs with shared weights but unshared hidden states.

The **CL** encoder is made out of a few blocks, where each block is a convolution network, a downsampling layer, and a spatially-replicated LSTM. This encoder is similar to the model proposed in [20], with a kernel size of 1 and additional downsampling and upsampling layers. The last output is followed by a global sum-pooling to generate the $1 \times 1 \times F_E$ sized embedding required.

We also introduce skip connections from the encoder to the decoder in the **CL** model, where each intermediate blocks' outputs are upsampled and concatenated with o_t as well, so the decoder can take advantage of the localized memory provided. With k blocks, we use a stride of 2 in each block, so the output of the k-th block must be upsampled by a factor of 2^k . Thus, only in the **CL** model do we also concatenate the the intermediate LSTM cell outputs to the input to the decoder D. These skip-connections from the intermediate blocks are a way to propagate spatio-temporal memory to the decoder at different spatial scales, taking advantage of the specific structure of this problem.

We use the same number of convolution layers in both C and CL.

5 Experiments

We hypothesize that our models will be able to make predictions of the global build tree and local unit numbers better than strong existing baselines. We evaluate our models on a human games dataset, and compare them to heuristic baselines that are currently employed by competitive rule-based bots. We also test whether we are able to use the defogger directly in a state-of-the-art rule-based StarCraft bot, and we evaluate the impact of the best models within full games.

5.1 Experiments On Human Replays

We define four tasks as proxies for measuring the usefulness of forward modeling in RTS games, and use those to assess the performance of our models. We then explain baselines and describe the hyper-parameters. Our models are trained and evaluated on the STARDATA corpus, which consists of 65,000 high quality human games of StarCraft: Brood War [19]. We use the train, valid, and test splits given by the authors, which comprise 59060, 3289 and 3297 games, respectively. Our models are implemented in PyTorch [21], and data preprocessing is done with TorchCraft [22].

5.1.1 Evaluation Proxy Tasks

In full games, the prediction of opponents' strategy and tactical choices may improve your chances at victory. We define tactics as *where* to send your units, and strategy as *what* kind of units to produce.

In strategy prediction, presence or absence of certain buildings is key to determining what types of units the opponent will produce, and which units the player needs to produce to counter the opponent. Thus, we can measure the prediction accuracy of all opponent buildings in a future frame.

We use two proxy tasks to measure the strength of defogging and forward modeling in tactics. One task is the model correctly predicting the existence or absence of all enemy units on the game map, correlated to being able to model the game dynamics. Another is the prediction of only units hidden by the fog of war, correlated to whether our models can accurately make predictions under partially observable states. Finally, the task of correctly predicting the location and number of enemy units is measured most accurately by the regression Huber loss, which we directly train for.

This results in four proxy tasks that correlate with how well the forward model can be used:

- g_op_b (global opponent buildings) Existence of each opponent building type on any tile.
- hid_u (hidden units) Existence of units that we do not see at time t + s, at each spatial location (i, j), necessarily belonging to your opponent.
- op_u (opponent units) Existence of all opponent units at each spatial location (i, j).
- Huber loss between the real and predicted unit counts in each tile, averaged over every dimension (temporal, spatial and unit types).

For the first three tasks, we track the F1 score, and for the last the Huber loss. The scores for g_op_b are averaged over (T, C_u) , other tasks (hid_u, op_u, Huber loss) are measured by averaging over all $(T, H_{r,g}, W_{r,g}, C_u)$; and then averaged over all games. When predicting existence/absence (g_op_b, hid_u, op_u) from a head (be it a regression or classification head), we use a threshold that we cross-validate per model, per head, on the F1 score.

5.1.2 Baselines

To validate the strength of our models, we compare their performance to relevant baselines that are similar to what rule-based bots use traditionally in StarCraft: Brood War competitions. Preliminary experiments with a kNN baseline showed that the rules we will present now worked better. These baselines rely exclusively on what was previously seen and game rules, to infer hidden units not in the current observation o_t .

We rely on four different baselines to measure success:

- *Previous Seen (PS)*: takes the last seen position for each currently hidden unit, which is what most rule based bots do in real games. When a location is revealed and no units are at the spot, the count is again reset to 0.
- *Perfect memory (PM)*: remembers everything, and units are never removed, maximizing recall. That is, with any $t_1 < t_2$, if a unit appears in o_{t_1} , then it is predicted to appear in o_{t_2} .
- *Perfect memory* + *rules* (*PM*+*R*): designed to maximize g_op_b, by using perfect memory and game rules to infer the existence of unit types that are prerequisite for unit types that have ever been seen.
- *Input*: predicts by copying the input frame, here as a sanity check.

In order to beat these baselines, our models have to learn to correlate occurrences of units and buildings, and remember what was seen before. We hope our models will also be able to model high-level game dynamics and make long term predictions to generate even better forward predictions.

5.1.3 Hyperparameters

We train and compare multiple models by varying the encoder type as well as spatial and temporal resolutions. For each combination, we perform a grid search over multiple hyper-parameters and pick the best model according to our metrics on the proxy tasks as measured on the validation set. We explored the following properties: kernel width of convolutions and striding (3,5); model depth; non-linearities (ReLU, GLU); residual connections; skip connections in the encoder LSTM; optimizers (Adam, SGD); learning rates.

During hyperparameter tuning, we found Adam to be more stable than SGD over a large range of hyperparameters. We found that models with convolutional LSTMs encoders worked more robustly over a larger range of hyperparameters. Varying model sizes did not amount to significant gains, so we picked the smaller sizes for computational efficiency. Please check the appendix for a more detailed description of hyperparameters searched over.

5.1.4 Results

We report baselines and models scores according to the metrics described above, on 64 and 32 walktiles effective grids (g) due to striding, with predictions at 0, 5, 15, and 30 seconds in the future (s), in Table 1.

To obtain the existence thresholds from a regression output, we sweep the validation set for threshold values on a logarithmic scale from 0.001 to 1.5. A unit is assumed to be present in a cell, if the corresponding model output is greater than the existence threshold. Lower threshold values performed better, indicating that our model is sure of grid locations with zero units. Similarly, we fine-tune the existence threshold for the opponent's buildings. The value that maximizes the F1 score is slightly above 0.5. We report the results on the test set with the best thresholds on the validation set.

We note that for g_op_b prediction, the baselines already do very well, it is hard to beat the best baseline, PM+R. Most of our models have higher recall than the baseline, indicating that they predict many more unexpected buildings, at the expense of mispredicting existing buildings. On all tasks, our models do as well or better than baseline.

Our models make the most gains above baseline on unit prediction (columns op_u and hid_u). Since units often move very erratically due to the dynamics of pathfinding and rapid decision making, this is difficult for a baseline that only uses the previous frame. In order to predict units well, the model must have a good understanding of the dynamics of the game as well as the possible strategies taken by players in the game. For our baselines, the more coarse the grid size (g = 64, first row), the easier it is to predict unit movement, since small movements won't change the featurization. The results confirm that our models are able to predict the movement of enemy units, which none of the baselines are able to do. Our models consistently outperform both tasks by a significant amount.

In Table 1 the Huber loss gives a good approximation to how useful it will be when a state-of-the-art bot takes advantage of its predictions. During such control, we wish to minimize the number of mispredictions of opponent units. We average this loss across the spatial and temporal dimensions, and then across games, so the number is not easily interpretable. These losses are only comparable in the same (g, s) scenario, and we do much better than baseline on all three accounts.

To give an intuition of prediction performance of our models, we visualized predicted unit types, locations and counts against the actual ones for hidden enemy units in Figure 2. We can see how well the model learns the game dynamics – in (a), the model gets almost nothing as input at the current timestep, yet still manages to predict a good distribution over the enemy units from what is seen in the previous frames. (b) shows that on longer horizons the prediction is less precise, but still contains quite some valuable information to plan tactical manoeuvres.

5.1.5 Evaluation in a Full-Game Bot

After observing good performance on metrics representing potential downstream tasks, we test these trained models in a StarCraft: Brood War full-game setting. We run a forward model alongside our

Task:	(op_u F	1	h	id_u F	71	g.	_op_b]	F1	Hu	uber $\cdot 10^{\circ}$	-4
g:s	В	C	CL	В	С	CL	В	C	CL	В	С	CL
64 : 15	0.53	0.53	0.62	0.47	0.51	0.56	0.88	0.89	0.92	28.97	14.94	10.40
32:30	0.33	0.48	0.47	0.26	0.44	0.44	0.88	0.92	0.90	1.173	0.503	0.503
32:15	0.34	0.48	0.51	0.26	0.45	0.48	0.88	0.91	0.94	1.134	0.488	0.430
32:5	0.35	0.44	0.52	0.27	0.38	0.47	0.89	0.90	0.95	1.079	0.431	0.424
32:0	0.35	0.44	0.50	0.27	0.38	0.45	0.89	0.90	0.89	1.079	0.429	0.465

Table 1: Scores of our proposed models (C for ConvNet, CL for Convolutional LSTMs) and of the best baseline (B) for each task, in F1. The Huber loss is only comparable across the same stride *g*.

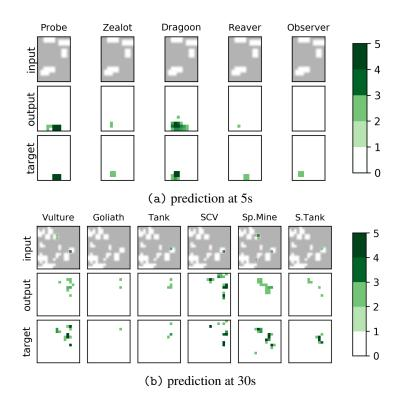


Figure 2: Enemy unit counts of the specified type per map cell, where darker dots correspond to higher counts. The top row of each plot shows the model input, where green indicates an input to our model. Grey areas designate the areas hidden by fog of war but are not input to our model. Middle row shows predicted unit distributions after 5 and 30 seconds. Bottom row shows real unit distributions.

	Win rate						
Normal Vision	61 (baseline)						
	Enhance Tactics	d vision ı Build	ised for Both				
Full Vision	57	66	72				
$\begin{array}{c} \operatorname{Defog} t + 0s \\ \operatorname{Defog} t + 5s \\ \operatorname{Defog} t + 30s \end{array}$	57 61 50	62 66 59	59 61 49				

Normal Vision 59 (baseline) Enhanced vision used for Build Tactics Both Full Vision 61 64 70 63 55 Defog t + 0s61 Defog t + 5s63 61 55 Defog t + 30s52 51 43

Win rate

Table 2: Average win rates with strategies that integrate predictions from defogger models but are otherwise unmodified.

Table 3: Average win rates from a subset of the games in the previous table. These games feature just one of our bot's strategies (focused on building up economy first) against 4 Terran opponents.

modular, rule-based, state-of-the-art StarCraft bot. We apply minimal changes, allowing the existing rules – which were tuned to win without any vision enhancements – to make use of the predictions.

We played multiple games with our bot against a battery of competitive opponents (see Table 5 in Appendix). We then compare results across five different sources of vision:

- Normal: Default vision settings
- Full Vision: Complete knowledge of the game state.
- *Defog* + 0s: Defogging the current game state.
- *Defog* + 5s: Defogging 5 seconds into the future.
- *Defog* + 30s: Defogging 30 seconds into the future.

We take the best defogger models in op_u from the validation set. For each of the *Full vision* and *Defog* settings, we run three trials. In each trial we allow one or two of the bot's modules to consider the enhanced information:

- Tactics: Positioning armies and deciding when to fight.
- Build Actions: Choosing which units and structures to build.
- Both: Both Tactics and Build Actions.

In Tables 2 and 3, we investigate the effects of enhanced vision on our StarCraft bot's gameplay. For these experiments, our changes were minimal: we did not change the existing bot's rules, and our bot uses its existing strategies, which were previously tuned for win rates with normal vision, which essentially uses the *Previous Seen* baseline. Our only changes consisted of substituting the predicted unit counts (for *Build Actions*) and to put the predicted unseen units at the center of the hidden tiles where they are predicted (for *Tactics*). In our control experiment with *Full Vision*, we do the exactly the same, but instead of using counts predicted by defogging, we input the real counts, effectively cheating by given our bot full vision but snapping to the center of the hidden tiles to emulate the defogger setting. We run games with our bot against all opponents listed in Table 5, playing a total of 1820 games for each setting in Table 2.

Because our bot is Zerg, and most Zerg vs Zerg matchups depend much more on execution than opponent modeling, we do not try any Zerg bots. On average, over all match-ups and strategies, using the defogger model boosts the win rate of our rule-based bot to 66% from 61% (baseline), as Table 2 demonstrates. Overall, the defogger seems to hurt the existing Tactics module more than help it, but improves the performance of Build Actions.

We note that any variance in defogger output over time produces different kinds of errors in Build Actions and Tactics. Variance in inputs to Build Actions are likely to smooth out over time as the correct units are added in future time steps. Underestimations in Tactics cause the army to engage; subsequent overestimations cause it to retreat, leading to unproductive losses through indecision.

We broke down those results in a single match-up (Zerg vs. Terran), using a single strategy, in Table 3, the trends are the same, with encouraging use of the defogger predictions for Build Actions alone,

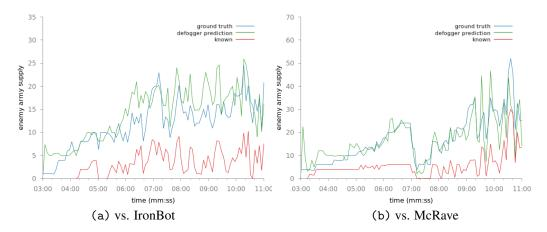


Figure 3: Plot showing the enemy army "supply" (\approx unit counts) during the game: green is the ground truth, blue is the prediction of the defogger, and red is the known count our bot would normally have access with *Normal Vision*, equivalent to the *PS* baseline.

and poor result when combining this with Tactics. It suggests we could get better results by using a different defogger model for Tactics, or tuning the rules for the enhanced information conditions. Finally, in Figure 3, we observe that the defogger model is able to much more precisely predict the number of units in the game compared to using heuristics, equivalent to the *PS* baseline.

6 Conclusion and Future Work

We proposed models for state estimation and future state prediction in real-time strategy games, with the goals of inferring hidden parts of the state and learning higher-level strategic patterns and basic rules of the game from human games. We demonstrated via off-line tests that encoder-decoder architectures with temporal memory perform better than rule-based baselines at predicting both the current state and the future state. Moreover, we provide analysis of the advantages and pitfalls of informing a the tactical and strategic modules of a rule-based bot with a forward model trained solely on human data.

Forward models such as the defogger lack a model of how the agent acts in the environment. We believe the promising results presented in this paper open the way towards learning models of the evolution of the game conditioned on the players' strategy, to perform model-based reinforcement learning or model predictive control.

References

- Wikipedia contributors. Actions per minute. https://en.wikipedia.org/wiki/Actions_ per_minute, 2018. [Online; accessed 26-October-2018].
- [2] Reinhard Kneser and Hermann Ney. Improved backing-off for m-gram language modeling. In Acoustics, Speech, and Signal Processing, 1995. ICASSP-95., 1995 International Conference on, volume 1, pages 181–184. IEEE, 1995.
- [3] Yoshua Bengio, Réjean Ducharme, Pascal Vincent, and Christian Jauvin. A neural probabilistic language model. *Journal of machine learning research*, 3(Feb):1137–1155, 2003.
- [4] Rafal Jozefowicz, Oriol Vinyals, Mike Schuster, Noam Shazeer, and Yonghui Wu. Exploring the limits of language modeling. *arXiv preprint arXiv:1602.02410*, 2016.
- [5] MarcAurelio Ranzato, Arthur Szlam, Joan Bruna, Michael Mathieu, Ronan Collobert, and Sumit Chopra. Video (language) modeling: a baseline for generative models of natural videos. In *International Conference on Learning Representations, ICLR*, 2015.

- [6] Michael Mathieu, Camille Couprie, and Yann LeCun. Deep multi-scale video prediction beyond mean square error. arXiv:1511.05440 [cs, stat], November 2015. arXiv: 1511.05440.
- [7] Pauline Luc, Natalia Neverova, Camille Couprie, Jakob Verbeek, and Yann Lecun. Predicting Deeper into the Future of Semantic Segmentation. In *ICCV 2017 - International Conference on Computer Vision*, page 10, Venise, Italy, October 2017.
- [8] Adam Lerer, Sam Gross, and Rob Fergus. Learning physical intuition of block towers by example. In Proceedings of the 33rd International Conference on International Conference on Machine Learning - Volume 48, ICML'16, pages 430–438. JMLR.org, 2016.
- [9] Xingjian Shi, Zhihan Gao, Leonard Lausen, Hao Wang, Dit-Yan Yeung, Wai-kin Wong, and Wang-chun Woo. Deep learning for precipitation nowcasting: A benchmark and a new model. In Advances in Neural Information Processing Systems, pages 5622–5632, 2017.
- [10] Jintao Ke, Hongyu Zheng, Hai Yang, and Xiqun Michael Chen. Short-term forecasting of passenger demand under on-demand ride services: A spatio-temporal deep learning approach. *Transportation Research Part C: Emerging Technologies*, 85:591–608, 2017.
- [11] Haiyang Yu, Zhihai Wu, Shuqin Wang, Yunpeng Wang, and Xiaolei Ma. Spatiotemporal recurrent convolutional networks for traffic prediction in transportation networks. *Sensors*, 17(7):1501, 2017.
- [12] Santiago Ontanón, Gabriel Synnaeve, Alberto Uriarte, Florian Richoux, David Churchill, and Mike Preuss. A survey of real-time strategy game ai research and competition in starcraft. *IEEE Transactions on Computational Intelligence and AI in games*, 5(4):293–311, 2013.
- [13] Ben George Weber, Michael Mateas, and Arnav Jhala. A particle model for state estimation in real-time strategy games. In *AIIDE*, 2011.
- [14] Gabriel Synnaeve and Pierre Bessiere. Special tactics: A bayesian approach to tactical decisionmaking. In *Computational Intelligence and Games (CIG)*, 2012 IEEE Conference on, pages 409–416. IEEE, 2012.
- [15] Alberto Uriarte and Santiago Ontanón. Automatic learning of combat models for rts games. In *Eleventh Artificial Intelligence and Interactive Digital Entertainment Conference*, 2015.
- [16] Nicolas Usunier, Gabriel Synnaeve, Zeming Lin, and Soumith Chintala. Episodic exploration for deep deterministic policies: An application to starcraft micromanagement tasks. *arXiv* preprint arXiv:1609.02993, 2016.
- [17] Jakob Foerster, Gregory Farquhar, Triantafyllos Afouras, Nantas Nardelli, and Shimon Whiteson. Counterfactual multi-agent policy gradients. *arXiv preprint arXiv:1705.08926*, 2017.
- [18] Niels Justesen and Sebastian Risi. Learning macromanagement in starcraft from replays using deep learning. In *Computational Intelligence and Games (CIG)*, 2017 IEEE Conference on, pages 162–169. IEEE, 2017.
- [19] Zeming Lin, Jonas Gehring, Vasil Khalidov, and Gabriel Synnaeve. STARDATA: A StarCraft AI Research Dataset. In AAAI Conference on Artificial Intelligence and Interactive Digital Entertainment, 2017.
- [20] Xingjian Shi, Zhourong Chen, Hao Wang, Dit-Yan Yeung, Wai-Kin Wong, and Wang-chun Woo. Convolutional LSTM network: A machine learning approach for precipitation nowcasting. *CoRR*, abs/1506.04214, 2015.
- [21] Adam Paszke, Sam Gross, Soumith Chintala, Gregory Chanan, Edward Yang, Zachary DeVito, Zeming Lin, Alban Desmaison, Luca Antiga, and Adam Lerer. Automatic differentiation in pytorch. 2017.
- [22] Gabriel Synnaeve, Nantas Nardelli, Alex Auvolat, Soumith Chintala, Timothée Lacroix, Zeming Lin, Florian Richoux, and Nicolas Usunier. TorchCraft: a Library for Machine Learning Research on Real-Time Strategy Games. arXiv:1611.00625 [cs], November 2016. arXiv: 1611.00625.

- [23] S. Ontañón, G. Synnaeve, A. Uriarte, F. Richoux, D. Churchill, and M. Preuss. A Survey of Real-Time Strategy Game AI Research and Competition in StarCraft. *IEEE Transactions on Computational Intelligence and AI in Games*, 5(4):293–311, December 2013.
- [24] Gabriel Synnaeve. *Bayesian programming and learning for multi-player video games*. PhD thesis, Grenoble University, 2012.

Appendix

	Measure:		op_u			hid_u	L	{	g_op_l	b	Huber
Model	stride (g) / step (s)	Р	R	F1	Р	R	F1	Р	R	F1	$\cdot 10^{-4}$
Input	64 / 15	0.74	0.27	0.40	0.00	0.00	0.00	0.97	0.25	0.39	32.05
PS		0.66	0.41	0.50	0.50	0.30	0.38	0.97	0.48	0.64	28.97
PM.		0.43	0.68	0.53	0.43	0.53	0.47	0.94	0.70	0.80	37.41
PM+R		0.25	0.70	0.37	0.20	0.57	0.30	0.95	0.82	0.88	-
conv-lstm		0.53	0.75	0.62	0.47	0.67	0.56	0.94	0.91	0.92	10.40
conv		0.48	0.61	0.53	0.46	0.58	0.51	0.91	0.86	0.89	19.43
input	32/30	0.44	0.15	0.23	0.00	0.00	0.00	0.97	0.29	0.45	1.173
PS		0.32	0.34	0.33	0.25	0.26	0.25	0.97	0.65	0.78	1.269
PM.		0.24	0.42	0.31	0.21	0.32	0.26	0.94	0.69	0.80	2.031
PM+R		0.10	0.45	0.17	0.07	0.36	0.12	0.95	0.81	0.88	-
conv-lstm		0.43	0.51	0.47	0.43	0.44	0.44	0.91	0.90	0.90	0.503
conv		0.44	0.52	0.48	0.44	0.45	0.44	0.94	0.90	0.92	0.503
input	32 / 15	0.50	0.15	0.22	0.00	0.00	0.00	0.97	0.25	0.39	1.134
PS		0.32	0.36	0.34	0.24	0.29	0.26	0.97	0.64	0.77	1.254
PM.		0.22	0.47	0.30	0.19	0.38	0.25	0.94	0.70	0.80	2.443
PM+R		0.09	0.50	0.16	0.07	0.41	0.12	0.95	0.82	0.88	-
conv-lstm		0.47	0.55	0.51	0.47	0.49	0.48	0.96	0.92	0.94	0.430
conv		0.45	0.52	0.48	0.44	0.45	0.45	0.93	0.90	0.91	0.488
input	32 / 5	0.63	0.15	0.24	0.00	0.00	0.00	0.98	0.21	0.34	1.079
PS		0.32	0.39	0.35	0.23	0.31	0.27	0.97	0.61	0.75	1.196
PM.		0.18	0.53	0.27	0.16	0.45	0.24	0.94	0.71	0.81	3.285
PM+R		0.08	0.57	0.15	0.07	0.48	0.12	0.95	0.83	0.89	-
conv-lstm		0.49	0.56	0.52	0.46	0.49	0.47	0.96	0.93	0.95	0.424
conv		0.49	0.55	0.52	0.46	0.48	0.47	0.94	0.89	0.91	0.431
input	32/0	0.63	0.15	0.24	0.00	0.00	0.00	0.98	0.21	0.34	1.079
PS		0.32	0.39	0.35	0.23	0.31	0.27	0.97	0.61	0.75	1.196
PM.		0.18	0.53	0.27	0.16	0.45	0.24	0.94	0.71	0.81	3.285
PM+R		0.08	0.57	0.15	0.07	0.48	0.12	0.95	0.83	0.89	-
conv-lstm		0.48	0.52	0.50	0.45	0.45	0.45	0.94	0.85	0.89	0.465
conv		0.50	0.54	0.52	0.48	0.47	0.47	0.94	0.88	0.91	0.429

Table 4: Performance of our proposed models and all considered baselines for each task on F1, precision, and recall.

Model Hyperparameters

Because there was little prior research on the types of models that would work well for this task, we arrived to our final models through a combination of hand tuning and random grid search. The hyperparameters we tuned over were:

- Model structure:
 - A purely convolutional encoder, described as ConvNet in Section 4.
 - A convolutional encoder with spatially replicated LSTMs, described as Convolutional-LSTMs in Section 4.
 - A encoder decoder model without an RNN, with convolutions in the temporal dimension as well. This did not work as well as models with an LSTM, in preliminary experiments.
- Model depth 4, 9, or 16 layers. In the convolutional-LSTM models, this corresponds to 1, 2, or 3 extra LSTM layers.
- Whether we predict a delta from the previous frame or the full value.

- Whether there is a skip connection that bypasses the encoder or not.
- Huber vs MSE loss.
- Optimizer parameters, including learning rate [1e-2, 1e-3, 1e-4, 1e-5], SGD vs. Adam, decaying the learning rate, momentum [0, 0.9, 0.99].
- Basic ConvNet blocks being either [basic convolution, gated convolution, residual block].
- Nonlinearity [ELU, ReLU, SeLU].

The convolutions were fixed to have 128 channels at all layers, and the LSTM was fixed to have 256 channels whenever they occur. The **ConvNet** structure had 300k parameters at 4 layers and 600k at 9 layers. The **Convolutional-LSTM** had 450k at 4 layers and 800k at 9 layers. We noticed that the number of layers did not seem to impact results, so we believe that the number of parameters was not a big factor in comparing the different model structures. In the final experiments, we fixed predicting a delta over previous frame, huber loss, Adam with learning rate 1e-4, and an ELU nonlinearity. We sweeped over [4, 9] layers, and [basic convolution, gated convolution, residual block], and picked the best performing hyperparameters for each structure to report in the table.

Complexity of StarCraft

StarCraft is a Real-Time Strategy game, as such: it has approximately 24 turns/second and units can take simultaneous moves. We make some approximations to try to compute the complexity of the game. Each unit can perform thousands of actions per frame, i.e. move to each location on the map. If we consider actions to be the same if they create the same trace in the next few frames, we can estimate that there might be 25 different actions per unit over a short time span. We also approximate 50 units for a given player, producing a branching factor $b = 25^{50}$. The depth of the game corresponds to the number of frames, and the average length of high level of skill human games is approximately 15 minutes [19], d = 21600. Thus, we give a back-of-the-envelope possible number of games at $(25^{50})^{21600}$ [23, 24].

The size of the state space is equivalently gigantic, let us assume that 512×512 is an adequate resolution to play at the highest level of play. There are various elevations and "walkability" of terrain, as well as a limit on the number of units a player can have between 100 and 400. Those units have static (range, speed, attack, armor, etc) and dynamic (location, hit points, cooldown, energy, velocity, acceleration, etc) properties. For the sake of argument, we assume 15 continuous properties that we can bin into 100 bins each, and 50 discrete properties of 2 values each, being the 50 or so flags are that exposed in BWAPI. The state space is then around 10^{45} per unit. As we assume 50 units on



Figure 4: Screenshot of a replay viewed in StarCraft: Brood War. The thin white lines are marking squares of 32 by 32 walk tiles for which we predict accumulated unit counts by type. During normal play, fog of war (not shown) would prevent the orange player on the bottom right from observing the highlighted building on the upper left hand corner due to limited vision of their units.

each side, this gives a back of the envelope calculation of $100^{10^{45}}$ states. Of course, many of these states are highly improbable and/or hard to reach.

Since we ignore the attributes and only focus on the locations, and we do somewhat aggressive binning, the problem that we present in this paper is far less complex. Each frame of the dataset has 230 channels, representing each unit type - 115 different units and 2 sides. We are to predict to non-partially observed forward prediction of each unit type in each spatial location. At a maximum map size of 512 and grid size of 32, Each frame is thus $16 \times 16 \times 230$, and the output is of the same size. Thus, each frame has 58880 regression problems – the number of units in each spatial cell. We also have approximately "60k games \times 70 time steps \times 2 sides" = 8.4 million frames. This dataset is on the same order of magnitude as ImageNet, with an output structure comparable to image segmentation.

Name	StarCraft Race	Achievement
IronBot	Terran	1st Place, AIIDE 2016
LetaBot	Terran	1st Place, SSCAIT 2017
McRave	Protoss	4th Place, SSCAIT 2018
Skynet	Protoss	1st Place, AIIDE 2011 + 2012
tscmoo	Terran/Protoss	1st Place, AIIDE 2015
UAlbertaBot	Terran/Protoss	1st Place, AIIDE 2013

Table 5: Set of bots used as opponents in our full-game experiments.