A Study of Language and Classifier-independent Feature Analysis for Vocal Emotion Recognition

Fatemeh Noroozi, Marina Marjanovic, Angelina Njegus, Sergio Escalera, Gholamreza Anbarjafari, *Senior Member, IEEE*

Abstract—Every speech signal carries implicit information about the emotions, which can be extracted by speech processing methods. In this paper, we propose an algorithm for extracting features that are independent from the spoken language and the classification method to have comparatively good recognition performance on different languages independent from the employed classification methods. The proposed algorithm is composed of three stages. In the first stage, we propose a feature ranking method analyzing the state-of-the-art voice quality features. In the second stage, we propose a method for finding the subset of the common features for each language and classifier. In the third stage, we compare our approach with the recognition rate of the state-of-the-art filter methods. We use three databases with different languages, namely, Polish, Serbian and English. Also three different classifiers, namely, nearest neighbour, support vector machine and gradient descent neural network, are employed. It is shown that our method for selecting the most significant language-independent and method-independent features in many cases outperforms state-of-the-art filter methods.

Index Terms—Vocal based emotion recognition, Language-independent features, Classifier-independent features, Feature selection

1 INTRODUCTION

U Nderstanding the verbal communication of emotion is still a challenging task in the field of human-computer interaction (HCI) [1]. Machine learning is a fundamental component of HCI [2]–[6]. In order to make HCI more realistic, the computer or any intelligent system needs to be able to recognize the emotional state of the human who is interacting with such a system. Researchers have made efforts to find ways for making automatic emotion recognition systems [7], [8].

Besides emotion signals, such as facial expressions, gesture recognition, eye contact or other body languages, identification of the emotion from only vocal expressions is harder to recognize. The main reason is that speech consists of two simultaneous components, such as linguistic (what is said) and paralinguistic features (how it is said). A vocal emotion recognition can be involved in many applications like elearning where the state of the learner could be detected in order to adjust the material or the presentation style of an online tutor [9], [10]. Today, vocal emotion recognition reaches broader commercial interests, such as employee mood identification [11], [12], the game industry [13], or call centres [14], where the analysis of users' emotional states could say much about clients' satisfaction [15].

- F. Noroozi was with Institute of Technology, University of Tartu, Estonia.
- M. Marjanovic and A. Njegus are with Faculty of Technical Sciences, Singidunum University, Belgrade 11000, Serbia.
- S. Escalera is with the Computer Vision Center, University of Barcelona, Barcelona and University of Autonoma, Barcelona, Spain.
- G. Anbarjafari is with the the iCV Research Lab, Institute of Technology, University of Tartu, Tartu, Estonia. He is also with Department of Electrical and Electronic Engineering, Hasan Kalyoncu University, Gaziantep, Turkey.
 E-mail: shb@icv.tuit.ut.ee

A vocal emotion recognition system consists of speech signal input, signal preprocessing, spectral analysis, feature extraction, emotion classification, and pattern recognition [15]. Humans produce speech signals, which comprise the basis of acoustics interaction. Speech signals convey the lexical and paralinguistic information which carry out the contents and emotions. The lexical information includes the conceptual structure that is related to the language. In contrast, paralinguistic features are not dependent on the semantic structure of the language [16], [17]. They can be extracted by using signal processing techniques to infer the human emotions based on speech signals, i.e. for vocal emotion recognition [18]–[20]. Since numerous paralinguistic features exist, selecting a strong and suitable set of features is a challenging task. A large number of extracted features usually increases the computational complexity and the classification error. Thus it is important to eliminate irrelevant and correlated features.

The features should be able to efficiently distinguish between different emotions. Additionally, they should be independent from the lexical or language-related contents of the words, since language-independent features are more robust and reliable when dealing with different languages. Furthermore, when using language-independent features, the automatic vocal emotion recognition system can be applied to databases with different languages. Otherwise, if language-dependent features are used, the system has to be changed every time in order to tailor it to the specifications of the language of the database. The features that have been used in the recently published research are pitch, intensity [21], formants [22], mel-frequency cepstral coefficients (MFCCs) [23] and filter bank energies (FBE) [24].

The majority of previous studies have exploited different types of features and classifiers. Recently, researchers have aimed at improving the performance rate and the computational cost of the automatic vocal emotion recognition system by selecting uncorrelated features that could reduce the possibility of misclassification [25]. Schull et al. use the dynamic base contour and filters such as wrapper based search, to create a feature set from features such as formants, MFCCs, intensity, and pitch [26], and to construct feature vectors. They have used classifiers such as support vector machine (SVM) [27], k-nearest neighbor (KNN) [28] and Naive Bayes [29] to test the result of classification with selected features. They have achieved the best performance by using MFCCs with the SVM classifier. Wagner et al. [30] used the principal component analysis (PCA) for feature selection, where the feature selection problem is investigated from a physiological point of view. They used well-known classifiers such as KNN and Multi-layer perceptrons Neural Networks (MLP) to compare the recognition performance rate before and after feature selection. Kostoulas et al. [31] and Anagnostopoulos et al. [32] have used a correlation based subset evaluator to determine the optimal subset of the features. Although these features improve the recognition rate, they are not independent from the language.

Languages are different in terms of grammatical and morphological properties. Actually the culture of the region that the language belongs to also affects the tone and this is called the "pragmatic" aspect. According to linguistics research, different dialects also affect the acoustics factors [33]. In addition, this influences the overall trend and strength by which the emotional expression shows its impact on the quantitative measures, i.e. the acoustic features. These characteristics of the voice convey the meanings of the spoken words and phrases. They are essential for expressing the feelings, intentions and emotions using particular patterns in the variations of paralinguistic features. This can affect the properties of every language [9]. The previous works show the undeniable effects of paralinguistic features in introducing emotions into speech and hierarchical communication [19].

In this paper, the interaction between humans and computers is investigated only based on acoustic features, such as pitch, intensity, formants, MFCCs and FBEs, together with other features such as autocorrelation [34], minimum [35], maximum [35], variance [36], standard deviation [37], percentiles [38], zero crossing rate (ZCR) [39] and ZCR density [40]. In total, 84 features have been extracted by using signal processing techniques. The main contribution of the proposed method is that the features used by the proposed method are independent from the language of the database and the type of classifier. The classifiers that are used in this paper, in order to determine the features which are independent from the choice of classifier, are multi-class SVM (M-SVM), KNN, and deep learning Neural Networks [41].

In order to verify the independence of the features from the language content, speech signals from three different languages, namely, Polish, English and Serbian, are utilized. The mentioned languages are categorized as Indo-European [42]. The Polish and the Serbian languages are from the Slavic category, and English is a Germanic language [43]. The Polish emotional speech database [44], the Surrey Audio-Visual Expressed Emotion (SAVEE) [45] dataset and the Serbian Emotional dataset [46] are used.

The closest research work to this paper is a work on

language-independent feature extraction proposed in [47]. They use four different datasets and 87 features and two classifiers. Although some of the features that we used are the same as their features, such as formants, pitch, intensity and MFCCs, we have used FBEs as a feature of the speech signal, and it gave good results. Also in this work a systematic justification on the choice of the features is provided. This work also contributes by using deep learning Neural Networks to investigate the recognition rate by using different training sets.

Another contribution of this work compared to previous works is that in this work we are also focusing on finding classifier-independent features. Different performance rates are obtained by different classification algorithms on the same constructed databases by using the same combinations of features.

We apply different classification methods to the proposed combination of language-independent features, in order to compare their performances, based on the recognition rates. We also use a Convolutional Neural Network (CNN) [48], [49], in order to evaluate the performance of the features extracted by using deep learning methods with the acoustic features, in terms of vocal emotion recognition efficiency. However, since CNNs usually expect images as their inputs, we extract the related spectrograms from the speech signals, which are represented as images, and can be used as inputs to the CNN. The remainder of the paper is structured as follows. The proposed method is described in Section 2. Then the experimental results are presented and discussed in Section 3. Finally, the paper is concluded in Section 4. The general block diagrams of procedures in this paper are shown in Figures 1 and 2 and the description of the details is produced in Section 2.

2 PROPOSED METHOD

In this section, we present the proposed approach for selecting the features which result in the development of language-independent vocal emotion recognition. For this purpose, feature extraction is first explained. Then the feature selection model is introduced, and finally a description of adopted classifiers is given.

2.1 Feature Extraction

Making a reliable dataset for the recognition problem is the first step. Inefficient and insufficient choices of the features can cause overlaps and misclassification [25]. As mentioned before, in the paralinguistic approach, by its nature, the acoustic signals could be used to extract numerous features by applying signal processing methods. In this research, 84 features have been extracted.

The paralinguistic elements of the voice such as loudness, speed and other elements, usually change between different languages. The paralinguistic features utilized by the proposed method are listed as follows with brief definitions:

• Pitch is known as a prosodic feature which can be characterized by the fundamental frequency [50], [51]. It is the lowest frequency component, and contains speaker-specific information. Pitch is shown as

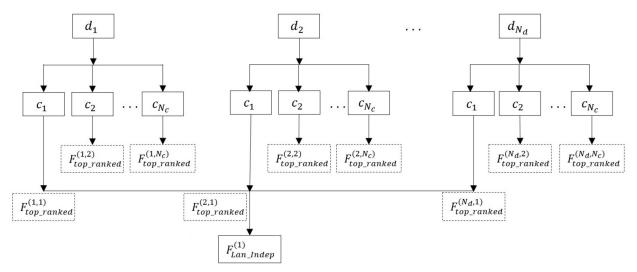


Fig. 1. Feature selection strategy flowchart for language-independent analysis.

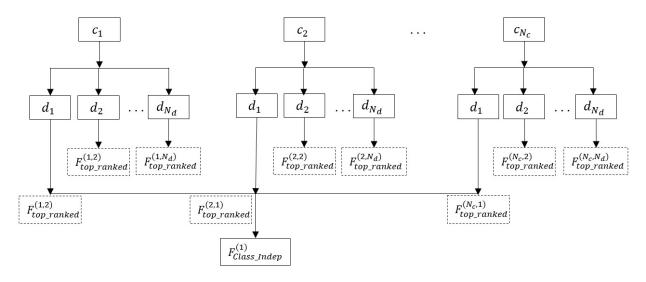


Fig. 2. Feature selection strategy flowchart for classifier-independent analysis.

 $\rho_0(s)$. It has been used in many studies on vocal emotion recognition, such as [24], [52].

- Intensity refers to the loudness of the speech signal *s*. It is measured at the position of the syllable peak, which is most commonly a vowel [53]. Examples of articles that utilized intensity as an important feature for vocal emotion recognition are [33], [54].
- The length of the vocal tract can be defined as a useful feature. Longer vocal tracts produce lower resonating frequencies which are known as formant frequencies. In [55], the length of the vocal tract was used for recognizing emotions based on speech.
- Standard deviation of the speech signal *s*, *std*, is also used as one of the acoustic features [56].
- MFCCs can be calculated according to the instructions given in [57]. MFCCs are well-known vocal features that have been used for emotion recognition in articles such as [15], [24].
- Another function that is used is the zero-crossing rate (ZCR). It counts the variations of the sign of

the data. ZCR is an important feature that has been utilized for vocal emotion recognition in [58], [59]. The formulation provided in [60] can be used for calculating ZCR.

- According to [61], formants are the spectral peaks of the sound spectrum of the voice. They are useful for distinguishing the elements of the speech (i.e. the vowels in the sound). They have been used for vocal emotion recognition in papers such as [15], [33]. The formant with the lowest frequency is named f_1 , the second f_2 , and the third f_3 .
- The last features category used in this paper is extracted by using the filter banks. In order to filter the speech file, FBEs, a method from [62], is applied. The FBEs have been used in studies such as [63] in order to perform vocal emotion recognition.

For extracting the features, we use signal processing techniques implemented in MATLAB and PRAAT software [64]. It should be noted that silence might also be meaningful and stand for a certain emotion, such as fear. If silence exists in the signal, it appears in the form of continuous zero intensity within the corresponding interval.

2.2 Classification

In order to perform classification, we adopt that notation used for the training set, $\{x_i, y_i\}$, where $x_i \in \mathbb{R}^{Nf}$ is a vector of extracted features, $i = \{1, ..., N\}$ (where N represents the number of the samples) and vector y_i represents its associated class.

In this paper, we use four classification methods. Due to their good performance, we applied two deep learning neural networks, the stochastic gradient descent algorithm and CNN [48], [49]. As a second classifier, as one of the most famous algorithms for the prediction of the class of new samples, we applied the nearest–neighbor rule [65]. As a third classifier, the M-SVM is used, which includes multiple binary SVMs [66].

2.2.1 Independent Feature Selection Strategy

In order to select language-independent features, first we observe three different datasets and three different classifiers. However, this strategy is flexible and can be easily expanded on N_d datasets and N_c classifiers. Let's consider that $D = \{d_1, d_2, ..., d_{N_d}\}$ represents the set of all datasets, $C = \{c_1, c_2, ..., c_{N_c}\}$ is the set of all classifiers, and $F = \{x_1, x_2, ..., x_{N_f}\}$ represents the set of all extracted features.

a) language-independent Features Selection Strategy

In order to find a subset of language-independent features, our objective is to form a subset $F_{top-ranked}^{(i,j)}$ of mtop-ranked features from the set F for the dataset d_i and the classifier c_j . This is achieved in the following ways:

- Our approach by testing the dataset *d_i* with classifier *c_j* just taking in account of each feature separately and comparing their recognition rates;
- In [67], 5 widely used filter methods are summarized and compared for the Serbian corpora:
 - Gain Ratio (GR) that evaluates the weight of a feature by measuring the gate ratio with respect to the class;
 - Information Gain (IG) evaluates the weight of a feature by measuring the information gain with respect to the class;
 - Correlation-based Feature Selection (CFS) evaluates the weight of a feature by measuring the correlation between it and the class;
 - ReliefF (RF) evaluates the feature weight by repeatedly sampling an instance and considering the value of the given feature for the nearest instance of the same and different classes;
 - 5) Symmetrical Uncertainty (SU) that evaluates the feature weight by measuring the symmetrical uncertainty with respect to the class.

After the features ranking, the subset $F_{top-ranked}^{(i,j)}$ can be represented as:

$$F_{top-ranked}^{(i,j)} = \left\{ x_1^{(i,j)}, x_2^{(i,j)}, \dots, x_m^{(i,j)} \right\}$$
(1)

4

 $x_m^{(i,j)}$ is the m^{th} feature of the dataset d_i where classifier c_j is applied. Observing the intersection of subsets $F_{top-ranked}^{(1,j)}$, $F_{top-ranked}^{(2,j)}$, and $F_{top-ranked}^{(N_d,j)}$, represented as:

$$F_{lan-indep}^{(j)} = \bigcap_{i=1}^{N_d} F_{top-ranked}^{(i,j)}$$
(2)

we are selecting the set of common features for the classifier c_j . Those features are considered as "language-independent". At the end, the subset of language-independent features is tested using all classifiers. Figure 1 illustrates the language-independent feature selection for the first classifier.

b) Classifier-independent Features Selection Strategy

Similar to language feature selection, in order to find a subset of classifier-independent features, our objective is to form a subset $F_{top-ranked}^{(i,j)}$ of m top-ranked features from the set F for the classifier c_i and the dataset d_j . The same as in the language-independent feature selection strategy, this is achieved by testing the dataset d_j with classifier c_i just taking into account each feature separately and comparing their recognition rates.

In the case of classifier-independent feature selection, using filter methods is not possible for feature ranking, since those methods are independent from the classifier. Therefore, the subset $F_{top-ranked}^{(i,j)}$ can be represented as in equation 1, where $x_m^{(i,j)}$ is the m^{th} feature of the dataset d_j where classifier c_i is applied. Observing the intersection of subsets $F_{top-ranked}^{(1,j)}$, $F_{top-ranked}^{(2,j)}$, ... and $F_{top-ranked}^{(N_c,j)}$ represented as:

$$F_{class-indep}^{(j)} = \bigcap_{i=1}^{N_c} F_{top-ranked}^{(i,j)}.$$
(3)

we are selecting the set of common features for the dataset d_j . Those features are "classifier-independent". At the end, the subset of classifier-independent features is tested using all classifiers. Figure 2 illustrates the classifier-independent feature selection for the first dataset.

Finally, to obtain both a language- and classifierindependent subset of features, we need to find a languageindependent features subset for all classifiers $F_{lan-indep}$, i.e.

$$F_{lan-indep} = \bigcap_{j=1}^{N_c} F_{lan-indep}^{(j)}$$
(4)

which is the same subset as a classifier-independent features subset for all languages, i.e:

$$F_{class-indep} = \bigcap_{j=1}^{N_d} F_{class-indep}^{(j)}.$$
 (5)

At the end, the subset of independent features is tested using all classifiers. Additionally, in the result section, we will show the performance of each classifier considering "special features" for classifier j that are made as a union of top p (p < m) ranked features for each dataset i, i.e:

J

$$F_{spec-feat} = \bigcup_{j=1}^{N_d} F_{top-ranked}^{(j)} \tag{6}$$

2.2.2 Most Affective Features Selection Strategy

In order to evaluate the effect of every feature in recognizing each of the emotions, every time, a certain classifier and a particular feature are considered, and the overall recognition rate is calculated for each of the emotions separately. For every emotion, the database is split into two sets, where one of the sets consists of all the samples that represent the considered emotion, and the other one consists of the rest of the samples. The leave-one-out method is used for cross validation. After doing so on all the emotions, a recognition rate is available for every emotion, i.e. seven values in total, which are helpful information for assessing the level of suitability of the particular feature and classifier under study for recognizing each of the emotions. The proposed method has been tested by using the AdaBoost classifier [68] and the Serbian database.

2.2.3 Classification by Using CNN

CNNs are strong, state-of-the-art deep learning tools for pattern recognition tasks, including classification of signals representing different emotional states. This is because of their well configured structures, consisting of multiple layers of neural networks. It enables them to determine the most distinctive features based on enormous collections of data [69]. In this section, we aim to compare the distinctiveness of the proposed set of language-independent, paralinguistic acoustic features with CNN-based features that are independent from the contents of the speech signals. Therefore, we utilize a CNN for performing classification on the same databases, i.e. Polish, SAVEE and Serbian. However, as CNNs usually take images as their inputs [70], we extract spectrograms from the speech signals, which can be converted to images. They provide proper representations of the speech signals, and can be used as inputs to the CNN. The CNN considers each image as an $n \times n$ matrix, and uses the convolution operator in order to implement a filter

vector. The output of the first convolution will be a new image, which will be passed through another convolution by a new filter. This procedure will continue until the most suitable feature vector elements $\{V_1, V_2, ..., V_n\}$ are found. Next, by using a neural network, the probability of each emotion class is calculated. The procedure of using a CNN for speech-based emotion recognition is shown in Fig. 3.

3 EXPERIMENTAL RESULTS AND DISCUSSION

3.1 Features Explanation

In this section, for experimental purposes, $N_f = 84$ stateof-the-art features have been used. Those features are commonly used in vocal based emotion recognition due to the important characteristics that they introduce in vocal based emotion recognition. According to [71], frequency-filtered FBEs are robust features that preserve the information carried by the frequencies. They conclude that good time and frequency filters can increase the recognition performance rate. FBEs are used in many papers such as [72], [73] to achieve high recognition performance.

MFCC is used in [74] as a suitable spectral feature. In [75], it is mentioned that MFCC correlates with the information about the vocal tract. It has been also mentioned that MFCC

considers the non-linear auditory perceptual system of the speaker, which is helpful for automatic vocal recognition.

Formants are also discussed in [75] as important features for speech-based emotion recognition. It has been shown that the sharpness of formants has distinctive properties which can be used for emotion recognition. In [76], it is shown that formants contain information about the static and dynamic properties of the speech, which show many aspects, such as vocal tract morphology, articulatory setting, dialect and speaking style, which are useful for emotion recognition.

In [77], the significance of pitch and intensity have been shown. Schuller et al. have concluded that the emotion recognition systems that use pitch and intensity are usually successful because of the supra-segmental nature of emotional speech signals. According to [74], the emotional state of the speaker changes the tensions of the vocal cord and the sub-glottal air pressure, which affect pitch. Thus it can be used for emotion recognition.

According to [77], [78], standard deviation, minimum, maximum, percentiles, autocorrelation, variation and mean are important statistical features. Some of these features are also used for extracting other features. For example, autocorrelation has been used in [79] for extracting the pitch.

In [80], the harmonic-to-noise ratio has been discussed. Despite the static harmonic-to-noise ratio of sustained vowels, they consider the dynamic movements of the articulatory organs. They have reported that by using the harmonic-tonoise ratio contour modeling, the classification error will be reduced because at limited frequency bands, they can be used to distinguish the pathologic voices [81], [82].

In [83], ZCR has been used for multimedia feature extraction. They have different categories of features. They mention that in the category of waveform features, ZCR is one of the most important features. Also in [84], ZCR is used as a feature for distinguishing voiced and unvoiced parts of speech signals. Also in [85] they have used ZCR for distinguishing and separating these parts. Those features, with the label that we use in this paper, are listed in Table 15.

3.2 Features Ranking Strategy

In order to find a subset of classifier-independent features, we form a subset of m = 22 top-ranked features from each data set for all used classifiers.

This is achieved in two ways:

a) First, by using our approach, i.e. by testing each dataset with each classifier and comparing their individual performances in terms of recognition rates. In order to calculate the recognition rate for each feature separately, $N_c = 3$ different classification methods, namely, KNN, M-SVM and Neural Networks with gradient descent, are used. KNN is chosen because it is a simple and efficient classifier, M-SVM is selected due to its speed and reasonable performance, and Neural Networks with gradient descent is picked due to its good performance.

b) Second, by using filter methods such as GR, IG, RF and SU only for language-independent feature selection, since in filter methods the subset selection procedure is independent from the classifier and is not applicable on classifier-independent feature selection.

In our experiment, we use $N_d = 3$ datasets, namely, Polish,

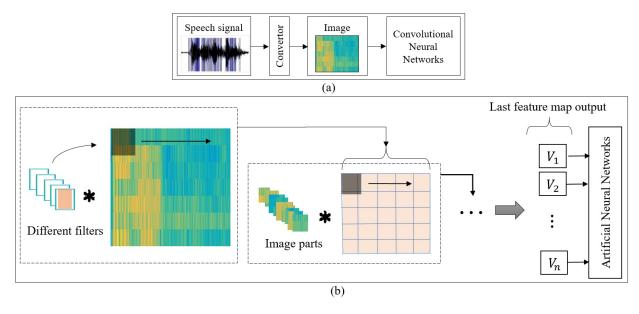


Fig. 3. The process of using a CNN for speech-based emotion recognition: (a) shows the process of making the spectrogram images based on the speech signals, and (b) shows the structure of the CNN classifier, which takes the spectrogram images as its inputs.

SAVEE (English) and Serbian. Five emotional states (anger, fear, neutral, happiness and sadness) are considered, and they are balanced within all corpora. Every emotion is assigned to 40 sample vectors in the Polish dataset, 60 samples in the SAVEE database and 30 samples in Serbian database. Due to the number of features that we use in experiments, every sample vector has 84 elements. Therefore, each element represents a feature that we extracted from all audio files, as shown in Fig. 4.

In the next step, each dataset is divided into 84 parts corresponding to each feature separately. Every new dataset matrix has $(40 \times 5 = 200)$, $(60 \times 5 = 300)$ or $(30 \times 5 = 150)$ rows for Polish, SAVEE or Serbian corpora, respectively. This results in 84 column vectors with 200 elements for the Polish dataset, 300 elements for the SAVEE database and 200 elements for the Serbian dataset. Therefore, the output of the second step is 84 datasets which will be input for the three classifiers. We use 10-folds cross validation. Then the performance of every feature for all used classifiers is individually evaluated.

Ranked features and the performance rates have been calculated for all possible combinations of languages and classifiers used in this work. The results of classification on the Polish database by KNN, M-SVM and Neural Network are illustrated in the appendix A respectively in Table 16, Table 17 and Table 18. These tables show the performance of every feature in the classification process. Table 19, Table 20 and Table 21 in appendix A represent the performance rates on the SAVEE dataset, and in Table 22, Table 23 and Table 24, the performance of features by KNN, M-SVM and Neural Network on the Serbian dataset is shown.

3.3 Language-independent Features Selection

Feature ranking obtained in the previous subsection conducts the feature selection that is performed in the second stage of the proposed algorithm. The ranking of the features is performed in two ways: according to their individual performance and using mentioned filter methods such as GR, IG, RF and SU. The feature selection strategy follows the flowcharts shown in Figs. 1 and 2. Any language dataset can be a case-study of these algorithms. Three sets are obtained through the first step for every language dataset, where every set shows the label of the feature with its performance with one of the mentioned classifiers. Using individual ranking, features performances for each language and each classifier are shown in the appendices 4 and 5. For each language, we have three tables for KNN, M-SVM and Neural Networks classifiers, where every table contains the label of the features. According to the ranking from Table 16 to Table 24, we present 3 categories of features shown in Table 32, Table 33 and Table 34 as follows:

- 1) Top selected 22 features;
- According to the flowchart shown in Fig. 1, from the top selected 22 features "Common features" is formed;
- "Special features" calculated from equation number 22, selecting *p*=10.

In order to compare individual ranking with state-of-theart filter methods, features selected using different filter methods, are shown in appendix B from Table 28 to Table 31. They are shown for each language, and those methods are independent from the classifier. In the same appendix according to the Tables, from 28 to 31, in Table 1, selected language-independent features for English, Polish and Serbian languages, using state-of-the-art filter methods, are shown. On the other hand, in appendix A, Table 2, selected language-independent features for English, Polish and Serbian languages are presented using individual features ranking. We can see that both approaches have in common the following features: Mean of FBE_{13} , $MFCC_1$, Mean of $MFCC_1$, Intensity, FBE_3 , FBE_9 , FBE_{11} , Mean of FBE_{12} . However, we can always select the optimum features subset according to their performance shown in the next subsection.

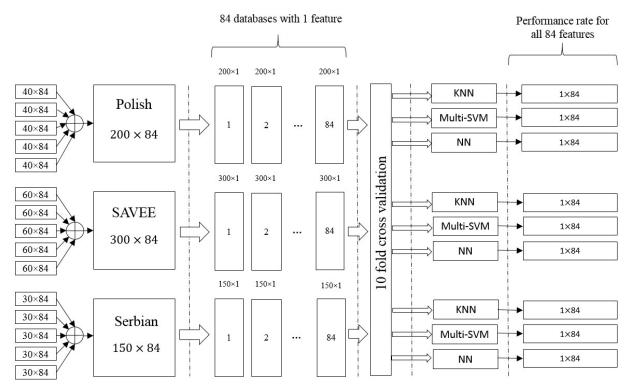


Fig. 4. Dataset construction and the classification strategy.

3.4 Classifier-independent Features Selection

A similar algorithm to the language-independent one is developed for a selection of classifier-independent features. The features that are independent from the classification method have been selected. In this case, the language is kept fixed, and then 22 features with the best performances in classification have been selected. This procedure has been performed on KNN, M-SVM and Neural Networks.

In the second step, the common features that are repeated in all three categories are selected. These selected features are independent from the classifier. Then the whole process is repeated for all the languages. According to the ranking from Table 16 to Table 24 in appendix A, we present three categories of features:

- 1) Top selected 22 features;
- According to the flowchart shown in Figure 2, "Common features" category from top selected 22 features is obtained;
- "Special features" is calculated from equation number 22, selecting *p*=10.

All three categories of features are presented from Table 35 to Table 37 in appendix B.

In the case of classifier-independent feature selection, we didn't compare individual ranking with state-of-the-art filter methods, since filter methods are independent from the classifier. Finally, in Table 3, selected classifier-independent features for English, Polish and Serbian languages are presented. According to the results shown in Table 1, Table 2 and Table 3, the number of features that are independent from the languages is fewer than the features that are independent from the classification method. This shows that the changes of language have stronger effects on the

performance of vocal based emotion recognition systems than the changes of classification method.

3.5 Performance of language-independent and Classifier-independent Features

Afterwards, in order to select the optimum features subset, the trainings are made by using four subsets of the features: "All features", "22 best features", "Special features" and "Common features" (i.e. language or classifier-independent features subset). The performances of language-independent features using state-of-the-art filter methods for each language is compared with the performance of language-independent features using individual ranking. This comparison for each language is shown from Table 4 to Table 6. Bold values signify that the results obtained using features selected by state-of-the-art filter methods are superated by the individual features ranking of our approach. The lower performance of state-of-the-art filter methods (where feature selection is a pre-processing step) sometimes is possible, because the criterion used for the feature selection is not very well adopted to the classification algorithm. However, assuming the performance obtained from Table 4 to Table 6, the optimum feature subset from Table 28 to Table 35 in appendix B can be chosen. On the other hand, from Table 7 to Table 9, the performance of classifier-independent features using individual feature ranking is shown for all three feature categories. According to these tables, we can choose the optimum subset from Table 36 in appendix B.

We implemented another strategy that shows which features are more effective for each emotion. Then in order to analyze which features are related to each emotion,

TABLE 1 All selected language-independent features using state-of-the-art filter methods

Independent features	GR	IG	RF	SU
Language-independent	Mean of FBE_{11} FBE_9 FBE_{10} Mean of FBE_{13}	Std FBE_2 Mean of FBE_{13} FBE_{11} Mean of FBE_{12} FBE_3 FBE_{10}	Max Intensity $MFCC_1$ Std Mean of $MFCC_1$ Mean of FBE_{13}	$\begin{array}{l} \text{Mean of } FBE_{13} \\ FBE_{11} \\ \text{Mean of } FBE_{12} \\ FBE_3 \\ FBE_{10} \\ FBE_9 \end{array}$

TABLE 2 All selected language-independent features using our ranking strategy

Independent features	KNN	M-SVM	Neural Network
Language-independent	$MFCC_1$ Mean of FBE_{13}	Intensity FBE_3 FBE_8 FBE_9 Mean of FBE_{13}	Mean of $MFCC_1$ FBE_9 FBE_{10} FBE_{11} Mean of FBE_{12} Mean of FBE_{13}

TABLE 3 All selected classifier-independent features using our ranking strategy

Independent features	Polish	SAVEE	Serbian
Method-independent	Intensity Standard deviation Minimum Variance Maximum $MFCC_1$ FBE_5 FBE_8 FBE_9 Mean of FBE_8 Mean of FBE_{13}	Standard deviation Zero-cross rate FBE_1 FBE_2 FBE_3 FBE_{10} FBE_{10} FBE_{12} FBE_{13} Mean of FBE_{12} Mean of FBE_{13}	$\begin{array}{c} MFCC_2\\ MFCC_4\\ MFCC_7\\ MFCC_{10}\\ \text{Mean of } MFCC_7\\ FBE_2\\ FBE_9\\ \text{Mean of } FBE_{13} \end{array}$

AdaBoost with decision stumps on the Serbian dataset is applied. Since AdaBoost is used to boost the performance of one-level decision trees (stumps) on binary classification problems, we made five datasets per each emotion, with two labels, e.g. happy and not happy. Weighted features per emotions and their recognition rate are shown in Table 10. In this paper, the best subset of features for recognizing each of the emotions is found, and the best for the recognition rate is obtained accordingly. For example, the highest performance in recognizing the happiness emotion, i.e. 90%, is achieved by using a subset of features which consists of mCC2, FBE9, mCC4, F123-median-mean, pitch and mCC10. The foregoing process is performed for all of the emotions. The best subset of features for recognition of each of the emotions and the corresponding best recognition rate are listed in Table 10. This method can work on the different languages, and it is a useful strategy to check the relation of the features with the particular emotion.

The classifier-independent feature set chosen based on the three classifiers KNN, MSVM and NN is evaluated using the same classifiers. Moreover, in order to ensure that overfitting is avoided, they are evaluated using four other classifiers, namely, RF, PCA-KNN, AdaBoost and LogitBoost. They are applied once to all the features, and once more to the mentioned classifiers-independent features, which are listed in Tables 35, 36 and 37, for the Polish, SAVEE and Serbian databases, respectively. Tables 11 and 12 provide comparisons of the performances of the three previous classifiers and the four new ones using all the features and the classifier-independent ones, respectively.

According to Table 11, the best three recognition rates using all the features on the Polish, SAVEE and Serbian databases are 68.88%, 66.50% and 73%, which have been achieved by RF, NN and NN classifiers, respectively. The Table also shows that RF can achieve a better performance compared to the previous classifiers, by using all the features on the Polish database. In addition, according to Table 12, the proposed method is not prone to over-fitting. More clearly, the selected classifier-independent features have led to improved performances, namely, 69.16% and 58.50%, by applying the RF classifier to the Polish and SAVEE databases, respectively. The foregoing values are considerably higher than the performance rates achieved by the classifiers that were the basis of choosing the features.

3.5.1 Comparison of the Language-independent Features with CNN-based Features

As aforementioned, in order to assess the efficiency of the proposed set of language-independent features, we compare them with CNN-based features. For this purpose, we combine the samples representing common labels from the Polish, Serbian and SAVEE (English) databases, which are anger, happiness, fear, sadness and neutral, into a unified database. The audio files are first modified in order to have the same length. Then the spectrogram images are built for all the audio files. Next, each of the images is resized to $\{227 \times 227\}$ pixels. Then the CNN is applied to the spectrograms, which has resulted in an average recognition rate of 33.63%. Afterward, the language-independent features listed in Tables 2 and 15 are extracted from all the speech signals, and merged into a dataset. Next, the KNN, NN and MSVM classifiers are applied to the dataset, by using 10fold cross validation for evaluation. As could be seen from Table 14, the language-independent features have led to average recognition rates of 52.36%, 39% and 34.71%, by using the KNN, MSVM and NN classifiers, respectively, which are all higher than the CNN-based average recognition rate. Thus it can be concluded that for a language-independent emotion recognition framework, the proposed combination of paralinguistic acoustic features provides a better distinction between different emotional states, compared to the CNN-based features extracted from spectrograms.

3.5.2 Language-independent Features – Polish, SAVEE, Serbian and Italian

In order to show the flexibility of our approach, after completing the experiment with three corpora (Polish, SAVEE TABLE 4 The comparison of the performance of language-independent features using state-of-the-art filter methods and our ranking strategy for the Polish dataset

The Polish	KNN Performance (%)	M-SVM Performance (%)	Neural Networks Performance (%)
All features	53.50	61.00	66.50
22 best features GR/our approach	57.00/54.50	58.50/57.50	55.50 /58.00
Common features GR/our approach	44.00 /46.50	40.00 /51.00	48.00/45.00
Special features GR/our approach	47.00 /51.00	59.00/57.50	57.00/52.90
22 best features IG/our approach	57.50/54.50	57.00 /57.50	53.50 /58.00
Common features IG/our approach	50.50/46.50	50.50 /51.00	46.00/45.00
Special features IG/our approach	57.00/51.00	59.50/57.50	58.00/52.90
22 best features RF/our approach	60.50/54.50	59.50/57.50	62.00/58.00
Common features RF/our approach	50.50/46.50	47.50 /51.00	45.50/45.00
Special features RF/our approach	58.00/51.00	60.00/57.50	60.50/52.90
22 best features SU/our approach	52.00 /54.50	55.00 /57.50	48.00 /58.00
Common features SU/our approach	42.50 /46.50	42.00 /51.00	42.50 /45.00
Special features SU/our approach	50.50 /51.00	60.50/57.50	60.50/52.90

TABLE 5

The comparison of performance of language-independent features using state-of-the-art filter methods and our ranking strategy for the SAVEE dataset

The SAVEE	KNN Performance (%)	M-SVM	Neural Networks
	icitivi renomance (70)	Performance (%)	Performance (%)
All features	57.87	60.00	65.55
22 best features GR/our approach	61.39/58.61	51.11 /54.16	46.39 /53.33
Common features GR/our approach	42.77 /46.66	43.89/43.61	43.89 /46.94
Special features GR/our approach	57.22 /59.16	48.89 /52.50	48.05/48.89
22 best features IG/our approach	59.44/58.61	53.33 /54.16	47.50 /53.33
Common features IG/our approach	52.22/46.66	45.00/43.61	45.83/46.94
Special features IG/our approach	57.50 /59.16	53.33/52.50	48.33/48.89
22 best features RF/our approach	60.55/58.61	58.33/54.16	54.16/53.33
Common features RF	57.22/46.66	45.58/43.61	45.83/46.94
Special features RF/our approach	58.05 /59.16	48.89 /52.50	49.17/48.89
22 best features SU/our approach	59.44/58.61	53.33/54.16	47.22 /53.33
Common features SU/our approach	46.94/46.66	44.16/43.61	44.44/46.94
Special features SU/our approach	55.28 /59.16	52.22 /52.50	46.39 /48.89

and Serbian), in this experiment the Italian corpora has also been used, and the proposed approach for feature ranking has been applied to it. The Italian corpus is built from voices simulating six emotional states (disgust, fear, anger, joy, surprise and sadness) plus the neutral state. The database includes 84 samples for each emotion, which have been acted by four subjects, i.e. two men and two women.

Assuming 22 top features from the ranking list and following the language-independent feature selection strategy, we observed the intersection with features presented in Table 2. According to Table 13, language-independent features for the Polish, SAVEE, Serbian and Italian corpora are: mean of $MFCC_1$, FBE_8 , FBE_9 , Mean of FBE_{13} , FBE_{10} and FBE_{11} , depending on the method that is used for classification. We apply the process that was described in Section 3.5.1 to the Italian database as well, in order to verify that the proposed features perform similarly well on different corpora and different languages. First, we make a new database by combining the samples from the five emotions that are common between all the four available databases. We extract the selected language-independent features that are listed in Table 13. Then we apply each of the KNN, MSVM and NN classifiers. They have resulted in recognition rates of 44.77%, 40.77% and 42.22%, respectively. The foregoing rates show the robustness of the proposed language-independent features against changes of language. Finally, we obtain spectrograms from the wave files in the combined database, as inputs to the CNN. The achieved recognition rate is 32.19%, which shows that the proposed feature ranking method results in feature sets that are more distinctive than the features selected by powerful deep learning neural networks, i.e. CNNs.

4 CONCLUSION

In this study, we have proposed a systematic approach for analyzing the state-of-the-art voice quality features to obtain the set of features that can be used for emotion recognition, regardless of the spoken language and method that is adopted for the classification. Adding up more features is always a possibility, and in order to draw a border line, we decided to use only those features which have been employed by other researchers in the field. The TABLE 6 The comparison of performance of language-independent features using state-of-the-art filter methods and our ranking strategy for the Serbian dataset

The Serbian	KNN Performance (%)	M-SVM	Neural Networks
The Serbian	KININ I EHOIMance (78)	Performance (%)	Performance (%)
All features	66.00	70.00	73.30
22 best features GR/our approach	74.00/70.67	78.00/70.66	76.00/75.33
Common features GR/our approach	58.67/42.00	52.00/52.00	52.67/52.67
Special features GR/our approach	64.00 /64.66	70.67 /76.00	74.00/70.33
22 best features IG/our approach	73.33/70.67	76.67/70.66	76.00/75.33
Common features IG/our approach	62.67/42.00	61.33/52.00	61.33/52.67
Special features IG/our approach	64.67/64.66	73.33/76.00	74.00/70.33
22 best features RF/our approach	70.67/70.67	76.67/70.66	74.00 /75.33
Common features RF/our approach	41.33 /42.00	47.33/52.00	46.67 /52.67
Special features RF/our approach	68.00/64.66	73.33/76.00	72.67/70.33
22 best features SU/our approach	73.33/70.67	76.67/70.66	76.67/75.33
Common features SU/our approach	60.67/42.00	50.67 /52.00	50.00 /52.67
Special features SU/our approach	63.33 /64.66	71.33/76.00	70.67/70.33

TABLE 7 Performance of classifier-independent features using our ranking strategy-Polish dataset

The Polish	KNN Performance (%)	M-SVM Performance (%)	Neural Networks Performance (%)
All features	53.50	61.00	66.50
22 best features	54.50	57.50	58.00
Common features	54.50	56.50	49.00
Special features	43.00	54.50	52.50

TABLE 8 Performance of classifier-independent features using our ranking strategy for the SAVEE dataset

The SAVEE	KNN Performance (%)	M-SVM Performance (%)	Neural Networks Performance (%)
All features	57.87	60.00	65.55
22 best features	58.61	54.16	53.33
Common features	58.33	52.22	48.33
Special features	63.05	51.67	49.16

proposed algorithm is composed of three stages. In the first stage, feature ranking analyzing the state-of-the-art voice quality features is performed. In the second stage, finding the subset of the common features for each language and classifier is described. In the third stage, we compare our approach with state-of-the-art filter methods, comparing their results in terms of recognition rate. According to the obtained results, the optimal sets of features which result in reasonably good performance and are language and classifier-independent could be found. It is shown that in some cases, since the filter methods are a pre-processing step, the criterion used for the feature selection is not very well adopted to the classification algorithm, which might result in lower performance. Additionally, in the case of classifier-independent feature selection, using filter methods for feature ranking is not possible, since those methods are independent from the classifier. However, assuming the results obtained using our approach for feature ranking and state-of-the-art filter methods, the optimal sets of features, which result in reasonably good performance and are language and classifier-independent, are found. On the other hand, wrapper methods, where every subset that is proposed by the subset selection measure is evaluated in the

TABLE 9 Performance of classifier-independent features using our ranking strategy for the Serbian dataset

The Serbian	KNN Performance (%)	M-SVM Performance (%)	Neural Networks Performance (%)
All features	66.50	70.00	73.30
22 best features	70.67	70.66	75.33
Common features	66.00	66.00	65.33
Special features	52.00	65.33	63.33

context of the learning algorithm, gives the result that many computationally intensive learning algorithms cannot be used for the classification. Therefore, we didn't use it for the purpose of our research. Although we have used only three different corpora (English, Polish and Serbian) and three different methods (KNN, M-SVM and Neural Network), the proposed strategy is flexible and can be easily expanded to include an unlimited number of languages and classifiers. It is shown that our method for selecting the most significant language-independent and method-independent features in many cases outperforms state-of-the-art filter methods. At the end, it is shown that classifiers based on the introduced language-independent features outperforms even the CNN method that uses extracted spectrograms from the speech signals.

For future work, and in order to obtain a higher emotion recognition accuracy, we will extend our research by using audio-visual data.

ACKNOWLEDGEMENT

This work has been partially supported by Estonian Research Grant (PUT638), the Estonian Centre of Excellence in IT (EXCITE) funded by the European Regional Development Fund, the Scientific and Technological Research Council of Turkey (TÜBİTAK) (Proje 1001 - 116E097), the Spanish project TIN2016-74946-P (MINECO/FEDER, UE) and CERCA Programme / Generalitat de Catalunya. We gratefully acknowledge the support of NVIDIA Corporation with the donation of the Titan Xp GPU used for this research.

Emotions:	Happiness	Angry	Fear	Sadness	Neutral
					CC7
	mCC2		std	FBE2	FBE13
	FBE9	ZCR density	ZCR density	FBE9	CC8
Weighted features	CC4	FBE2m	mCC2	ZCR density	max
Weighted features:	F123 _ median _ mean	FBE1	CC8	ZCR	CC2
	pitch	F2 _ median	FBE10	mFBE13	Intensity
	mCC10		ZCR	CC2min	mFBE13
					FBE2
Recognition rate:	90%	81.33%	78.67%	94.67%	91.33%

TABLE 11 Comparison of performances (%) of new classifiers with previous classifiers based on all features

All Features	SAVEE	Polish	Serbian
KNN	57.87	53.50	66.50
MSVM	60.00	61.00	70.00
NN	65.55	66.50	73.30
RF	68.88	63.00	55.55
PCA-KNN	52.50	60.55	50.00
Adaboost	45.55	36.50	43.33
LogitBoost	60.27	60.00	50.55

TABLE 12 Comparison of performances (%) of new classifiers with previous classifiers based on common classifier-independent features

Common Features	SAVEE	Polish	Serbian
KNN	58.33	54.50	66.00
MSVM	52.22	56.50	66.00
NN	48.33	49.00	65.33
RF	69.16	58.50	53.33
PCA-KNN	52.50	55.83	49.44
Adaboost	45.83	36.5	44.44
LogitBoost	57.22	54.5	57.22

REFERENCES

- M. G. Helander, Handbook of human-computer interaction. Elsevier, 2014.
- [2] S. S. Rautaray and A. Agrawal, "Vision based hand gesture recognition for human computer interaction: a survey," *Artificial Intelligence Review*, vol. 43, no. 1, pp. 1–54, 2015.
- [3] H. Demirel and G. Anbarjafari, "Data fusion boosted face recognition based on probability distribution functions in different colour channels," *EURASIP Journal on Advances in Signal Processing*, vol. 2009, p. 25, 2009.
- [4] R. E. Haamer, K. Kulkarni, N. Imanpour, M. A. Haque, E. Avots, M. Breisch, K. Nasrollahi, S. E. Guerrero, C. Ozcinar, X. Baro et al., "Changes in facial expression as biometric: A database and benchmarks of identification," in *IEEE Conf. on Automatic Face and Gesture Recognition Workshops*. IEEE, 2018.
- [5] J. Gorbova, E. Avots, I. Lüsi, M. Fishel, S. Escalera, and G. Anbarjafari, "Integrating vision and language for first-impression personality analysis," *IEEE MultiMedia*, vol. 25, no. 2, pp. 24–33, 2018.
- [6] K. Kulkarni, C. Corneanu, I. Ofodile, S. Escalera, X. Baró, S. Hyniewska, J. Allik, and G. Anbarjafari, "Automatic recognition of facial displays of unfelt emotions," *IEEE Transactions on Affective Computing*, 2018.
- [7] A. Mencattini, E. Martinelli, G. Costantini, M. Todisco, B. Basile, M. Bozzali, and C. Di Natale, "Speech emotion recognition using amplitude modulation parameters and a combined feature selection procedure," *Knowledge-Based Systems*, vol. 63, pp. 68–81, 2014.

TABLE 13 All selected language-independent features using our ranking strategy–Italian corpora added

Independent features	KNN	MSVM	Neural Network
Language-independent	$MFCC_1$	FBE_8 FBE_9 Mean of FBE_{13}	FBE_9 FBE_{10} FBE_{11}

- [8] C. Corneanu, F. Noroozi, D. Kaminska, T. Sapinski, S. Escalera, and G. Anbarjafari, "Survey on emotional body gesture recognition," *IEEE Transactions on Affective Computing*, 2018.
- [9] M. El Ayadi, M. S. Kamel, and F. Karray, "Survey on speech emotion recognition: Features, classification schemes, and databases," *Pattern Recognition*, vol. 44, no. 3, pp. 572–587, 2011.
- [10] J. B. Wiggins, J. F. Grafsgaard, K. E. Boyer, E. N. Wiebe, and J. C. Lester, "The relationship between task difficulty and emotion in online computer programming tutoring," in *Proceedings of the 45th ACM technical symposium on Computer science education*. ACM, 2014, pp. 721–721.
- [11] W.-C. Tsai, "Determinants and consequences of employee displayed positive emotions," *Journal of management*, vol. 27, no. 4, pp. 497–512, 2001.
- pp. 497–512, 2001.
 [12] J. Gorbova, I. Lüsi, A. Litvin, and G. Anbarjafari, "Automated screening of job candidate based on multimodal video processing," in *Proceedings of the IEEE Conference on Computer Vision and Pattern Recognition Workshops*, 2017, pp. 29–35.
- [13] T. Vogt, E. André, and N. Bee, "Emovoice—a framework for online recognition of emotions from voice," in *Perception in multimodal dialogue systems*. Springer, 2008, pp. 188–199.
- [14] S. M. Yacoub, S. J. Simske, X. Lin, and J. Burns, "Recognition of emotions in interactive voice response systems." in *INTER-SPEECH*, 2003, pp. 729–732.
- [15] W. Dai, D. Han, Y. Dai, and D. Xu, "Emotion recognition and affective computing on vocal social media," *Information & Management*, vol. 52, no. 7, pp. 777–788, 2015.
- [16] B. Schuller, S. Steidl, A. Batliner, F. Burkhardt, L. Devillers, C. MüLler, and S. Narayanan, "Paralinguistics in speech and language—state-of-the-art and the challenge," *Computer Speech & Language*, vol. 27, no. 1, pp. 4–39, 2013.
- [17] L. Chen, X. Mao, Y. Xue, and L. L. Cheng, "Speech emotion recognition: Features and classification models," *Digital signal processing*, vol. 22, no. 6, pp. 1154–1160, 2012.
- [18] F. Noroozi, T. Sapiński, D. Kamińska, and G. Anbarjafari, "Vocalbased emotion recognition using random forests and decision tree," *International Journal of Speech Technology*, pp. 1–8, 2017.
- [19] J. M. Zarate, X. Tian, K. J. Woods, and D. Poeppel, "Multiple levels of linguistic and paralinguistic features contribute to voice recognition," *Scientific reports*, vol. 5, 2015.
- [20] D. Kamińska, T. Sapiński, and G. Anbarjafari, "Efficiency of chosen speech descriptors in relation to emotion recognition," EURASIP Journal on Audio, Speech, and Music Processing, vol. 2017, no. 1, p. 3, 2017.
- [21] J. B. Alonso, J. Cabrera, M. Medina, and C. M. Travieso, "New approach in quantification of emotional intensity from the speech signal: emotional temperature," *Expert Systems with Applications*, vol. 42, no. 24, pp. 9554–9564, 2015.

11

TABLE 14

investigation of performance of language-independent features by compering with the CNN results based on combination of all samples of English, Polish and Serbian languages.

	Anger	Fear	Happiness	Neutral	Sadness	Average Recognition Rate
CNN	75.82	14.29	3.30	59.34	15.38	33.63
KNN	48.75	25.63	33.13	59.38	55.63	52.36
NN	77.50	0.00	0.6	20.00	49.38	34.71
MSVM	57.5	20.0	0.00	62.50	26.25	39.12

- [22] K. Tamuri and M. Mihkla, "Expression of basic emotions in estonian parametric text-to-speech synthesis," *Eesti ja soome-ugri* keeleteaduse ajakiri. Journal of Estonian and Finno-Ugric Linguistics, vol. 6, no. 3, pp. 145–168, 2015.
- [23] B. Ayoub, K. Jamal, and Z. Arsalane, "An analysis and comparative evaluation of mfcc variants for speaker identification over voip networks," in *Information Technology and Computer Applications Congress (WCITCA)*, 2015 World Congress on. IEEE, 2015, pp. 1–6.
- [24] Y. Pan, P. Shen, and L. Shen, "Speech emotion recognition using support vector machine," *International Journal of Smart Home*, vol. 6, no. 2, pp. 101–108, 2012.
- [25] C.-N. Anagnostopoulos, T. Iliou, and I. Giannoukos, "Features and classifiers for emotion recognition from speech: a survey from 2000 to 2011," *Artificial Intelligence Review*, vol. 43, no. 2, pp. 155–177, 2015.
- [26] B. Schuller, S. Reiter, and G. Rigoll, "Evolutionary feature generation in speech emotion recognition," in *Multimedia and Expo*, 2006 *IEEE International Conference on*. IEEE, 2006, pp. 5–8.
- [27] M. Tan, L. Wang, and I. W. Tsang, "Learning sparse svm for feature selection on very high dimensional datasets," in *Proceedings of the* 27th International Conference on Machine Learning (ICML-10), 2010, pp. 1047–1054.
- [28] T.-L. Pao, C.-H. Wang, and Y.-J. Li, "A study on the search of the most discriminative speech features in the speaker dependent speech emotion recognition," in *Parallel Architectures, Algorithms* and Programming (PAAP), 2012 Fifth International Symposium on. IEEE, 2012, pp. 157–162.
- [29] N. Tomašev, M. Radovanović, D. Mladenić, and M. Ivanović, "Hubness-based fuzzy measures for high-dimensional k-nearest neighbor classification," *International Journal of Machine Learning* and Cybernetics, vol. 5, no. 3, pp. 445–458, 2014.
- [30] J. Wagner, J. Kim, and E. André, "From physiological signals to emotions: Implementing and comparing selected methods for feature extraction and classification," in *Multimedia and Expo*, 2005. *ICME 2005. IEEE International Conference on*. IEEE, 2005, pp. 940– 943.
- [31] T. Kostoulas, T. Ganchev, A. Lazaridis, and N. Fakotakis, "Enhancing emotion recognition from speech through feature selection," in *Text, speech and dialogue*. Springer, 2010, pp. 338–344.
- [32] C. N. Anagnostopoulos and E. Vovoli, "Sound processing features for speaker-dependent and phrase-independent emotion recognition in berlin database," in *Information systems development*. Springer, 2009, pp. 413–421.
- [33] P. Laukka, D. Neiberg, and H. A. Elfenbein, "Evidence for cultural dialects in vocal emotion expression: Acoustic classification within and across five nations." *Emotion*, vol. 14, no. 3, p. 445, 2014.
- [34] J. D. Markel and A. J. Gray, *Linear prediction of speech*. Springer Science & Business Media, 2013, vol. 12.
- [35] P. C. Loizou, Speech enhancement: theory and practice. CRC press, 2013.
- [36] J. Li, L. Deng, Y. Gong, and R. Haeb-Umbach, "An overview of noise-robust automatic speech recognition," *Audio, Speech, and Language Processing, IEEE/ACM Transactions on*, vol. 22, no. 4, pp. 745–777, 2014.
- [37] B. Schuller, G. Rigoll, and M. Lang, "Hidden markov modelbased speech emotion recognition," in *Acoustics, Speech, and Signal Processing*, 2003. *Proceedings.(ICASSP'03).* 2003 IEEE International Conference on, vol. 2. IEEE, 2003, pp. II–1.
- [38] O.-W. Kwon, K. Chan, J. Hao, and T.-W. Lee, "Emotion recognition by speech signals." in *INTERSPEECH*. Citeseer, 2003.
- [39] V. Madisetti, Digital signal processing fundamentals. CRC press, 2009.
- [40] S. G. Tanyer and H. Ozer, "Voice activity detection in nonstation-

ary noise," IEEE Transactions on Speech and Audio Processing, vol. 8, no. 4, pp. 478–482, 2000.

- [41] L. Deng and D. Yu, "Deep learning: Methods and applications," Foundations and Trends in Signal Processing, vol. 7, no. 3–4, pp. 197– 387, 2014.
- [42] E. Sapir, Language. Cambridge University Press, 2014.
- [43] S. H. Marinova-Todd, L. S. Siegel, and S. Mazabel, "The association between morphological awareness and literacy in english language learners from different language backgrounds," *Topics in Language Disorders*, vol. 33, no. 1, pp. 93–107, 2013.
- [44] P. Staroniewicz, "Polish emotional speech database-design," in Proc. of 55th Open Seminar on Acoustics, Wroclaw, Poland, 2008, pp. 373–378.
- [45] P. Jackson and S. Haq, "Surrey audio-visual expressed emotion(savee) database," 2014.
- [46] S. T. Jovicic, Z. Kasic, M. Dordevic, and M. Rajkovic, "Serbian emotional speech database: design, processing and evaluation," in 9th Conference Speech and Computer, 2004.
- [47] A. Shaukat and K. Chen, "Exploring language-independent emotional acoustic features via feature selection," arXiv preprint arXiv:1009.0117, 2010.
- [48] L. Bottou, "Large-scale machine learning with stochastic gradient descent," in *Proceedings of COMPSTAT'2010*. Springer, 2010, pp. 177–186.
- [49] Q. V. Le, "A tutorial on deep learning part 1: Nonlinear classifiers and the backpropagation algorithm," 2015.
- [50] W. Hess, Pitch determination of speech signals: algorithms and devices. Springer Science & Business Media, 2012, vol. 3.
- [51] S.-H. Lee, T.-Y. Hsiao, and G.-S. Lee, "Audio–vocal responses of vocal fundamental frequency and formant during sustained vowel vocalizations in different noises," *Hearing research*, vol. 324, pp. 1– 6, 2015.
- [52] E. Globerson, N. Amir, O. Golan, L. Kishon-Rabin, and M. Lavidor, "Psychoacoustic abilities as predictors of vocal emotion recognition," *Attention, Perception, & Psychophysics*, vol. 75, no. 8, pp. 1799–1810, 2013.
- [53] J. Harrington, Phonetic analysis of speech corpora. John Wiley & Sons, 2010.
- [54] G. Chronaki, J. A. Hadwin, M. Garner, P. Maurage, and E. J. Sonuga-Barke, "The development of emotion recognition from facial expressions and non-linguistic vocalizations during childhood," *British Journal of Developmental Psychology*, vol. 33, no. 2, pp. 218–236, 2015.
- [55] I. Siegert, D. Philippou-Hübner, K. Hartmann, R. Böck, and A. Wendemuth, "Investigation of speaker group-dependent modelling for recognition of affective states from speech," *Cognitive Computation*, vol. 6, no. 4, pp. 892–913, 2014.
- [56] R. Allgood and P. Heaton, "Developmental change and crossdomain links in vocal and musical emotion recognition performance in childhood," *British Journal of Developmental Psychology*, vol. 33, no. 3, pp. 398–403, 2015.
- [57] I. Stankovic, "Improvement of thai speech emotion recognition using face feature analysis," Ph.D. dissertation, Prince of Songkla University, 2012.
- [58] K. Wang, N. An, B. N. Li, Y. Zhang, and L. Li, "Speech emotion recognition using fourier parameters," *IEEE Transactions on Affective Computing*, vol. 6, no. 1, pp. 69–75, 2015.
- [59] A. Origlia, F. Cutugno, and V. Galatà, "Continuous emotion recognition with phonetic syllables," *Speech Communication*, vol. 57, pp. 155–169, 2014.
- [60] F. Gouyon, F. Pachet, O. Delerue et al., "On the use of zero-crossing rate for an application of classification of percussive sounds," in Proceedings of the COST G-6 conference on Digital Audio Effects (DAFX-00), Verona, Italy, 2000.

- [61] G. Fant, "Acoustic theory of speech production. the hague, the netherlands: Mouton & co," 1960.
- [62] M. D. Skowronski and J. G. Harris, "Improving the filter bank of a classic speech feature extraction algorithm," in *Circuits and Systems*, 2003. ISCAS'03. Proceedings of the 2003 International Symposium on, vol. 4. IEEE, 2003, pp. IV–281.
- [63] D. D. Joshi and M. Zalte, "Recognition of emotion from marathi speech using mfcc and dwt algorithms," *International Journal* of Advanced Computer Engineering and Communication Technology (IJACECT), vol. 2, no. 2013, 2013.
- [64] P. Boersma and D. Weenink, "Praat software," Amsterdam: University of Amsterdam, 2013.
- [65] K. Q. Weinberger, J. Blitzer, and L. K. Saul, "Distance metric learning for large margin nearest neighbor classification," in Advances in neural information processing systems, 2005, pp. 1473–1480.
- [66] C. Cortes and V. Vapnik, "Support-vector networks," Machine learning, vol. 20, no. 3, pp. 273–297, 1995.
- [67] A. Njegus, M. Marjanovic-Jakovljevic, and G. Anbarjafari, "Performance analysis of vocal emotion recognition using selective speech features," in *Electrical, Electronic and Computing Engineering* (ETRAN), 2016 3rd International Conference on, 2016, pp. 1–4.
- [68] Y. Freund, R. Schapire, and N. Abe, "A short introduction to boosting," *Journal-Japanese Society For Artificial Intelligence*, vol. 14, no. 771-780, p. 1612, 1999.
- [69] A. Bhandare, M. Bhide, P. Gokhale, and R. Chandavarkar, "Applications of convolutional neural networks," *International Journal of Computer Science and Information Technologies*, pp. 2206–2215, 2016.
- [70] J. Schmidhuber, "Deep learning in neural networks: An overview," Neural networks, vol. 61, pp. 85–117, 2015.
- [71] C. Nadeu, D. Macho, and J. Hernando, "Time and frequency filtering of filter-bank energies for robust hmm speech recognition," *Speech Communication*, vol. 34, no. 1, pp. 93–114, 2001.
- [72] M. Wolf and C. Nadeu, "Channel selection measures for multimicrophone speech recognition," *Speech Communication*, vol. 57, pp. 170–180, 2014.
- [73] I. Esmaili, N. J. Dabanloo, and M. Vali, "Automatic classification of speech dysfluencies in continuous speech based on similarity measures and morphological image processing tools," *Biomedical Signal Processing and Control*, vol. 23, pp. 104–114, 2016.
- [74] V. Delic, M. Bojanic, M. Gnjatovic, M. Secujski, and S. Jovicic, "Discrimination capability of prosodic and spectral features for emotional speech recognition," *Elektronika ir Elektrotechnika*, vol. 18, no. 9, pp. 51–54, 2012.
- [75] K. S. Rao and S. G. Koolagudi, "Robust emotion recognition using pitch synchronous and sub-syllabic spectral features," in *Robust Emotion Recognition using Spectral and Prosodic Features*. Springer, 2013, pp. 17–46.
- [76] J. C. Ingram, R. Prandolini, and S. Ong, "Formant trajectories as indices of phonetic variation for speaker identification," *International Journal of Speech Language and the Law*, vol. 3, no. 1, pp. 129–145, 2013.
- [77] B. Schuller, A. Batliner, S. Steidl, and D. Seppi, "Recognising realistic emotions and affect in speech: State of the art and lessons learnt from the first challenge," *Speech Communication*, vol. 53, no. 9, pp. 1062–1087, 2011.
- [78] R. Fernandez and R. Picard, "Recognizing affect from speech prosody using hierarchical graphical models," Speech Communication, vol. 53, no. 9, pp. 1088–1103, 2011.
- [79] T. Shimamura and H. Kobayashi, "Weighted autocorrelation for pitch extraction of noisy speech," *IEEE transactions on speech and audio processing*, vol. 9, no. 7, pp. 727–730, 2001.
- [80] J.-W. Lee, S. Kim, and H.-G. Kang, "Detecting pathological speech using contour modeling of harmonic-to-noise ratio," in Acoustics, Speech and Signal Processing (ICASSP), 2014 IEEE International Conference on. IEEE, 2014, pp. 5969–5973.
- [81] R. J. Moran, R. B. Reilly, P. De Chazal, and P. D. Lacy, "Telephonybased voice pathology assessment using automated speech analysis," *Biomedical Engineering, IEEE Transactions on*, vol. 53, no. 3, pp. 468–477, 2006.
- [82] A. Gelzinis, A. Verikas, and M. Bacauskiene, "Automated speech analysis applied to laryngeal disease categorization," *Computer Methods and Programs in Biomedicine*, vol. 91, no. 1, pp. 36–47, 2008.
- [83] F. Eyben, F. Weninger, F. Gross, and B. Schuller, "Recent developments in opensmile, the munich open-source multimedia feature extractor," in *Proceedings of the 21st ACM international conference on Multimedia*. ACM, 2013, pp. 835–838.

- [84] M. Jalil, F. A. Butt, and A. Malik, "Short-time energy, magnitude, zero crossing rate and autocorrelation measurement for discriminating voiced and unvoiced segments of speech signals," in *Technological Advances in Electrical, Electronics and Computer Engineering* (*TAEECE*), 2013 International Conference on. IEEE, 2013, pp. 208– 212.
- [85] D. Shete, S. Patil, and P. Patil, "Zero crossing rate and energy of the speech signal of devanagari script," *IOSR-JVSP*, vol. 4, no. 1, pp. 1–5, 2014.

TABLE 15 Numerical label for every feature

Feature name	Label	Feature name	Label	Feature name	Label	Feature name	Label
Max of first formant	x_1	Std	x_{22}	$MFCC_{11}$	x_{43}	FBE_6	x_{64}
Max of second formant	x_2	Autocorrolation	x_{23}	$MFCC_{12}$	x_{44}	FBE_7	x_{65}
Max of third formant	x_3	Pitch	x_{24}	$MFCC_{13}$	x_{45}	FBE_8	x_{66}
Min of first formant	x_4	Harm-to-noise	x_{25}	Mean $(MFCC_1)$	x_{46}	FBE_9	x_{67}
Min of second formant	x_5	Min	x_{26}	Mean $(MFCC_2)$	x_{47}	FBE_{10}	x_{68}
Min of third formant	x_6	Mean	x_{27}	Mean $(MFCC_3)$	x_{48}	FBE_{11}	x_{69}
Std of first formant	x_7	vari	x_{28}	Mean $(MFCC_4)$	x_{49}	FBE_{12}	x_{70}
Std of second formant	x_8	Max	x_{29}	Mean $(MFCC_5)$	x_{50}	FBE_{13}	x_{71}
Std of third formant	x_9	Percentile	x_{30}	Mean $(MFCC_6)$	x_{51}	Mean (FBE_1)	x_{72}
Mean of first formant	x_{10}	ZCR	x_{31}	Mean $(MFCC_7)$	x_{52}	Mean (FBE_2)	x_{73}
Mean of second formant	x_{11}	ZCRdensity	x_{32}	Mean $(MFCC_8)$	x_{53}	Mean (FBE_3)	x_{74}
Mean of third formant	x_{12}	$MFCC_1$	x_{33}	Mean $(MFCC_9)$	x_{54}	Mean (FBE_4)	x_{75}
Median of first formant	x_{13}	$MFCC_2$	x_{34}	Mean ($MFCC_{10}$)	x_{55}	Mean (FBE_5)	x_{76}
Median of second formant	x_{14}	$MFCC_3$	x_{35}	Mean $(MFCC_{11})$	x_{56}	Mean (FBE_6)	x_{77}
Median of third formant	x_{15}	$MFCC_4$	x_{36}	Mean $(MFCC_{12})$	x_{57}	Mean (FBE_7)	x_{78}
Mean of Max of formants	x_{16}	$MFCC_5$	x_{37}	Mean ($MFCC_{13}$)	x_{58}	Mean (FBE_8)	x_{79}
Mean of Min of formants	x_{17}	$MFCC_6$	x_{38}	FBE_1	x_{59}	Mean (FBE_9)	x_{80}
Mean of Std of formants	x_{18}	MFCC ₇	x_{39}	FBE_2	x_{60}	Mean (FBE_{10})	x_{81}
Mean of Mean of formants	x_{19}	$MFCC_8$	x_{40}	FBE_3	x_{61}	Mean (FBE_{11})	x_{82}
Mean of Median of formants	x_{20}	$MFCC_9$	x_{41}	FBE_4	x_{62}	Mean (FBE_{12})	x_{83}
Intensity	x_{21}	$MFCC_{10}$	x_{42}	FBE_5	x_{63}	Mean (FBE_{13})	x ₈₄

TABLE 16 Features ranking-our approach-KNN classifier-Polish dataset

Feature label	Perf. (%)	Feature label	Perf. (%)	Feature label	Perf. (%)	Feature label	Perf. (%)
x_{79}	46.00	x_{28}	36.00	x_{52}	25.50	x_3	20.00
x_{66}	45.50	x_5	33.50	x_{37}	25.00	x_6	20.00
x_{33}	45.00	x_1	33.50	x_{54}	24.50	x_{10}	20.00
x_{21}	44.50	x_{73}	33.50	x_{36}	24.00	x_{44}	20.00
x_{67}	44.00	x_{64}	33.00	x_{47}	24.00	x_{55}	20.00
x_{26}	43.50	x_{82}	33.00	x_{18}	23.00	x_{41}	19.50
x_{80}	43.00	x_{30}	32.50	x_{35}	22.50	x_{57}	19.50
x_{83}	43.00	x_{78}	32.00	x_{20}	22.00	x_{58}	19.50
x_{84}	41.50	x_{46}	31.50	x_{16}	22.00	x_4	19.00
x_{63}	41.00	x_{32}	30.50	x_{20}	22.00	x_{53}	19.00
x_{22}	40.00	x_{59}	30.50	x_{12}	21.50	x_{19}	18.50
x_{62}	40.00	x_{60}	30.00	x_{13}	21.50	x_{56}	18.50
x_{71}	39.50	x_{72}	30.00	x_{25}	21.50	x_{17}	18.00
x_{75}	39.50	x_{76}	30.00	x_{34}	21.50	x_{51}	17.50
x_{81}	39.50	x_9	28.50	x_{48}	21.50	x_{45}	17.00
x_{69}	39.00	x_{24}	28.50	x_5	21.00	x_{38}	16.50
x_{29}	38.50	x_{31}	28.00	x_7	21.00	x_{39}	16.50
x_{65}	38.50	x_{74}	28.00	x_8	21.00	x_1	16.00
x_{77}	37.50	x_{40}	27.50	x_{14}	21.00	x_{43}	16.00
x_{68}	37.00	x_{23}	26.50	x_{27}	21.00	x_{49}	16.00
x_{70}	37.00	x_{42}	26.00	x_2	20.00	x_{50}	15.50

TABLE 17 Features ranking-our approach-M-SVM classifier-Polish dataset

Feature label	Perf. (%)	Feature label	Perf. (%)	Feature label	Perf. (%)	Feature label	Perf. (%)
x ₇₁	50.00	x_{30}	36.94	x_{79}	31.67	x_{36}	26.11
x_{21}	48.61	x_{46}	36.67	x_{72}	31.11	x_{37}	25.83
x_{29}	48.61	x_{19}	36.11	x_{14}	30.83	x_{73}	25.00
x_{70}	48.05	x_{69}	35.55	x_{43}	30.83	x_{17}	24.44
x_{26}	45.83	x_{78}	35.55	x_{44}	30.83	x_{57}	24.17
x_{22}	44.44	x_{66}	35.00	x_{55}	30.55	x_1	23.61
x_{59}	43.61	x_{76}	35.00	x_{24}	30.00	x_6	23.61
x_{60}	43.05	x_{63}	34.44	x_{48}	30.00	x_{40}	23.61
x_{84}	42.50	x_{23}	34.17	x_{56}	30.00	x_{50}	23.61
x_{28}	42.50	x_{25}	33.89	x_{41}	29.44	x_7	23.05
x_{81}	42.22	x_{65}	33.89	x_{52}	29.17	x_{54}	22.78
x_{61}	41.67	x_{80}	33.89	x_{45}	28.89	x_{53}	22.50
x_{62}	40.27	x_{11}	33.61	x_{58}	28.89	x_4	22.22
x_{27}	39.72	x_{20}	32.78	x_{13}	28.61	x_9	21.94
x_{64}	39.44	x_{82}	32.78	x_{42}	28.61	x_{18}	21.38
x_{83}	39.44	x_{12}	32.22	x_{49}	28.33	x_8	20.23
x_{75}	38.61	x_{15}	32.22	x_5	28.05	x_{16}	20.00
x_{33}	37.78	x_{10}	31.94	x_{34}	28.05	x_{32}	19.44
x_{77}	37.78	x_{51}	31.94	x_{74}	27.22	x_3	19.17
x_{31}	37.22	x_{67}	31.94	x_{38}	26.39	x_{39}	19.16
x_{68}	37.22	x_{47}	31.67	x_{35}	26.11	x_2	15.28

TABLE 18 Features ranking–our approach–Neural Networks classifier–Polish dataset

Feature label	Perf. (%)	Feature label	Perf. (%)	Feature label	Perf. (%)	Feature label	Perf. (%)
x_{61}	45.00	x_{81}	33.50	x_{34}	26.00	x_{16}	20.50
x_{46}	44.50	x_{75}	33.00	x_{60}	26.00	x_{25}	20.50
x_{67}	44.00	x_{78}	33.00	x_4	25.50	x_{39}	20.50
x_{69}	43.00	x_{65}	32.50	x_6	25.00	x_{43}	20.50
x_{68}	41.50	x_8	32.00	x_{53}	23.50	x_{44}	20.50
x_{70}	41.50	x_{30}	32.00	x_{27}	23.00	x_{51}	20.50
x_{71}	41.50	x_{31}	32.00	x_{35}	22.50	x_1	20.00
x_{74}	41.00	x_9	31.50	x_{40}	22.50	x_{14}	20.00
x_{63}	40.50	x_{17}	31.00	x_{41}	22.50	x_{37}	20.00
x_{26}	40.00	x_{32}	31.00	x_{48}	22.50	x_{38}	20.00
x_{66}	39.50	x_{62}	30.50	x_5	22.00	x_{57}	20.00
x_{33}	39.00	x_{80}	30.50	x_{10}	22.00	x_2	19.50
x_{84}	39.00	x_{18}	29.50	x_{20}	22.00	x_{36}	19.50
x_{21}	38.00	x_{72}	29.50	x_{23}	22.00	x_{50}	19.50
x_{28}	38.00	x_{76}	29.00	x_{56}	22.00	x_{52}	19.00
x_{64}	38.00	x_{24}	28.50	x_{49}	21.50	x_{15}	18.50
x_{22}	37.50	x_{47}	28.00	x_{55}	21.50	x_{19}	18.50
x_{29}	35.50	x_{73}	28.00	x_{11}	21.00	x_{12}	18.00
x_{83}	35.50	x_{77}	28.00	x_{42}	21.00	x_{13}	18.00
x_{79}	34.50	x_{82}	27.50	x_{54}	21.00	x_3	17.50
x_{59}	33.50	x_7	26.50	x_{58}	21.00	x_{45}	16.50

Features ranking-our approach-KNN classifier-SAVEE dataset									
Feature label	Perf. (%)	Feature label	Perf. (%)	Feature label	Perf. (%)	Feature label	Perf. (%)		
					. ,		. ,		
x_{71}	50.00	x_{30}	36.94	x_{79}	31.67	x_{36}	26.11		
x_{21}	48.61	x_{46}	36.67	x_{72}	31.11	x_{37}	25.83		
x_{29}	48.61	x_{19}	36.11	x_{14}	30.83	x_{73}	25.00		
x_{70}	48.05	x_{69}	35.55	x_{43}	30.83	x_{17}	24.44		
x_{26}	45.83	x_{78}	35.55	x_{44}	30.83	x_{57}	24.17		
x_{22}	44.44	x_{66}	35.00	x_{55}	30.56	x_1	23.61		
x_{59}	44.44	x_{76}	35.00	x_{24}	30.00	x_6	23.61		
x_{60}	43.61	x_{63}	34.44	x_{48}	30.00	x_{40}	23.61		
x_{84}	43.05	x_{23}	34.17	x_{56}	30.00	x_{50}	23.61		
x_{28}	42.50	x_{25}	33.89	x_{41}	29.44	x_7	23.05		
x_{81}	42.50	x_{65}	33.89	x_{52}	29.17	x_{54}	22.78		
x_{61}	42.22	x_{80}	33.89	x_{45}	28.89	x_{53}	22.50		
x_{62}	41.67	x_{11}	33.61	x_{58}	28.89	x_4	22.22		
x_{27}	40.27	x_{20}	32.78	x_{13}	28.61	x_9	21.94		
x_{64}	39.72	x_{82}	32.78	x_{42}	28.61	x_{18}	21.38		
x_{83}	39.44	x_{12}	32.22	x_{49}	28.33	x_8	20.23		
x_{75}	38.61	x_{15}	32.22	x_5	28.05	x_{16}	20.00		
x_{33}	37.78	x_{10}	31.94	x_{34}	28.05	x_{32}	19.44		
x_{77}	37.78	x_{51}	31.94	x_{74}	27.22	x_3	19.17		
x_{31}	37.22	x_{67}	31.94	x_{38}	26.39	x_{39}	19.16		
x_{68}	37.22	x_{47}	31.67	x_{35}	26.11	x_2	15.28		

TABLE 19

TABLE 20 Features ranking–our approach–M-SVM classifier–SAVEE dataset

Feature label	Perf. (%)	Feature label	Perf. (%)	Feature label	Perf. (%)	Feature label	Perf. (%)
x_{59}	45.00	x_{65}	38.06	x_4	33.33	x_{49}	33.33
x_{22}	44.16	x_{14}	38.05	x_6	33.33	x_{50}	33.33
x_{70}	43.06	x_{13}	37.77	x_8	33.33	x_{52}	33.33
x_{71}	43.06	x_{15}	37.77	x_9	33.33	x_{53}	33.33
x_{61}	42.50	x_{63}	37.50	x_{11}	33.33	x_{54}	33.33
x_{69}	42.50	x_{30}	36.66	x_{12}	33.33	x_{55}	33.33
x_{46}	42.22	x_{74}	36.39	x_{18}	33.33	x_{57}	33.33
x_{83}	41.66	x_{79}	36.39	x_{19}	33.33	x_{58}	33.33
x_{68}	41.39	x_{80}	36.11	x_{32}	33.33	x_7	33.00
x_{84}	41.00	x_{76}	35.56	x_{34}	33.33	x_{17}	33.00
x_{82}	40.83	x_{78}	35.00	x_{35}	33.33	x_{36}	33.00
x_{60}	40.00	x_{75}	34.72	x_{38}	33.33	x_{37}	32.50
x_{31}	39.72	x_{77}	34.72	x_{39}	33.33	x_{16}	31.00
x_{62}	39.44	x_{73}	34.17	x_{40}	33.33	x_5	23.00
x_{67}	39.44	x_{10}	34.16	x_{41}	33.33	x_{23}	23.00
x_{20}	39.16	x_{56}	33.88	x_{42}	33.33	x_{25}	20.00
x_{33}	39.16	x_{72}	33.61	x_{43}	33.33	x_{26}	20.00
x_{21}	38.88	x_{51}	33.61	x_{44}	33.33	x_{27}	20.00
x_{66}	38.61	x_2	33.33	x_{45}	33.33	x_{28}	20.00
x_{64}	38.33	x_1	33.33	x_{47}	33.33	x_{29}	20.00
x_{81}	38.33	x_3	33.33	x_{48}	33.33	x_{24}	19.00

TABLE 21
Features ranking-our approach-Neural Networks classifier-SAVEE dataset

Feature label	Perf. (%)	Feature label	Perf. (%)	Feature label	Perf. (%)	Feature label	Perf. (%)
x_{59}	45.28	x_{64}	34.17	x_{11}	33.33	x_{45}	33.33
x_{70}	44.17	x_{81}	34.17	x_{12}	33.33	x_{47}	33.33
x_{29}	43.61	x_{28}	33.89	x_{17}	33.33	x_{48}	33.33
x_{22}	43.33	x_{62}	33.89	x_{19}	33.33	x_{49}	33.33
x_{84}	43.06	x_{66}	33.89	x_{21}	33.33	x_{50}	33.33
x_{26}	41.94	x_{82}	33.89	x_{23}	33.33	x_{51}	33.33
x_{83}	41.67	x_3	33.61	x_{24}	33.33	x_{52}	33.33
x_{68}	41.11	x_7	33.61	x_{25}	33.33	x_{53}	33.33
x_{69}	40.83	x_{16}	33.61	x_{27}	33.33	x_{54}	33.33
x_{61}	38.89	x_{18}	33.61	x_{30}	33.33	x_{55}	33.33
x_{20}	38.61	x_{33}	33.61	x_{32}	33.33	x_{56}	33.33
x_{13}	37.78	x_{43}	33.61	x_{34}	33.33	x_{57}	33.33
x_{14}	37.78	x_{76}	33.61	x_{35}	33.33	x_{58}	33.33
x_{15}	37.50	x_1	33.33	x_{36}	33.33	x_{72}	33.33
x_{60}	36.67	x_2	33.33	x_{37}	33.33	x_{73}	33.33
x_{71}	36.11	x_4	33.33	x_{38}	33.33	x_{74}	33.33
x_{46}	35.28	x_5	33.33	x_{39}	33.33	x_{75}	33.33
x_{65}	35.28	x_6	33.33	x_{40}	33.33	x_{77}	33.33
x_{67}	35.28	x_8	33.33	x_{41}	33.33	x_{78}	33.33
x_{31}	34.17	x_9	33.33	x_{42}	33.33	x_{79}	33.33
x_{63}	34.17	x_{10}	33.33	x_{44}	33.33	x_{80}	33.33

TABLE 22 Features ranking-our approach-KNN classifier-Serbian dataset

Feature label	Perf. (%)	Feature label	Perf. (%)	Feature label	Perf. (%)	Feature label	Perf. (%)
x_{34}	40.67	x_{42}	30.67	x_{80}	26.00	x_{81}	20.67
x_{47}	40.67	x_{53}	30.67	x_{82}	26.00	x_6	20.00
x_{67}	40.00	x_{58}	30.67	x_1	25.33	x_{25}	20.00
x_{52}	36.67	x_{69}	30.67	x_{71}	25.33	x_{51}	20.00
x_{60}	36.67	x_{48}	30.00	x_{72}	25.33	x_{65}	20.00
x_{33}	36.00	x_{31}	29.33	x_{16}	24.67	x_{10}	19.33
x_{49}	35.33	x_{38}	29.33	x_{30}	24.67	x_{15}	19.33
x_{46}	34.00	x_{45}	29.33	x_{79}	24.67	x_{27}	19.33
x_{59}	34.00	x_{37}	29.00	x_2	24.00	x_{70}	19.33
x_{73}	34.00	x_{26}	28.67	x_{24}	24.00	x_{76}	19.33
x_{78}	34.00	x_{32}	28.67	x_9	23.33	x_{66}	18.00
x_{43}	33.33	x_{18}	28.00	x_{21}	23.33	x_{13}	17.33
x_{44}	32.67	x_{50}	28.00	x_{57}	23.33	x_{20}	17.33
x_{56}	32.67	x_{68}	27.33	x_7	22.67	x_{28}	17.33
x_{61}	32.67	x_{74}	27.33	x_{14}	22.67	x_{63}	17.33
x_{84}	32.67	x_{35}	26.67	x_3	22.00	x_5	16.67
x_{36}	32.00	x_{41}	26.67	x_8	22.00	x_{22}	14.67
x_{39}	31.33	x_{77}	26.67	x_{19}	22.00	x_{11}	14.00
x_{40}	31.33	x_{83}	26.67	x_4	21.33	x_{64}	14.00
x_{54}	31.33	x_{23}	26.00	x_{12}	21.33	x_{62}	12.00
x_{55}	31.33	x_{29}	26.00	x_{75}	21.33	x_{17}	8.00

TABLE 23 Features ranking-our approach-M-SVM classifier-Serbian dataset

Feature label	Perf. (%)	Feature label	Perf. (%)	Feature label	Perf. (%)	Feature label	Perf. (%)
x ₂₁	42.00	x_{83}	30.00	x_{57}	27.33	x_{31}	23.33
x_{52}	40.00	x_9	29.33	x_{70}	27.33	x_{54}	23.33
x_{39}	38.66	x_{12}	29.33	x_{19}	26.66	x_{73}	23.33
x_{60}	38.66	x_{15}	29.33	x_1	26.00	x_{13}	22.66
x_{68}	36.66	x_{22}	29.33	x_{37}	26.00	x_{20}	22.66
x_{61}	36.00	x_{28}	29.33	x_{45}	26.00	x_{23}	22.66
x_{84}	33.33	x_{33}	29.33	x_{50}	26.00	x_{48}	22.66
x_{71}	32.66	x_{40}	29.33	x_3	25.33	x_{16}	22.00
x_{32}	32.00	x_{65}	29.33	x_{38}	25.33	x_{58}	21.33
x_{42}	32.00	x_{77}	29.00	x_2	24.66	x_{62}	21.33
x_{66}	32.00	x_7	28.66	x_{11}	24.66	x_{63}	21.33
x_8	31.33	x_{47}	28.66	x_{14}	24.66	x_{43}	20.66
x_{18}	31.33	x_{72}	28.66	x_{76}	24.66	x_{81}	20.66
x_{69}	31.33	x_{44}	28.00	x_{24}	24.00	x_{25}	20.00
x_{10}	30.66	x_{46}	28.00	x_{35}	24.00	x_{64}	20.00
x_{29}	30.66	x_{55}	28.00	x_{51}	24.00	x_6	18.66
x_{49}	30.66	x_{56}	28.00	x_{74}	24.00	x_{27}	18.66
x_{67}	30.66	x_{59}	28.00	x_{75}	24.00	x_{30}	18.66
x_{34}	30.00	x_{80}	28.00	x_{79}	24.00	x_{17}	18.00
x_{36}	30.00	x_{41}	27.33	x_{82}	24.00	x_4	17.33
x_{78}	30.00	x_{53}	27.33	x_{26}	23.33	x_5	14.66

TABLE 24 Features ranking-our approach-Neural Networks classifier-Serbian dataset

Feature label	Perf. (%)	Feature label	Perf. (%)	Feature label	Perf. (%)	Feature label	Perf. (%)
x_{60}	42.00	x_{32}	29.33	x_{79}	27.33	x_{38}	24.00
x_{68}	38.67	x_{78}	29.33	x_{82}	27.33	x_{44}	24.00
x_{36}	36.67	x_2	28.67	x_{14}	26.67	x_{20}	22.67
x_{39}	35.33	x_3	28.67	x_{40}	26.67	x_{37}	22.67
x_{34}	34.67	x_{12}	28.67	x_{57}	26.67	x_{76}	22.67
x_{69}	34.67	x_{16}	28.67	x_{65}	26.67	x_{41}	22.00
x_{52}	34.00	x_{22}	28.67	x_{35}	26.00	x_{54}	22.00
x_7	32.67	x_{29}	28.67	x_{48}	26.00	x_{56}	22.00
x_{21}	32.67	x_{33}	28.67	x_{50}	26.00	x_{64}	22.00
x_{31}	32.67	x_{49}	28.67	x_{70}	26.00	x_{63}	21.33
x_{84}	32.67	x_{71}	28.67	x_{73}	26.00	x_{51}	20.67
x_{47}	32.00	x_{74}	28.67	x_{81}	26.00	x_{62}	20.67
x_{66}	31.33	x_1	28.00	x_{13}	25.33	x_{25}	20.00
x_{83}	31.33	x_8	28.00	x_{28}	25.33	x_{27}	20.00
x_{42}	30.67	x_{10}	28.00	x_{30}	25.33	x_{43}	20.00
x_{67}	30.67	x_{55}	28.00	x_{59}	25.33	x_{58}	19.33
x_{46}	30.00	x_{15}	27.33	x_{45}	24.67	x_{72}	19.33
x_{53}	30.00	x_{19}	27.33	x_{80}	24.67	x_4	18.67
x_9	29.33	x_{61}	27.33	x_{11}	24.00	x_5	18.00
x_{18}	29.33	x_{75}	27.33	x_{23}	24.00	x_{17}	16.00
x_{24}	29.33	x_{77}	27.33	x_{26}	24.00	x_6	15.33

TABLE 25 Features ranking–our approach–KNN classifier–Italian dataset

Feature label	Perf. (%)	Feature label	Perf. (%)	Feature label	Perf. (%)	Feature label	Perf. (%)
x_{30}	34.01	x_{60}	21.59	x_{51}	19.22	x_{54}	16.84
x_{31}	32.82	x_{64}	21.59	x_{76}	19.05	x_{16}	16.66
x_{33}	32.82	x_{63}	21.43	x_{79}	19.05	x_{56}	16.33
x_{29}	30.27	x_{83}	21.08	x_{21}	18.70	x_{41}	16.16
x_{28}	26.88	x_{77}	20.92	x_{45}	18.54	x_{44}	15.99
x_{32}	25.68	x_{37}	20.75	x_{23}	18.37	x_{15}	15.82
x_{65}	23.98	x_{53}	20.75	x_{72}	18.37	x_{40}	15.82
x_{70}	23.98	x_{74}	20.58	x_{43}	18.03	x_4	15.65
x_{68}	23.81	x_{19}	20.41	x_{36}	17.86	x_{25}	15.65
x_{69}	23.81	x_{46}	20.41	x_{47}	17.86	x_{48}	15.65
x_{62}	23.47	x_{22}	20.34	x_{58}	17.86	x_{18}	15.48
x_{66}	23.30	x_{61}	20.24	x_{42}	17.69	x_{14}	14.97
x_{67}	23.29	x_{10}	20.07	x_{11}	17.52	x_{38}	14.79
x_{80}	23.13	x_{78}	20.07	x_{50}	17.52	x_{17}	14.49
x_{81}	23.13	x_2	19.39	x_{84}	17.52	x_3	14.12
x_1	22.11	x_6	19.39	x_{57}	17.35	x_{35}	14.11
x_{82}	22.11	x_8	19.39	x_{24}	17.18	x_{49}	14.11
x_{27}	21.94	x_9	19.39	x_{26}	17.18	x_5	13.60
x_{71}	21.77	x_{20}	19.39	x_{73}	17.18	x_{55}	13.60
x_{75}	21.77	x_{34}	19.39	x_{52}	17.01	x_{12}	13.26
x_{59}	21.59	x_{39}	19.22	x_7	16.84	x_{13}	13.26

TABLE 26 Features ranking-our approach-M-SVM classifier-Italian dataset

Feature label	Perf. (%)	Feature label	Perf. (%)	Feature label	Perf. (%)	Feature label	Perf. (%)
x_{31}	27.72	x_{65}	19.39	x_{41}	17.18	x_{17}	14.79
x_{33}	26.70	x_{36}	19.22	x_{27}	17.01	x_{57}	14.79
x_{30}	26.02	x_{74}	19.05	x_{45}	16.84	x_{72}	14.79
x_{28}	25.51	x_{77}	19.05	x_{38}	16.67	x_{48}	14.62
x_{70}	24.66	x_{83}	19.04	x_{73}	16.67	x_{16}	14.45
x_{71}	24.49	x_{62}	18.88	x_{12}	16.33	x_{24}	14.11
x_{69}	22.62	x_{80}	18.87	x_{56}	16.33	x_7	13.94
x_{68}	21.77	x_{25}	18.71	x_{81}	16.32	x_3	13.77
x_1	21.26	x_{10}	18.54	x_{39}	15.99	x_4	13.77
x_9	20.92	x_{53}	18.54	x_{60}	15.99	x_5	13.60
x_{32}	20.92	x_{75}	18.54	x_{50}	15.82	x_{42}	13.60
x_{63}	20.41	x_{79}	18.37	x_{58}	15.82	x_{18}	13.26
x_{67}	20.41	x_8	18.20	x_{11}	15.65	x_{55}	13.26
x_{26}	20.24	x_{61}	17.86	x_{22}	15.48	x_{13}	13.09
x_{40}	20.07	x_{82}	17.85	x_{34}	15.48	x_{14}	12.92
x_{84}	20.06	x_{43}	17.69	x_{52}	15.48	x_{35}	12.92
x_{76}	19.90	x_{49}	17.69	x_{23}	15.31	x_{46}	12.58
x_6	19.73	x_{47}	17.52	x_{54}	15.31	x_{21}	12.07
x_{66}	19.73	x_{78}	17.52	x_{51}	15.14	x_{15}	11.56
x_2	19.56	x_{37}	17.35	x_{44}	14.97	x_{20}	11.56
x_{64}	19.56	x_{29}	17.18	x_{59}	14.97	x_{19}	11.39

TABLE 27
Features ranking–our approach–Neural Networks classifier–Italian dataset

Feature label	Perf. (%)	Feature label	Perf. (%)	Feature label	Perf. (%)	Feature label	Perf. (%)
x_{33}	28.57	x_{25}	18.53	x_{43}	15.98	x_{24}	14.11
x_{30}	26.53	x_{80}	18.36	x_{54}	15.98	x_{35}	14.11
x_{31}	25.85	x_6	18.19	x_{58}	15.81	x_{72}	14.11
x_{70}	24.83	x_{82}	18.19	x_{74}	15.81	x_3	13.95
x_{28}	24.82	x_8	17.85	x_{49}	15.64	x_{16}	13.94
x_{71}	22.45	x_{76}	17.85	x_{81}	15.64	x_5	13.77
x_{69}	22.27	x_{79}	17.85	x_{32}	15.47	x_{53}	13.77
x_{65}	21.93	x_{10}	17.69	x_{36}	15.47	x_{15}	13.60
x_{63}	21.42	x_{34}	17.68	x_{38}	15.47	x_{22}	13.60
x_{64}	21.42	x_{78}	17.68	x_{40}	15.30	x_7	13.43
x_{66}	21.25	x_{39}	17.34	x_{45}	15.30	x_{11}	13.43
x_2	20.58	x_{75}	17.17	x_{12}	15.14	x_{48}	13.43
x_{61}	20.57	x_{84}	17.17	x_{56}	15.13	x_{20}	13.09
x_{67}	20.06	x_{83}	17.00	x_{41}	14.96	x_{46}	13.09
x_{68}	19.89	x_{26}	16.67	x_{60}	14.79	x_{57}	13.09
x_1	19.73	x_{37}	16.49	x_{17}	14.45	x_{13}	12.92
x_9	19.73	x_{59}	16.49	x_{51}	14.45	x_{19}	12.92
x_{29}	19.21	x_{50}	16.15	x_{77}	14.45	x_{21}	12.92
x_{73}	19.04	x_{52}	16.15	x_{18}	14.28	x_{44}	12.92
x_{47}	18.87	x_4	15.98	x_{14}	14.11	x_{42}	12.41
x_{62}	18.87	x_{27}	15.98	x_{23}	14.11	x_{55}	12.41

5 LANGUAGE AND CLASSIFIER-INDEPENDENT FEATURES SELECTION

KNN, M-SVM, Neural Networks	Selected feature label
Polish 22 top features	$x_{79}, x_{67}, x_{33}, x_{30}, x_{61}, x_{62}, x_{46}, x_{80}, x_{68}, x_{64}, x_{71}, x_{63}, x_{81}, x_{65}, x_{66}, x_{70}, x_{69}, x_{84}, x_{26}, x_{24}, x_{59}, x_{75}$
SAVEE 22 top features	$x_{83}, x_{71}, x_{33}, x_{46}, x_{21}, x_{61}, x_{62}, x_{68}, x_{22}, x_{70}, \ x_{82}, x_{75}, x_{60}, x_{67}, x_{64}, x_{81}, x_{29}, x_{63}, x_{73}, x_{74}, x_{80}, x_{84}$
Serbian 22 top features	$x_{60}, x_{47}, x_{31}, x_{32}, x_{39}, x_{68}, x_{21}, x_{52}, x_{61}, x_{67}, x_{34}, x_{69}, x_{74}, x_{55}, x_{36}, x_{49}, x_{14}, x_{84}, x_{22}, x_{28}, x_{40}, x_{83}$
Special features	$x_{82}, x_{83}, x_{71}, x_{33}, x_{46}, x_{21}, x_{61}, x_{62}, x_{68}, x_{22}, x_{79}, x_{67}, x_{30}, x_{80}, x_{64}, x_{60}, x_{47}, x_{31}, x_{32}, x_{39}, x_{52}$
Common features	x_{61} , x_{67} , x_{68} , x_{84}

TABLE 28 language-independent features selection–using state-of-the-art filter methods–GR

TABLE 29
language-independent features selection-using state-of-the-art filter methods-IG

KNN, M-SVM, Neural Networks	Selected feature label
Polish 22 top features	$x_{66}, x_{65}, x_{84}, x_{67}, x_{33}, x_{69}, x_{81}, x_{83}, x_{68}, x_{46}, x_{61}, x_{71}, x_{62}, x_{63}, x_{82}, x_{64}, x_{80}, x_{70}, x_{29}, x_{22}, x_{60}, x_{76}$
SAVEE 22 top features	$x_{21}, x_{29}, x_{71}, x_{22}, x_{26}, x_{60}, x_{59}, x_{84}, x_{28}, x_{70}, x_{69}, x_{31}, x_{83}, x_{82}, x_{33}, x_{61}, x_{46}, x_{62}, x_{81}, x_{68}, x_{75}, x_{67}$
Serbian 22 top features	$x_{34}, x_{60}, x_{68}, x_{47}, x_{32}, x_{21}, x_{52}, x_{67}, x_{61}, x_{39}, x_{69}, x_{84}, x_{36}, x_{40}, x_{83}, x_{22}, x_{66}, x_{28}, x_{31}, x_{78}, x_{74}, x_{49}$
Special features	$x_{21}, x_{29}, x_{71}, x_{22}, x_{26}, x_{60}, x_{59}, x_{84}, x_{28}, x_{66}, x_{65}, x_{67}, x_{33}, x_{69}, x_{81}, x_{83}, x_{68}, x_{34}, x_{47}, x_{32}, x_{52}, x_{61}$
Common features	$x_{22}, x_{60}, x_{84}, x_{69}, x_{83}, x_{61}, x_{68}$

TABLE 30 language-independent features selection-using state-of-the-art filter methods-RF

KNN, M-SVM, Neural Networks	Selected feature label
Polish 22 top features	$x_{26}, x_{29}, x_{33}, x_{22}, x_{21}, x_{46}, x_{66}, x_{67}, x_{68}, x_{30}, x_{71},$
	$x_{63}, x_{28}, x_{61}, x_{69}, x_{64}, x_{27}, x_{70}, x_{78}, x_{84}, x_{24}, x_{59}$
SAVEE 22 top features	$x_{27}, x_{29}, x_{26}, x_{21}, x_{33}, x_{23}, x_{24}, x_{22}, x_{46}, x_{59}, x_{84},$
on viel 22 top reatares	$x_{70}, x_{83}, x_{71}, x_{14}, x_{20}, x_{35}, x_{15}, x_{13}, x_{48}, x_{36}, x_{60}$
Serbian 22 top features	$x_{60}, x_{39}, x_{52}, x_{34}, x_{36}, x_{47}, x_{68}, x_{32}, x_{33}, x_{83}, x_{49},$
berblait 22 top features	$x_{21}, x_{84}, x_{46}, x_{42}, x_{69}, x_{78}, x_{55}, x_{40}, x_{29}, x_{22}, x_{53}$
Special features	$x_{27}, x_{29}, x_{26}, x_{21}, x_{33}, x_{23}, x_{24}, x_{22}, x_{46},$
special leatures	$x_{66}, x_{67}, x_{68}, x_{60}, x_{39}, x_{52}, x_{34}, x_{36}, x_{47}, x_{32}$
Common features	$x_{29}, x_{21}, x_{33}, x_{22}, x_{46}, x_{84}$

TABLE 31
language-independent features selection-using state-of-the-art filter methods-SU

KNN, M-SVM, Neural Networks	Selected feature label
Polish 22 top features	$x_{66}, x_{67}, x_{33}, x_{65}, x_{81}, x_{84}, x_{69}, x_{61}, x_{46}, x_{68}, x_{62}, x_{71}, x_{63}, x_{64}, x_{80}, x_{70}, x_{83}, x_{82}, x_{29}, x_{26}, x_{79}, x_{76}$
SAVEE 22 top features	$x_{27}, x_{29}, x_{26}, x_{21}, x_{33}, x_{23}, x_{24}, x_{22}, x_{46}, x_{59}, x_{84}, x_{70}, x_{83}, x_{71}, x_{14}, x_{20}, x_{35}, x_{15}, x_{13}, x_{48}, x_{36}, x_{60}$
Serbian 22 top features	$x_{60}, x_{47}, x_{34}, x_{68}, x_{32}, x_{52}, x_{39}, x_{21}, x_{67}, x_{61}, x_{69}, x_{84}, x_{36}, x_{31}, x_{40}, x_{22}, x_{28}, x_{74}, x_{66}, x_{83}, x_{49}, x_{78}$
Special features	$\begin{array}{c} x_{21}, x_{71}, x_{22}, x_{29}, x_{60}, x_{26}, x_{70}, x_{84}, x_{28}, x_{66}, x_{67}, \\ x_{33}, x_{65}, x_{81}, x_{69}, x_{61}, x_{46}, x_{47}, x_{34}, x_{68}, x_{32}, x_{52}, x_{39} \end{array}$
Common features	$x_{84}, x_{69}, x_{83}, x_{61}, x_{68}, x_{67}$

TABLE 32 language-independent features selection-using our ranking strategy-KNN classifier

KNN	Selected feature label
Polish 22 top features	$x_{79}, x_{66}, x_{33}, x_{21}, x_{67}, x_{26}, x_{80}, x_{83}, x_{84}, x_{63}, x_{22},$
1	$x_{62}, x_{71}, x_{75}, x_{81}, x_{69}, x_{29}, x_{65}, x_{77}, x_{68}, x_{70}, x_{28}$
SAVEE 22 top features	$x_{71}, x_{21}, x_{29}, x_{70}, x_{26}, x_{22}, x_{59}, x_{60}, x_{84}, x_{28}, x_{81},$
	$x_{61}, x_{62}, x_{27}, x_{64}, x_{83}, x_{75}, x_{33}, x_{77}, x_{31}, x_{68}, x_{30}$
Serbian 22 top features	$x_{34}, x_{47}, x_{67}, x_{52}, x_{60}, x_{33}, x_{49}, x_{46}, x_{59}, x_{73}, x_{78},$
Serbian 22 top reatures	$x_{43}, x_{44}, x_{56}, x_{61}, x_{84}, x_{36}, x_{39}, x_{40}, x_{54}, x_{55}, x_{42}$
Special features	$x_{21}, x_{22}, x_{26}, x_{28}, x_{29}, x_{33}, x_{34}, x_{46}, x_{47}, x_{49}, x_{52},$
special leatures	$x_{59}, x_{60}, x_{63}, x_{66}, x_{67}, x_{70}, x_{71}, x_{73}, x_{79}, x_{80}, x_{83}, x_{84}$
Common features	x_{33}, x_{84}

TABLE 33 language-independent features selection–using our ranking strategy–M-SVM classifier

M-SVM	Selected feature label
Polish 22 top features	$x_{66}, x_{63}, x_{33}, x_{65}, x_{67}, x_{79}, x_{21}, x_{61}, x_{46}, x_{31}, x_{76},$
	$x_{28}, x_{22}, x_9, x_{78}, x_{80}, x_{84}, x_{26}, x_{29}, x_{62}, x_{74}, x_{64}$ $x_{59}, x_{22}, x_{70}, x_{71}, x_{61}, x_{69}, x_{46}, x_{83}, x_{68}, x_{84}, x_{82},$
SAVEE 22 top features	$x_{60}, x_{31}, x_{62}, x_{67}, x_{20}, x_{33}, x_{21}, x_{66}, x_{64}, x_{81}, x_{65}$
Serbian 22 top features	$x_{10}, x_{21}, x_{52}, x_{39}, x_{60}, x_{68}, x_{61}, x_{84}, x_{71}, x_{32}, x_{42},$
	$x_{66}, x_8, x_{18}, x_{69}, x_{29}, x_{49}, x_{67}, x_{34}, x_{36}, x_{78}, x_{83}$
Special features	$x_{10}, x_{21}, x_{22}, x_{31}, x_{32}, x_{33}, x_{39}, x_{46}, x_{52}, x_{59}, x_{60},$
	$x_{61}, x_{63}, x_{65}, x_{66}, x_{67}, x_{68}, x_{69}, x_{70}, x_{71}, x_{79}, x_{83}, x_{84}$
Common features	x_{21} , x_{61} , x_{66} , x_{67} , x_{84}

TABLE 34 language-independent features selection-using our ranking strategy-Neural Networks classifier

Neural Networks	Selected feature label
Polish 22 top features	$x_{46}, x_{67}, x_{69}, x_{68}, x_{70}, x_{71}, x_{74}, x_{63}, x_{26}, x_{66}, x_{61},$
	$x_{33}, x_{84}, x_{21}, x_{28}, x_{64}, x_{22}, x_{29}, x_{83}, x_{79}, x_{59}, x_{81}$
SAVEE 22 top features	$x_{59}, x_{70}, x_{29}, x_{22}, x_{84}, x_{26}, x_{83}, x_{68}, x_{69}, x_{61}, x_{20},$
	$x_{13}, x_{14}, x_{15}, x_{60}, x_{71}, x_{46}, x_{65}, x_{67}, x_{31}, x_{63}, x_{64}$
Serbian 22 top features	$x_{60}, x_{68}, x_{36}, x_{39}, x_{34}, x_{69}, x_{52}, x_7, x_{21}, x_{31}, x_{84},$
	$x_{47}, x_{66}, x_{83}, x_{42}, x_{67}, x_{46}, x_{53}, x_9, x_{18}, x_{24}, x_{32}$
Special features	$x_7, x_{21}, x_{22}, x_{26}, x_{29}, x_{31}, x_{34}, x_{36}, x_{39}, x_{46}, x_{52}, x_{59},$
	$x_{60}, x_{61}, x_{63}, x_{67}, x_{68}, x_{69}, x_{70}, x_{71}, x_{74}, x_{83}, x_{84}$
Common features	$x_{46}, x_{67}, x_{68}, x_{69}, x_{83}, x_{84}$

TABLE 35 classifier-independent features selection-using our ranking strategy-Polish dataset

Polish	Label of features
KNN 22 top features	$x_{79}, x_{66}, x_{33}, x_{21}, x_{67}, x_{26}, x_{80}, x_{83}, x_{84}, x_{63}, x_{22},$
	$x_{62}, x_{71}, x_{75}, x_{81}, x_{69}, x_{29}, x_{65}, x_{77}, x_{68}, x_{70}, x_{28}$
M-SVM 22 top features	$x_{66}, x_{63}, x_{33}, x_{65}, x_{67}, x_{79}, x_{21}, x_{61}, x_{46}, x_{31}, x_{76},$
	$x_{28}, x_{22}, x_9, x_{78}, x_{80}, x_{84}, x_{26}, x_{29}, x_{62}, x_{74}, x_{64}$
Neural Networks 22 top features	$x_{61}, x_{46}, x_{67}, x_{69}, x_{68}, x_{70}, x_{71}, x_{74}, x_{63}, x_{26}, x_{66},$
	$x_{33}, x_{84}, x_{21}, x_{28}, x_{64}, x_{22}, x_{29}, x_{83}, x_{79}, x_{59}, x_{81}$
Special features	$x_{21}, x_{26}, x_{31}, x_{33}, x_{46}, x_{61}, x_{63}, x_{65}, x_{66},$
	$x_{67}, x_{68}, x_{69}, x_{70}, x_{71}, x_{74}, x_{79}, x_{80}, x_{83}, x_{84}$
Common features	$x_{21}, x_{22}, x_{26}, x_{28}, x_{29}, x_{33}, x_{63}, x_{66}, x_{67}, x_{79}, x_{84}$

TABLE 36 classifier-independent features selection-using our ranking strategy-SAVEE dataset

SAVEE	Label of features
KNN 22 top features	$x_{71}, x_{21}, x_{29}, x_{70}, x_{26}, x_{22}, x_{59}, x_{60}, x_{84}, x_{28}, x_{81},$
	$x_{61}, x_{62}, x_{27}, x_{64}, x_{83}, x_{75}, x_{33}, x_{77}, x_{31}, x_{68}, x_{30}$
M-SVM 22 top features	$x_{59}, x_{22}, x_{70}, x_{71}, x_{61}, x_{69}, x_{46}, x_{83}, x_{68}, x_{84}, x_{82},$
	$x_{60}, x_{31}, x_{62}, x_{67}, x_{20}, x_{33}, x_{21}, x_{66}, x_{64}, x_{81}, x_{65}$
Neural Networks 22 top features	$x_{59}, x_{70}, x_{29}, x_{22}, x_{84}, x_{26}, x_{83}, x_{68}, x_{69}, x_{61}, x_{20},$
	$x_{13}, x_{14}, x_{15}, x_{60}, x_{71}, x_{46}, x_{65}, x_{67}, x_{31}, x_{63}, x_{64}$
Special features	$x_{21}, x_{22}, x_{26}, x_{28}, x_{29}, x_{46}, x_{59}, x_{60}, x_{61},$
	$x_{68}, x_{69}, x_{70}, x_{71}, x_{83}, x_{84}$
Common features	$x_{22}, x_{31}, x_{59}, x_{60}, x_{61}, x_{64}, x_{68}, x_{70}, x_{71}, x_{83}, x_{84}$

TABLE 37
classifier-independent features selection-using our ranking strategy-Serbian dataset

Serbian	Label of features
KNN 22 top features	$x_{34}, x_{47}, x_{67}, x_{52}, x_{60}, x_{33}, x_{49}, x_{46}, x_{59}, x_{73}, x_{78},$
	$x_{43}, x_{44}, x_{56}, x_{61}, x_{84}, x_{36}, x_{39}, x_{40}, x_{54}, x_{55}, x_{42}$
M-SVM 22 top features	$x_{10}, x_{21}, x_{52}, x_{39}, x_{60}, x_{68}, x_{61}, x_{84}, x_{71}, x_{32}, x_{42},$
	$x_{66}, x_8, x_{18}, x_{69}, x_{29}, x_{49}, x_{67}, x_{34}, x_{36}, x_{78}, x_{83}$
Neural Networks 22 top features	$x_{60}, x_{68}, x_{36}, x_{39}, x_{34}, x_{69}, x_{52}, x_7, x_{21}, x_{31}, x_{84},$
	$x_{47}, x_{66}, x_{83}, x_{42}, x_{67}, x_{46}, x_{53}, x_9, x_{18}, x_{24}, x_{32}$
Special features	$x_7, x_{10}, x_{21}, x_{31}, x_{32}, x_{33}, x_{34}, x_{36}, x_{39}, x_{46}, x_{47},$
opecial leatures	$x_{49}, x_{52}, x_{59}, x_{60}, x_{61}, x_{67}, x_{68}, x_{69}, x_{71}, x_{73}, x_{84}$
Common features	$x_{34}, x_{36}, x_{39}, x_{42}, x_{52}, x_{60}, x_{67}, x_{84}$