Boosting the Robustness Verification of DNN by Identifying the Achilles's Heel

Chengdong Feng¹, Zhenbang Chen¹, Weijiang Hong^{1,2}, Hengbiao Yu^{1,2}, Wei Dong¹, Ji Wang^{1,2}

¹College of Computer, National University of Defense Technology, Changsha, China

²State Key Laboratory of High Performance Computing, National University of Defense Technology, Changsha, China

fengchendong@outlook.com, zbchen@nudt.edu.cn, weijiang_h@163.com, {hengbiaoyu, wdong, wj}@nudt.edu.cn

Abstract—Deep Neural Network (DNN) is a widely used deep learning technique. How to ensure the safety of DNN-based system is a critical problem for the research and application of DNN. Robustness is an important safety property of DNN. However, existing work of verifying DNN's robustness is timeconsuming and hard to scale to large-scale DNNs. In this paper, we propose a boosting method for DNN robustness verification, aiming to find counter-examples earlier. Our observation is DNN's different inputs have different possibilities of existing counter-examples around them, and the input with a small difference between the largest output value and the second largest output value tends to be the achilles's heel of the DNN. We have implemented our method and applied it on Reluplex, a state-ofthe-art DNN verification tool, and four DNN attacking methods. The results of the extensive experiments on two benchmarks indicate the effectiveness of our boosting method. Index Terms-DNN, Robustness, Verification, Adversarial Example, Boosting

I. INTRODUCTION

Nowadays, the research and application of deep learning (DL) [9] have achieved tremendous progresses. Deep learning has been widely used in many areas, including speech recognition [1] [24], autonomous driving [18], image classification [20], *etc.* Deep learning techniques, *e.g.*, Deep Neural Network (DNN) [30], play a crucial role in the products or systems in these areas. When applied in critical areas, such as autonomous cars [18] and airborne collision avoidance systems [15], DL-based systems need to assure high-quality safety. However, there already exist the cases in which DL-based systems cause disasters, such as the one caused by Tesla car in 2016 [37]. Besides, there exist studies [29] [39] that use adversarial examples [35] to attack DL-based systems. How to ensure the safety of DL-based systems is challenging.

DNN is a representative DL classification technique. The existing work of safety assurance for DNN-based systems mainly focuses on the *robustness* of DNN. Existing methods have two categories: 1) attacking methods [10] [21] [28] [25] [4] that generate the adversarial examples [35] of a DNN and retrain the DNN to improve the robustness; 2) defense methods that include verifying the robustness of a DNN [17], detecting the attacking adversarial inputs online [40], *etc.*

To verify the robustness of a DNN, the existing work usually models the DNN, such as symbolic encoding [12] and abstraction [7], and tries to verify the model via symbolic solving or invariant checking. If the verification succeeds, the DNN is *proved* to be robust; otherwise, *counter-examples* (or adversarial examples) are produced. The existing verification methods differ in the aspects including scalability, completeness, *etc.* However, verification's cost is usually high, and the verification methods are difficult to scale to large DNNs. How to improve the scalability is a key problem for verifying DNNs.

Existing studies [10] [21] [28] [25] [4] of adversarial examples [35] indicate that most real-world DNNs tend to have adversarial examples, *i.e.*, they are not robust. Hence, the verification methods usually produce counter-examples. Then, boosting counter-example finding during the process of verification directly improves the scalability. Most existing DNN verification methods support only the verification of *local robustness*, *i.e.*, given an initial point p of the input domain, prove that the neighbouring points within a limited range δ are classified into the same type as p. Hence, the selections of p and δ directly influence the result and the efficiency of verification. We observe that verification tools tend to quickly find counter-examples at some initial points. Therefore, if we can select the right points, we can boost finding counter-examples.

In this paper, we first prove that the outputs of a DNN using ReLU are continuous *w.r.t.* the inputs. Then, based on the continuity result, we propose a method for evaluating the possibility of finding counter-examples around an input. The key idea is an input whose largest and second largest outputs are close is likely to have counter-examples around. As far as we know, it is the first evaluation method considering this aspect. Besides, we propose a lightweight pre-analysis to boost finding counter-examples further. We have implemented our boosting method and applied it on Reluplex [17], *i.e.*, a state-of-the-art robustness verification tool for DNN, and representative DNN attacking methods. The experimental results on two benchmarks, *i.e.*, ACAS-Xu [15] and MNIST [38], indicate the effectiveness of our method.

The main contributions of this paper are as follows:

- Based the continuity property of DNN, we propose an evaluation method for selecting the inputs around which counter-examples tend to exist.
- We propose a pre-analysis greedy algorithm to speed up counter-example finding further.
- We have implemented our boosting method and applied it on Reluplex and four adversarial example generation methods. The extensive experiments on two representa-

tive DNN benchmarks indicate: compared with random method, our boosting method can achieve at least an order of magnitude time speedup in finding the same amount of counter-examples; under the same time budget, our method can find an order of magnitude more counterexamples; besides, our method can averagely improve the success rate of the methods for generating adversarial examples by 3.2 times.

The remaining of this paper is organized as follows. Section 2 briefly introduces the backgrounds and motivations of our method. Section 3 proves the continuity of the DNNs using ReLU. Section 4 presents our boosting method. Section 5 gives experimental results. Section 6 reviews the related work, and the conclusion is drawn in Section 7.

II. PRELIMINARY AND MOTIVATION

In this section, we will briefly introduce the basic concepts of DNN, its robustness, and the DNN verification tool Reluplex. Then, our boosting method will be motivated.

A. DNN

Generally, a DNN is comprised of multiple layers, wherein each layer consists of nodes called neurons. The first and the last layer are *input* layer and *output* layer, respectively. The remaining layers are hidden layers. Here, we focus on the feedforward multi-layer neural networks [30]. For each neuron of every layer, it is connected to each neuron of the next layer in a forward direction with a weight. Each neuron in the hidden layers has an incoming value and an outgoing value, which are linked by an activation function, such as ReLU [26], tanh [2] and sigmoid [13]. In this paper, we only consider the DNN using ReLU activation function, *i.e.*, max(0, x). If a DNN has *n* hidden layers and the *i*th layer has *m* neurons, we use $n_{i,j}$ to denote the *j*th neuron of the *i*th layer, where $i \in \{0, ..., n+1\}$ 1} and $j \in \{0, ..., m-1\}$. Then, we use $v_{i,j}$ to denote the outgoing value of $n_{i,j}$, and $w_{i,j}^k$ to denote the weight between $n_{i,j}$ and $n_{i+1,k}$.

Given an input from the *input* layer, the DNN propagates the values of this input from layer to layer *w.r.t.* the weights and the activation function. The outgoing values of the output layer are the results of the DNN. If the DNN is used for classification, then a neuron in the output layer represents a category. The output layer's neuron with the largest outgoing value is the classification result. Here, we focus on the DNNs for classification task. That is, given an input x_0 , a welltrained DNN N and a set of category labels $\{c_1, c_2, ..., c_n\}$, the result label of x_0 is denoted as $N(x_0)$, which belongs to $\{c_1, c_2, ..., c_n\}$. Besides, given an input x, we use $N_d(x)$ to represent $V_1(N, x) - V_2(N, x)$, where $V_1(N, x)$ and $V_2(N, x)$ are N's largest and second largest outgoing values in the output layer when calculating the input x, respectively.

As an example, Figure 1 illustrates a simple DNN with only 2 hidden layers. Each layer has four neurons. Both of input and output layers have two neurons. Then, for example, the

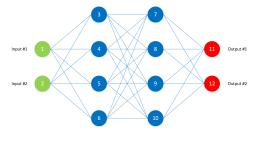


Fig. 1. An Example DNN.

outgoing value $v_{1,0}$ of the 3rd neuron $n_{1,0}$ is calculated as follows:

$$v_{1,0} := max(0, v_{0,0} * w_{0,0}^0 + v_{0,1} * w_{0,1}^0)$$
(1)

For the 11th neuron $n_{3,0}$ in the output layer, its outgoing value $v_{3,0}$ is calculated as follows:

$$v_{3,0} := v_{2,0} * w_{2,0}^0 + v_{2,1} * w_{2,1}^0 + v_{2,2} * w_{2,2}^0 + v_{2,3} * w_{2,3}^0$$
(2)

B. Robustness of DNN

Robustness is an important safety property of DNN. Especially, the robustness we consider here is referred to the adversarial robustness [16]. That is, given a well-trained DNN and a correctly classified input x, if we modify this input by adding some small imperceptible perturbations, then this input should be classified to the same category as x. Robustness can be divided into two categories: *global adversarial robustness* and *local adversarial robustness*. In the following, we give their formal definitions.

Definition 1. Global adversarial robustness: Given a DNN network N and a distance δ , N is global adversarial robustness iff for any two points x_1 and x_2 in the input space that satisfy $||x_1 - x_2|| \le \delta$, then we require that $N(x_1) = N(x_2)$.

However, because most DNNs have adversarial examples [35], the global adversarial robustness is almost impossible. A weaker version of adversarial robustness, *i.e.*, *local adversarial robustness*, is investigated by the existing DNN verification approaches. The definition of local robustness is as follows.

Definition 2. Local adversarial robustness: Given a DNN network N, a distance δ and an initial point x_0 , N is local adversarial robustness w.r.t. x_0 iff for each point x in the input space that satisfies $||x - x_0|| \leq \delta$, $N(x) = N(x_0)$.

Hence, local robustness ensures the safety of the points around the initial point. In this paper, we focus on verifying local robustness.

Reluplex [17] is an SMT-based verification tool for DNN. Reluplex supports the verification of safety properties, including local robustness, global robustness, *etc.* Reluplex symbolically encodes the DNN under verification and the properties to verify. Then, Reluplex transforms the verification problem into an SMT solving problem [3]. The authors of Reluplex design a highly efficient simplex-based algorithm for solving the verification problem of the DNNs using ReLU. Reluplex shows a great effectiveness for verifying the ACAS-Xu DNNs [15]. If we use Reluplex to verify the local robustness of a DNN, the property to verify by Reluplex is the *negation* of the local robustness. Hence, Reluplex will report UNSAT if the DNN satisfies the local robustness, and SAT if the DNN does not. When Reluplex reports SAT, *i.e.*, an adversarial example exists, Reluplex produces a counter-example input.

C. Motivation

We want to boost DNN verification tool's procedure of finding counter-examples. To verify the local robustness of a DNN, we need to provide an initial input to the verification tool. In principle, the initial input selection directly influences the verification result. Hence, if we can choose the inputs around which adversarial examples are likely to exist, we can directly boost the counter-example finding of verification.

According to the definitions of DNN, the relation between DNN's input and output can be represented as a function. If ReLU activation function is used by the DNN, we observe that the DNN's function is continuous, whose proof will be presented in Section III. Then, according to robustness definitions, for an input x, if x's largest outgoing value of the output layer is very close to the second largest outgoing value, x tends to be not locally robust, *i.e.*, small perturbations may change the classification label of x. For example, for the DNN in Figure 1, if $v_{3,0}$ and $v_{3,1}$ of an input x_0 are very close, suppose $v_{3,0} > v_{3,1}$, *i.e.*, $N_d(x_0)$ is small, we consider x_0 as the input around which adversarial examples are likely to exist, because a small change to x_0 may result in $v_{3,1} > v_{3,0}$. On the contrary, if the largest outgoing value is much bigger than the second largest outgoing value, x tends to be robust, because a small change of x does not change the relation of output values.

We validate our intuition on MNIST benchmark for handwritten digit recognition. The trained DNN's test accuracy is 98.02%. Figure 2 shows the images with the smallest difference between the largest value and the second largest value of the output layer. As shown by the figure, the images are not clear and hard to recognize, even for human. Hence, these images are likely to have counter-examples around.




Fig. 2. MNIST images with smallest difference value.

Besides, we have also carried out empirical studies on Reluplex. We randomly select a DNN from Reluplex's benchmark, *i.e.*, ACAS-Xu [15]. We use Reluplex to verify the local robustness of randomly generated 100 inputs. Because distance δ is also a key parameter for verification, we carried out the

experiments under 5 distances. Figure 3 shows the results. The X-axis displays the values of different δ distances, and Y-axis displays the values of $N_d(x)$. Rectangle shows the distribution of the verification results (UNSAT or SAT) under each distance. Box plot shows the distribution of the difference values of the inputs, and the exception points (2% to 4%) are removed for the sake of clarity.

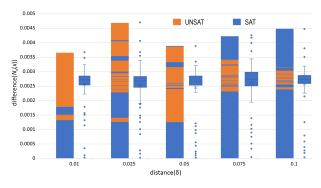


Fig. 3. The verification results under different distances.

As shown in Figure 3, under each distance value, Reluplex tends to report SAT, *i.e.*, finding a counter-example, when the difference value is small, which validates our intuition. Besides, during experiments, we also observe that the UNSAT verification time is empirically much longer than that of SAT. Hence, under the same time-budget, if we want to find more counter-examples, we need to start with the inputs around which it is more possible to have counter-examples. Furthermore, even for SAT cases, Reluplex's verification costs are high, ranging from seconds to hours. Hence, we can consider to employ a pre-analysis (*c.f.*, Section IV-C) to search counter-examples before verification. If the search succeeds, we can report the counter-example instead of continuing verification; otherwise, we can still do the verification.

III. CONTINUITY OF DNN

In this section, we define and prove the continuity of DNN. In mathematics, a function f is continuous if any small change of f's output can be resulted by a change of f's input. The formal definition is as follows.

Definition 3. The continuity of function: The function $f : D_1 \to D_2$ is continuous iff for each input $x_0 \in D_1$, we require that for every $\epsilon > 0$ there exists a $\delta > 0$ such that for all $x \in D_1$: $||x - x_0|| < \delta \Rightarrow ||f(x) - f(x_0)|| < \epsilon$.

In principle, a DNN can be abstracted as a function that reveals the relation between the inputs and the outputs of the training examples. Intuitively, we guess the function of a DNN using ReLU is continuous. The basic idea of proving the continuity of DNN using ReLU is to prove the continuity of basic function first, and then prove the continuity is closed under composition operators.

Theorem 1. The activation function ReLU, i.e., max(0, x), is a continuous function.

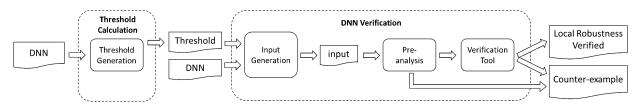


Fig. 4. The framework of boosting method.

Proof 1. Given a randomly chosen input x_0 from the input domain D, for every $\epsilon > 0$ and $x \in D$ that satisfies $||x - x_0|| < \epsilon$ (supposed that $\delta = \epsilon$), we want to prove $||ReLU(x) - ReLU(x_0)|| < \epsilon$. According to the function itself, we split the proof goal into four cases.

Case.1 if x < 0 and $x_0 < 0$, then $||ReLU(x) - ReLU(x_0)|| = 0 < \epsilon$.

Case.2 if $x \ge 0$ and $x_0 \ge 0$, then $||ReLU(x) - ReLU(x_0)|| = ||x - x_0|| < \epsilon$.

Case.3 if x < 0 and $x_0 \ge 0$, then $||ReLU(x) - ReLU(x_0)|| = ||x_0|| < ||x_0 - x|| < \epsilon$.

Case.4 if $x \ge 0$ and $x_0 < 0$, then $||ReLU(x) - ReLU(x_0)|| = ||x_0|| < ||x - x_0|| < \epsilon$.

In conclusion, theorem holds.

Besides, based on continuity's definition, we can prove that continuity property is closed under composition operators.

Theorem 2. The continuity of function composition: Given a constant c, two continuous functions f and g, we have the following composition function: c * f, f + g and $f \circ g$. All of them are continuous.

Proof 2. Cases:

c * f is continuous: As f is continuous, we have the following that for each input $x_0 \in D_1$ and every $\epsilon/c > 0$ there exists a $\delta > 0$ such that for all $x \in D_1$: $||x - x_0|| < \delta \Rightarrow ||f(x) - f(x_0)|| < \epsilon/c$. Furthermore, we have $||c * f(x) - c * f(x_0)|| < c * (\epsilon/c) = \epsilon$, which implies c * f is continuous.

f + g is continuous: As f and g are continuous, we have the following that for each input $x_0 \in D_1$ and every $\epsilon/2 > 0$ there exist $\delta_1 > 0$ and $\delta_2 > 0$ such that for all $x \in D_1$: $||x - x_0|| < \delta_1 \Rightarrow ||f(x) - f(x_0)|| < \epsilon/2$ and $||x - x_0|| < \delta_2 \Rightarrow ||g(x) - g(x_0)|| < \epsilon/2$, respectively. We can take δ to be min{ δ_1, δ_2 }. Then, the following is established.

$$DIF = ||(f(x) + g(x)) - (f(x_0) + g(x_0))||$$

= ||(f(x) - f(x_0)) + (g(x) - g(x_0))||
< \epsilon/2 + \epsilon/2 = \epsilon

Hence, f + g is continuous.

 $f \circ g$ is continuous: As $f : D_1 \to D_2$ is continuous, we have the following that for each input $u_0 \in D_1$ and every $\epsilon > 0$ there exists an $\epsilon_0 > 0$ such that for all $u \in D_1$: $||u - u_0|| < \epsilon_0 \Rightarrow ||f(u) - f(u_0)|| < \epsilon$. What's more, since $g : D_0 \to D_1$ is continuous, we have the following that for each input $x_0 \in D_0$ wherein $u_0 = g(x_0)$ and every $\epsilon_0 > 0$ there exists a $\delta > 0$ such that for all $x \in D_0$: $||x - x_0|| < \delta \Rightarrow ||g(x) - g(x_0)|| < \epsilon_0$, *i.e.*, $||u - u_0|| < \epsilon_0$. Therefore, we can conclude that for each input $x_0 \in D_0$ and every $\epsilon > 0$ there exists a $\delta > 0$ such that for all $x \in D_0 : ||x - x_0|| < \delta \Rightarrow ||f(g(x)) - f(g(x_0))|| < \epsilon$, which means $f \circ g$ is continuous.

For the DNNs using ReLU, each output value can be calculated from input values in terms of ReLU function and the compositions in Theorem 2. Based on the two theorems, we can directly conclude that each output value of a DNN using ReLU is continuous *w.r.t.* the input values. According to the definitions of DNN and local robustness, an initial input with a smaller value of $N_d(x)$ tends to be a weak point of the DNN, because a small change of input may cause the change of N(x), due to the continuity conclusion. Based on this insight, we can design a method to choose or generate the inputs with smaller $N_d(x)$ values; intuitively, verification tools can quickly find counter-examples around these inputs.

IV. BOOSTING METHOD

There exist two main observations behind our boosting method: (1) there exist adversarial examples in most DNNs; and (2) the cost of finding counter-examples depends heavily on the given input. Hence, to boost the verification of DNNs, we propose a method for generating inputs that are more possible to have counter-examples around, and a greedy strategy to search the input's nearby space. Figure 4 shows the basic framework of our boosting method.

A. Framework

The framework of verification contains three stages: input generation, pre-analysis, and verification. To boost the verification, we would like to evaluate an input's possibility of having counter-examples around. Hence, in the input generation stage, we use a selective sampling method to generate the inputs that tend to violate local robustness. After that, we perform a lightweight pre-analysis that uses an efficient search heuristic to find counter-examples around the input. If we find a counterexample, we will terminate the verification and report the counter-example; otherwise, we will use the verification tool to verify the local robustness *w.r.t.* the input.

B. Input Generation

Given a DNN N, we first calculate a threshold that can be used to evaluate inputs. Algorithm 1 shows the procedure of computing the threshold. We randomly generate a set of inputs, denoted as \mathcal{X} , Algorithm 1 returns the smallest $N_d(x)$ where $x \in \mathcal{X}$. It is worth pointing out that we set the size of \mathcal{X} to be 1000 in our experiments.

Algorithm 1:	Threshold	Generation
--------------	-----------	------------

computeThreshold(N, \mathcal{X}) **Data:** a DNN N and a set of inputs \mathcal{X} 1 begin 2 $x \leftarrow pop(\mathcal{X});$ 3 threshold $\leftarrow N_d(x);$ while $\mathcal{X} \neq \emptyset$ do 4 $x' \leftarrow pop(\mathcal{X});$ 5 $diff \leftarrow N_d(x');$ 6 if diff < threshold then 7 threshold $\leftarrow diff;$ 8 return threshold; g

Algorithm 2: Input Generation

<u> </u>
getInput(N, threshold, colNum)
Data: a DNN N , the <i>threshold</i> , and a control variable
colNum for random samplings
1 begin
2 $ num_sampling \leftarrow 0;$
3 while true do
4 if $num_sampling > colNum$ then
5 threshold \leftarrow threshold $* 1.1;$
6 $num_sampling \leftarrow 0;$
7 $x \leftarrow randomSampling();$
$ \begin{array}{c} x \leftarrow random Sampling(), \\ diff \leftarrow N_d(x); \end{array} $
9 $if diff < threshold then$
10 return x ;
11 else
12 $num_sampling++;$

The insight for input generation is that an input tends to have counter-examples nearby if its largest output value is close to the second largest one. Algorithm 2 takes the DNN N, a pre-computed threshold, and a control variable colNum as inputs, and returns an input for pre-analysis and verification. The idea is to use threshold to evaluate a randomly generated input, *i.e.*, an input x is valid if $N_d(x)$ is smaller than threshold (Lines 8-10). Note that if we fail to find a valid input under a given number of times, to reduce the difficulty in generating qualified inputs, we increase the threshold gradually, *i.e.*, threshold \leftarrow threshold * 1.1 (Lines 4-6).

C. Algorithm of Finding Counter-examples

Algorithm 3 shows how to find a counter-example w.r.t. a given input. The basic idea is to employ a greedy search procedure to find a counter-example. The inputs contain a DNN N, a given input x, the maximum step L_{max} , and the minimum step L_{min} . We set the initial step to be $L_{max}/2$, and generate sample inputs by modifying each dimension of x by step. After that, we perform the following two checks on every sampled input. Given a sample x': (1) if x' is a counterexample, we report it and exit (Lines 10-11); otherwise, (2) if $N_d(x')$ is smaller than that of the initial seed input x, we update x to be x' (Lines 13-17). If no counter-example is found and the seed input has not been updated, we will reduce the search scope, *i.e.*, $step \leftarrow step/2$. Note that when step is smaller than the minimum step, we exit directly (Lines 5-6), *i.e.*, the verification tool is used to verify x's local robustness.

Algorithm 3: Algorithm of Finding Counter-examples
$greedySearch(N, x, L_{max}, L_{min})$
Data: a DNN N , a given input x , the maximum step
L_{max} , and the minimum step L_{min}
1 begin
2 $changed \leftarrow false;$
$s step \leftarrow L_{max}/2;$
4 while true do
5 if $step < L_{min}$ then
6 return UNSAT;
7 $inputs \leftarrow genInputs(x, step);$
8 while $inputs \neq \emptyset$ do
9 $x' \leftarrow pop(inputs);$
if x' is a counter-example then
11 return x' ;
12 else
13 $diff \leftarrow N_d(x);$
14 $temp \leftarrow N_d(x');$
15 if $temp < diff$ then
16 $ x \leftarrow x';$
16 17 $x \leftarrow x';$ changed $\leftarrow true;$
18 if !changed then
19 $step \leftarrow step/2;$

D. Discussion

In principle, boosting should achieve a tradeoff between boosting cost and the achieved improvement in verification. Compare with verification procedure, our boosting method is light-weight. Hence, we prefer to generate or select weak inputs to achieve more improvements in verification. Besides, if it is not feasible to generate inputs, *e.g.*, image inputs, the input generation method can be used as an input selecting method. Furthermore, it is natural that our boosting method can also be used to improve the existing methods for adversarial example generation [10], which is also validated in our evaluation.

V. EVALUATION

In this section, we will present the evaluation of our boosting method. First, we give the research questions of evaluation. Then, the experiment setup and the results will be depicted. Last, the threats to validity will be discussed.

A. Research Questions

We have following main research questions to evaluate:

- **RQ1**: how effective is the boosting method for finding counter-examples during DNN verification?
- **RQ2**: how effective is the pre-analysis algorithm? How dominant is it?
- RQ3: how effective is the threshold generation method?
- **RQ4**: how effective is our input selecting method for DNN attacking methods?

B. Experiment Setup

To answer the first three research questions, we have applied our boosting method on Reluplex [17]. We choose two DNN benchmarks, *i.e.*, ACAS-Xu and MNIST, as our evaluation benchmarks. The DNNs in ACAS-Xu are for autonomous aircraft control aiming at avoiding collisions, and used by Reluplex as the benchmark. Each DNN in ACAS-Xu has 6 hidden layers, and each layer has 50 neurons. Both of input and output layers have 5 neurons. MNIST is commonly used by the existing work of DNN verification [11] and automatic test generation [25]. Based on MNIST benchmark, we train the MNIST networks with the structure 784-100-100-10, *i.e.*, the input layer has 784 neurons, the output layer has 10 neurons, and each of the two hidden layers has 100 neurons.

We randomly select three DNNs from ACAS-Xu benchmark, and use Reluplex to verify the local robustness of the networks. Since distance δ (*c.f.*, Definition 2) greatly influences the verification result, we select five distances for evaluation. For MNIST, we trained three networks whose test accuracies are 0.9779, 0.9798 and 0.9769, respectively. We choose three distances for the evaluation on MNIST networks.

We carried out each local robustness verification task in four modes: 1) random initial input, denoted by R; 2) random initial input plus greedy algorithm, denoted by R+G; 3) choosing initial input, denoted by B; 4) choosing initial point plus greedy algorithm, denoted by B+G. To answer the first three questions, we design two experiments on ACAS-Xu benchmark: local robustness verification in 24 hours, and finding 50 counter-examples. For MNIST networks, we only do local robustness verification in 24 hours.

To answer the last question, we combine our boosting method with four representative attacking methods: FGSM [10], JSMA [28], CW [4], and DeepFool [25]. We design an experiment on MNIST networks in which each method is used to generate adversarial examples for 1000 inputs. We compare the rate of successfully generating adversarial examples using our input selecting method and that using random input selecting. We use tensorflow-adversarial [36] as the implementation of these attacking methods.

All the experiments were carried out on a cloud server with 64 cores (3.10GHz), 256GB memory and Ubuntu 16.04 operation system. Because the tasks were run in parallel, to eliminate experimental errors, each verification task is run three times, and we use the average results as the experimental results. Besides, because Reluplex often needs a long time for verification, we set the time limit of single local robustness verification as 20 minutes for ACAS-Xu networks and 60 minutes for MNIST networks. If the time limit is reached and no result is obtained, we stop the single run.

TABLE I Experimental Results on MNIST networks.

Network	δ	Mode	24 hours robustness verification				
Network		Mode	#Runs	#SAT ¹	#SAT ²	Rate	
		R	6	0	0	0.00%	
	2	R+G	6	0	0	0.00%	
	2	В	94	91	0	96.81%	
		B+G	207	201	120	97.10%	
		R	3	0	0	0.00%	
1	6	R+G	3	0	0	0.00%	
1	0	В	45	42	0	93.33%	
		B+G	104	97	59	93.27%	
		R	3	0	0	0.00%	
	12	R+G	3	0	0	0.00%	
	12	В	32	23	0	71.88%	
		B+G	80	67	48	83.75%	
		R	9	0	0	0.00%	
	2	R+G	9	0	0	0.00%	
		В	93	89	0	95.70%	
		B+G	169	165	79	97.63%	
		R	3	0	0	0.00%	
2	6	R+G	3	1	1	33.33%	
2	0	В	46	38	0	82.61%	
		B+G	80	72	38	90.00%	
		R	2	0	0	0.00%	
	12	R+G	2	0	0	0.00%	
	12	В	41	35	0	85.37%	
		B+G	64	54	27	84.38%	
		R	8	1	0	12.50%	
	2	R+G	9	1	1	11.11%	
	2	В	85	84	0	98.82%	
		B+G	145	144	69	99.31%	
		R	3	0	0	0.00%	
3	6	R+G	4	1	1	25.00%	
3	6	В	44	41	0	93.18%	
		B+G	86	82	42	95.35%	
		R	3	0	0	0.00%	
	12	R+G	3	0	0	0.00%	
	12	В	31	20	0	64.52%	
		B+G	64	53	32	82.81%	

C. Experimental Results

Table II and Table I show the experimental results on ACAS-Xu and MNIST networks, respectively. In Table II, the first column is the network index. The second column δ is the distance value. The third column shows the experiment mode. Then, the rest two big columns show the results of the two experiments, *i.e.*, 24 hours verification and finding 50 counter-examples, respectively. In the first big column, column #Runs shows the total runs in 24 hours; column #SAT¹ shows the total number of found counter-examples; column #SAT² shows the total number of counter-examples found by greedy algorithm; and column Rate shows the rate of finding counter-examples, *i.e.*, #SAT¹/#Runs. In the second big column, column #Runs shows the total number of runs for finding 50 counter-examples; column #SAT² shows the total number of runs for finding 50 counter-examples; column #SAT² shows the total number of runs for finding 50 counter-examples; column #SAT² shows the total number of runs for finding 50 counter-examples; column #SAT² shows the total number of runs for finding 50 counter-examples; column #SAT² shows the total number of runs for finding 50 counter-examples; column #SAT² shows the total number of runs for finding 50 counter-examples; column #SAT² shows the total number of runs for finding 50 counter-examples; column #SAT² shows the total number of runs for finding 50 counter-examples; column #SAT² shows the total number of counter-examples; column #SAT² shows the total number of counter-examples found by greedy algorithm;

	c .	M 1	24 ho	urs robus	tness verif	ication	Fir	nding 50	counter-examp	les
Network	δ	Mode	#Runs	#SAT ¹	#SAT ²	Rate	#Runs	#SAT ²	Time(mins)	Rate
		R	244	38	0	15.71%	348	0	2374.67	14.35%
	0.01	R+G	259	37	21	14.14%	324	22	1934	15.42%
	0.01	B	361	320	0	88.56%	58	0	196.33	86.21%
		B+G	512	441	198	86.20%	55	22	116.67	91.46%
		R	81	13	0	16.53%	221	0	3914	22.62%
		R+G	77	13	9	22.94%	250	29	4364.67	20.03%
	0.025	B	184	175	0	95.46%	52	0	473	20.03 <i>%</i> 96.77%
		B+G		317			51			90.77%
			326		193	97.14%		32	230.67	
		R	35	13	0	36.54%	167	0	6810.33	29.94%
1	0.05	R+G	41	13	7	31.71%	167	27	6577.33	29.94%
-		B	168	165	0	98.02%	52	0	463	95.54%
		B+G	342	333	234	97.37%	50	35	124.33	100%
		R	34	13	0	39.60%	134	0	6370.67	37.31%
	0.075	R+G	31	11	6	36.96%	155	34	855.67	32.33%
	0.075	B	133	129	0	96.98%	54	0	855.67	92.59%
		B+G	348	343	228	98.66%	51	33	196.33	98.68%
		R	30	13	0	42.70%	107	0	5078.67	46.73%
	0.1	R+G	34	16	11	45.63%	124	26	5510.33	40.43%
	0.1	В	117	111	0	95.14%	55	0	952.67	90.91%
		B+G	356	349	251	97.94%	50	35	129	100%
		R	177	7	0	3.77%	1472	0	12236	3.40%
		R+G	189	8	5	4.23%	1186	32	9124.33	4.21%
	0.01									
		B	387	368	0	95.26%	52	0	195.33	96.15%
		B+G	751	729	536	97.07%	51	36	101	98.04%
		R	37	3	0	19.05%	517	0	19804	9.68%
	0.025	R+G	43	3	1	7.03%	711	15	24127.67	7.03%
	0.025	B	200	195	0	97.67%	51	0	388.33	97.40%
		B+G	711	710	546	99.81%	50	38	101.67	100%
		R	24	2	0	9.72%	508	0	27158.33	9.84%
2	0.05	R+G	24	2	1	6.94%	600	23	37091.67	8.33%
2	0.05	В	93	81	0	87.41%	59	0	1068	84.75%
		B+G	353	341	280	96.60%	52	41	236.33	96.77%
		R	20	2	0	10.00%	475	0	31644.33	10.53%
		R+G	22	4	1	16.67%	338	19	22922.33	14.78%
	0.075	B	66	52	0	78.89%	63	0	1452.33	78.95%
		B+G	258	244	202	94.45%	53	41	306	94.94%
		R	230	4	0	16.92%	350	$\frac{+1}{0}$	24253.33	14.29%
		R+G	22	4 5	0		287		19539.33	
	0.1					21.74%		24		17.42%
		B	39	23	0	59.48%	81	0	2988	61.98%
		B+G	216	202	169	93.36%	56	40	577	89.29%
		R	175	30	0	16.92%	296	0	2564	16.91%
	0.01	R+G	222	26	9	11.58%	446	17	3053	11.22%
	0.01	B	249	241	0	96.92%	52	0	303	96.77%
		B+G	509	504	251	99.08%	50	24	143	99.34%
		R	63	12	0	19.05%	268	0	6158.33	18.63%
	0.025	R+G	73	19	9	26.48%	194	24	3938.67	25.73%
	0.025	В	85	84	0	99.61%	50	0	861.67	100%
		B+G	187	183	95	97.51%	52	25	422.67	96.77%
		R	29	8	0	27.27%	185	0	9280.33	27.08%
		R+G	31	8	3	25.81%	264	19	13169.67	18.94%
3 0.03	0.05	B	73	71	0	96.36%	51	0	1038.33	97.40%
		B+G	185	184	113	99.10%	50	30	406.33	99.34%
		R	27	9	0	32.50%	157	0	8646.33	31.78%
	0.075	R+G	28	10	5	35.71%	147	24	7931.33	33.94%
		В	57	53	0	92.40%	54	0	1428.67	93.17%
		B+G	163	159	94	97.75%	51	29	464.67	98.68%
			29	14	0	47.13%	115	0	6037.67	43.60%
		R	29	17	0		110			
	0.1	R+G	29	12	6	42.35%	122	24	6404.33	40.87%
	0.1									40.87% 90.91%

	TABLE II		
EXPERIMENTAL RES	SULTS ON ACAS-X	U NETWORKS.	

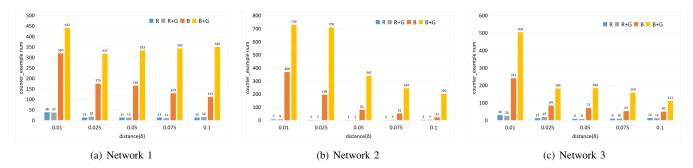


Fig. 5. The numbers of counter-examples on ACAS-Xu networks.

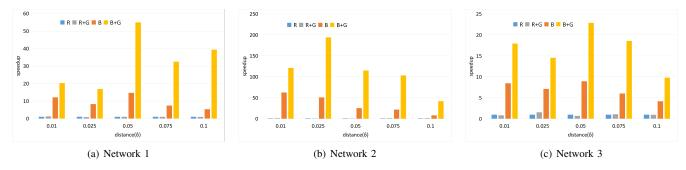


Fig. 6. The speedups for finding 50 counter-examples on ACAS-Xu networks.

column Time(mins) shows the time needed for finding 50 counter-examples in minutes. In Table I, each column has the same meaning of the column with the same name in Table II.

1) Boosting method's effectiveness for DNN verification: As indicated by Tables II&I, for each case, B+G finds more counter-examples in 24 hours. Meanwhile, for finding 50 counter-examples, B+G needs the minimum time for verifying ACAS-Xu networks. These global results indicate the effectiveness of our boosting method.

For ACAS-Xu benchmark, Figure 5 shows the total numbers of counter-examples in 24 hours of different networks under different distances. As shown by the figure, B+G finds the largest amount of counter-examples on all distances. In average, compared with R, R+G and B, B+G can find 22.3, 19.8 and 1.9 times more counter-examples in 24 hours on ACAS-Xu networks. Figure 6 shows the time speedups for finding 50 counter-examples on each ACAS-Xu network under different distances, and the baseline is the time under R mode. As shown by the figure, R and R+G have a competitive efficiency. Both of B and B+G can significantly boost finding 50 counterexamples. The speedups of B range from 4.2 to 62.7, and the speedups of B+G range from 9.8 to 194.2. Besides, the speedups are different on different networks. Compared with R, R+G and B, B+G has the average 23.1, 20.6 and 2.1 time speedups, respectively.

Figure 7 shows the rates of finding counter-examples under different distances on ACAS-Xu benchmark. As shown by the figure, the rates of B+G and B are higher than those of R and R+G. In average, the rates of B+G, B, R+G and R are 96.47%, 91.90%, 25.14%, 23.73%, respectively. It indicates

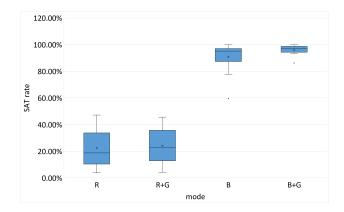


Fig. 7. Rate of finding counter-examples on ACAS-Xu networks.

that our boosting method significantly improves the rate of finding counter-examples.

As shown in Table I, B+G performs even better on MNIST benchmark. On MNIST networks, using random method (R) fails to find any counter-examples in most cases, even with greedy algorithms (R+G). The reason is MNIST networks have a large number of input variables, *i.e.*, 784, which makes symbolic solving time-consuming. However, B and B+G have the average rates of 86.91% and 91.51%, respectively. It indicates that our boosting method greatly improves the efficiency of finding counter-examples in MNIST network verification.

Answer to RQ1: Our boosting method can significantly improve the efficiency of finding counter-examples in DNN local robustness verification. In average, the rate of finding counter-examples using our method is more than 90% on ACAS-Xu and MNIST networks.

2) Effectiveness and dominance of pre-analysis method: We also inspect the effectiveness and dominance of preanalysis method, *i.e.*, the greedy algorithm. Table III shows the experimental results on ACAS-Xu networks. Column ($\#SAT_{X+G}^1$ - $\#SAT_X^1$)/ $\#SAT_X^1$ shows the effectiveness of the greedy algorithm on modes R and B. Column $\#SAT^2/\#SAT^1$ shows the dominance of the greedy algorithm.

TABLE III THE EFFECTIVENESS AND DOMINANCE OF GREEDY ALGORITHM ON ACAX-XU NETWORKS.

Network	δ	(#SAT ¹ _{X+G}	- #SAT ¹ _X)/#SAT ¹ _X	#SAT ²	/#SAT ¹
Network	0	R	B	R+G	B+G
-	0.01	-4.35%	37.92%	56.36%	44.79%
	0.025	32.50%	80.61%	49.06%	60.84%
1	0.05	2.63%	101.62%	56.41%	70.24%
	0.075	-15.00%	166.58%	52.94%	66.38%
	0.1	23.66%	214.11%	70.21%	71.99%
	0.01	20.00%	97.92%	66.67%	73.53%
	0.025	0.00%	263.14%	22.22%	76.97%
2	0.05	-28.57%	320.58%	40.00%	82.19%
	0.075	83.33%	366.24%	36.36%	82.92%
	0.1	36.36%	776.81%	40.00%	83.80%
	0.01	-13.48%	108.84%	36.36%	49.87%
	0.025	61.11%	116.60%	44.83%	52.01%
3	0.05	0.00%	159.91%	37.50%	61.71%
	0.075	15.38%	201.90%	50.00%	59.12%
	0.1	-12.20%	122.82%	47.22%	58.73%

As indicated by the table, using only greedy algorithm without choosing the initial points does not always find more counter-examples. However, the greedy algorithm greatly improves the numbers of counter-examples when choosing the initial inputs. Besides, compared with random mode, greedy is more dominant under the mode of choosing initial inputs. As indicated by Table I, these results are also valid on MNIST networks. Hence, we can have the following answer for RQ2.

Answer to RQ2: The greedy algorithm is more effective and dominant when the initial input choosing is employed.

3) Effectiveness of threshold generation method: In principle, a DNN should has a specific difference threshold. Hence, we want to inspect the effectiveness of our threshold generation method. We compare the rates of finding counterexamples of our threshold generation method (denoted by Minimum) and that of the method uses the mean and the standard deviation, which generates the threshold to be the mean minus the standard deviation (denoted by Average). We randomly selected two DNNs from ASAC-Xu benchmark. For each one, we try to find 100 counter-examples. We generate the threshold from 100 randomly generated inputs, and *colNum*, *i.e.*, collision number (*c.f.* Algorithm 2), is set to 1000.

TABLE IV Results of two methods for generating thresholds on ACAS-XU networks.

Network	Method	#Runs	Time(s)	Rate
1	Minimum	101	14620	98.36%
1	Average	107	18172	93.46%
2	Minimum	107	21079	96.77%
2	Average	119	29870	85.71%

Table IV shows the results. Compared with Average method, Minimum needs less time for finding 100 counterexamples, and achieves a higher rate of finding counterexamples, which explains why we use Minimum method. However, when the cost of generating a random input is high, Minimum method may not be better than Average method. In addition, there may exist other complicated threshold generation methods that are better than ours. However, since our method's cost is low and the rate of finding counter-examples is also pretty high, we believe we have achieved a balance.

Answer to RQ3: Our threshold generation method is more effective than the average method.

4) Effectiveness for DNN attacking methods: We also inspect the effectiveness of our input selecting method for boosting the existing DNN attacking methods. Table V shows the results. Column eps shows the noise added to the input for each perturbation step. Column epo shows how many perturbation steps are used for adversarial generation. Column Rate_R shows the rate of successfully generating adversarial examples using random input selecting. Column Rate_B shows that using our input selecting method.

TABLE V EXPERIMENTAL RESULTS OF BOOSTING DNN ATTACHING METHODS.

Method	eps	epo	Rate _R	RateB
	0.01	6	7.06%	58.50%
	0.01	8	10.50%	63.67%
FGSM	0.01	10	21.70%	68.70%
FUSIM	0.02	6	41.61%	65.66%
	0.02	8	77.13%	92.12%
	0.02	10	92.22%	93.34%
	1.0	10	16.50%	55.94%
	1.0	20	43.13%	71.82%
JSMA	1.0	30	70.88%	86.46%
	2.0	10	15.45%	44.70%
	2.0	20	51.74%	72.74%
	2.0	30	66.20%	79.51%
	0.001	50	14.09%	48.77%
	0.001	100	17.01%	64.43%
CW	0.001	200	9.21%	57.36%
Cw	0.002	50	21.94%	66.10%
	0.002	100	45.59%	73.19%
	0.002	200	34.92%	69.23%
	none	1	5.47%	56.10%
DeepFool	none	2	40.33%	91.73%
-	none	3	90.28%	93.35%

As shown by the table, our input selecting method can improve the rate in all cases. In average, we can improve the success rate of generating adversarial examples by 3.2 times. Especially, when *eps* and *epo* are smaller, it is difficult for existing attacking methods to generate adversarial examples; while our input selecting method can achieve a better improvement in this situation.

Answer to RQ4: Our input selecting method can improve the effectiveness of attacking methods. In average, our method can improve the success rate of generating adversarial examples by 3.2 times.

D. Threats to Validity

The threads to the validity of our work are mainly external. The external threats come from the following two aspects: 1) The selection of the verification tool and the benchmark DNN networks; however, Reluplex is not scalable to support large networks, which is the reason of why we use ASAC-Xu and MNIST networks; besides, if we randomly choose five ACAS-Xu networks, the main results do not change. 2) The selected attacking methods are limited. We plan to apply our boosting method on more verification tools, benchmark networks and attacking methods in the future.

VI. RELATED WORK

Our work is related to the existing work of DNN attacking and defense, including verification, testing, adversarial example generation, *etc*.

Existing DNN verification work can be divided into two categories: symbolic encoding based methods and abstraction based methods. Reluplex [17] is a representative work in the first category. Reluplex converts DNN's verification problems to an SMT solving problems. As far as we know, global robustness verification is not supported by Reluplex's current implementation. DeepSafe [11] proposes to cluster inputs to form input regions, and then use Reluplex to verify whether the regions are safe or not via local robustness verification. Similar to Reluplex, DLV [14] also translates the verification problem of DNN to an SMT solving problem, and aims to verify robustness. DLV also needs an initial input to be given. AI^2 [7] is a representative work in the second category. AI^2 [7] uses abstract interpretation [6] to verify the robustness of DNN. Using different abstract domains, AI² abstracts the calculations and compositions in DNN, aiming to achieve a tradeoff between precision and scalability. ReluVal [41] also uses interval abstract domain to verify DNNs to improve the scalability of robustness verification. The approaches in the first category face scalability problem, especially on largescale DNNs; however, they precisely encode the DNNs to verify, and the found counter-examples are real. On the other hand, the methods in the second category have a better scalability, but may suffer from false alarms. Compared with these verification work, our method is complementary, and can be combined with any verification work that supports local robustness verification.

There are also many existing work of testing DNNs. Existing work includes testing criteria [29] [33] [22], automatic test generation [29] [39] [27], test case measurement [23], etc. The basic idea is to apply the existing software testing techniques on DNN testing and propose new testing techniques specially for DNN testing. DeepXplore proposes neuron coverage to measure DNN testing, and ultilizes differential testing [42] and gradient descent [19] to automatically generate new inputs from existing inputs, aiming to improve neuron coverage and find adversarial examples. DeepTest focuses on the automatic testing of the DNNs in autonomous driving. DeepTest proposes a set of transformations specially designed for autonomous driving to generate new test cases. DeepTest considers that using the transformations can improve the neuron coverage of the DNN, and leverages metamorphic testing [5] to address test oracle problem. DeepConcolic [34] provides a concolic testing [8] [31] framework to automatically test DNN for improving different kinds of coverages and finding adversarial examples. DeepGauge [22] proposes a set of multigranularity testing criteria for DNN to evaluate the testing adequacy; in [33], an MC/DC inspired coverage criterion is proposed. DeepMutation [23] is a DNN mutation testing technique to evaluate the adequacy of DNN test cases. A set of mutation rules are proposed at different aspects of DNN, such as training code and model. TensorFuzz [27] provides a coverage guided fuzzing framework for testing DNN to find errors. How to combine our boosting method with the existing testing approaches is interesting and left to the future work.

To attack DNNs or improve the robustness of DNN. there exists many work for generating adversarial examples. L-BFGS [35] is the first method for generating adversarial examples. FGSM [10] uses gradient update for generating adversarial examples. FGSM can generate an adversarial example from an input by just one update; hence, FGSM is pretty efficient. DeepFool [25] utilizes Newton's iteration algorithm to generate a new input from a given one, aiming to change the output with least updates. Compared with FGSM, DeepFool has a higher probability of successfully generating adversarial examples but also a higher cost. JSMA [28] constructs a Jacobian matrix of given input, and modifies the input part that significantly influences output. CW [4] provides an optimization-based attack method to defeat existing adversarial detection methods. Interestingly, there also exists a one-pixel attacking method [32] that modifies just one pixel of an image to generate an adversarial example. Our boosting method complements to the existing adversarial example generation methods. Our method can be used to select an input around which adversarial examples are more likely to exist. Beside attacking methods, there also exists work of detecting adversarial examples. The authors in [43] propose feature squeezing as a general framework to detect adversarial examples, and propose two squeezing instances for image classification. Besides, in [23], mutation testing is used to detect adversarial examples, and the key observation is adversarial examples are more sensitive to perturbations.

VII. CONCLUSION

Existing DNN verification work suffers the scalability problem. In this paper, we focus on local robustness verification, and want to boost the finding of counter-examples during DNN verification. We propose a boosting method that generates the inputs around which there tend to exist counter-examples. Besides, we have proposed a greedy algorithm as a pre-analysis before verification to generate counter-examples. We have implemented our boosting method and carried out extensive experiments on representative benchmarks. The experimental results indicate the effectiveness of our method. The future work mainly lies in more extensive evaluations on verification or attacking tools and other DNN benchmarks.

REFERENCES

- Deep neural networks for acoustic modeling in speech recognition: The shared views of four research groups. *IEEE Signal Process. Mag.*, 29(6):82–97, 2012.
- [2] D. H Bailey. Tanh-sinh high-precision quadrature. In *IEEE International Conference on Computational Science and Engineering*, 2006.
- [3] Clark W. Barrett, Roberto Sebastiani, Sanjit A. Seshia, and Cesare Tinelli. Satisfiability modulo theories. In *Handbook of Satisfiability*, pages 825–885. 2009.
- [4] Nicholas Carlini and David A. Wagner. Towards evaluating the robustness of neural networks. In 2017 IEEE Symposium on Security and Privacy, SP 2017, San Jose, CA, USA, May 22-26, 2017, pages 39–57, 2017.
- [5] T. Y. Chen, S. C. Cheung, and S. M. Yiu. Metamorphic testing: a new approach for generating next test cases. 1998.
- [6] Patrick Cousot and Radhia Cousot. Abstract interpretation: A unified lattice model for static analysis of programs by construction or approximation of fixpoints. In *Conference Record of the Fourth ACM Symposium on Principles of Programming Languages, Los Angeles, California, USA, January 1977*, pages 238–252, 1977.
- [7] Timon Gehr, Matthew Mirman, Dana Drachsler-Cohen, Petar Tsankov, Swarat Chaudhuri, and Martin T. Vechev. AI2: safety and robustness certification of neural networks with abstract interpretation. In 2018 IEEE Symposium on Security and Privacy, SP 2018, Proceedings, 21-23 May 2018, San Francisco, California, USA, pages 3–18, 2018.
- [8] Patrice Godefroid, Nils Klarlund, and Koushik Sen. DART: directed automated random testing. In *Proceedings of the ACM SIGPLAN 2005 Conference on Programming Language Design and Implementation, Chicago, IL, USA, June 12-15, 2005*, pages 213–223, 2005.
- [9] Ian J. Goodfellow, Yoshua Bengio, and Aaron C. Courville. *Deep Learning*. Adaptive computation and machine learning. MIT Press, 2016.
- [10] Ian J. Goodfellow, Jonathon Shlens, and Christian Szegedy. Explaining and harnessing adversarial examples. *CoRR*, abs/1412.6572, 2014.
- [11] Divya Gopinath, Guy Katz, Corina S. Pasareanu, and Clark Barrett. Deepsafe: A data-driven approach for assessing robustness of neural networks. In Automated Technology for Verification and Analysis - 16th International Symposium, ATVA 2018, Los Angeles, CA, USA, October 7-10, 2018, Proceedings, pages 3–19, 2018.
- [12] Divya Gopinath, Kaiyuan Wang, Mengshi Zhang, Corina S. Pasareanu, and Sarfraz Khurshid. Symbolic execution for deep neural networks. *CoRR*, abs/1807.10439, 2018.
- [13] Jun Han and Claudio Moraga. The influence of the sigmoid function parameters on the speed of backpropagation learning. In From Natural to Artificial Neural Computation, International Workshop on Artificial Neural Networks, IWANN '95, Malaga-Torremolinos, Spain, June 7-9, 1995, Proceedings, pages 195–201, 1995.
- [14] Xiaowei Huang, Marta Kwiatkowska, Sen Wang, and Min Wu. Safety verification of deep neural networks. In *Computer Aided Verification* - 29th International Conference, CAV 2017, Heidelberg, Germany, July 24-28, 2017, Proceedings, Part I, pages 3–29, 2017.

- [15] Kyle D. Julian, Jessica Lopez, Jeffrey S. Brush, Michael P. Owen, and Mykel J. Kochenderfer. Policy compression for aircraft collision avoidance systems. In *Digital Avionics Systems Conference*, pages 1– 10, 2016.
- [16] Guy Katz, Clark Barrett, David L. Dill, Kyle Julian, and Mykel J. Kochenderfer. Towards proving the adversarial robustness of deep neural networks. In *Proceedings First Workshop on Formal Verification of Autonomous Vehicles, FVAV@iFM 2017, Turin, Italy, 19th September* 2017., pages 19–26, 2017.
- [17] Guy Katz, Clark W. Barrett, David L. Dill, Kyle Julian, and Mykel J. Kochenderfer. Reluplex: An efficient SMT solver for verifying deep neural networks. In *Computer Aided Verification - 29th International Conference, CAV 2017, Heidelberg, Germany, July 24-28, 2017, Proceedings, Part I*, pages 97–117, 2017.
- [18] Jiman Kim and Chanjong Park. End-to-end ego lane estimation based on sequential transfer learning for self-driving cars. In 2017 IEEE Conference on Computer Vision and Pattern Recognition Workshops, CVPR Workshops, Honolulu, HI, USA, July 21-26, 2017, pages 1194– 1202, 2017.
- [19] Krzysztof C. Kiwiel. Convergence and efficiency of subgradient methods for quasiconvex minimization. *Math. Program.*, 90(1):1–25, 2001.
- [20] Alex Krizhevsky, Ilya Sutskever, and Geoffrey E. Hinton. Imagenet classification with deep convolutional neural networks. In Advances in Neural Information Processing Systems 25: 26th Annual Conference on Neural Information Processing Systems 2012. Proceedings of a meeting held December 3-6, 2012, Lake Tahoe, Nevada, United States., pages 1106–1114, 2012.
- [21] Alexey Kurakin, Ian J. Goodfellow, and Samy Bengio. Adversarial examples in the physical world. *CoRR*, abs/1607.02533, 2016.
- [22] Lei Ma, Felix Juefei-Xu, Fuyuan Zhang, Jiyuan Sun, Minhui Xue, Bo Li, Chunyang Chen, Ting Su, Li Li, Yang Liu, Jianjun Zhao, and Yadong Wang. DeepGauge: multi-granularity testing criteria for deep learning systems. In Proceedings of the 33rd ACM/IEEE International Conference on Automated Software Engineering, ASE 2018, Montpellier, France, September 3-7, 2018, pages 120–131, 2018.
- [23] Lei Ma, Fuyuan Zhang, Jiyuan Sun, Minhui Xue, Bo Li, Felix Juefei-Xu, Chao Xie, Li Li, Yang Liu, Jianjun Zhao, and Yadong Wang. DeepMutation: Mutation testing of deep learning systems. *CoRR*, abs/1805.05206, 2018.
- [24] Tomas Mikolov, Anoop Deoras, Daniel Povey, Lukás Burget, and Jan Cernocký. Strategies for training large scale neural network language models. In 2011 IEEE Workshop on Automatic Speech Recognition & Understanding, ASRU 2011, Waikoloa, HI, USA, December 11-15, 2011, pages 196–201, 2011.
- [25] Seyed-Mohsen Moosavi-Dezfooli, Alhussein Fawzi, and Pascal Frossard. DeepFool: A simple and accurate method to fool deep neural networks. In 2016 IEEE Conference on Computer Vision and Pattern Recognition, CVPR 2016, Las Vegas, NV, USA, June 27-30, 2016, pages 2574–2582, 2016.
- [26] Vinod Nair and Geoffrey E. Hinton. Rectified linear units improve restricted boltzmann machines. In *Proceedings of the 27th International Conference on Machine Learning (ICML-10), June 21-24, 2010, Haifa, Israel*, pages 807–814, 2010.
- [27] Augustus Odena and Ian J. Goodfellow. Tensorfuzz: Debugging neural networks with coverage-guided fuzzing. CoRR, abs/1807.10875, 2018.
- [28] Nicolas Papernot, Patrick D. McDaniel, Somesh Jha, Matt Fredrikson, Z. Berkay Celik, and Ananthram Swami. The limitations of deep learning in adversarial settings. In *IEEE European Symposium on Security and Privacy, EuroS&P 2016, Saarbrücken, Germany, March* 21-24, 2016, pages 372–387, 2016.
- [29] Kexin Pei, Yinzhi Cao, Junfeng Yang, and Suman Jana. Deepxplore: Automated whitebox testing of deep learning systems. In *Proceedings of* the 26th Symposium on Operating Systems Principles, Shanghai, China, October 28-31, 2017, pages 1–18, 2017.
- [30] Jürgen Schmidhuber. Deep learning in neural networks: An overview. *Neural Networks*, 61:85–117, 2015.
- [31] Koushik Sen, Darko Marinov, and Gul Agha. CUTE: a concolic unit testing engine for C. In Proceedings of the 10th European Software Engineering Conference held jointly with 13th ACM SIGSOFT International Symposium on Foundations of Software Engineering, 2005, Lisbon, Portugal, September 5-9, 2005, pages 263–272, 2005.
- [32] Jiawei Su, Danilo Vasconcellos Vargas, and Kouichi Sakurai. One pixel attack for fooling deep neural networks. *CoRR*, abs/1710.08864, 2017.

- [33] Youcheng Sun, Xiaowei Huang, and Daniel Kroening. Testing deep neural networks. CoRR, abs/1803.04792, 2018.
- [34] Youcheng Sun, Min Wu, Wenjie Ruan, Xiaowei Huang, Marta Kwiatkowska, and Daniel Kroening. Concolic testing for deep neural networks. In Proceedings of the 33rd ACM/IEEE International Conference on Automated Software Engineering, ASE 2018, Montpellier, France, September 3-7, 2018, pages 109–119, 2018.
- [35] Christian Szegedy, Wojciech Zaremba, Ilya Sutskever, Joan Bruna, Dumitru Erhan, Ian J. Goodfellow, and Rob Fergus. Intriguing properties of neural networks. *CoRR*, abs/1312.6199, 2013.
- [36] tensorflow-adversarial. https://github.com/gongzhitaao/tensorflowadversarial.git.
- [37] tesla-accident 2016. Understanding the fatal Tesla accident on Autopilot and the NHTSA probe, 2016. https://electrek.co/2016/07/01/understanding-fatal-tesla-accidentautopilot-nhtsa-probe/.
- [38] The MNIST database of handwritten digits Home Page. http://yann.lecun.com/exdb/mnist/.
- [39] Yuchi Tian, Kexin Pei, Suman Jana, and Baishakhi Ray. Deeptest: automated testing of deep-neural-network-driven autonomous cars. In Proceedings of the 40th International Conference on Software Engineering, ICSE 2018, Gothenburg, Sweden, May 27 - June 03, 2018, pages 303–314, 2018.
- [40] Jingyi Wang, Jun Sun, Peixin Zhang, and Xinyu Wang. Detecting adversarial samples for deep neural networks through mutation testing. *CoRR*, abs/1805.05010, 2018.
- [41] Shiqi Wang, Kexin Pei, Justin Whitehouse, Junfeng Yang, and Suman Jana. Formal security analysis of neural networks using symbolic intervals. In 27th USENIX Security Symposium, USENIX Security 2018, Baltimore, MD, USA, August 15-17, 2018., pages 1599–1614, 2018.
- [42] Tao Xie, Kunal Taneja, Shreyas Kale, and Darko Marinov. Towards a framework for differential unit testing of object-oriented programs. In *Proceedings of the Second International Workshop on Automation of Software Test, AST 2007, Minneapolis, MN, USA, May 26-26, 2007.*, pages 17–23, 2007.
- [43] Weilin Xu, David Evans, and Yanjun Qi. Feature squeezing: Detecting adversarial examples in deep neural networks. In 25th Annual Network and Distributed System Security Symposium, NDSS 2018, San Diego, California, USA, February 18-21, 2018, 2018.