Computing the Expected Execution Time of Probabilistic Workflow Nets^{*}

Philipp J. Meyer, Javier Esparza, and Philip Offtermatt

Technical University of Munich, Munich, Germany {meyerphi,esparza,offtermp}@in.tum.de

Abstract. Free-Choice Workflow Petri nets, also known as Workflow Graphs, are a popular model in Business Process Modeling.

In this paper we introduce Timed Probabilistic Workflow Nets (TPWNs). and give them a Markov Decision Process (MDP) semantics. Since the time needed to execute two parallel tasks is the maximum of the times, and not their sum, the expected time cannot be directly computed using the theory of MDPs with rewards. In our first contribution, we overcome this obstacle with the help of "earliest-first" schedulers, and give a single exponential-time algorithm for computing the expected time. In our second contribution, we show that computing the expected time is #P-hard, and so polynomial algorithms are very unlikely to exist. Further, #P-hardness holds even for workflows with a very simple structure in which all transitions times are 1 or 0, and all probabilities are 1 or 0.5. Our third and final contribution is an experimental investigation of the runtime of our algorithm on a set of industrial benchmarks. Despite the negative theoretical results, the results are very encouraging. In particular, the expected time of every workflow in a popular benchmark suite with 642 workflow nets can be computed in milliseconds.

1 Introduction

Workflow Petri Nets are a popular model for the representation and analysis of business processes [1,3,7]. They are used as back-end for different notations like BPMN (Business Process Modeling Notation), EPC (Event-driven Process Chain), and UML Activity Diagrams.

There is recent interest in extending these notations with quantitative information, like probabilities, costs, and time. The final goal is the development of tool support for computing performance metrics, like the average cost or the average runtime of a business process.

In a former paper we introduced Probabilistic Workflow Nets (PWN), a foundation for the extension of Petri nets with probabilities and rewards [11].

^{*} The project has received funding from the European Research Council (ERC) under the European Unions Horizon 2020 research and innovation programme under grant agreement No 787367 (PaVeS). Further it is partially supported by the DFG Project No. 273811150 (Negotiations: A Model for Tractable Concurrency).



European Research Council Established by the European Commission

We presented a polynomial time algorithm for the computation of the expected cost of free-choice workflow nets, a subclass of PWN of particular interest for the workflow process community (see e.g. [1,13,14,10]). For example, 1386 of the 1958 nets in the most popular benchmark suite in the literature are free-choice Workflow Nets [12].

In this paper we introduce Timed PWNs (TPWNs), an extension of PWNs with time. Following [11], we define a semantics in terms of Markov Decision Processes (MDPs), where, loosely speaking, the nondeterminism of the MDP models absence of information about the order in which concurrent transitions are executed. For every scheduler, the semantics assigns to the TPWN an expected time to termination. Using results of [11], we prove that this expected time is actually independent of the scheduler, and so that the notion "expected time of a TPWN" is well defined.

We then proceed to study the problem of computing the expected time of a sound TPWN (loosely speaking, of a TPWN that terminates successfully with probability 1). The expected cost and the expected time have a different interplay with concurrency. The cost of executing two tasks in parallel is the sum of the costs (cost models e.g. salaries of power consumption), while the execution time of two parallel tasks is the maximum of their individual execution times. For this reason, standard reward-based algorithms for MDPs, which assume additivity of the reward along a path, cannot be applied.

Our solution to this problem uses the fact that the expected time of a TPWN is independent of the scheduler. We define an "earliest-first" scheduler which, loosely speaking, resolves the nondeterminism of the MDP by picking transitions with earliest possible firing time. Since at first sight the scheduler needs infinite memory, its corresponding Markov chain is infinite-state, and so of no help. However, we show how to construct another finite-state Markov chain with additive rewards, whose expected reward is equal to the expected time of the infinite-state chain. This finite-state Markov chain can be exponentially larger than the TPWN, and so our algorithm has exponential complexity. We prove that computing the expected time is #P-hard, even for free-choice TPWNs in which all transitions times are either 1 or 0, and all probabilities are 1 or 1/2. So, in particular, the existence of a polynomial algorithm implies P = NP.

In the rest of the paper we show that, despite these negative results, our algorithm behaves well in practice. For all 642 sound free-choice nets of the benchmark suite of [12], computing the expected time never takes longer than a few milliseconds. Looking for a more complicated set of examples, we study a TPWN computed from a set of logs by process mining. We observe that the computation of the expected time is sensitive to the distribution of the execution time of a task. Still, our experiments show that even for complicated distributions leading to TPWNs with hundreds of transitions and times spanning two orders of magnitude the expected time can be computed in minutes.

All missing proofs can be found in the Appendix.

2 Preliminaries

We introduce some preliminary definitions. The full version [20] gives more details. Workflow Nets. A workflow net is a tuple $\mathbf{N} = (P, T, F, i, o)$ where P and Tare disjoint finite sets of places and transitions; $F \subseteq (P \times T) \cup (T \times P)$ is a set of arcs; $i, o \in P$ are distinguished initial and final places such that i has no incoming arcs, o has no outgoing arcs, and the graph $(P \cup T, F \cup \{(o, i)\})$ is strongly connected. For $x \in P \cup T$, we write $\bullet x$ for the set $\{y \mid (y, x) \in F\}$ and x^{\bullet} for $\{y \mid (x, y) \in F\}$. We call $\bullet x$ (resp. x^{\bullet}) the preset (resp. postset) of x. We extend this notion to sets $X \subseteq P \cup T$ by $\bullet X \stackrel{\text{def}}{=} \cup_{x \in X} \bullet x$ resp. $X^{\bullet} \stackrel{\text{def}}{=} \cup_{x \in X} x^{\bullet}$. The notions of marking, enabled transitions, transition firing, firing sequence, and reachable marking are defined as usual. The initial marking (resp. final marking) of a workflow net, denoted by i (resp. o), has one token on place i (resp. o), and no tokens elsewhere. A firing sequence σ is a run if $i \stackrel{\sigma}{\to} o$, i.e. if it leads to the final marking. Run_N denotes the set of all runs of \mathbf{N} .

Soundness and 1-safeness. Well designed workflows should be free of deadlocks and livelocks. This idea is captured by the notion of soundness [1,2]: A workflow net is *sound* if the final marking is reachable from any reachable marking.¹ Further, in this paper we restrict ourselves to 1-safe workflows: A marking M of a workflow net \mathcal{W} is 1-safe if $M(p) \leq 1$ for every place p, and \mathcal{W} itself is 1-safe if every reachable marking is 1-safe. We identify 1-safe markings M with the set $\{p \in P \mid M(p) = 1\}$.

Independence, concurrency, conflict [24]. Two transitions t_1, t_2 of a workflow net are *independent* if ${}^{\bullet}t_1 \cap {}^{\bullet}t_2 = \emptyset$, and *dependent* otherwise. Given a 1-safe marking M, two transitions are *concurrent at* M if M enables both of them, and they are independent, and *in conflict at* M if M enables both of them, and they are dependent. Finally, we recall the definition of Mazurkiewicz equivalence. Let $\mathbf{N} = (P, T, F, i, o)$ be a 1-safe workflow net. The relation $\equiv_1 \subseteq T^* \times T^*$ is defined as follows: $\sigma \equiv_1 \tau$ if there are independent transitions t_1, t_2 and sequences $\sigma', \sigma'' \in T^*$ such that $\sigma = \sigma' t_1 t_2 \sigma''$ and $\tau = \sigma' t_2 t_1 \sigma''$. Two sequences $\sigma, \tau \in T^*$ are *Mazurkiewicz equivalent* if $\sigma \equiv \tau$, where \equiv is the reflexive and transitive closure of \equiv_1 . Observe that $\sigma \in T^*$ is a firing sequence iff every sequence $\tau \equiv \sigma$ is a firing sequence.

Confusion-freeness, free-choice workflows. Let t be a transition of a workflow net, and let M be a 1-safe marking that enables t. The conflict set of t at M, denoted C(t, M), is the set of transitions in conflict with t at M. A set U of transitions is a conflict set of M if there is a transition t such that U = C(t, M). The conflict sets of M are given by $C(M) \stackrel{\text{def}}{=} \bigcup_{t \in T} C(t, M)$. A 1-safe workflow net is confusion-free if for every reachable marking M and every transition t enabled at M, every transition u concurrent with t at M satisfies $C(u, M) = C(u, M \setminus {}^{\bullet}t) = C(u, (M \setminus {}^{\bullet}t) \cup t^{\bullet})$. The following result follows easily from the definitions (see also [11]):

 $^{^1}$ In [2], which examines many different notions of soundness, this is called *e*asy soundness.

Lemma 1. [11] Let **N** be a 1-safe workflow net. If **N** is confusion-free then for every reachable marking M the conflict sets C(M) are a partition of the set of transitions enabled at M.

A workflow net is *free-choice* if for every two places p_1, p_2 , if $p_1^{\bullet} \cap p_2^{\bullet} \neq \emptyset$, then $p_1^{\bullet} = p_2^{\bullet}$. Any free-choice net is confusion-free, and the conflict set of a transition t enabled at a marking M is given by $C(t, M) = ({}^{\bullet}t)^{\bullet}$ (see e.g. [11]).

3 Timed Probabilistic Workflow Nets

In [11] we introduced a probabilistic semantics for confusion-free workflow nets. Intuitively, at every reachable marking a choice between two concurrent transitions is resolved nondeterministically by a scheduler, while a choice between two transitions in conflict is resolved probabilistically; the probability of choosing each transition is proportional to its *weight*. For example, in the net in Fig. 1a, at the marking $\{p_1, p_3\}$, the scheduler can choose between the conflict sets $\{t_2, t_3\}$ and $\{t_4\}$, and if $\{t_2, t_3\}$ is chosen, then t_2 is chosen with probability ¹/₅ and t_3 with probability ⁴/₅. We extend Probabilistic Workflow Nets by assigning to each transition t a natural number $\tau(t)$ modeling the time it takes for the transition to fire, once it has been selected.²

Definition 1 (Timed Probabilistic Workflow Nets). A Timed Probabilistic Workflow Net (*TPWN*) is a tuple $\mathcal{W} = (\mathbf{N}, w, \tau)$ where $\mathbf{N} = (P, T, F, i, o)$ is a 1-safe confusion-free workflow net, $w: T \to \mathbb{Q}_{>0}$ is a weight function, and $\tau: T \to \mathbb{N}$ is a time function that assigns to every transition a duration.

Timed sequences. We assign to each transition sequence σ of \mathcal{W} and each place p a timestamp $\mu(\sigma)_p$ through a timestamp function $\mu: T^* \to \mathbb{N}_{\perp}^P$. The set \mathbb{N}_{\perp} is defined by $\mathbb{N}_{\perp} \stackrel{\text{def}}{=} \{\bot\} \cup \mathbb{N}$ with $\bot \leq x$ and $\bot + x = \bot$ for all $x \in \mathbb{N}_{\perp}$. Intuitively, if a place p is marked after σ , then $\mu(\sigma)_p$ records the "arrival time" of the token in p, and if p is unmarked, then $\mu(\sigma)_p = \bot$. When a transition occurs, it removes all tokens in its preset, and $\tau(t)$ time units later, puts tokens into its postset. Formally, we define $\mu(\epsilon)_i \stackrel{\text{def}}{=} 0$, $\mu(\epsilon)_p \stackrel{\text{def}}{=} \bot$ for $p \neq i$, and $\mu(\sigma t) \stackrel{\text{def}}{=} upd(\mu(\sigma), t)$, where the update function $upd: \mathbb{N}_{\perp}^P \times T \to \mathbb{N}_{\perp}^P$ is given by:

$$upd(\boldsymbol{x},t)_{p} \stackrel{\text{def}}{=} \begin{cases} \max_{q \in \bullet_{t}} \boldsymbol{x}_{q} + \tau(t) & \text{if } p \in t^{\bullet} \\ \bot & \text{if } p \in \bullet_{t} \setminus t^{\bullet} \\ \boldsymbol{x}_{p} & \text{if } p \notin \bullet_{t} \cup t^{\bullet} \end{cases}$$

We then define $tm(\sigma) \stackrel{\text{def}}{=} \max_{p \in P} \mu(\sigma)_p$ as the time needed to fire σ . Further $[\![\boldsymbol{x}]\!] \stackrel{\text{def}}{=} \{p \in P \mid \boldsymbol{x}_p \neq \bot\}$ is the marking represented by a timestamp $\boldsymbol{x} \in \mathbb{N}_{\perp}^P$.

 $^{^2}$ The semantics of the model can be defined in the same way for both discrete and continuous time, but, since our results only concern discrete time, we only consider this case.

Example 1. The net in Fig. 1a is a TPWN. Weights are shown in red next to transitions, and times are written in blue into the transitions. For the sequence $\sigma_1 = t_1 t_3 t_4 t_5$, we have $tm(\sigma_1) = 9$, and for $\sigma_2 = t_1 t_2 t_3 t_4 t_5$, we have $tm(\sigma_2) = 10$. Observe that the time taken by the sequences is *not* equal to the sum of the durations of the transitions.

Markov Decision Process semantics. A Markov Decision Process (MDP) is a tuple $\mathcal{M} = (Q, q_0, Steps)$ where Q is a finite set of states, $q_0 \in Q$ is the initial state, and $Steps: Q \to 2^{dist(Q)}$ is the probability transition function. Paths of an MDP, schedulers, and the probability measure of paths compatible with a scheduler are defined as usual (see Appendix A.2).

The semantics of a TPWN \mathcal{W} is a Markov Decision Process $MDP_{\mathcal{W}}$. The states of $MDP_{\mathcal{W}}$ are either markings M or pairs (M,t), where t is a transition enabled at M. The intended meanings of M and (M,t) are "the current marking is M", and "the current marking is M, and t has been selected to fire next." Intuitively, t is chosen in two steps: first, a conflict set enabled at M is chosen nondeterministically, and then a transition of this set is chosen at random, with probability proportional to its weight.

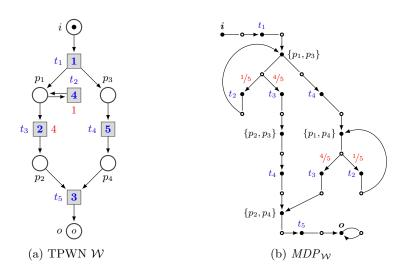


Fig. 1: A TPWN and its associated MDP.

Formally, let $\mathcal{W} = (\mathbf{N}, w, \tau)$ be a TPWN where $\mathbf{N} = (P, T, F, i, o)$, let Mbe a reachable marking of \mathcal{W} enabling at least one transition, and let C be a conflict set of M. Let w(C) be the sum of the weights of the transitions in C. The probability distribution $P_{M,C}$ over T is given by $P_{M,C}(t) = \frac{w(t)}{w(C)}$ if $t \in C$ and $P_{M,C}(t) = 0$ otherwise. Now, let \mathcal{M} be the set of 1-safe markings of \mathcal{W} , and let \mathcal{E} be the set of pairs (M, t) such that $M \in \mathcal{M}$ and M enables t. We define the Markov decision process $MDP_{\mathcal{W}} = (Q, q_0, Steps)$, where $Q = \mathcal{M} \cup \mathcal{E}, q_0 = \mathbf{i}$,

the initial marking of \mathcal{W} , and Steps(M) is defined for markings of \mathcal{M} and \mathcal{E} as follows. For every $M \in \mathcal{M}$,

- if M enables no transitions, then Steps(M) contains exactly one distribution, which assigns probability 1 to M, and 0 to all other states.
- if M enables at least one transition, then Steps(M) contains a distribution λ for each conflict set C of M. The distribution is defined by: $\lambda(M, t) = P_{M,C}(t)$ for every $t \in C$, and $\lambda(s) = 0$ for every other state s.

For every $(M,t) \in \mathcal{E}$, Steps(M,t) contains one single distribution that assigns probability 1 to the marking M' such that $M \xrightarrow{t} M'$, and probability 0 to every other state.

Example 2. Fig. 1b shows a graphical representation of the MDP of the TPWN in Fig. 1a. Black nodes represent states, white nodes probability distributions. A black node q has a white successor for each probability distribution in Steps(q). A white node λ has a black successor for each node q such that $\lambda(q) > 0$; the arrow leading to this black successor is labeled with $\lambda(q)$, unless $\lambda(q) = 1$, in which case there is no label. States (M, t) are abbreviated to t.

Schedulers. Given a TPWN \mathcal{W} , a scheduler of MDP_W is a function $\gamma: T^* \to 2^T$ assigning to each firing sequence $\mathbf{i} \xrightarrow{\sigma} M$ with $\mathcal{C}(M) \neq \emptyset$ a conflict set $\gamma(\sigma) \in \mathcal{C}(M)$. A firing sequence $\mathbf{i} \xrightarrow{\sigma} M$ is *compatible* with a scheduler γ if for all partitions $\sigma = \sigma_1 t \sigma_2$ for some transition t, we have $t \in \gamma(\sigma_1)$.

Example 3. In the TPWN of Fig. 1a, after firing t_1 two conflict sets become concurrently enabled: $\{t_2, t_3\}$ and $\{t_4\}$. A scheduler picks one of the two. If the scheduler picks $\{t_2, t_3\}$ then t_2 may occur, and in this case, since firing t_2 does not change the marking, the scheduler chooses again one of $\{t_2, t_3\}$ and $\{t_4\}$. So there are infinitely many possible schedulers, differing only in how many times they pick $\{t_2, t_3\}$ before picking t_4 .

Definition 2 ((Expected) Time until a state is reached). Let π be an infinite path of $MDP_{\mathcal{W}}$, and let M be a reachable marking of \mathcal{W} . Observe that M is a state of $MDP_{\mathcal{W}}$. The time needed to reach M along π , denoted $tm(M,\pi)$, is defined as follows: If π does not visit M, then $tm(M,\pi) \stackrel{\text{def}}{=} \infty$; otherwise, $tm(M,\pi) \stackrel{\text{def}}{=} tm(\Sigma(\pi'))$, where $\Sigma(\pi')$ is the transition sequence corresponding to the shortest prefix π' of π ending at M. Given a scheduler S, the expected time until reaching M is defined as

$$ET^{S}_{\mathcal{W}}(M) \stackrel{{}_{def}}{=} \sum_{\pi \in Paths^{S}} tm(M,\pi) \cdot Prob^{S}(\pi).$$

and the expected time $ET^S_{\mathcal{W}}$ is defined as $ET^S_{\mathcal{W}} \stackrel{\text{def}}{=} ET^S_{\mathcal{W}}(\boldsymbol{o})$, i.e. the expected time until reaching the final marking.

In [11] we proved a result for Probabilistic Workflow Nets (PWNs) with rewards, showing that the expected reward of a PWN is independent of the scheduler (intuitively, this is the case because in a confusion-free Petri net the scheduler only determines the logical order in which transitions occur, but not which transitions occur). Despite the fact that, contrary to rewards, the execution time of a firing sequence is not the sum of the execution times of its transitions, the proof carries over to the expected time with only minor modifications.

Theorem 1. Let \mathcal{W} be a TPWN.

- There exists a value ET_W such that for every scheduler S of W, the expected time ET^S_W of W under S is equal to ET_W.
- (2) $ET_{\mathcal{W}}$ is finite iff \mathcal{W} is sound.

By this theorem, the expected time $ET_{\mathcal{W}}$ can be computed by choosing a suitable scheduler S, and computing $ET_{\mathcal{W}}^S$.

4 Computation of the expected time

We show how to compute the expected time of a TPWN. We fix an appropriate scheduler, show that it induces a finite-state Markov chain, define an appropriate reward function for the chain, and prove that the expected time is equal to the expected reward.

4.1 Earliest-First Scheduler

Consider a firing sequence $i \xrightarrow{\sigma} M$. We define the *starting time* of a conflict set $C \in \mathcal{C}(M)$ as the earliest time at which the transitions of C become enabled. This occurs after all tokens of ${}^{\bullet}C$ arrive³, and so the starting time of C is the maximum of $\mu(\sigma)_p$ for $p \in {}^{\bullet}C$ (recall that $\mu(\sigma)_p$ is the latest time at which a token arrives at p while firing σ).

Intuitively, the "earliest-first" scheduler always chooses the conflict set with the earliest starting time (if there are multiple such conflict sets, the scheduler chooses any one of them). Formally, recall that a scheduler is a mapping $\gamma: T^* \to 2^T$ such that for every firing sequence $\mathbf{i} \xrightarrow{\sigma} M$, the set $\gamma(\sigma)$ is a conflict set of M. We define the *earliest-first scheduler* γ by:

$$\gamma(\sigma) \stackrel{\text{def}}{=} \underset{C \in \mathcal{C}(M)}{\arg \min} \max_{p \in {}^{\bullet}C} \mu(\sigma)_p \qquad \text{where } M \text{ is given by } i \xrightarrow{\sigma} M.$$

Example 4. Fig. 2a shows the Markov chain induced by the "earliest-first" scheduler defined above in the MDP of Fig. 1b. Initially we have a token at i with arrival time 0. After firing t_1 , which takes time 1, we obtain tokens in p_1 and p_3 with arrival time 1. In particular, the conflict sets $\{t_2, t_3\}$ and $\{t_4\}$ become enabled at time 1. The scheduler can choose any of them, because they have the same starting time. Assume it chooses $\{t_2, t_3\}$. The Markov chain now branches into two transitions, corresponding to firing t_2 and t_3 with probabilities $\frac{1}{5}$ and

 $^{^3}$ This is proved in Lemma 7 in the Appendix.

4/5, respectively. Consider the branch in which t_2 fires. Since t_2 starts at time 1 and takes 4 time units, it removes the token from p_1 at time 1, and adds a new token to p_1 with arrival time 5; the token at p_3 is not affected, and it keeps its arrival time of 1. So we have $\mu(t_1t_2) = {p_1, p_3 \atop 5, 1}$ (meaning $\mu(t_1t_2)_{p_1} = 5$, $\mu(t_1t_2)_{p_3} = 1$, and $\mu(t_1t_2)_p = \bot$ otherwise). Now the conflict sets $\{t_2, t_3\}$ and $\{t_4\}$ are enabled again, but with a difference: while $\{t_4\}$ has been enabled since time 1, the set $\{t_2, t_3\}$ is now enabled since time $\mu(t_1t_2)_{p_1} = 5$. The scheduler must now choose $\{t_4\}$, leading to the marking that puts tokens on p_1 and p_4 with arrival times $\mu(t_1t_2t_4)_{p_1} = 5$ and $\mu(t_1t_2t_4)_{p_4} = 6$. In the next steps the scheduler always chooses $\{t_2, t_3\}$ until t_5 becomes enabled. The final marking \boldsymbol{o} can be reached after time 9, through $t_1t_3t_4t_5$ with probability 4/5, or with times 10 + 4k for $k \in \mathbb{N}$, through $t_1t_2t_4t_2^kt_3t_5$ with probability $(1/5)^{k+1} \cdot 4/5$ (the times at which the final marking can be reached are written in blue inside the final states).

Theorem 2 below shows that the earliest-first scheduler only needs finite memory, which is not clear from the definition. The construction is similar to those of [16,15,6]. However, our proof crucially depends on TPWNs being confusion-free.

Theorem 2. Let $H \stackrel{\text{def}}{=} \max_{t \in T} \tau(t)$ be the maximum duration of the transitions of T, and let $[H]_{\perp} \stackrel{\text{def}}{=} \{\perp, 0, 1, \dots, H\} \subseteq \mathbb{N}_{\perp}$. There are functions $\nu \colon T^* \to [H]_{\perp}^P$ (compare with $\mu \colon T^* \to \mathbb{N}_{\perp}^P$), $f \colon [H]_{\perp}^P \times T \to [H]_{\perp}^P$ and $r \colon [H]_{\perp}^P \to \mathbb{N}$ such that for every $\sigma = t_1 \dots t_n \in T^*$ compatible with γ and for every $t \in T$ enabled by σ :

$$\gamma(\sigma) = \operatorname*{arg\,min}_{C \in \mathcal{C}(\llbracket \nu(\sigma) \rrbracket)} \max_{p \in {}^{\bullet}C} \nu(\sigma)_p \tag{1}$$

$$\nu(\sigma t) = f(\nu(\sigma), t) \tag{2}$$

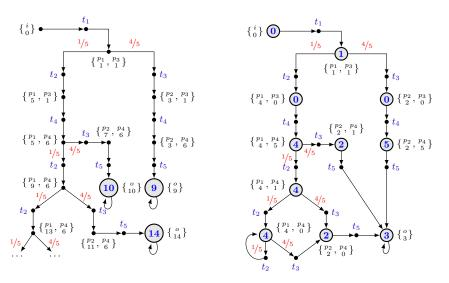
$$tm(\sigma) = \max_{p \in P} \nu(\sigma)_p + \sum_{k=0}^{n-1} r(\nu(t_1 \dots t_k))$$
(3)

Observe that, unlike μ , the range of ν is finite. We call it the *finite abstraction* of μ . Equation 1 states that γ can be computed directly from the finite abstraction ν . Equation 2 shows that $\nu(\sigma t)$ can be computed from $\nu(\sigma)$ and t. So γ only needs to remember an element of $[H]_{\perp}^{P}$, which implies that it only requires finite memory. Finally, observe that the function r of Equation 3 has a finite domain, and so it allows us to use ν to compute the time needed by σ .

The formal definition of the functions ν , f, and r is given below, together with the definition of the auxiliary operator $\ominus: \mathbb{N}_{\perp}^{P} \times \mathbb{N} \to \mathbb{N}_{\perp}^{P}$:

$$\begin{aligned} (\boldsymbol{x} \ominus n)_p \stackrel{\text{def}}{=} \begin{cases} \max(\boldsymbol{x}_p - n, 0) & \text{if } \boldsymbol{x}_p \neq \bot \\ \bot & \text{if } \boldsymbol{x}_p = \bot \end{cases} & f(\boldsymbol{x}, t) \stackrel{\text{def}}{=} upd(\boldsymbol{x}, t) \ominus \max_{p \in \bullet t} \boldsymbol{x}_p \\ \nu(\epsilon) \stackrel{\text{def}}{=} \mu(\epsilon) \text{ and } \nu(\sigma t) \stackrel{\text{def}}{=} \mu(\sigma t) \ominus \max_{p \in \bullet t} \mu(\sigma)_p & r(\boldsymbol{x}) \stackrel{\text{def}}{=} \min_{C \in \mathcal{C}(\llbracket \boldsymbol{x}_{} \rrbracket)} \max_{p \in \bullet C} \boldsymbol{x}_p \end{aligned}$$

Example 5. Fig. 2b shows the finite-state Markov chain induced by the "earliest-first" scheduler computed using the abstraction ν . Consider the firing sequence



(a) Infinite MC for scheduler using $\mu(\sigma)$, (b) Finite MC for scheduler using $\nu(\sigma)$, with with final states labeled by $tm(\sigma)$. states labeled by rewards $r(\nu(\sigma))$.

Fig. 2: Two Markov chains for the "earliest-first" scheduler.

 t_1t_3 . We have $\mu(t_1t_3) = \left\{ \begin{array}{c} p_2 \\ 3 \end{array}, \begin{array}{c} p_3 \\ 1 \end{array} \right\}$, i.e. the tokens in p_2 and p_3 arrive at times 3 and 1, respectively. Now we compute $\nu(t_1t_3)$, which corresponds to the local arrival times of the tokens, i.e. the time elapsed since the last transition starts to fire until the token arrives. Transition t_3 starts to fire at time 1, and so the local arrival times of the tokens in p_2 and p_3 are 2 and 0, respectively, i.e. we have $\nu(t_1t_3) = \left\{ \begin{array}{c} p_2 \\ 2 \end{array}, \begin{array}{c} p_3 \\ 0 \end{array} \right\}$. Using these local times we compute the local starting time of the conflict sets enabled at $\{p_2, p_3\}$. The scheduler always chooses the conflict set with earliest local starting time. In Fig. 2b the earliest local starting time of the state reached by firing σ , which is denoted $r(\nu(\sigma))$, is written in blue inside the state. The theorem above shows that this scheduler always chooses the same conflict sets as the one which uses the function μ , and that the time of a sequence can be obtained by adding the local starting times. This allows us to consider the earliest local starting time of a state as a reward associated to the state; then, the time taken by a sequence is equal to the sum of the rewards along the corresponding path of the chain. For example, we have $tm(t_1t_2t_4t_3t_5) = 0 + 1 + 0 + 4 + 2 + 3 = 10.$

Finally, let us see how $\nu(\sigma t)$ is computed from $\nu(\sigma)$ for $\sigma = t_1 t_2 t_4$ and $t = t_2$. We have $\nu(\sigma) = \left\{ \frac{p_1}{4}, \frac{p_4}{5} \right\}$, i.e. the local arrival times for the tokens in p_1 and p_4 are 4 and 5, respectively. Now $\{t_2, t_3\}$ is scheduled next, with local starting time $r(\nu(\sigma)) = \nu(\sigma)_{p_1} = 4$. If t_2 fires, then, since $\tau(t_2) = 4$, we first add 4 to the time of p_1 , obtaining $\left\{ \frac{p_1}{8}, \frac{p_4}{5} \right\}$. Second, we subtract 4 from *all* times, to obtain the time elapsed since t_2 started to fire (for local times the origin of time changes every time a transition fires), yielding the final result $\nu(\sigma t_2) = \left\{ \frac{p_1}{4}, \frac{p_4}{1} \right\}$.

4.2 Computation in the probabilistic case

Given a TPWN and its corresponding MDP, in the previous section we have defined a finite-state earliest-first scheduler and a reward function of its induced Markov chain. The reward function has the following property: the execution time of a firing sequence compatible with the scheduler is equal to the sum of the rewards of the states visited along it. From the theory of Markov chains with rewards, it follows that the expected accumulated reward until reaching a certain state, provided that this state is reached with probability 1, can be computed by solving a linear equation system. We use this result to compute the expected time ET_W .

Let \mathcal{W} be a sound TPWN. For every firing sequence σ compatible with the earliest-first scheduler γ , the finite-state Markov chain induced by γ contains a state $\boldsymbol{x} = \nu(\sigma) \in [H]_{\perp}^{P}$. Let $C_{\boldsymbol{x}}$ be the conflict set scheduled by γ at \boldsymbol{x} . We define a system of linear equations with variables $X_{\boldsymbol{x}}$, one for each state \boldsymbol{x} :

$$X_{\boldsymbol{x}} = r(\boldsymbol{x}) + \sum_{t \in C_{\boldsymbol{x}}} \frac{w(t)}{w(C_{\boldsymbol{x}})} \cdot X_{f(\boldsymbol{x},t)} \quad \text{if } [\![\boldsymbol{x}]\!] \neq \boldsymbol{o}$$

$$X_{\boldsymbol{x}} = \max_{p \in P} \boldsymbol{x}_{p} \qquad \text{if } [\![\boldsymbol{x}]\!] = \boldsymbol{o}$$
(4)

The solution of the system is the expected reward of a path leading from i to o. By the theory of Markov chains with rewards/costs ([4], Chapter 10.5), we have:

Lemma 2. Let \mathcal{W} be a sound TPWN. Then the system of linear equations (4) has a unique solution \mathbf{X} , and $ET_{\mathcal{W}} = \mathbf{X}_{\nu(\epsilon)}$.

Theorem 3. Let \mathcal{W} be a TPWN. Then $ET_{\mathcal{W}}$ is either ∞ or a rational number and can be computed in single exponential time.

Proof. We assume that the input has size n and all times and weights are given in binary notation. Testing whether \mathcal{W} is sound can be done by exploration of the state space of reachable markings in time $\mathcal{O}(2^n)$. If \mathcal{W} is unsound, we have $ET_{\mathcal{W}} = \infty$.

Now assume that \mathcal{W} is sound. By Lemma 2, $ET_{\mathcal{W}}$ is the solution to the linear equation system (4), which is finite and has rational coefficients, so it is a rational number. The number of variables $|\mathbf{X}|$ of (4) is bounded by the size of $[H]_{\perp}^{P}$, and as $H = \max_{t \in T} \tau(t)$ we have $|\mathbf{X}| \leq (1 + H)^{|P|} \leq (1 + 2^{n})^{n} \leq 2^{n^{2}+n}$. The linear equation system can be solved in time $\mathcal{O}\left(n^{2} \cdot |\mathbf{X}|^{3}\right)$ and therefore in time $\mathcal{O}(2^{p(n)})$ for some polynomial p.

5 Lower bounds for the expected time

We analyze the complexity of computing the expected time of a TPWN. Botezano *et al.* show in [5] that deciding if the expected time exceeds a given bound is NP-hard. However, their reduction produces TPWNs with weights and times

of arbitrary size. An open question is if the expected time can be computed in polynomial time when the times (and weights) must be taken from a finite set. We prove that this is not the case unless P = NP, even if all times are 0 or 1, all weights are 1, the workflow net is sound, acyclic and free-choice, and the size of each conflict set is at most 2 (resulting only in probabilities 1 or 1/2). Further, we show that even computing an ϵ -approximation is equally hard. These two results above are a consequence of the main theorem of this section: computing the expected time is #P-hard [25]. For example, counting the number of satisfying assignments for a boolean formula (#SAT) is a #P-complete problem. Therefore a polynomial-time algorithm for a #P-hard problem would imply P = NP.

The problem used for the reduction is defined on PERT networks [9], in the specialized form of *two-state stochastic PERT networks* [17], described below.

Definition 3. A two-state stochastic PERT network is a tuple $\mathbf{PN} = (G, s, t, p)$, where G = (V, E) is a directed acyclic graph with vertices V, representing events, and edges E, representing tasks, with a single source vertex s and sink vertex t, and where the vector $\mathbf{p} \in \mathbb{Q}^E$ assigns to each edge $e \in E$ a rational probability $p_e \in [0, 1]$. We assume that all p_e are written in binary.

Each edge $e \in E$ of **PN** defines a random variable X_e with distribution $\Pr(X_e = 1) = p_e$ and $\Pr(X_e = 0) = 1 - p_e$. All X_e are assumed to be independent. The project duration PD of **PN** is the length of the longest path in the network

$$PD(\mathbf{PN}) \stackrel{\text{\tiny def}}{=} \max_{\pi \in \Pi} \sum_{e \in \pi} X_e$$

where Π is the set of paths from vertex s to vertex t. As this defines a random variable, the expected project duration of **PN** is then given by $\mathbb{E}(PD(\mathbf{PN}))$.

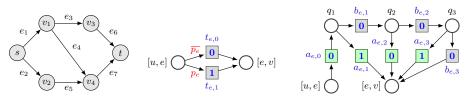
Example 6. Figure 3a shows a small PERT network (without p), where the project duration depends on the paths $\Pi = \{e_1e_3e_6, e_1e_4e_7, e_2e_5e_7\}$.

The following problem is #P-hard (from [17], using the results from [22]):

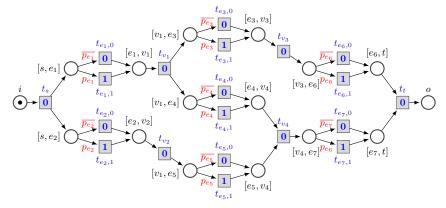
Given: A two-state stochastic PERT network **PN**. Compute: The expected project duration $\mathbb{E}(PD(\mathbf{PN}))$.

First reduction: 0/1 times, arbitrary weights. We reduce the problem above to computing the expected time of an acyclic TPWN with 0/1 times but arbitrary weights. Given a two-state stochastic PERT network **PN**, we construct a timed probabilistic workflow net W_{PN} as follows:

- For each edge $e = (u, v) \in E$, add the "gadget net" shown in Figure 3b. Assign $w(t_{e,0}) = 1 - p_e$, $w(t_{e,1}) = p_e$, $\tau(t_{e,0}) = 0$, and $\tau(t_{e,1}) = 1$.
- For each vertex $v \in V$, add a transition t_v with arcs from each [e, v] such that $e = (u, v) \in E$ for some u and arcs to each [v, e] such that $e = (v, w) \in E$ for some w. Assign $w(t_v) = 1$ and $\tau(t_v) = 0$.
- Add the place i with an arc to t_s and the place o with an arc from t_t .



(a) PERT network **PN**. (b) Gadget for e = (u, v) (c) Equivalent gadget for e with with rational weights $p_e, \overline{p_e}$. weights 1 for $p_e = \frac{5}{8} = (0.101)_2$.



(d) Timed probabilistic workflow net $\mathcal{W}_{\mathbf{PN}}$.

Fig. 3: A PERT network and its corresponding timed probabilistic workflow net. The weight \bar{p} is short for 1 - p. Transitions without annotations have weight 1.

The result of applying this construction to the PERT network from Figure 3a is shown in Figure 3d. It is easy to see that this workflow net is sound, as from any reachable marking, we can fire enabled transitions corresponding to the edges and vertices of the PERT network in the topological order of the graph, eventually firing t_t and reaching o. The net is also acyclic and free-choice.

Lemma 3. Let **PN** be a two-state stochastic PERT network and let $\mathcal{W}_{\mathbf{PN}}$ be its corresponding TPWN by the construction above. Then $ET_{\mathcal{W}_{\mathbf{PN}}} = \mathbb{E}(PD(\mathbf{PN}))$.

Second reduction: 0/1 times, 0/1 weights. The network constructed this way already uses times 0 and 1, however the weights still use arbitrary rational numbers. We now replace the gadget nets from Figure 3b by equivalent nets where all transitions have weight 1. The idea is to use the binary encoding of the probabilities p_e , deciding if the time is 0 or 1 by a sequence of coin flips. We assume that $p_e = \sum_{i=0}^{k} 2^{-i}p_i$ for some $k \in \mathbb{N}$ and $p_i \in \{0,1\}$ for $0 \le i \le k$. The replacement is shown in Figure 3c for $p_e = \frac{5}{8} = (0.101)_2$.

Approximating the expected time is #P-hard. We show that computing an ϵ -approximation for ET_W is #P-hard [17,22]. Computing the Expected Execution Time of Probabilistic Workflow Nets

13

Theorem 4. The following problem is #P-hard:

Given: A sound, acyclic and free-choice TPWN W where all transitions t satisfy w(t) = 1, $\tau(t) \in \{0, 1\}$ and $|(\bullet t)\bullet| \leq 2$, and an $\epsilon > 0$. **Compute**: A rational r such that $r - \epsilon < ET_W < r + \epsilon$.

6 Experimental evaluation

We have implemented our algorithm to compute the expected time of a TPWN as a package of the tool ProM⁴. It is available via the package manager of the latest nightly build under the package name WorkflowNetAnalyzer.

We evaluated the algorithm on two different benchmarks. All experiments in this section were run on the same machine equipped with an Intel Core i7-6700K CPU and 32 GB of RAM. We measure the actual runtime of the algorithm, split into construction of the Markov chain and solving the linear equation system, and exclude the time overhead due to starting **ProM** and loading the plugin.

6.1 IBM benchmark

We evaluated the tool on a set of 1386 workflow nets extracted from a collection of five libraries of industrial business processes modeled in the IBM WebSphere Business Modeler [12]. All of the 1386 nets in the benchmark libraries are freechoice and therefore confusion-free. We selected the sound and 1-safe nets among them, which are 642 nets. Out of these, 409 are marked graphs, i.e. the size of any conflict set is 1. Out of the remaining 233 nets, 193 are acyclic and 40 cyclic.

As these nets do not come with probabilistic or time information, we annotated transitions with integer weights and times chosen uniformely from different intervals: (1) $w(t) = \tau(t) = 1$, (2) $w(t), \tau(t) \in [1, 10^3]$ and (3) $w(t), \tau(t) \in [1, 10^6]$. For each interval, we annotated the transitions of each net with random weights and times, and computed the expected time of all 642 nets.

For all intervals, we computed the expected time for any net in less than 50 ms. The analysis time did not differ much for different intervals. The solving time for the linear equation system is on average 5% of the total analysis time, and at most 68%. The results for the nets with the longest analysis times are given in Table 1. They show that even for nets with a huge state space, thanks to the earliest-first scheduler, only a small number of reachable markings is explored.

6.2 Process Mining Case Study

As a second benchmark, we evaluated the algorithm on a model of a loan application process. We used the data from the BPI Challenge 2017 [8], an event log containing 31509 cases provided by a financial institute, and took as a model of the process the final net from the report of the winner of the academic category [23], a simple model with high fitness and precision w.r.t. the event log.

⁴ http://www.promtools.org/

	Net info & size				Analysis time (ms)			X		
Net	cyclic	P	T	$\left \mathcal{R}^{N}\right $	[1]	$[10^{3}]$	$[10^{6}]$	[1]	$[10^{3}]$	$[10^{6}]$
m1.s30_s703	no	264	286	6117	40.3	44.6	43.8	304	347	347
$m1.s30_s596$				623			23.6	208	232	234
$b3.s371_s1986$	no	235	101	$2 \cdot 10^{17}$	16.8	16.4	16.5	101	102	102
$b2.s275_s2417$	no	103	68	237626	14.2	17.8	15.9	355	460	431

Table 1: Analysis times and size of the state space $|\mathbf{X}|$ for the 4 nets with the highest analysis times, given for each of the three intervals [1], [10³], [10⁶] of possible times. Here, $|\mathcal{R}^N|$ denotes the number of reachable markings of the net.

Using the ProM plugin "Multi-perspective Process Explorer" [19] we annotated each transition with waiting times and each transition in a conflict set with a local percentage of traces choosing this transition when this conflict set is enabled. The net with mean times and weights as percentages is displayed in Fig. 4.

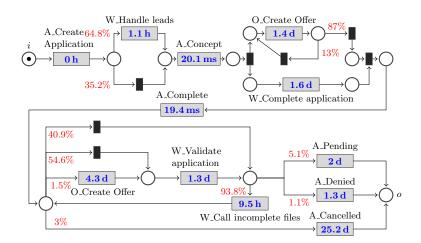


Fig. 4: Net from [23] of process for personal loan applications in a financial institute, annotated with mean waiting times and local trace weights. Black transitions are invisible transitions not appearing in the event log with time 0.

For a first analysis, we simply set the execution time of each transition deterministically to its mean waiting time. However, note that the two transitions "O₋Create Offer" and "W₋Complete application" are executed in parallel, and therefore the distribution of their execution times influences the total expected time. Therefore we also annotated these two transitions with a histogram of possible execution times from each case. Then we split them up into multiple transitions by grouping the times into buckets of a given interval size, where each

				Analysis time				
Distribution	T	ET_W	X	Total	Construction	Solving		
Deterministic	19	$24\mathrm{d}$ 1 h	33	$40\mathrm{ms}$	$18\mathrm{ms}$	$22\mathrm{ms}$		
Histogram/12h	141	24d18h	4054	$244\mathrm{ms}$	$232\mathrm{ms}$	$12\mathrm{ms}$		
m Histogram/6h	261	$24\mathrm{d}~21\mathrm{h}$	15522	$2.1\mathrm{s}$	$1.8\mathrm{s}$	$0.3\mathrm{s}$		
m Histogram/4h	375	$24\mathrm{d}~22\mathrm{h}$	34063	$10\mathrm{s}$	$6 \mathrm{s}$	$4\mathrm{s}$		
Histogram/2h	666	$24\mathrm{d}\;23\mathrm{h}$	122785	$346\mathrm{s}$	$52\mathrm{s}$	$294\mathrm{s}$		
$\rm Histogram/1h$	1117	—	422614		$12.7\mathrm{min}$	memout		

Table 2: Expected time, analysis time and state space size for the net in Fig. 4 for various distributions, where **memout** denotes reaching the memory limit.

bucket creates a transition with an execution time equal to the beginning of the interval, and a weight equal to the number of cases with a waiting time contained in the interval. The times for these transitions range from 6 milliseconds to 31 days. As bucket sizes we chose 12, 6, 4, 2 and 1 hour(s). The net always has 14 places and 15 reachable markings, but a varying number of transitions depending on the chosen bucket size. For the net with the mean as the deterministic time and for the nets with histograms for each bucket size, we then analyzed the expected execution time using our algorithm.

The results are given in Table 2. They show that using the complete distribution of times instead of only the mean can lead to much more precise results. When the linear equation system becomes very large, the solver time dominates the construction time of the system. This may be because we chose to use an exact solver for sparse linear equation systems. In the future, this could possibly be improved by using an approximative iterative solver.

7 Conclusion

We have shown that computing the expected time to termination of a probabilistic workflow net in which transition firings have deterministic durations is #P-hard. This is the case even if the net is free-choice, and both probabilities and times can be written down with a constant number of bits. So, surprisingly, computing the expected time is much harder than computing the expected cost, for which there is a polynomial algorithm [11].

We have also presented an exponential algorithm for computing the expected time based on earliest-first schedulers. Its performance depends crucially on the maximal size of conflict sets that can be concurrently enabled. In the most popular suite of industrial benchmarks this number turns out to be small. So, very satisfactorily, the expected time of any of these benchmarks, some of which have hundreds of transitions, can still be computed in milliseconds.

Acknowledgements. We thank Hagen Völzer for input on the implementation and choice of benchmarks.

References

- 1. van der Aalst, W.M.P.: The application of petri nets to workflow management. Journal of Circuits, Systems, and Computers 8(1), 21–66 (1998). https://doi.org/10.1142/S0218126698000043
- van der Aalst, W.M.P., van Hee, K.M., ter Hofstede, A.H.M., Sidorova, N., Verbeek, H.M.W., Voorhoeve, M., Wynn, M.T.: Soundness of workflow nets: classification, decidability, and analysis. Formal Asp. Comput. 23(3), 333–363 (2011). https://doi.org/10.1007/s00165-010-0161-4
- Aalst, W.v.d., Hee, K.M.v.: Workflow management: models, methods, and systems. MIT press (2004)
- 4. Baier, C., Katoen, J.P.: Principles of Model Checking. The MIT Press (2008)
- Botezatu, M., Völzer, H., Thiele, L.: The complexity of deadline analysis for workflow graphs with multiple resources. In: Business Process Management - 14th International Conference, BPM 2016, Rio de Janeiro, Brazil, September 18-22, 2016. Proceedings. pp. 252–268 (2016). https://doi.org/10.1007/978-3-319-45348-4_15
- Carlier, J., Chrétienne, P.: Timed petri net schedules. In: Advances in Petri Nets 1988, covers the 8th European Workshop on Applications and Theory of Petri Nets, held in Zaragoza, Spain in June 1987, selected papers. pp. 62–84 (1987). https://doi.org/10.1007/3-540-50580-6_24
- Desel, J., Erwin, T.: Modeling, simulation and analysis of business processes. In: Business Process Management. LNCS, vol. 1806, pp. 129–141. Springer (2000)
- 8. van Dongen, B.F.: BPI Challenge 2017 (2017). https://doi.org/10.4121/uuid:5f3067df-f10b-45da-b98b-86ae4c7a310b
- 9. Elmaghraby, S.E.: Activity Networks: Project Planning and Control by Network Models. Wiley (1977)
- Esparza, J., Hoffmann, P.: Reduction rules for colored workflow nets. In: Proceedings of FASE 2016. pp. 342–358. LNCS, vol. 9633 (2016). https://doi.org/10.1007/978-3-662-49665-7_20
- Esparza, J., Hoffmann, P., Saha, R.: Polynomial analysis algorithms for free choice probabilistic workflow nets. Perform. Eval. 117, 104–129 (2017). https://doi.org/10.1016/j.peva.2017.09.006
- Fahland, D., Favre, C., Jobstmann, B., Koehler, J., Lohmann, N., Völzer, H., Wolf, K.: Instantaneous soundness checking of industrial business process models. In: Business Process Management, 7th International Conference, BPM 2009, Ulm, Germany, September 8-10, 2009. Proceedings. pp. 278–293 (2009)
- Favre, C., Fahland, D., Völzer, H.: The relationship between workflow graphs and free-choice workflow nets. Inf. Syst. 47, 197–219 (2015). https://doi.org/10.1016/j.is.2013.12.004
- Favre, C., Völzer, H., Müller, P.: Diagnostic information for control-flow analysis of Workflow Graphs (a.k.a. Free-Choice Workflow nets). In: Proceedings of TACAS 2016. pp. 463–479. LNCS, vol. 9636 (2016). https://doi.org/10.3929/ethza-010589093
- Gaubert, S., Mairesse, J.: Asymptotic analysis of heaps of pieces and application to timed petri nets. In: Proceedings of the 8th International Workshop on Petri Nets and Performance Models, PNPM 1999, Zaragoza, Spain, September 8-10, 1999. pp. 158–169 (1999). https://doi.org/10.1109/PNPM.1999.796562
- Gaubert, S., Mairesse, J.: Modeling and analysis of timed petri nets using heaps of pieces. IEEE Trans. Automat. Contr. 44(4), 683–697 (1999). https://doi.org/10.1109/9.754807

Computing the Expected Execution Time of Probabilistic Workflow Nets 17

- Hagstrom, J.N.: Computational complexity of PERT problems. Networks 18(2), 139–147 (1988). https://doi.org/10.1002/net.3230180206
- Kemeny, J.G., Snell, J.L., Knapp, A.W.: Denumerable Markov Chains, Graduate Texts in Mathematics, vol. 40. Springer (1976). https://doi.org/10.1007/978-1-4684-9455-6
- Mannhardt, F., de Leoni, M., Reijers, H.A.: The multi-perspective process explorer. In: Proceedings of the BPM Demo Session 2015 Co-located with the 13th International Conference on Business Process Management (BPM 2015), Innsbruck, Austria, September 2, 2015. pp. 130–134 (2015)
- Meyer, P.J., Esparza, J., Offtermatt, P.: Computing the expected execution time of probabilistic workflow nets. arXiv:1811.06961 [cs.LO] (2018), http://arxiv.org/ abs/1811.06961
- 21. Norris, J.R.: Markov chains. Cambridge Series in Statistical and Probabilistic Mathematics, Cambridge University Press (1998)
- Provan, J.S., Ball, M.O.: The complexity of counting cuts and of computing the probability that a graph is connected. SIAM J. Comput. 12(4), 777–788 (1983). https://doi.org/10.1137/0212053
- 23. Rodrigues, A., Almeida, C., Saraiva, D., Moreira, F., Spyrides, G., Varela, G., Krieger, G., Peres, I., Dantas, L., Lana, M., Alves, O., Frana, R., Neira, R., Gonzalez, S., Fernandes, W., Barbosa, S., Poggi, M., Lopes, H.: Stairway to value: mining a loan application process (2017), https://www.win.tue.nl/bpi/lib/exe/fetch.php?media=2017:bpi2017_winner_academic.pdf
- Rozenberg, G., Thiagarajan, P.S.: Petri nets: Basic notions, structure, behaviour. In: Current Trends in Concurrency, Overviews and Tutorials, pp. 585–668. Springer (1986). https://doi.org/10.1007/BFb0027048
- Valiant, L.G.: The complexity of computing the permanent. Theor. Comput. Sci. 8, 189–201 (1979). https://doi.org/10.1016/0304-3975(79)90044-6

A Appendix

A.1 Additional preliminaries

Workflow Nets. A marking of a workflow net is a function $M: P \to \mathbb{N}$, representing the number of tokens in each place. A transition t is enabled at a marking M if for all $p \in {}^{\bullet}t$, we have $M(p) \ge 1$. If t is enabled at M, it may occur, leading to a marking M' obtained by removing one token from each place of ${}^{\bullet}t$ and then adding one token to each place of t^{\bullet} . We denote this by $M \xrightarrow{t} M'$. Formally, M' is defined by M'(p) = M(p) - 1 if $p \in {}^{\bullet}t \setminus t^{\bullet}$, M'(p) = M(p) + 1 if $p \in t^{\bullet} \setminus {}^{\bullet}t$, and M'(p) = M(p) otherwise. Let $\sigma = t_1t_2 \dots t_n$ be a sequence of transitions. For a marking M_0, σ is a firing or occurrence sequence if $M_0 \xrightarrow{t_1} M_1 \xrightarrow{t_2} \dots \xrightarrow{t_n} M_n$ for some markings M_1, \dots, M_n . We say that M_n is reachable from M_0 by σ and denote this by $M_0 \xrightarrow{\sigma} M_n$.

Fig. 5 shows four workflow nets. We use them to illustrate the definitions of Section 2.

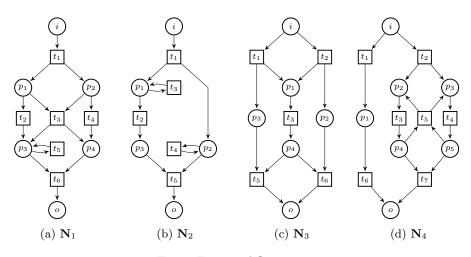


Fig. 5: Four workflow nets.

Soundness and 1-safeness. All workflow nets of Fig. 5 are sound and 1-safe. Adding an arc to N_4 from p_4 to t_6 makes it unsound, because after firing t_1 the final marking cannot be reached. Adding an arc from t_7 to p_1 preserves soundness but makes the workflow not 1-safe.

Independence, concurrency, conflict. The marking $M = \{p_1, p_2\}$ of the workflow \mathbf{N}_1 of Fig. 5a enables t_2, t_3, t_4 . At this marking, t_2 and t_4 are concurrent, t_2 and t_3 are in conflict, and t_3 and t_4 are in conflict.

The runs $t_1 t_2 t_4 t_6$ and $t_1 t_4 t_2 t_6$ of \mathbf{N}_1 are Mazurkiewicz equivalent, but they are not Mazurkiewicz equivalent to $t_1 t_3 t_6$. Transitions t_3 and t_4 of the workflow

Computing the Expected Execution Time of Probabilistic Workflow Nets

 N_2 are independent, and so all runs of $t_1(t_3+t_4)^*t_2t_5$ containing the same number of occurrences of t_3 and t_4 are Mazurkiewicz equivalent.

Confusion-freeness, free-choice workflows. The conflict sets at the marking $M = \{p_1, p_2\}$ of the workflow \mathbf{N}_1 of Fig. 5a are $C(t_2, M) = \{t_2, t_3\}$, $C(t_4, M) = \{t_3, t_4\}$, and $C(t_3, M) = \{t_2, t_3, t_4\}$. The workflow nets \mathbf{N}_1 and \mathbf{N}_2 of Figure 5 are not confusion-free. For example, in \mathbf{N}_1 , transitions t_2 and t_4 are concurrent at $M = \{p_1, p_2\}$. We have $C(t_2, M) = \{t_2, t_3\}$, but $C(t_2, M \setminus \bullet t_4) = C(t_2, \{p_1\}) = \{t_2\}$.

The workflows \mathbf{N}_3 and \mathbf{N}_4 are confusion-free. \mathbf{N}_3 is not free-choice because $t_5 \in p_3^{\bullet} \cap p_4^{\bullet}$, but $t_6 \in p_4^{\bullet} \setminus p_3^{\bullet}$. \mathbf{N}_4 is free-choice.

A.2 Markov Decision Processes

A Markov Decision Process (MDP) is a tuple $\mathcal{M} = (Q, q_0, Steps)$ where Q is a finite set of states, $q_0 \in Q$ is the initial state, and $Steps: Q \to 2^{dist(Q)}$ is the probability transition function.

A transition from a state q corresponds to first nondeterministically choosing a probability distribution $\lambda \in Steps(q)$ and then choosing the successor state q'probabilistically according to λ .

A path is a finite or infinite non-empty sequence $\pi = q_0 \xrightarrow{\lambda_0} q_1 \xrightarrow{\lambda_1} q_2 \dots$ where $\lambda_i \in Steps(q_i)$ for every $i \ge 0$. We denote by $\pi(i)$ the *i*-th state along π (i.e. the state q_i), and by π^i the prefix of π ending at $\pi(i)$ (if it exists). The last state of a finite path π is denoted $last(\pi)$. A scheduler is a function that maps every finite path π to one of the distributions of $Steps(last(\pi))$.

Given a scheduler S, we let $Paths^S$ denote all infinite paths $\pi = q_0 \xrightarrow{\lambda_0} q_1 \xrightarrow{\lambda_1} q_2 \dots$ starting in q_0 and satisfying $\lambda_i = S(\pi^i)$ for every $i \ge 0$. We define a probability measure $Prob^S$ on $Paths^S$ in the usual way using cylinder sets [18].

A.3 Missing proofs of Section 3: TPWNs have the same expected time under all schedulers

We prove Theorem 1, showing that the expected time of a TPWN is *independent* of the scheduler. Intuitively, confusion-freeness guarantees that the schedulers of a PWN only decide the order in which concurrent transitions occur, but only from a formal point of view, without connection with physical reality. Indeed, consider the workflow \mathbf{N}_2 of Figure 5. After firing t_1 , a scheduler can choose to fire t_4 arbitrarily often before choosing the conflict set $\{t_2, t_3\}$, and eventually $\{t_4, t_5\}$. If t_4 has a positive time, then the expected time is different for each scheduler.

The first part of the section gives a useful characterization of the expected reward under a scheduler. The second part proves the theorem.

A characterization of the expected reward under a scheduler The probabilistic language of a scheduler assigns to each finite firing sequence σ the

probability of the cylinder of all paths of $MDP_{\mathcal{W}}$ with $\Pi(\sigma)$, where $\Pi(\sigma)$ is the path of $MDP_{\mathcal{W}}$ corresponding to σ . Formally, the probabilistic language ν_S of a scheduler S is the function $\nu_S \colon T^* \to \mathbb{R}_{\geq 0}$ defined by $\nu_S(\sigma) = Prob^S(cyl^S(\Pi(\sigma)))$, where $cyl^S(\pi)$ denotes the cylinder of the infinite paths of $Paths^S$ that extend π . A transition sequence σ is compatible with S if $\nu_S(\sigma) > 0$.

Example 7. Consider the scheduler S for the net in Fig. 5d that always chooses $\{t_3\}$ every time the marking $\{p_2, p_3\}$ is reached. Assume $w(t_1) = 2$ and $w(t_3) = 3$. Then, for example, $\nu_S(t_2 t_3) = \nu_S(t_2 t_3 t_4) = 3/5$, $\nu_S(t_2 t_4) = 0$, and $\nu_S(t_1 t_6) = 2/5$.

We have the following characterization of the expected time with respect to a scheduler S:

Lemma 4. Let $\mathcal{W} = (\mathbf{N}, w, \tau)$ be a TPWN and let S be a scheduler of \mathcal{W} .

$$ET_{\mathcal{W}}^{S} = \begin{cases} \infty & \text{if } \sum_{\sigma \in Run_{\mathcal{W}}} \nu_{S}(\sigma) < 1\\ \sum_{\sigma \in Run_{\mathcal{W}}} tm(\sigma) \cdot \nu_{S}(\sigma) & \text{otherwise} \end{cases}$$

Proof. By definition, the time taken by an infinite path of $MDP_{\mathcal{W}}$ until it reaches a state is finite iff the path eventually reaches the state. Therefore, the probability of the paths of $Paths^S$ that take finite time is equal to $\sum_{\sigma \in Run_{\mathcal{W}}} \nu_S(\sigma)$. If $\sum_{\sigma \in Run_{\mathcal{W}}} \nu_S(\sigma) < 1$ then the paths taking infinite time have nonzero probability, and so $ET_{\mathcal{W}}^S = \infty$. Otherwise they have zero probability, and $ET_{\mathcal{W}}^S = \sum_{\sigma \in Run_{\mathcal{W}}} tm(\sigma) \cdot \nu_S(\sigma)$.

Independence of the scheduler We start the proof of Theorem 1 with a lemma:

Lemma 5. Let S_1, S_2 be schedulers of a 1-safe and confusion-free PWN $W = (\mathbf{N}, w, \tau)$, and let σ_1, σ_2 be Mazurkiewicz-equivalent runs of W compatible with S_1 and S_2 , respectively. Then $tm(\sigma_1) = tm(\sigma_2)$ and $\nu_{S_1}(\sigma_1) = \nu_{S_2}(\sigma_2)$.

Proof. Since Mazurkiewicz equivalence is the reflexive and transitive closure of \equiv_1 , it suffices to prove the result for the special case $\sigma_1 \equiv_1 \sigma_2$.

Let $\sigma_1 = \tau t_1 t_2 \tau'$ and $\sigma_1 = \tau t_2 t_1 \tau'$ for independent transitions t_1 and t_2 , and let

$$i \xrightarrow{\tau} M \xrightarrow{t_1} M_1 \xrightarrow{t_2} M' \xrightarrow{\tau'} o$$
 and $i \xrightarrow{\tau} M \xrightarrow{t_2} M_2 \xrightarrow{t_1} M' \xrightarrow{\tau'} o$.

As t_1 and t_2 are independent, we have ${}^{\bullet}t_1 \cap {}^{\bullet}t_2 = \emptyset$, and both t_1 and t_2 are enabled at M. As the net is 1-safe, we must have $t_1^{\bullet} \cap {}^{\bullet}t_2 = \emptyset$, $t_2^{\bullet} \cap {}^{\bullet}t_1 = \emptyset$ and $t_1^{\bullet} \cap t_2^{\bullet} = \emptyset$, as otherwise M_1, M_2 or M', respectively, would contain more than one token in a place in the intersection. Together, we have $({}^{\bullet}t_1 \cup t_1^{\bullet}) \cap ({}^{\bullet}t_2 \cup t_2^{\bullet}) = \emptyset$.

21

We have $tm(\sigma_1) = tm(\sigma_2)$ if and only if $tm(\tau t_1 t_2) = tm(\tau t_2 t_1)$, given by:

$$tm(\tau t_1 t_2)_p = \begin{cases} \max_{q \in \bullet_{t_2}} \lambda(\tau t_1)_q + \tau(t_2) & \text{if } p \in \bullet_{t_2} \cup t_2^{\bullet} \\ \lambda(\tau t_1)_p & \text{if } p \notin \bullet_{t_2} \cup t_2^{\bullet} \end{cases}$$
$$tm(\tau t_2 t_1)_p = \begin{cases} \max_{q \in \bullet_{t_1}} \lambda(\tau t_2)_q + \tau(t_1) & \text{if } p \in \bullet_{t_1} \cup t_1^{\bullet} \\ \lambda(\tau t_2)_p & \text{if } p \notin \bullet_{t_1} \cup t_1^{\bullet} \end{cases}$$

For any $p \in {}^{\bullet}t_1 \cup t_1^{\bullet}$, we have $\lambda(\tau t_2)_p = \lambda(\tau)_p$ and $\lambda(\tau t_1)_p = \max_{q \in {}^{\bullet}t_1} \lambda(\tau)_q$, and for any $p \in {}^{\bullet}t_2 \cup t_2^{\bullet}$, we have $\lambda(\tau t_1)_p = \lambda(\tau)_p$ and $\lambda(\tau t_2)_p = \max_{q \in {}^{\bullet}t_2} \lambda(\tau)_q$. Thus we have

$$tm(\tau t_2 t_1)_p = tm(\tau t_1 t_2)_p = \begin{cases} \max_{q \in \bullet_{t_1}} \lambda(\tau)_q + \tau(t_1) & \text{if } p \in \bullet_{t_1} \cup t_1^{\bullet} \\ \max_{q \in \bullet_{t_2}} \lambda(\tau)_q + \tau(t_2) & \text{if } p \in \bullet_{t_2} \cup t_2^{\bullet} \\ \lambda(\tau)_p & \text{if } p \notin (\bullet_{t_1} \cup t_1^{\bullet}) \cup (\bullet_{t_2} \cup t_2^{\bullet}) \end{cases}$$

We have that $\nu_{S_1}(\sigma_1) = \nu_{S_1}(\sigma_2)$ if and only if $\nu_{S_1}(\tau t_1 t_2) = \nu_{S_2}(\tau t_1 t_2)$, as the sequences then both proceed with τ' . $\nu_{S_1}(\tau t_1 t_2)$ is the probability of executing first τ and then $t_1 t_2$ from M under scheduler S_1 , and $\nu_{S_2}(\tau t_2 t_1)$ is the probability of executing first τ and then $t_2 t_1$ from M under scheduler S_2 . As \mathcal{W} is confusion free, the conflict set of each transition in τ during its execution is uniquely determined, so we have $\nu_{S_1}(\tau) = \nu_{S_2}(\tau)$. Further we have

$$\nu_{S_1}(\tau t_1 t_2) = \nu_{S_1}(\tau) \cdot \frac{w(t_1)}{w(C(t_1, M))} \cdot \frac{w(t_2)}{w(C(t_2, M_1))}$$
$$\nu_{S_2}(\tau t_2 t_1) = \nu_{S_2}(\tau) \cdot \frac{w(t_2)}{w(C(t_2, M))} \cdot \frac{w(t_1)}{w(C(t_1, M_2))}$$

Observe that $M_1 = (M \setminus {}^{\bullet}t_1) \cup t_1^{\bullet}$ and $M_2 = (M \setminus {}^{\bullet}t_2) \cup t_2^{\bullet}$. Since \mathcal{W} is confusion-free, we have $C(t_1, M) = C(t_1, M_2)$, and $C(t_2, M) = C(t_2, M_1)$, and so $\nu_{S_1}(\sigma_1) = \nu_{S_2}(\sigma_2)$.

In [11] we proved the following result:

Lemma 6. Let \mathcal{W} be a confusion-free PWN and let S be a scheduler of \mathcal{W} . For every run σ of \mathcal{W} there is exactly one run $\tau \equiv \sigma$ compatible with S.

We use it to prove that all schedulers have the same expected time. Further, we show that the expected time of a TPWN is infinite iff the TPWN is sound.

Theorem 1. Let \mathcal{W} be a TPWN.

- There exists a value ET_W such that for every scheduler S of W, the expected time ET^S_W of W under S is equal to ET_W.
- (2) $ET_{\mathcal{W}}$ is finite iff \mathcal{W} is sound.

Proof. (1) Let S_1 , S_2 be any two schedulers of \mathcal{W} . We prove $ET_{\mathcal{W}}^{S_1} = ET_{\mathcal{W}}^{S_2}$. Let \mathcal{R}_1 and \mathcal{R}_2 be the sets of runs of \mathcal{W} compatible with S_1 and S_2 , respectively. By Lemma 6, there exists a map $\phi_{12} \colon \mathcal{R}_1 \to \mathcal{R}_2$ that assigns to every $\sigma \in \mathcal{R}_1$ the unique run of \mathcal{R}_2 that is Mazurkiewicz equivalent to σ . We proceed in three steps.

Claim I ϕ_{12} is bijective.

To prove injectivity, assume $\phi_{12}(\sigma_1) = \sigma_2 = \phi_{12}(\sigma'_1)$ for two different runs $\sigma_1, \sigma'_1 \in \mathcal{R}_1$. Then we have $\sigma_1 \equiv \sigma_2 \equiv \sigma'_1$, and so σ_2 is Mazurkiewicz equivalent to two different runs of \mathcal{R}_1 , contradicting Lemma 6. To prove surjectivity, let $\sigma_2 \in \mathcal{R}_2$. By Lemma 6 there is a unique run $\sigma_1 \in \mathcal{R}_1$ such that $\sigma_1 \equiv \sigma_2$, and so necessarily $\phi_{12}(\sigma_1) = \sigma_2$.

$$\begin{split} \mathbf{Claim \ II} \ & \sum_{\sigma \in Run_{\mathcal{W}}} tm(\sigma) \cdot \nu_{S_{1}}(\sigma) = \sum_{\sigma \in Run_{\mathcal{W}}} tm(\sigma) \cdot \nu_{S_{2}}(\sigma). \\ & \sum_{\sigma \in Run_{\mathcal{W}}} tm(\sigma) \cdot \nu_{S_{1}}(\sigma) \\ & = \sum_{\sigma_{1} \in \mathcal{R}_{1}} tm(\sigma_{1}) \cdot \nu_{S_{1}}(\sigma_{1}) \qquad (\nu_{S_{1}}(\sigma) = 0 \text{ for every } \sigma \in Run_{\mathcal{W}} \setminus \mathcal{R}_{1}) \\ & = \sum_{\sigma_{1} \in \mathcal{R}_{1}} r(\phi_{12}(\sigma_{1})) \cdot \nu_{S_{1}}(\phi_{12}(\sigma_{1})) \ (\sigma_{1} \equiv \phi_{12}(\sigma_{1}) \text{ and Lemma 5}) \\ & = \sum_{\sigma_{2} \in \mathcal{R}_{2}} tm(\sigma) \cdot \nu_{S}(\sigma) \qquad (\phi_{12} \text{ is bijective by Claim I}) \\ & = \sum_{\sigma \in Run_{\mathcal{W}}} tm(\sigma_{2}) \cdot \nu_{S_{2}}(\sigma) \qquad (\nu_{S_{2}}(\sigma) = 0 \text{ for every } \sigma \in Run_{\mathcal{W}} \setminus \mathcal{R}_{2}) \end{split}$$

 $\textbf{Claim III} \ \sum_{\sigma \in Run_{\mathcal{W}}} \nu_{S_1}(\sigma) = \sum_{\sigma \in Run_{\mathcal{W}}} \nu_{S_2}(\sigma).$

This is proved by the same sequence of steps followed in Claim II.

We are now ready to show $ET_{\mathcal{W}}^{S_1} = ET_{\mathcal{W}}^{S_2}$. Consider two cases.

 $-\sum_{\sigma \in Run_{\mathcal{W}}} \nu_{S_1}(\sigma) < 1. \text{ Then } ET_{\mathcal{W}}^{S_1} = \infty = ET_{\mathcal{W}}^{S_2} \text{ by Lemma 4 and Claim III.} \\ -\sum_{\sigma \in Run_{\mathcal{W}}} \nu_{S_1}(\sigma) = 1. \text{ By Lemma 4 and Claim II, we have}$

$$ET_{\mathcal{W}}^{S_1} = \sum_{\sigma \in Run_{\mathcal{W}}} tm(\sigma_1) \cdot \nu_{S_1}(\sigma) = \sum_{\sigma \in Run_{\mathcal{W}}} tm(\sigma) \cdot \nu_{S_2}(\sigma) = ET_{\mathcal{W}}^{S_2} .$$

(2) If \mathcal{W} is unsound, then there is a firing sequence $i \xrightarrow{\sigma} \mathcal{M}$ such that \boldsymbol{o} is unreachable from \mathcal{M} . So the reward of every path extending $\Pi(\sigma)$ is infinite. Let S be any scheduler such that $\nu_S(\sigma) > 0$. Then the probability of the cylinder $cyl^S(\Pi(\sigma))$ is nonzero. So $ET^S_{\mathcal{W}} = \infty$, and by (1) we have $ET_{\mathcal{W}} = \infty$.

Assume now that \mathcal{W} is sound. Let S be a memoryless scheduler of \mathcal{W} , and let $MDP^S_{\mathcal{W}}$ be the Markov chain obtained from $MDP_{\mathcal{W}}$ by resolving nondeterministic choices according to S. Since S is memoryless, $MDP^S_{\mathcal{W}}$ has at most as many states as $MDP_{\mathcal{W}}$, and so, in particular, it is finite-state.

Let $i \xrightarrow{\sigma} M$ be a firing sequence such that $\Pi(\sigma)$ is a path of $MDP_{\mathcal{W}}^S$. Since \mathcal{W} is sound, there is a firing sequence $M \xrightarrow{\tau} \mathbf{o}$. Further, since \mathcal{W} is 1-safe, it has at most 2^n reachable markings, where n is the number of places of \mathcal{W} , and so τ can be chosen of length at most 2^n .

Since $i \xrightarrow{\sigma \tau} o$, the sequence $\sigma \tau$ is a run of \mathcal{W} . By Lemma 6 some run of \mathcal{W} compatible with S is Mazurkiewicz equivalent to $\sigma \tau$. Since $\Pi(\sigma)$ is a path of $MDP_{\mathcal{W}}^S$, this run can be chosen of the form $\sigma \tau'$. So every state of the Markov chain $MDP_{\mathcal{W}}^S$ is connected to the final state o by a path of length at most $O(2^n)$. Since the weights of the transitions of \mathcal{W} are all positive, the probability to reach the final marking o from any given marking can be bounded away from zero. So the expected number of steps until state o is reached for the first time in $MDP_{\mathcal{W}}^S$, i.e. the hitting time of o, is finite (see e.g. Chapter 1 of [21]), and so the expected time is finite.

A.4 Missing proofs of Section 4: The abstraction of the earliest-first scheduler

We defined the earliest-first scheduler in terms of the starting time of a conflict set C, defined as the earliest time at which all the transitions of C become enabled. We assumed without proof that all the transitions become enabled at the same time. We first prove this in Lemma 7, and then we prove Theorem 2.

Earliest-first sequences We first define the earliest starting time $st(\sigma)$ of the last transition of a sequence σ as

$$st(\epsilon) \stackrel{\text{def}}{=} 0$$
 and $st(\sigma t) \stackrel{\text{def}}{=} \max_{q \in \bullet t} \mu(\sigma)_q.$

We show that for every transition of a conflict set, its starting time is equal to the starting time of the conflict set, and so, in particular, all transitions of a conflict set have the same starting time.

Lemma 7. Let \mathcal{W} be a TPWN, σ an occurrence sequence of \mathcal{W} and C a conflict set enabled at the marking M with $i \xrightarrow{\sigma} M$.

Then for all transitions $t \in C$, we have $st(\sigma t) = \max_{q \in \bullet C} \mu(\sigma)_q$. Especially, all transitions in C have the same earliest starting time after σ .

Proof. All places $p \in {}^{\bullet}C$ are marked at M, so we have $\mu(\sigma)_p \ge 0$ for all $p \in {}^{\bullet}C$. As ${}^{\bullet}C = \bigcup_{t \in C} {}^{\bullet}t$, we have that

$$\max_{q\in \bullet C} \mu(\sigma)_q = \max_{t\in C, q\in \bullet t} \mu(\sigma)_q = \max_{t\in C} \max_{q\in \bullet t} \mu(\sigma)_q = \max_{t\in C} st(\sigma t).$$

We therefore have $st(\sigma t) \leq \max_{q \in \bullet C} \mu(\sigma)_q$ for any $t \in C$, with equality for at least one $t \in C$.

For contradiction, now assume that $st(\sigma t_1) < \max_{q \in \bullet_C} \mu(\sigma)_q$ for some $t_1 \in C$. Let $t_2 \in C$ be a transition with $st(\sigma t_2) = \max_{q \in \bullet_C} \mu(\sigma)_q$. Then $st(\sigma t_1) < st(\sigma t_2)$, so there must be $q \in \bullet t_2 \setminus \bullet t_1$ with $0 \leq \max_{p \in \bullet t_1} \mu(\sigma)_p < \mu(\sigma)_q$. Let this q be

the last such place to become marked during σ , and let u be the last transition occurring in σ marking q at timestamp $\mu(\sigma)_q$. We have $\sigma = \sigma_1 u \sigma_2$ with $q \in u^{\bullet}$ and $\mu(\sigma_1 u)_q = \mu(\sigma)_q$, and for any transition u' in σ_2 , we have $u'^{\bullet} \cap ({}^{\bullet}t_2 \setminus {}^{\bullet}t_1) = \emptyset$.

Let $\sigma_2 = u_1 \dots u_k$. We now define the following sequence: Initially, set $\tau_0 = \sigma_1$ and M_0 as the marking $i \xrightarrow{\sigma_1} M_0$. Then, for $1 \leq i \leq k$ in order, if u_i is enabled at M_{i-1} and $\bullet u_i \cap \bullet u = \emptyset$, then we set $\tau_i = \tau_{i-1}u_i$ and obtain M_i by $M_{i-1} \xrightarrow{u_i} M_i$. Otherwise, set $\tau_i = \tau_{i-1}$ and $M_i = M_{i-1}$. We then have $i \xrightarrow{\sigma_1} M_0 \xrightarrow{\tau_k} M_k$.

Claim t_1 and u are enabled and concurrent at M_k , and t_1 and t_2 are enabled at the marking M' given by $M_k \xrightarrow{u} M'$.

We have that u is enabled at M_1 , and no transition of τ_k removes tokens from u, thus u is also enabled at M_k .

If t_1 were not enabled at M_k , then it would only become enabled at M by a sequence of transitions initially depending on u. However then $st(\sigma t_1) \ge \mu(\sigma)_q$, which contradicts our assumption. If t_1 and u were not concurrent at M_k , then for some place $p \in {}^{\bullet}t_1 \cap {}^{\bullet}u$, we would have $st(\sigma t_1) \ge \mu(\sigma)_p \ge \max_{q \in {}^{\bullet}u} \mu(\sigma_1)_q + \tau(u) = \mu(\sigma_1 u)_q = \mu(\sigma)_q > st(\sigma t_1)$, again a contradiction.

As u is the last transition of σ marking a place $q' \in {}^{\bullet}t_2 \setminus {}^{\bullet}t_1$, it must enable t_2 at M'. This concludes the proof of the claim.

As u marks q and the net is 1-safe, we either have $M_k(q) = 0$ or $M_k(q) = 1$ and $q \in {}^{\bullet}u$. With the claim above, we then have that t_1 and u are concurrent at M_k , and $t_2 \notin C(t_1, M_k \setminus {}^{\bullet}u)$ but $t_2 \in C(t_1, (M_k \setminus {}^{\bullet}u) \cup u^{\bullet})$, so the net is not confusion-free, which contradicts it being a TPWN. Therefore the assumption $st(\sigma t_1) < \max_{q \in {}^{\bullet}C} \mu(\sigma)_q$ was false, which concludes the proof of the lemma.

Correctness of the finite abstraction Now we prove Theorem 2. First, we show that the earliest-first scheduler γ actually chooses transitions in increasing starting time.

Lemma 8. Let \mathcal{W} be a TPWN and $\sigma = t_1 \dots t_n$ be a firing sequence of \mathcal{W} compatible with γ . Then for every $1 \leq i < n$, we have $st(t_1 \dots t_i) \leq st(t_1 \dots t_i t_{i+1})$, *i.e. all transitions occur in* σ *in increasing order of starting time.*

Proof. We proceed by induction on the length n of σ . If $n \leq 1$, then $\sigma = \epsilon$ or $\sigma = t$ for some transition t, and the claim holds trivially.

Now assume $n \geq 2$. Let $\sigma = \sigma' ut$ for some sequence σ' and transitions u, t. By induction hypothesis, the claim holds for $\sigma' u$, so we only have to show $st(\sigma' u) \leq st(\sigma' ut)$. Let M, M' be markings with $i \xrightarrow{\sigma'} M' \xrightarrow{u} M$ and therefore $i \xrightarrow{\sigma' u} M$. We have

$$st(\sigma'u) = \max_{q \in \bullet u} \mu(\sigma')_q$$
 and $st(\sigma'ut) = \max_{q \in \bullet t} \mu(\sigma'u)_q$.

We consider three cases:

- Case 1: $(\bullet u \cup u \bullet) \cap \bullet t = \emptyset$. Then u and t are independent and firing u cannot enable t, so t is already enabled at M'. As σ is compatible with γ and uis also enabled at M', we have $u \in \gamma(\sigma')$ and with the definition of γ and Lemma 7 we get

$$st(\sigma'u) = \max_{q \in \bullet u} \mu(\sigma')_q = \min_{C \in \mathcal{C}(M')} \max_{q \in \bullet C} \mu(\sigma')_q \le \max_{q \in \bullet t} \mu(\sigma')_q.$$
(5)

25

By the definition of μ , we have $\mu(\sigma' u)_q = \mu(\sigma')_q$ for any $q \notin \bullet u \cup u^{\bullet}$ and thus also for any $q \in \bullet t$. Therefore

$$st(\sigma'u) \stackrel{(5)}{\leq} \max_{q \in \bullet t} \mu(\sigma')_q = \max_{q \in \bullet t} \mu(\sigma'u)_q = st(\sigma'ut).$$

- Case 2: $u^{\bullet} \cap {}^{\bullet}t \neq \emptyset$. Let $p \in u^{\bullet} \cap {}^{\bullet}t$. With the definition of μ we have

$$= st(\sigma'u) = \max_{q \in \bullet u} \mu(\sigma')_q \le \max_{q \in \bullet u} \mu(\sigma')_q + \tau(u)$$
$$= \mu(\sigma'u)_p \le \max_{q \in \bullet t} \mu(\sigma'u)_q = st(\sigma'ut).$$

- Case 3: $u^{\bullet} \cap {}^{\bullet}t = \emptyset$ and ${}^{\bullet}u \cap {}^{\bullet}t \neq \emptyset$. Let $p \in {}^{\bullet}u \cap {}^{\bullet}t$. As t is enabled at M, we have $M(p) \ge 1$. However as $p \notin u^{\bullet}$, we have $M'(p) = M(p) + 1 \ge 2$, which contradicts our assumption that the net is 1-safe.

Theorem 2. Let $H \stackrel{\text{def}}{=} \max_{t \in T} \tau(t)$ be the maximum duration of the transitions of T, and let $[H]_{\perp} \stackrel{\text{def}}{=} \{\perp, 0, 1, \dots, H\} \subseteq \mathbb{N}_{\perp}$. There are functions $\nu \colon T^* \to [H]_{\perp}^P$ (compare with $\mu \colon T^* \to \mathbb{N}_{\perp}^P$), $f \colon [H]_{\perp}^P \times T \to [H]_{\perp}^P$ and $r \colon [H]_{\perp}^P \to \mathbb{N}$ such that for every $\sigma = t_1 \dots t_n \in T^*$ compatible with γ and for every $t \in T$ enabled by σ :

$$\gamma(\sigma) = \underset{C \in \mathcal{C}(\llbracket \nu(\sigma) \rrbracket)}{\operatorname{arg\,min}} \max_{p \in \bullet C} \nu(\sigma)_p \tag{1}$$

$$\nu(\sigma t) = f(\nu(\sigma), t) \tag{2}$$

$$tm(\sigma) = \max_{p \in P} \nu(\sigma)_p + \sum_{k=0}^{n-1} r(\nu(t_1 \dots t_k))$$
(3)

Proof. We first give the definitions of f, ν and r, and also define $\gamma' : [H]_{\perp}^{P} \to 2^{T}$ as the scheduler using the abstraction as used in (1).

$$(\boldsymbol{x} \ominus n)_{p} \stackrel{\text{def}}{=} \begin{cases} \max(\boldsymbol{x}_{p} - n, 0) & \text{if } \boldsymbol{x}_{p} \neq \bot \\ \bot & \text{if } \boldsymbol{x}_{p} = \bot \end{cases} & f(\boldsymbol{x}, t) \stackrel{\text{def}}{=} upd(\boldsymbol{x}, t) \ominus \max_{p \in \bullet t} \boldsymbol{x}_{p} \\ \nu(\epsilon) \stackrel{\text{def}}{=} \mu(\epsilon) \text{ and } \nu(\sigma t) \stackrel{\text{def}}{=} \mu(\sigma t) \ominus \max_{p \in \bullet t} \mu(\sigma)_{p} & r(\boldsymbol{x}) \stackrel{\text{def}}{=} \min_{C \in \mathcal{C}(\llbracket \boldsymbol{x} \rrbracket)} \max_{p \in \bullet C} \boldsymbol{x}_{p} \\ \gamma'(\boldsymbol{x}) = \underset{C \in \mathcal{C}(\llbracket \boldsymbol{x} \rrbracket)}{\arg \min} \max_{p \in \bullet C} \boldsymbol{x}_{p} \end{cases}$$

From the definitions of ν and st it is easy to see that for any sequence σ , we have $\nu(\sigma) = \mu(\sigma) \ominus st(\sigma)$.

We prove the three propositions (1), (2), (3) and the additional following claims:

$$\boldsymbol{i} \xrightarrow{\sigma} \llbracket \boldsymbol{\nu}(\sigma) \rrbracket \tag{6}$$

$$st(\sigma) = \sum_{k=0}^{n-1} r(\nu(t_1 \dots t_k)) \tag{7}$$

$$\nu(\sigma) \in [H]^P_{\perp} \tag{8}$$

Claim (8) shows that the range of ν is actually finite. The finite range of f directly follows from this and proposition (2).

We proceed by induction on the length of the sequence $\sigma = t_1 \dots t_n$. If n = 0, then $\sigma = \epsilon$, so we must have $\bullet t = \{i\}$. Further $\nu(\sigma) = \mu(\sigma)$, $[\![\nu(\sigma)]\!] = i$, $\gamma(\sigma) = \gamma'(\nu(\sigma))$, $tm(\sigma) = st(\sigma) = 0$ and as $\max_{p \in \bullet t} \mu(\sigma) = 0$, we have

$$\nu(\sigma t) = \mu(\sigma t) \ominus \max_{p \in {}^{\bullet} t} \mu(\sigma) = upd(\mu(\sigma), t) = upd(\nu(\sigma), t) \ominus \max_{p \in {}^{\bullet} t} \nu(\sigma) = f(\nu(\sigma), t)$$

Now assume n > 0, and let $\sigma = \sigma' u$ for some sequence σ' and transition u. As σ is compatible with γ , we have $u \in \gamma(\sigma')$. Let M', M be the markings with $i \xrightarrow{\sigma'} M' \xrightarrow{u} M$. By induction hypothesis, we have $i \xrightarrow{\sigma'} \llbracket \nu(\sigma') \rrbracket = M'$. By the definition of f and upd, we then have $\llbracket \nu(\sigma) \rrbracket = \llbracket f(\nu(\sigma'), u) \rrbracket = M$, so $i \xrightarrow{\sigma} \llbracket \nu(\sigma) \rrbracket$. This shows (6).

Let $s \in {}^{\bullet}u$ be a place such that $\mu(\sigma')_s = \max_{p \in {}^{\bullet}u} \mu(\sigma')_p$. By Lemma 8 we have

$$st(\sigma') \le st(\sigma'u) = st(\sigma) = \max_{q \in \bullet u} \mu(\sigma')_q = \mu(\sigma')_s.$$
(9)

As σ is compatible with γ we have $u \in \gamma(\sigma') \in \mathcal{C}(M')$. We can derive

$$r(\nu(\sigma')) = \min_{C \in \mathcal{C}(M')} \max_{q \in \bullet C} \nu(\sigma')_q = \min_{C \in \mathcal{C}(M')} \max_{q \in \bullet C} (\mu(\sigma') \ominus st(\sigma'))_q$$

$$= \min_{C \in \mathcal{C}(M')} \max_{q \in \bullet C} \max(\underbrace{\mu(\sigma')_q - st(\sigma')}_{\geq 0 \text{ for } q = s \in \bullet u}, 0)$$

$$= \min_{C \in \mathcal{C}(M')} \max_{q \in \bullet C} \mu(\sigma')_q - st(\sigma')$$

$$= \max_{q \in \bullet t} \mu(\sigma')_q - st(\sigma') = st(\sigma) - st(\sigma').$$

(10)

Therefore

$$\sum_{k=0}^{n-1} r(\nu(t_1 \dots t_k)) = r(\nu(\sigma')) + \sum_{k=0}^{n-2} r(\nu(t_1 \dots t_k))$$
$$\stackrel{\text{I.H.}}{=} r(\nu(\sigma')) + st(\sigma') \stackrel{(10)}{=} st(\sigma') + st(\sigma) - st(\sigma') = st(\sigma)$$

which shows (7).

We have $tm(\sigma) = \max_{p \in P} \mu(\sigma)_p$. For some $p \in P$, we must have $\mu(\sigma)_p = tm(\sigma) \ge st(\sigma) \ge 0$. Further, we have

$$\max_{p \in P} \nu(\sigma)_p + \sum_{k=0}^{n-1} r(\nu(t_1 \dots t_k)) = \max_{p \in P} \nu(\sigma)_p + st(\sigma)$$
$$= \max_{p \in P} (\mu(\sigma) \ominus st(\sigma))_p + st(\sigma)$$
$$= \max_{p \in P} \max(\mu(\sigma)_p - st(\sigma), 0) + st(\sigma)$$
$$= \max_{p \in P} \mu(\sigma)_p - st(\sigma) + st(\sigma)$$
$$= \max_{p \in P} \mu(\sigma)_p = tm(\sigma)$$

which shows (3).

By Lemma 7 and 8, we have that

$$0 \le \max_{p \in \bullet u} \mu(\sigma')_p = st(\sigma'u) = st(\sigma) \le \max_{q \in \bullet C} \mu(\sigma)_q \tag{11}$$

for any conflict set C enabled at M. We then have

$$\gamma'(\nu(\sigma)) \stackrel{(\gamma')}{=} \underset{C \in \mathcal{C}(\llbracket \nu(\sigma) \rrbracket)}{\operatorname{arg\,min}} \underset{q \in \bullet C}{\max} \nu(\sigma)_q \stackrel{(6)}{=} \underset{C \in \mathcal{C}(M)}{\operatorname{arg\,min}} \underset{q \in \bullet C}{\max} \nu(\sigma)_q$$
$$\stackrel{(\nu)}{=} \underset{C \in \mathcal{C}(M)}{\operatorname{arg\,min}} \underset{q \in \bullet C}{\max} \left(\mu(\sigma) \ominus \underset{p \in \bullet u}{\max} \mu(\sigma')_p \right)_q$$
$$\stackrel{(\Theta)}{=} \underset{C \in \mathcal{C}(M)}{\operatorname{arg\,min}} \underset{q \in \bullet C}{\max} \underset{Q \in \bullet C}{\max} (\underbrace{\mu(\sigma)_q - \underset{p \in \bullet u}{\max} \mu(\sigma')_p}_{\geq 0 \text{ for some } q \in \bullet C \text{ by (11)}}, 0)$$
$$= \underset{C \in \mathcal{C}(M)}{\operatorname{arg\,min}} \underset{q \in \bullet C}{\max} \mu(\sigma)_q \stackrel{(\gamma)}{=} \gamma(\sigma).$$

which shows (1).

We now proceed to show (2). The transition t is enabled by σ , so we have $M \xrightarrow{t} M_t$ for some marking M_t . We claim:

$$\max_{p \in \bullet_u} \mu(\sigma')_p = st(\sigma) \le st(\sigma t) = \max_{p \in \bullet_t} \mu(\sigma)_p \tag{12}$$

In the case that t was already enabled by σ' , then $st(\sigma't) \ge st(\sigma'u)$, as otherwise the scheduler γ would have selected some conflict set starting at $st(\sigma't)$ instead of one containing u startig at $st(\sigma'u)$. Therefore $st(\sigma t) \ge st(\sigma't) \ge st(\sigma'u) = st(\sigma)$. In the other case, t was enabled by u through some $p \in u^{\bullet} \cap {}^{\bullet}t$, then by the definition of μ and st we get $st(\sigma) \le st(\sigma t)$.

We use the following fact about \ominus . For any $\boldsymbol{x} \in \mathbb{N}^P_{\perp}$ and $a, b \in \mathbb{N}$, we have:

$$(\boldsymbol{x} \ominus a) \ominus b = \boldsymbol{x} \ominus (a+b) \tag{13}$$

Now let q be any place. We prove that $\nu(\sigma t)_q = f(\nu(\sigma), t)_q$ by case distinction.

- Case 1: $q \notin \bullet t \cup t \bullet$ and $\nu(\sigma)_q = \bot$. Then M(q) = 0 and $M_t(q) = 0$, so also $\mu(\sigma) = \mu(\sigma t) = \bot$ as well as $\nu(\sigma t) = \bot$. We have:

$$f(\nu(\sigma),t)_q \stackrel{(f)}{=} \left(upd(\nu(\sigma),t) \ominus \max_{p \in \bullet t} \nu(\sigma)_p \right)_q$$
$$\stackrel{(upd)}{=} \left(\nu(\sigma) \ominus \max_{p \in \bullet t} \nu(\sigma)_p \right)_q \stackrel{(\Theta)}{=} \bot = \nu(\sigma t)_q.$$

- Case 2: $q \notin {}^{\bullet}t \cup t^{\bullet}$ and $\nu(\sigma)_q \neq \bot$. Then also Then M(q) = 1 and $M_t(q) = 1$, so also $\mu(\sigma)_q = \mu(\sigma t)_q \neq \bot$. We have:

$$\begin{split} f(\nu(\sigma),t)_q &\stackrel{(f)}{=} \left(upd(\nu(\sigma),t) \ominus \max_{p \in \bullet t} \nu(\sigma)_p \right)_q \stackrel{(upd)}{=} \left(\nu(\sigma) \ominus \max_{p \in \bullet t} \nu(\sigma)_p \right)_q \\ &\stackrel{(\nu)}{=} \left(\left(\mu(\sigma) \ominus \max_{r \in \bullet u} \mu(\sigma')_r \right) \ominus \max_{p \in \bullet t} \left(\mu(\sigma) \ominus \max_{r \in \bullet u} \mu(\sigma')_r \right)_p \right)_q \\ &\stackrel{(\Theta)}{=} \left(\left(\mu(\sigma) \ominus \max_{r \in \bullet u} \mu(\sigma')_r \right) \ominus \max_{p \in \bullet t} \max \left(\underbrace{\mu(\sigma)_p - \max_{r \in \bullet u} \mu(\sigma')_r, 0}_{\geq 0 \text{ for some } p \in \bullet t (12)} \right) \right)_q \\ &= \left(\left(\left(\mu(\sigma) \ominus \max_{r \in \bullet u} \mu(\sigma')_r \right) \ominus \left(\max_{p \in \bullet t} \mu(\sigma)_p - \max_{r \in \bullet u} \mu(\sigma')_r \right) \right)_q \right)_q \\ &\stackrel{(13)}{=} \left(\mu(\sigma) \ominus \left(\max_{r \in \bullet u} \mu(\sigma')_r + \left(\max_{p \in \bullet t} \mu(\sigma)_p - \max_{r \in \bullet u} \mu(\sigma')_r \right) \right) \right)_q \\ &= \left(\mu(\sigma) \ominus \max_{p \in \bullet t} \mu(\sigma)_p \right)_q = \left(\mu(\sigma t) \ominus \max_{p \in \bullet t} \mu(\sigma)_p \right)_q \stackrel{(\nu)}{=} \nu(\sigma t)_q \end{split}$$

– Case 3: $q \in t^{\bullet}$. We have:

$$f(\nu(\sigma), t)_q \stackrel{(f)}{=} \left(upd(\nu(\sigma), t) \ominus \max_{p \in \bullet t} \nu(\sigma)_p \right)_q$$

$$\stackrel{(upd), (\ominus)}{=} \max\left(\max_{p \in \bullet t} \nu(\sigma)_p + \tau(t) - \max_{p \in \bullet t} \nu(\sigma)_p, 0 \right)$$

$$= \max(\tau(t), 0) = \tau(t)$$

$$= \max\left(\max_{p \in \bullet t} \mu(\sigma)_p + \tau(t) - \max_{p \in \bullet t} \mu(\sigma)_p, 0 \right)$$

$$\stackrel{(upd), (\ominus)}{=} \left(upd(\mu(\sigma), t) \ominus \max_{p \in \bullet t} \mu(\sigma)_p \right)_q$$

$$\stackrel{(\mu)}{=} \left(\mu(\sigma t) \ominus \max_{p \in \bullet t} \mu(\sigma)_p \right)_q \stackrel{(\nu)}{=} \nu(\sigma t)_q$$

- Case 4: $q \in {}^{\bullet}t \setminus t^{\bullet}$. Then $upd(\nu(\sigma), t)_q = \mu(\sigma t)_q = \bot$. We have:

$$\begin{split} f(\nu(\sigma),t)_q &\stackrel{(f)}{=} \left(upd(\nu(\sigma),t) \ominus \max_{p \in \bullet t} \nu(\sigma)_p \right)_q \\ &= \bot = \left(\mu(\sigma t) \ominus \max_{p \in \bullet t} \mu(\sigma)_p \right)_q \stackrel{(\nu)}{=} \nu(\sigma t)_q \end{split}$$

This concludes the proof of (2).

Finally, we show claim (8). Let $q \in P$. By the induction hypothesis, we have $\nu(\sigma') \in [H]_{\perp}^{P}$. We show $\nu(\sigma)_q = f(\nu(\sigma'), u) \in [H]_{\perp}$ by case distinction.

- Case 1: $q \notin \bullet u \cup u^{\bullet}$. We have:

$$\nu(\sigma)_q = f(\nu(\sigma'), u)_q = \left(upd(\nu(\sigma'), u) \ominus \max_{p \in \bullet u} \nu(\sigma')\right)_q$$
$$\stackrel{(upd)}{=} \left(\nu(\sigma') \ominus \max_{p \in \bullet u} \nu(\sigma')\right)_q \stackrel{(\ominus)}{\leq} \nu(\sigma')_q$$

As $\nu(\sigma)_q \leq \nu(\sigma')_q \in [H]_{\perp}$, we have $\nu(\sigma)_q \in [H]_{\perp}$. - Case 2: $q \in u^{\bullet}$. We have:

$$\nu(\sigma)_q \stackrel{(\nu)}{=} \left(\mu(\sigma) \ominus \max_{p \in \bullet_u} \mu(\sigma')_p \right)_q$$
$$\stackrel{(\mu)}{=} \max\left(\max_{p \in \bullet_u} \mu(\sigma')_p + \tau(t) - \max_{p \in \bullet_u} \mu(\sigma')_p, 0 \right)$$
$$= \max(\tau(t), 0) = \tau(t) \in H \subseteq [H]_\perp$$

Therefore $\max_{p \in P} Y_p \leq \max_{t \in T} \tau(t)$. - Case 3: $q \in {}^{\bullet}u \setminus u^{\bullet}$. Then $\nu(\sigma)_q = \bot \in [H]_{\bot}$.

This concludes the induction and the proof of the theorem.

A.5 Missing proofs of Section 5: Computing the expected time is #P-hard

Lemma 3. Let **PN** be a two-state stochastic PERT network and let $\mathcal{W}_{\mathbf{PN}}$ be its corresponding TPWN by the construction above. Then $ET_{\mathcal{W}_{\mathbf{PN}}} = \mathbb{E}(PD(\mathbf{PN}))$.

Proof. First, we fix a total topological order \leq on $V \cup E$ of **PN**, i.e. for $x, y \in V \cup E$, if $x \prec y$ then there is no path from y to x. Then fix a scheduler S for $MDP_{\mathcal{W}}$ that always chooses an enabled transition that is minimal w.r.t \leq when comparing the corresponding vertices or edges, i.e. for t_v the $v \in V$ and for $t_{e,0}$ or $t_{e,1}$ the $e \in E$. From now on consider the Markov chain $MDP_{\mathcal{W}}^S$.

Let $E = \{e_1, \ldots, e_n\}$ be the set of edges of the PERT network. A valuation of the random variables $\mathbf{X} = (X_{e_1}, \ldots, X_{e_n})$ is given by a vector $\mathbf{x} = (x_{e_1}, \ldots, x_{e_n}) \in \{0, 1\}^n$ and the probability of \mathbf{x} is given by $\Pr(\mathbf{X} = \mathbf{x}) = \prod_{i=1}^n \Pr(X_{e_i} = x_{e_i})$. Let the project duration of **PN** with the valuation \mathbf{x} be given by $PD(\mathbf{PN}, \mathbf{x}) = \max_{\pi \in \Pi} \sum_{e \in \pi} x_e$.

29

Claim. There is a bijective function $f : \{0,1\}^n \mapsto Paths^S$ such that for every $\boldsymbol{x} \in \{0,1\}^n$: (a) $\Pr(\boldsymbol{X} = \boldsymbol{x}) = Prob^S(f(\boldsymbol{x}))$, and (b) $PD(\mathbf{PN}, \boldsymbol{x}) = tm(\boldsymbol{o}, f(\boldsymbol{x}))$.

Proof of the claim. Let π be an infinite path in $MDP_{\mathcal{W}}^S$ starting at *i*. As the workflow net is sound, with probability 1 π eventually visits \boldsymbol{o} and then loops. In **PN**, since every vertex or node $x \in V \cup E$ is on a path from s to t, we have $s \leq x \leq t$. So for every $v \in V$, π contains t_v exactly once, and for every $e \in E$, π contains either $t_{e,0}$ or $t_{e,1}$, but not both. Denote the transition in π by t_e . By our choice of scheduler, we then have that for any $x, y \in V \cup E$, t_x appears before t_y in π if and only if $x \prec y$. So the order and positions of t_x, t_y is the same for all paths reaching \boldsymbol{o} , the paths only differ in the choice of t_e , i.e. in whether $t_e = t_{e,0}$ or $t_e = t_{e,1}$ holds. Further, for any combination of choices for each t_e , there is a path containing these transitions.

Define f such that $f(\mathbf{x}) = \pi$ iff π is the path such that for every edge $e \in E$, if $x_e = 0$, then π contains $t_{e,0}$, and if $x_e = 1$, then π contains $t_{e,1}$. By the argument above, f is bijective. We prove (a) and (b).

(a) For the probabilities of f(x) and x, we have:

 \boldsymbol{n}

$$\Pr(\mathbf{X} = \mathbf{x}) = \prod_{i=1}^{n} \Pr(X_{e_i} = x_{e_i}) = \prod_{e \in E} \Pr(X_e = x_e)$$

=
$$\prod_{\{e \in E | x_e = 0\}} \Pr(X_e = 0) \cdot \prod_{\{e \in E | x_e = 1\}} \Pr(X_e = 1)$$

=
$$\prod_{\{e \in E | x_e = 0\}} (1 - p_i) \cdot \prod_{\{e \in E | x_e = 1\}} p_i$$

=
$$\prod_{\{e \in E | t_{e,0} \in f(\mathbf{x})\}} (1 - p_e) \cdot \prod_{\{e \in E | t_{e,1} \in f(\mathbf{x})\}} p_e = \operatorname{Prob}^S(f(\mathbf{x}))$$

(b) We have $PD(\mathbf{PN}, \boldsymbol{x}) = \max_{\pi \in \Pi} \sum_{e \in \pi} x_e$, where Π is the set of paths from s to t. This value is defined by the longest path from s to t. For a directed acylic graph with source s and sink t, where each edge e has distance x_e , it is well known that the longest path from s to t is the value of y_t in the unique set $\{y_v \mid v \in V\}$ satisfying the equations:

$$\begin{array}{l} y_s = 0 \\ y_v = \max\left\{y_u + x_e \mid e = (u,v) \in E\right\} & \qquad \text{for every } v \in V \setminus \{s\} \end{array}$$

So we have $PD(\mathbf{PN}, \boldsymbol{x}) = y_t$. Let σ be the transition sequence corresponding to $f(\boldsymbol{x})$ in \mathcal{W} . We have $\boldsymbol{i} \xrightarrow{\sigma} \boldsymbol{o}$, and σ contains the transition t_v for each vertex $v \in V$ and one of $t_{e,0}$ or $t_{e,1}$ for each edge $e \in E$. As before, for every $e \in E$, denote by t_e the $t_{e,0}$ or $t_{e,1}$ occurring in σ .

Note that every place of \mathcal{W} becomes marked exactly once during the occurrence of σ . For any place $p \in P$, denote by tm(p) the time at which p becomes marked, as given by $\mu(\sigma')_p$ for the timestamp function μ and the prefix σ' of σ after which p becomes marked. Additionally, for any vertex $v \in V$, all places of the form [v, e] become marked at the same time. Denote this time by tm(v).

31

From the definition of the timestamp and time functions and the construction of \mathcal{W} , we have that for any vertex $v \in V \setminus \{s\}$ and for any edge $e = (u, v) \in E$

$$tm(v) = \max \{ tm([e, u]) \mid e = (u, v) \in E \}$$

$$tm([e, u]) = tm([u, e]) + \tau(t_e) = tm(u) + \tau(t_e)$$

which combined give us

$$tm(v) = \max \{ tm(u) + \tau(t_e) \mid e = (u, v) \in E \}$$

Further, we have tm(s) = tm(i) = 0, tm(o) = tm(t) and, by the definition of the function f, $\tau(t_e) = x_e$. This gives us the following set of equations:

$$tm(s) = 0$$

$$tm(v) = \max \{tm(u) + x_e \mid e = (u, v) \in E\}$$
for every $v \in V \setminus \{s\}$

These are exactly the same equations as for the project duration, so we necessarily have $tm(v) = y_v$ for any vertex $v \in V$.

Finally, for the time of $f(\boldsymbol{x})$, we have:

$$tm(\boldsymbol{o}, f(\boldsymbol{x})) = tm(\sigma) = \max_{p \in \boldsymbol{o}} \mu(\sigma)_p = \mu(\sigma)_o = tm(o) = tm(t) = y_t = PD(\mathbf{PN}, \boldsymbol{x})$$

This concludes the proof of the claim.

For the expected project duration, we have:

$$\mathbb{E}(PD(\mathbf{PN})) = \sum_{\boldsymbol{x} \in \{0,1\}^n} PD(\mathbf{PN}, \boldsymbol{x}) \cdot \Pr(\boldsymbol{X} = \boldsymbol{x})$$

For the expected time, as the net is sound and acyclic, we have:

$$ET_{\mathcal{W}_{\mathbf{PN}}} = ET_{\mathcal{W}_{\mathbf{PN}}}^{S} = ET_{\mathcal{W}_{\mathbf{PN}}}^{S}(\boldsymbol{o}) = \sum_{\pi \in Paths^{S}} tm(\boldsymbol{o}, \pi) \cdot Prob^{S}(\pi)$$

With the help of the function f of the claim, we get $ET_{\mathcal{W}_{\mathbf{PN}}} = \mathbb{E}(PD(\mathbf{PN}, \mathbf{X})).$

Replacing rational weights by weights 1 We now formally describe how to replace all rational weights p_e , $\overline{p_e}$ in $\mathcal{W}_{\mathbf{PN}}$ by weights 1. For each edge $e = (u, v) \in E$, apply the following construction:

- Remove the transitions $t_{e,0}$ and $t_{e,1}$.
- For each $1 \leq i \leq k$, add a place $q_{e,i}$.
- For each $1 \leq i \leq k$, add two transitions $a_{e,i}, b_{e,i}$, both with arcs from $q_{e,i}$, an arc from $a_{e,i}$ to [e, v], and if i < k, an arc from $b_{e,i}$ to q_{i+1} , otherwise an arc from $b_{e,i}$ to [e, v], Assign $w(a_{e,i}) = w(b_{e,i}) = 1$, $\tau(a_{e,i}) = p_i$ and $\tau(b_{e,i}) = 0$.
- Add a transition $a_{e,0}$ with an arc from [u, e] and, if $k \ge 1$, an arc to q_1 , otherwise an arc to [e, v]. Assign $w(a_{e,0}) = 1$ and $\tau(a_{u,0}) = p_0$.

We show that that above construction preserves the expected time.

Lemma 9. Let $\mathcal{W} = \mathcal{W}_{\mathbf{PN}}$ be a workflow net corresponding to a two-state stochastic PERT network \mathbf{PN} . Let \mathcal{W}' be the result of replacing every gadget of \mathcal{W} of the form described in Figure 3b by a gadget of the form described in Figure 3c, following the construction rules above. Then $ET_{\mathcal{W}'} = ET_{\mathcal{W}}$.

Proof. Let **N** be the subnet of \mathcal{W} from Figure 3b and **N'** be the corresponding subnet of \mathcal{W}' of the form from Figure 3c. We fix schedulers S, S' for $MDP_{\mathcal{W}}$ and $MDP_{\mathcal{W}'}$ that for each edge $e \in E$ choose transitions of e (i.e. $t_{e,0}, t_{e,1}, a_{e,i}, b_{e,i}$) consecutively before choosing any transition for a vertex v or another edge e'. It is easy to to see that in any path of $MDP_{\mathcal{W}}^S$ and $MDP_{\mathcal{W}'}^{S'}$, for each edge e = (u, v), whenever the first transition for e occurs, it moves the token from [u, e], then all transitions of e occur, and a token is placed into [e, v] without any other transitions in between.

We regard the subnets \mathbf{N}, \mathbf{N}' as workflow nets themselves with initial place i = [u, e] and final place o = [e, v]. It suffices to show that the time distributions for both nets are the same. In each net, we can choose a transition with time 1 at most once, therefore we only need to show that the probability of choosing a transition with time 1 is equal in \mathbf{N} and \mathbf{N}' .

In **N**, the probability of choosing $t_{e,1}$ is p_e . We assumed that $p_e = \sum_{i=0}^{k} 2^{-i} p_i$ for $p_i \in \{0, 1\}$. In **N**', the probability of choosing $a_{e,0}$ is $1 = 2^0$, and for $1 \le i \le k$, the probability of choosing $a_{e,i}$ is equal to 2^{-i} , as we need to choose all $b_{e,j}$ with j < i before, and then choose $a_{e,i}$ instead of $b_{e,i}$. For all i, we have $\tau(a_{e,i}) = 1$ iff $p_i = 1$. Therefore the total probability of choosing a transition with time 1 in **N**' is $\sum_{i=0}^{k} 2^{-i} p_i = p_e$.

Computing the expected time is #P-hard

Theorem 4. The following problem is #P-hard:

Given: A sound, acyclic and free-choice TPWN W where all transitions t satisfy w(t) = 1, $\tau(t) \in \{0, 1\}$ and $|(\bullet t)\bullet| \leq 2$, and an $\epsilon > 0$. **Compute**: A rational r such that $r - \epsilon < ET_W < r + \epsilon$.

Proof. In [17], it is only shown that computing $\mathbb{E}(PD(\mathbf{PN}))$ is #P-hard by using the results of [22]. However, it is easy to see that their construction also shows that computing an ϵ -approximation for $\mathbb{E}(PD(\mathbf{PN}))$ is #P-hard. In [22], the authors showed that given a graph G = (V, E), vertices $s, t \in V$, a rational pwith $0 \leq p \leq 1$ and an $\epsilon > 0$, it is #P-complete to compute a rational r such that $r - \epsilon < f(G, s, t; p) < r + \epsilon$, where f(G, s, t; p) is the reliability measure of the graph. In [17], the constructed two-state stochastic PERT network used to show #P-hardness satisfies $f(G, s, t; p) = \mathbb{E}(PD(\mathbf{PN})) - 2$.

Our constructed net $\mathcal{W}_{\mathbf{PN}}$ satisfies the constraints for the given TPWN, and by Lemma 3 and 9, it satisfies $ET_{\mathcal{W}_{\mathbf{PN}}} = \mathbb{E}(PD(\mathbf{PN}))$. Therefore it follows that it is also #P-hard to compute an ϵ -approximation for $ET_{\mathcal{W}_{\mathbf{PN}}}$, as this directly gives an ϵ -approximation for $f(G, s, t; p) = ET_{\mathcal{W}_{\mathbf{PN}}} - 2$.