# ATTENTION-AWARE GENERALIZED MEAN POOLING FOR IMAGE RETRIEVAL

Yinzheng Gu Chuanpeng Li

Video++ AI Lab, Jilian Technology Group, China

## ABSTRACT

arXiv:1811.00202v2 [cs.CV] 28 Jan 2019

It has been shown that image descriptors extracted by convolutional neural networks (CNNs) achieve remarkable results for retrieval problems. In this paper, we apply attention mechanism to CNN, which aims at enhancing more relevant features that correspond to important keypoints in the input image. The generated attention-aware features are then aggregated by the previous state-of-the-art generalized mean (GeM) pooling followed by normalization to produce a compact global descriptor, which can be efficiently compared to other image descriptors by the dot product. An extensive comparison of our proposed approach with state-of-the-art methods is performed on the new challenging ROxford5k and RParis6k retrieval benchmarks. Results indicate significant improvement over previous work. In particular, our attentionaware GeM (AGeM) descriptor outperforms state-of-the-art method on ROxford5k under the "Hard" evaluation protocal.

*Index Terms*— Convolutional Neural Networks, Image Retrieval, Attention-aware Generalized Mean Pooling

## 1. INTRODUCTION

In computer vision, the task of instance-level image retrieval aims at, given a query image, retrieving all images in a largescale database that contain the same object as the query. Traditionally, the best performing approaches relied on local invariant features such as SIFT [1] and aggregation strategies such as BoW [2], VLAD [3], or FV [4] built on top of these local features. The resulting representations are usually efficiently indexed and individually matched followed by a reranking stage.

Recently, methods based on convolutional neural networks (CNNs) have been advancing rapidly. As a first attempt, several works [5, 6, 7] proposed to use features extracted by fully connected layers and demonstrated satisfactory performance. However, state-of-the-art results were still obtained by non-CNN-based methods and convolutional layers were proposed as an alternative. These feature extractors possess the advantage that a compact representation of fixed length can be produced efficiently from an input image of any size and aspect ratio. Consequently, a series of papers have been written regarding various strategies to construct competitive image representations such as SPoC [8], CroW [9], MAC [10], or R-MAC [10] descriptors. These approaches, when combined with proper post-processing techniques, produced for the first time a system that competes or outperforms conventional methods based on local features.

Jinbin Xie

However, a major drawback of the above methods is that image descriptors were directly extracted using off-the-shelf models trained for the classification task. While being efficient, it became evident that the improvement gain was limited due to their lack of learning. The first fine-tuning approach for image retrieval was proposed by Babenko et al. [5] using a classification loss on a new set of landmark images better suited for the retrieval task. Later on, Gordo et al. [11] argued that the similarity measure being optimized should coincide with the one to be used during the final task. Building on the R-MAC pipeline, the deep image retrieval (DIR) network was trained end-to-end on a clean version of the Babenko dataset using a ranking loss. Concurrently, the work of Radenović et al. [12] dispensed the need of manual effort to collect/clean a large-scale dataset for training by exploiting the structure-from-motion (SfM) pipeline [13]. In addition, a novel generalized mean (GeM) pooling operation was introduced offering more performance boost over their previous work [14].

Insipired by the recent work of Wang et al. [15] which inserts attention modules into CNNs to improve performance in the classification task, we incorporate (soft) attention mechanism by considering a two-branch network: The main branch which, same as the above works, consists of the base architecture before the final pooling layer, and an attention branch which consists of additional layers applied to feature maps produced by various prior blocks in the base architecture in a feedforward manner. The outputs of the two branches are then combined together by the attention residual learning mechanism as in [15] to generate attention-aware features which are aggregated by the GeM operation to produce a compact image representation referred to as the attention-aware GeM (AGeM) descriptor. The additional attention branch is easily implementable, trainable via back-propagation, and adds only a small computational overhead.

The rest of this paper is organized as follows. In Section 2, we describe our proposed network architecture and introduce AGeM descriptor. In Section 3, we perform an extensive evaluation comparing various state-of-the-art methods in the literature. The paper concludes with Section 4.

### 2. PROPOSED METHOD

### 2.1. Network and Pooling

For our experiments, we choose ResNet-101 [16] as our CNN architecture. Given an input image, we take the feature maps produced by the last convolutional layer as output, which is of the form  $\mathcal{X} \in \mathbf{R}^{W \times H \times K}$ , where K denotes the number of channels. We always assume ReLU activation is applied. Denote by  $\mathcal{X}_k \in \mathbf{R}^{W \times H}$  the k-th feature map of  $\mathcal{X}$ , we apply a pooling operation to produce a number  $F_k$  representing  $\mathcal{X}_k$  so that the input image can be represented by the vector  $[F_1, \ldots, F_K]^T$ . This vector is then  $\ell^2$ -normalized so as to have unit norm.

Two of the simplest pooling methods are the average and max pooling operations corresponding to SPoC [8] and MAC [10] descriptors, respectively, which already achieve competitively good results on standard benchmarks. In order to further boost the performance, the generalized mean (GeM) pooling was used in [12] as a replacement, where the corresponding GeM descriptor is given by

$$[F_1^{(\text{GeM})}, \dots, F_K^{(\text{GeM})}]^{\mathrm{T}}, \quad F_k^{(\text{GeM})} = \left(\frac{1}{|\mathcal{X}_k|} \sum_{x \in \mathcal{X}_k} x^{p_k}\right)^{\frac{1}{p_k}},$$
(1)

which generalizes SPoC and MAC by taking  $p_k = 1$  and  $p_k \to \infty$ . More importantly, the GeM pooling is a differentiable operation, and hence the whole network can be trained in an end-to-end fashion.

In (1), there is a different pooling parameter  $p_k$  for each feature mep  $\mathcal{X}_k$ . However, one can also use a shared parameter p for all feature maps. Following [12], we adopt this simpler option as it achieves slightly better results. Finally, we have K = 2048 for ResNet-101 so that each of the aforementioned descriptors is a 2048-D compact image representation.

### 2.2. Attention-Aware GeM

We now describe the construction of our attention-aware GeM (AGeM) descriptor. Given an input image, the first block of the ResNet-101 architecture consists of a  $7 \times 7$  convolution followed by a  $3 \times 3$  max pooling to produce a feature activations output with channel size 64. Then there are four more residual blocks, denoted  $\{B_2, B_3, B_4, B_5\}$ , of  $1 \times 1$  and  $3 \times 3$  convolutional layers producing feature maps of the same size within each block. For  $i \in \{2, 3, 4, 5\}$ , denote by  $B_{i,j}$  the *j*-th residual unit of  $B_i$  and  $\mathcal{X}_{i,j}$  the feature maps produced by the last layer of  $B_{i,j}$ . Note that  $\mathcal{X}_{i,j}$  has channel size 256 (respectively, 512, 1024, and 2048) for i = 2 (respectively, 3, 4, and 5).

Our network architecture is made of two branches. First, there is the main branch which is exactly same as GeM before the final pooling layer that takes an input image and produces feature maps  $\chi_{5,3}$  from  $B_{5,3}$  of ResNet-101. For the attention branch, we add three attention units, denoted Att1, Att2\_1, and Att2\_2, which are applied to feature maps  $\mathcal{X}_{4,23}$ ,  $\mathcal{X}_{5,1}$ , and  $\mathcal{X}_{5,2}$  produced by  $B_{4,23}$ ,  $B_{5,1}$ , and  $B_{5,2}$ , respectively. The Att1 unit consists of four convolutional layers of kernel size  $3 \times 3$ ,  $3 \times 3$ ,  $1 \times 1$ , and  $1 \times 1$ , respectively, with stride 2 for the first layer and stride 1 for the rest. The output channel size is 1024, 512, 512, and 2048, respectively, for the four layers of Att1 and, moreover, each convolutional layer is followed by BN [17] and ReLU activation, except for the last layer which is activated by the sigmoid function instead. In contrast, both Att2\_1 and Att2\_2 consist of only one convolutional layer with kernel size  $1 \times 1$ , stride 1, and output channel size same as input channel size followed by sigmoid activation.

During the feedforward process, Att1 is applied to  $\mathcal{X}_{4,23}$ producing attention maps  $\mathcal{A}_{4,23}$ , which is then combined with  $\mathcal{X}_{5,1}$  by the Hadamard product (denoted  $\otimes$ ). Likewise, Att2\_1 is applied to  $\mathcal{A}_{4,23} \otimes \mathcal{X}_{5,1}$  producing  $\mathcal{A}_{5,1}$  and Att2\_2 is applied to  $\mathcal{A}_{5,1} \otimes \mathcal{X}_{5,2}$  producing  $\mathcal{A}_{5,2}$  as the output of the attention branch. The final output of the network applies attention residual learning as in [15] and produces feature maps  $\mathcal{X}$ given by  $\mathcal{X} = \mathcal{X}_{5,3} + \mathcal{A}_{5,2} \otimes \mathcal{X}_{5,3}$ , followed by GeM pooling and  $\ell^2$ -normalization forming a compact 2048-D vector as the AGeM descriptor of the input image. The overall architecture is illustrated in Figure 1.

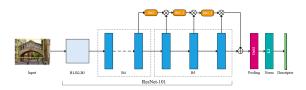


Fig. 1. A general overview of our proposed method.

#### 2.3. Loss Function and Whitening

In one of the very first fine-tuning approaches proposed by Babenko *et al.* [5], models pre-trained on the ImageNet dataset were re-trained on an external set of labelled landmark images using a classification loss. Later on, Gordo *et al.* [11] showed that the results could be further improved by using a three-stream triplet loss to learn image representations that are well-suited for the retrieval task. Related to that, there is the two-stream contrastive loss used by Radenović *et al.* in [14, 12] given by

$$L(i,j) = \begin{cases} \frac{1}{2} \|F(i) - F(j)\|^2, & Y(i,j) = 1\\ \frac{1}{2} (\max\{0, \tau - \|F(i) - F(j)\|\})^2, & Y(i,j) = 0 \end{cases}$$
(2)

where each training input consists of a pair of images (i, j)and a label  $Y(i, j) \in \{0, 1\}$  with Y(i, j) = 1 if i and j are matching and 0 otherwise, and  $\tau$  is a margin hyperparameter. Another important component one often adds to the design of a retrieval pipeline is the PCA and whitening of image descriptors. On one hand, Gordo *et al.* [11] proposed to append a fully connected layer (with bias) at the end of the network after the pooling layer so that PCA is learned together with the CNN. In contrast, Radenović *et al.* [14, 12] preferred to rather learn the discriminative whitening as a postprocessing step after the fine-tuning of the CNN is finished. Since our work is closely related to that of GeM, we shall use the contrastive loss to first optimize the CNN weights, and then perform the whitening transform using the available training pairs.

### 3. EXPERIMENTS

## 3.1. Preliminary Results

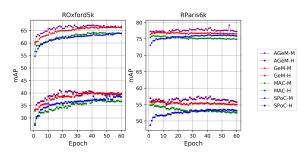
**Datasets.** For fair comparison, we will be using the same training set as [14, 12] which consists of around 120k images grouped into tuples, where each tuple consists of a query image, one hard positive image matching the query, and a pool of hard negative images. On the other hand, we test our method on the revised version of the Oxford5k [18] and Paris6k [19] retrieval benchmark datasets, referred to as ROxford5k and RParis6k [20], and evaluate according to the Medium and Hard protocals.

Implementation details. We use PyTorch [21] for finetuning the network. The weights of ResNet-101 are initialized by model pre-trained on the ImageNet dataset and the pooling parameter is initialized at p = 2.92. We use Adam [22] as optimizer with initial learning rate  $\ell_0 = 10^{-6}$ , exponential decay  $\ell_0 \exp(-0.01k)$  over epoch k, momentum 0.9, weight decay  $10^{-4}$ , and contrastive loss with margin 0.85. For p and attention layers, the initial learning rates are set to be  $10^{-5}$  and  $10^{-3}$ . Training is done for at most 60 epochs each containing 2,000 tuples with batch size 10. Every tuple consists of 1 query image, 1 positive image, and 5 negative images selected from a pool of 20,000 negative images. All images are resized so that the longer side has size 512 while keeping the original aspect ratio. The whole process takes about 30 hours on a single NVIDIA Tesla P100 GPU with 16 GB of memory.

**Multi-scale representation.** During test time, we resize the input images to 1,024 pixels in the longer side and adopt the multi-scale scheme by extracting descriptors at different scales with scaling factors 1,  $\frac{1}{\sqrt{2}}$ , and  $\frac{1}{2}$ . These descriptors are then combined into a single vector by average pooling followed by  $\ell^2$ -normalization. For GeM and AGeM descriptors, generalized mean pooling is used instead, where the pooling parameter is set to be the value learned during fine-tuning of the network.

In Figure 2, we present the evaluation results using our AGeM descriptors together with GeM, MAC, and SPoC descriptors on ROxford5k and RParis6k as training progresses.

All descriptors are accompanied by multi-scale representation and discriminative whitening learned on the training pairs. From the plots, we observe that AGeM and GeM outperform both MAC and SPoC from beginning until the end. In general, it appears that the best performance on ROxford5k occurs around the 40-th epoch, whereas for RParis6k the performance usually degrades in the second half of the training.



**Fig. 2.** Performance (mAP) comparison of AGeM, GeM, MAC, and SPoC descriptors on ROxford5k and RParis6k using Medium (-M) and Hard (-H) evaluation protocals.

## 3.2. Comparison with State-of-the-Art

**Query expansion.** The simplest form of query expansion (QE) [23] works as follows: Given a query image, an initial search is performed and the N top-ranked images are retrieved. The descriptors of these N images are then combined with the descriptor of the original image by average aggregation. We refer to this as average QE (AQE).

**Database augmentation.** Like QE, one can also apply the same technique on the database side by replacing every image descriptor by a combination of itself and the descriptors of its closest neighbors. This strategy is known as database augmentation (DBA) [24, 25, 11].

In Figure 3, we evaluate the effects of AQE and DBA with respect to the number of neighbors. We observe that 2 seems to be the best number for DBA regardless of the dataset or evaluation protocal. As for QE, we suggest choosing a small number of neighbors (*i.e.* 1 or 2) for the ROxford5k and a large number of neighbors (*i.e.* 40 or 50) for the RParis6k.

Weighted QE and DBA. In AQE, all retrieved images have equal weight when contributing to the combined descriptor. As an alternative,  $\alpha$ QE was introduced in [12] where for a query image q, the weight assigned to a top-ranked image i is given by  $(F(q)^{T}F(i))^{\alpha}$ . Likewise, one can also adopt a similar weighting scheme for DBA, which we refer to as  $\beta$ DBA.

In Figure 4, we evaluate the effects of the exponents  $\alpha$  and  $\beta$  used in the weights of QE and DBA. Based on the curves in Figure 4, we settle for  $\beta = 1$  and, perhaps surprisingly,  $\alpha = 0$ , *i.e.* when  $\beta$ DBA is used, the best complement on the query side happens to be AQE.

Method	ROxf-M	ROxf-H	RPar-M	RPar-H
<sup>†</sup> DIR	60.9	32.4	78.9	59.4
<sup>†</sup> GeM (MatConvNet)	64.7	38.5	77.2	56.3
<sup>†</sup> GeM (PyTorch)	65.3	40.0	76.6	55.2
* SPoC	63.8	38.8	76.1	53.4
* MAC	64.0	37.0	75.4	53.3
*GeM	66.4	40.1	76.8	55.5
AGeM	67.0	40.7	78.1	57.3
<sup>†</sup> DIR + $\alpha$ QE	64.8	36.8	82.7	65.7
<sup>†</sup> DIR + DFS	69.0	44.7	89.5	80.0
$^{\dagger}$ GeM + $\alpha$ QE	67.2	40.8	80.7	61.8
$^{\dagger}$ GeM + DFS	69.8	40.5	88.9	78.5
$*$ SPoC + $\alpha$ QE	69.5	44.2	84.0	65.7
* SPoC + DFS	63.8	38.8	86.4	73.1
$^{\star}MAC + \alpha QE$	70.5	42.9	85.3	68.3
*MAC + DFS	76.2	51.1	88.6	79.5
$*$ GeM + $\alpha$ QE	71.6	45.7	85.7	69.2
*GeM + DFS	78.4	54.0	88.5	78.8
AGeM + DBA + QE	73.6	50.8	87.7	72.5
$AGeM + \beta DBA + \alpha QE$	76.0	53.1	88.5	74.9
AGeM + DFS	79.7	55.8	89.6	80.5
AGeM + $\beta$ DBA + $\alpha$ QE + DFS	79.4	58.4	91.3	82.1
<sup>†</sup> HesAff-rSIFT-ASMK <sup>*</sup> + SP $\rightarrow$ DIR + DFS	80.2	54.8	92.5	84.0
<sup>†</sup> HesAff-rSIFT-ASMK <sup>*</sup> + SP $\rightarrow$ GeM + DFS	79.1	52.7	91.0	81.0
<sup>†</sup> DELF-ASMK <sup>*</sup> + SP $\rightarrow$ DIR + DFS	75.0	48.3	90.5	81.2

**Table 1.** Performance (mAP) evaluation on ROxford5k and RParis6k using Medium (-M) and Hard (-H) evaluation protocols. For methods other than AGeM,  $\dagger$  denotes results from the original papers whereas  $\star$  represents our reproduction using publicly available source codes.

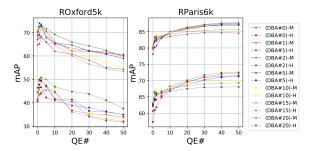
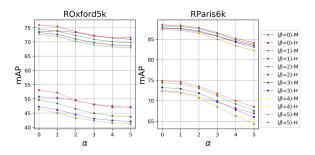


Fig. 3. mAP as a function of # of neighbors used for AQE for different values of # of neighbors used for DBA.

In Table 1, we compare our proposed method against state-of-the-art. The top and middle sections correspond to methods without and with post-processing techniques, respectively, where DFS refers to the diffusion method from [26]. One unusual observation we make is that there seems to be a non-trivial discrepancy on ROxford5k between our own implementation of GeM with DFS compared to results reported by the authors in Table 5 of [20]. The bottom section reports the previous state-of-the-art performance taken from Table 5 of [20], which is not directly comparable to ours since the results are achieved by first obtaining a verified list of relevant images using local features (with methods from [27, 25, 28, 29, 18]) and then starting the global-CNN-feature method from the geometrically verified images. However, even in this case, our single-method approach outperforms



**Fig. 4**. mAP as a function of  $\alpha$  for different values of  $\beta$ .

two of the three combinations and is on par with the last one.

## 4. CONCLUSIONS

In this work, we have presented an effective method to incorporate attention mechanism with CNNs for image retrieval. The proposed approach generates attention-aware features which are then combined with GeM pooling to produce a compact global descriptor with minimal overhead. The whole network can be trained end-to-end efficiently providing a substantial boost in retrieval accuracy on the challenging ROxford5k and RParis6k benchmark datasets. The result achieved by our approach outperforms or is competitive even with complex time-consuming state-of-the-art methods based on local features and spatial verification.

### 5. REFERENCES

- [1] D. Lowe, "Distinctive image features from scaleinvariant keypoints," in *IJCV*, 2004.
- [2] J. Sivic and A. Zisserman, "Video google: A text retrieval approach to object matching in videos," in *ICCV*, 2003.
- [3] H. Jégou, M. Douze, C. Schmid, and P. Pérez, "Aggregating local descriptors into a compact image representation," in *CVPR*, 2010.
- [4] F. Perronnin, Y. Liu, J. Sánchez, and H. Poirier, "Largescale image retrieval with compressed fisher vectors," in *CVPR*, 2010.
- [5] A. Babenko, A. Slesarev, A. Chigorin, and V. Lempitsky, "Neural codes for image retrieval," in ECCV, 2014.
- [6] A. Razavian, H. Azizpour, J. Sullivan, and S. Carlsson, "Cnn features off-the-shelf: An astounding baseline for recognition," in *CVPR*, 2014.
- [7] Y. Gong, L. Wang, R. Guo, and S. Lazebnik, "Multiscale orderless pooling of deep convolutional activation features," in *ECCV*, 2014.
- [8] A. Babenko and V. Lempitsky, "Aggregating deep convolutional features for image retrieval," in *ICCV*, 2015.
- [9] Y. Kalantidis, C. Mellina, and S. Osindero, "Crossdimensional weighting for aggregated deep convolutional features," in *ECCV*, 2016.
- [10] G. Tolias, R. Sicre, and H. Jégou, "Particular object retrieval with integral max-pooling of cnn activations," in *ICLR*, 2016.
- [11] A. Gordo, J. Almazan, J. Revaud, and D. Larlus, "Endto-end learning of deep visual representations for image retrieval," in *IJCV*, 2017.
- [12] F. Radenović, G. Tolias, and O. Chum, "Fine-tuning cnn image retrieval with no human annotation," in *TPAMI*, 2018.
- [13] J. Schonberger, F. Radenović, O. Chum, and J.-M. Frahm, "From single image query to detailed 3d reconstruction," in *CVPR*, 2015.
- [14] F. Radenović, G. Tolias, and O. Chum, "Cnn image retrieval learns from bow: Unsupervised fine-tuning with hard examples," in *ECCV*, 2016.
- [15] F. Wang, M. Jiang, C. Qian, S. Yang, C. Li, H. Zhang, X. Wang, and X. Tang, "Residual attention network for image classification," in *CVPR*, 2017.

- [16] K. He, X. Zhang, S. Ren, and J. Sun, "Deep residual learning for image recognition," in CVPR, 2016.
- [17] S. Ioffe and C. Szegedy, "Batch normalization: Accelerating deep network training by reducing internal covariance shift," in *ICML*, 2015.
- [18] J. Philbin, O. Chum, M. Isard, J. Sivic, and A. Zisserman, "Object retrieval with large vocabularies and fast spatial matching," in *CVPR*, 2007.
- [19] J. Philbin, O. Chum, M. Isard, J. Sivic, and A. Zisserman, "Lost in quantization: Improving particular object retrieval in large scale image databases," in *CVPR*, 2008.
- [20] F. Radenović, A. Iscen, G. Tolias, Y. Avrithis, and O. Chum, "Revisiting oxford and paris: Large-scale image retrieval benchmarking," in *CVPR*, 2018.
- [21] A. Paszke, S. Gross, S. Chintala, G. Chanan, E. Yang, Z. DeVito, Z. Lin, A. Desmaison, L. Antiga, and A. Lerer, "Automatic differentiation in pytorch," in *NIPS*, 2017.
- [22] D. Kingma and J. Ba, "Adam: A method for stochastic optimization," in *ICLR*, 2015.
- [23] O. Chum, J. Philbin, J. Sivic, M. Isard, and A. Zisserman, "Total recall: Automatic query expansion with a generative feature model for object retrieval," in *ICCV*, 2007.
- [24] P. Turcot and D. Lowe, "Better matching with fewer features: The selection of useful features in large database recognition problems," in *ICCV*, 2009.
- [25] R. Arandjelović and A. Zisserman, "Three things everyone should know to improve object retrieval," in *CVPR*, 2012.
- [26] A. Iscen, G. Tolias, Y. Avrithis, T. Furon, and O. Chum, "Efficient diffusion on region manifolds: Recovering small objects with compact cnn representations," in *CVPR*, 2017.
- [27] M. Perdoch, O. Chum, and J. Matas, "Efficient representation of local geometry for large scale objet retrieval," in *CVPR*, 2009.
- [28] G. Tolias, Y. Avrithis, and H. Jégou, "Image search with selective match kernels: Aggregation across single and multiple images," in *IJCV*, 2015.
- [29] H. Noh, A. Araujo, J. Sim, T. Weyand, and B. Han, "Large-scale image retrieval with attentive deep local features," in *ICCV*, 2017.