A defensive marginal particle filtering method for data assimilation*

Linjie Wen[†], Jianggi Wu[†], Linjun Lu[‡], and Jinglai Li[§]

Abstract. Particle filtering (PF) is an often used method to estimate the states of dynamical systems. A major limitation of the standard PF method is that the dimensionality of the state space increases as the time proceeds and eventually may cause degeneracy of the algorithm. A possible approach to alleviate the degeneracy issue is to compute the marginal posterior distribution at each time step, which leads to the so-called marginal PF method. A key issue in the marginal PF method is to construct a good sampling distribution in the marginal space. When the posterior distribution is close to Gaussian, the Ensemble Kalman filter (EnKF) method can usually provide a good sampling distribution; however the EnKF approximation may fail completely when the posterior is strongly non-Gaussian. In this work we propose a defensive marginal PF (DMPF) algorithm which constructs a sampling distribution in the marginal space by combining the standard PF and the EnKF approximation using a multiple importance sampling (MIS) scheme. An important feature of the proposed algorithm is that it can automatically adjust the relative weight of the PF and the EnKF components in the MIS scheme in each step, according to how non-Gaussian the posterior is. With numerical examples we demonstrate that the proposed method can perform well regardless of whether the posteriors can be well approximated by Gaussian.

Key words. Data assimilation, defensive importance sampling, ensemble Kalman filter, marginal particle filtering, particle filtering.

AMS subject classifications. 62F15, 65C05

1. Introduction. Assimilation of data into mathematical models is an essential task in many fields of science and engineering, ranging from meteorology [12] to robotics [31]. Simply speaking, data assimilation is to estimate the optimal prediction based on both the output of the mathematical model, which is only an approximation of the real-world system, and the observations that are subject to measurement noise [19]. The Kalman filter(KF) type of methods, which are based on linear control theory and optimization are a popular tool for data assimilation problems. Unfortunately, it is usually challenging to apply such methods to nonlinear systems, as they often require some linearization or approximation processes, e.g. the extended Kalman filter [16] or the ensemble Kalman filter [10]. Sometimes these methods can even fail [18, 28] when strong nonlinearity is present.

On the other hand, the sequential Monte Carlo (SMC) method (see e.g., [2]), also known as particle filtering (PF), can deal with problems with strongly nonlinear models, without any linearization or approximation. The basic idea of PF is the following. Suppose that the mathematical model is a nonlinear stochastic dynamical system (more details about the

^{*}Submitted to the editors DATE.

Funding: This work was supported by the NSFC under grant number 11301337 and 5150080805.

[†]School of Mathematical Sciences and Institute of Natural Sciences, Shanghai Jiao Tong University, 800 Dongchuan Rd, Shanghai 200240, China.

[‡]Corresponding author, School of Naval Architecture, Ocean and Civil Engineering, Shanghai Jiao Tong University, Shanghai 200240, China linjunlu@sjtu.edu.cn.

[§]Corresponding author, Department of Mathematical Sciences, University of Liverpool, Liverpool, UK jinglai.li@liverpool.ac.uk.

mathematical model are provided in Section 2.1 with the specific formulation of the model given by Eqs. (2.1)), and our goal is to estimate the hidden states $\{\mathbf{u}_t\}_{t=0}^T$ of the system from noisy partial observations $\{\mathbf{y}_t\}_{t=0}^T$ of the system. This can be done with the so-called Bayes filter (also known as the optimal filter), where the posterior probability density function (PDF) of the hidden states is estimated by the Bayes' rule recursively [8]. As the posterior distribution usually does not admit an analytical form, the PF method approximates the posterior distribution with Monte Carlo sampling (hence its name SMC). That is, PF employs a number of independent random realizations called particles, sampled directly from the state space, to represent the posterior probability: namely, at each time t, the method first generates particles and then updates the weight of each particle according to the observations \mathbf{y}_t . For further discussions on the PF method and its applications, we refer to [2, 3, 9, 5] and the references therein.

The PF method in its very basic form can be understood as drawing weighted samples according to the joint distribution $\pi(\mathbf{u}_{0:T}|\mathbf{y}_{0:T})$ using the importance sampling (IS) technique. When T is large, the method thus performs IS simulations in a high-dimensional state space, which may result in degeneracy of the particles (the IS weights becoming zero for all but one particle) [9]. On the other hand, often in practice one is only interested in the marginal distribution $\pi(\mathbf{u}_t|\mathbf{y}_{0:t})$, which implies that it is unnecessary to sample the high-dimensional joint distribution $\pi(\mathbf{u}_{0:T}|\mathbf{y}_{0:T})$. Instead, one can perform IS only in the marginal space of $\pi(\mathbf{u}_t|\mathbf{y}_{0:t})$, and based on this idea, a method called marginal particle filter (MPF) was proposed in [17] to alleviate the degeneracy issue. The method later has found applications in the estimation of filter derivative [27] and robot localization [23]. A key in the MPF method is to construct an IS or proposal distribution that can approximate well the marginal posterior $\pi(\mathbf{u}_t|\mathbf{y}_{0:t})$ at each time step. One very natural idea is to construct the proposal distribution using the ensemble Kalman filter (EnKF). The basic idea behind EnKF is to assume the posterior distribution at each step follows a Gaussian distribution with the mean and covariance estimated from samples, and then update the samples according to the Kalman filter formulation. We emphasize here that, the difference between a direct use of EnKF and using it as an proposal in a PF/SMC scheme is that the SMC scheme can correct for the bias in the EnKF particles (due to the Gaussian approximation) by assigning an IS weight to each particle. The idea of using the EnKF approximation as a proposal distribution in PF is not new: for example, it has been used in [26] to construct an independent sequential IS distribution in the PF framework, and later its use in the MPF scheme is discussed in [24]. A limitation of the EnKF based proposal distribution is that (just like the EnKF method itself) it may result in extremely poor estimates or even fail completely (see the example in Section 4.1) when the posterior is strongly non-Gaussian; unfortunately it is almost impossible to know whether the posteriors are close to Gaussian in advance. The main contribution of the work is to propose defensive scheme to prevent such a failure of the estimation: it can automatically adjust between a proposal based on the EnKF approximation and a standard PF proposal, and as a result, the proposed algorithm may perform well regardless of whether the posteriors are close to Gaussian. Specifically our defensive scheme combines the EnKF based proposal and the standard PF proposal using the multiple IS method (also known as the deterministic mixture). In fact, combing several different IS distributions using multiple IS [32] to prevent the risk of failure of a single IS distribution is a very popular safeguard measure in the IS literature, e.g., [14, 25, 7], and the use of MPF here makes it possible to implement the method in the filtering problems. A key issue in the multiple IS method is to determine the weight of each component (in the present setting the two components are EnKF and PF respectively). Ideally at each time step we want the method to choose the EnKF approximation if the posterior distribution is close to Gaussian and the standard PF otherwise. To achieve this goal, we here provide an algorithm that can automatically determine the relative weight between the EnKF and the PF components by minimizing the variance of the resulting IS weight. Finally it is important to note that the proposed defensive MPF scheme does not depend on the EnKF approximation, and it can be used with any proposal distribution constructed in the marginal space.

The rest of the paper is arranged as follows. In Section 2, we first introduce the basic setup of the filtering problem of dynamical models and then discuss the standard PF and EnKF methods for solving this type of problems. In Section 3, we present in detail our defensive MPF method. Numerical examples are provided in Section 4 to compare the performance of the proposed method and the existing ones, and finally Section 5 offers some concluding remarks.

- **2.** The PF and the EnKF methods. We give a brief overview of the formulation of the PF and the EnKF methods in this section.
 - **2.1.** The problem seteup. We consider the filtering problem in a generic form:

(2.1a)
$$\mathbf{u}_t \sim f_t(\cdot|\mathbf{u}_{t-1}), \quad \mathbf{u}_0 \sim \pi_0(\mathbf{u}_0),$$

$$\mathbf{y}_t = H_t \mathbf{u}_t + \boldsymbol{\eta}_t,$$

where $\mathbf{u}_t \in \mathbb{R}^{n_u}$ denotes the state vector at time t, $\mathbf{y}_t \in \mathbb{R}^{n_v}$ is the observed data at time t, $f_t(\cdot|\mathbf{u}_{t-1})$ is the distribution of \mathbf{u}_t conditional on \mathbf{u}_{t-1} , H_t , a $n_v \times n_u$ matrix, is the observation operator at time t, and η_t is the observation noise. In this work, we shall assume that the observation noise η_t is Gaussian and the noise at different time steps is independent from each other. In a filtering problem, the observation \mathbf{y}_t arrives sequentially in time and the goal is to estimate the true state \mathbf{u}_t , based on the prediction by (2.1a) and the measurement (2.1b). Finally we emphasize here that the dynamic model (2.1a) is Markovian, in that any future \mathbf{u}_{t+1} is independent of the past given the present \mathbf{u}_t , and the observation \mathbf{y}_{t+1} is independent from $\mathbf{y}_{0:t}$ conditional on \mathbf{u}_t :

(2.2)
$$\pi(\mathbf{u}_{t+1}|\mathbf{u}_{0:t},\mathbf{y}_{0:t}) = \pi(\mathbf{u}_{t+1}|\mathbf{u}_{t}), \text{ and } \pi(\mathbf{y}_{t+1}|\mathbf{u}_{0:t+1},\mathbf{y}_{0:t}) = \pi(\mathbf{y}_{t+1}|\mathbf{u}_{t+1}),$$

which will be used in the derivation of the PF method. Note here that throughout this paper we use π as a generic notation of probabilistic distribution, the actual meaning of which is specified by its arguments.

2.2. The particle filter. In general, we can formulate the filtering problem in a Bayesian inference framework: i.e., we try to infer state parameters $\mathbf{u}_{0:T}$ from data $\mathbf{y}_{0:T}$ for some positive integer T, and ideally we can compute the posterior distribution using the Bayes' formula:

$$\pi(\mathbf{u}_{0:T}|\mathbf{y}_{0:T}) = \frac{\pi(\mathbf{y}_{0:T}|\mathbf{u}_{0:T})\pi(\mathbf{u}_{0:T})}{\pi(\mathbf{y}_{0:T})}.$$

The PF (or SMC) method allows to generate (weighted) samples, called particles, from the posterior distribution $\pi(\mathbf{u}_{0:T}|\mathbf{y}_{0:T})$, which can be used to evaluate any quantities of interest associated with the posterior $\pi(\mathbf{u}_{0:T}|\mathbf{y}_{0:T})$.

We now give a brief overview of the PF method, and it is easier to start with a standard MC estimation. Suppose that there is a real-valued function $h(\cdot): \mathbf{R}^{T \times n_u} \to R$ and we are interested in the expectation

$$I = \mathbb{E}_{u_{0:T}|y_{0:T}}[h(\mathbf{u}_{0:T})] = \int h(\mathbf{u}_{0:T})\pi(\mathbf{u}_{0:T}|\mathbf{y}_{0:T})d\mathbf{u}_{0:T}$$

which can be estimated with a MC estimator:

$$\hat{I} = \frac{1}{M} \sum_{m=1}^{M} h(\mathbf{u}_{0:T}^m),$$

where $\{\mathbf{u}_{0:T}^m\}_{m=1}^M$ are samples drawn from $\pi(\mathbf{u}_{0:T}|\mathbf{y}_{0:T})$. It should be clear that the MC estimator \hat{I} is an unbiased estimator of I. In many practical problems, drawing samples from the target distribution $\pi(\mathbf{u}_{0:T}|\mathbf{y}_{0:T})$ can be a challenging task, and in this case, we can use the technique of IS. The IS method introduces an importance distribution $q_t(\mathbf{u}_{0:T})$ and rewrites

$$I = \int h(\mathbf{u}_{0:T})\pi(\mathbf{u}_{0:T}|\mathbf{y}_{0:T})d\mathbf{u}_n = \int h(\mathbf{u}_{0:T})w(\mathbf{u}_{0:T})q(\mathbf{u}_t|\mathbf{y}_{0:T})d\mathbf{u}_t$$

with $w_t(\mathbf{u}_{0:T}) = \pi(\mathbf{u}_{0:T}|\mathbf{y}_{0:T})/q_t(\mathbf{u}_{0:T})$ is the IS weight. It yields directly an IS estimator of I:

$$\hat{I}_{IS} = \frac{1}{M} \sum_{m=1}^{M} h(\mathbf{u}_{0:T}^{m}) w(\mathbf{u}_{0:T}^{m}),$$

where the samples $\{\mathbf{u}_{0:T}^m\}_{m=1}^M$ are drawn from the importance distribution $q_t(\mathbf{u}_{0:T})$, and it can also be verified that the IS estimator is also an unbiased one for I. The IS requires to generate samples from $q(\mathbf{u}_{0:T})$ and to draw the joint sample $\mathbf{u}_{0:T}$ from a joint distribution $q(\mathbf{u}_{0:T})$. Using the Markovian property in Eq. (2.2), we can write the posterior distribution $\pi(\mathbf{u}_{0:T}|\mathbf{y}_{0:T})$ in the form of

(2.3)
$$\pi(\mathbf{u}_{0:T}|\mathbf{y}_{0:T}) = \frac{1}{Z_T}\pi(\mathbf{y}_0|\mathbf{u}_0)\pi(\mathbf{u}_0)\prod_{t=1}^T \pi(\mathbf{y}_t|\mathbf{u}_t)\pi(\mathbf{u}_t|\mathbf{u}_{t-1}),$$

where Z_T is the normalization constant. Similarly, we can also assume that the importance distribution $q(\mathbf{u}_{0:T})$ is also given in such a sequential form:

$$q(\mathbf{u}_{0:T}) = q_0(\mathbf{u}_0) \prod_{t=1}^{T} q_t(\mathbf{u}_t | \mathbf{u}_{t-1}),$$

and the resulting IS weight function is

(2.4)
$$w_0(\mathbf{u}_0) = \frac{\pi(\mathbf{y}_0|\mathbf{u}_0)\pi(\mathbf{u}_0)}{q_0(\mathbf{u}_0)},$$

and

(2.5)
$$w_T(\mathbf{u}_{0:T}) = \frac{1}{Z_T} w_0(\mathbf{u}_0) \prod_{t=1}^T \alpha_t(\mathbf{u}_{0:t}),$$

for t > 0, where α_t is the incremental weight function:

(2.6)
$$\alpha_t(\mathbf{u}_{0:t}) = \frac{\pi(\mathbf{y}_t|\mathbf{u}_t)\pi(\mathbf{u}_t|\mathbf{u}_{t-1})}{q_t(\mathbf{u}_t|\mathbf{u}_{t-1})}.$$

We note that, in the formulation above, we do not have the knowledge of the normalization constant Z_T . In the implementation, however, we can simply set the normalization constant to be 1, and renormalize the weights computed. Namely, suppose that we draw a set of samples $\{\mathbf{u}_{0:T}^m\}_{m=1}^M$ from the IS distribution $q(\mathbf{u}_{0:T})$, and we compute the weights $\{w_T^m\}_{m=1}^M$ of the samples using Eqs. (2.4)-(2.6) (and taking $Z_T = 1$), and then renormalize the weights as,

(2.7)
$$W_T^m = \frac{w_T^m}{\sum_{m'=1}^M w_T^{m'}}.$$

The PF algorithm performs the procedure described above in a recursive manner:

Algorithm 2.1 The PF algorithm

- 1. At t = 0, sample $\{\mathbf{u}_0^m\}_{m=0}^M \sim q_0(\mathbf{u}_0)$, and compute $\{w_0^m = w_0(\mathbf{u}_0^m)\}_{m=1}^M$ using Eq (2.4); renormalize the weights: $W_0^m = \frac{1}{\sum_{m'=1}^M w_0^{m'}} w_0^m$.
- 2. At t > 1:
- 3. prediction step: for each m = 1...M, draw $\mathbf{u}_t^m \sim q_t(\mathbf{u}_t|\mathbf{u}_{t-1}^m)$;
- 4. updating step: for each m=1...M, compute the incremental function α_t^m from Eq. (2.6); update the weights $w_t^m=\alpha_t^m w_{t-1}^m$, and renormalize them as $W_t^m=\frac{1}{\sum_{m'=1}^M w_t^{m'}}w_t^m$ for each m=1...M.

In the standard PF method, one simply takes $q_0(\mathbf{u}_0) = \pi(\mathbf{u}_0)$ and

$$q_t(\mathbf{u}_t|\mathbf{u}_{t-1}) = \pi(\mathbf{u}_t|\mathbf{u}_{t-1}),$$

and as a result, $w_0 = \pi(\mathbf{y}_0|\mathbf{u}_0)$, and the incremental weight function becomes

(2.8)
$$\alpha_t(\mathbf{u}_{0:t}) = \pi(\mathbf{y}_t|\mathbf{u}_t).$$

In the PF algorithm, the variance of the importance weight $w_t(\mathbf{u}_{0:t})$ will increase over time, and thus as the time t increases, the IS weights will become negligibly small for all but one sample, an issue known as particle degeneracy. To address the issue, a resampling step is often performed to obtain a set of equally weighted particles, the procedure of which can be found in, for example, [2, 9].

2.3. The ensemble Kalman filter. We now discuss the EnKF method which computes a Gaussian approximation of the posterior distribution $\pi(\mathbf{u}_t|\mathbf{y}_{0:t})$. For simplicity we assume that the observation operator H_t is linear and the observation noise η_t is Gaussian (these assumptions can be relaxed). Now suppose that at time t, the observation noise is $\eta_t \sim N(0, R_t)$ and the prior $\pi(\mathbf{u}_t|\mathbf{y}_{0:t-1})$ can be approximated by a Gaussian distribution with mean $\tilde{\mu}_t$ and covariance $\tilde{\Sigma}_t$. It follows that the posterior distribution $\pi(\mathbf{u}_t|\mathbf{y}_{0:t})$ is also Gaussian and its mean and covariance can be obtained analytically:

(2.9)
$$\boldsymbol{\mu}_t = \tilde{\boldsymbol{\mu}}_t + K_t(\mathbf{y}_t - H_t \tilde{\boldsymbol{\mu}}_t), \quad \Sigma_t = (I - K_t H_t) \tilde{\Sigma}_t,$$

where I is the identity matrix and

(2.10)
$$K_t = \tilde{\Sigma}_t H_t^T (H_t \tilde{\Sigma}_t H_t^T + R_t)^{-1}$$

is the so-called Kalman gain matrix. Moreover, when the prior $\pi(\mathbf{u}_t|\mathbf{y}_{0:t-1})$ is exactly Gaussian, this formulation becomes the standard Kalman filter.

In the EnKF method, one avoids computing the mean and the covariance directly in each step. Instead, both the prior and the posterior distributions are represented with a set of samples, known as an ensemble. Specifically, let $\{\tilde{\mathbf{u}}_t^m\}_{m=1}^M$ be a set of samples drawn from the prior distribution $\pi(\mathbf{u}_t|\mathbf{y}_{0:t-1})$, and we shall compute a Gaussian approximation of $\pi(\mathbf{u}_t|\mathbf{y}_{0:t-1})$ from the samples. Namely we estimate the mean and the covariance of $\pi(\mathbf{u}_t|\mathbf{y}_{0:t-1})$ from the samples:

(2.11)
$$\tilde{\boldsymbol{\mu}}_t = \frac{1}{M} \sum_{m=1}^M \tilde{\mathbf{u}}_t^m, \quad \tilde{\Sigma}_t = \frac{1}{M-1} \sum_{m=1}^M (\tilde{\mathbf{u}}_t^m - \tilde{\boldsymbol{\mu}}_t) (\tilde{\mathbf{u}}_t^m - \tilde{\boldsymbol{\mu}}_t)^T,$$

and as is mentioned earlier, the prior distribution $\pi(\mathbf{u}_t|\mathbf{y}_{0:t-1})$ can be approximated by $N(\tilde{\mu}_t, \tilde{\Sigma}_t)$. It is not hard to see that the posterior distribution is also Gaussian with mean μ_t and covariance Σ_t given by Eq. (2.9). Moreover it can be verified that the samples

(2.12)
$$\mathbf{u}_t^m = \tilde{\mathbf{u}}_t^m + K_t(\mathbf{y}_t - (H_t \tilde{\mathbf{u}}_t^m + \boldsymbol{\eta}_t^m)), \quad \boldsymbol{\eta}_t^m \sim N(0, R_t),$$

follow the distribution $N(\boldsymbol{\mu}_t, \Sigma_t)$, provided that $\tilde{u}_t^m \sim N(\tilde{\boldsymbol{\mu}}_t, \tilde{\Sigma}_t)$ for all m = 1...M. That is, $\{\mathbf{u}_{t-1}^m\}_{m=1}^M$ is the (posterior) ensemble at step t. Given the ensemble $\{\mathbf{u}_{t-1}^m\}_{m=1}^M$ at time t-1, the EnKF algorithm performs the following two steps at time t:

- prediction step: for each m = 1...M, draw $\tilde{\mathbf{u}}_t^m = f_t(\tilde{\mathbf{u}}_t|\mathbf{u}_{t-1}^m) + \epsilon_t^m$;
- updating step: for each m = 1...M, compute $\mathbf{u}_t^m = \tilde{\mathbf{u}}_t^m + K_t(\mathbf{y}_t H_t\tilde{\mathbf{u}}_t^m \eta_t^m)$.

Finally we should note that, as the dynamical model is generally nonlinear, the EnKF method can only provide an approximation of the true posterior distribution, no matter how large the sample size is, which is major limitation of the method.

3. The defensive marginal PF algorithm.

3.1. The marginal particle filter. As is discussed in Section 2.2, the standard PF method aims to perform IS for the joint posterior distribution $\pi(\mathbf{u}_{0:t}|\mathbf{y}_{0:t})$, where the dimensionality of the state space grows as t increases. On the other hand, in many practical filtering problems,

one is often only interested in the marginal posterior distribution at each step, $\pi(\mathbf{u}_t|\mathbf{y}_{0:t})$, rather than the whole joint distribution. This then yields a simple idea: if we perform IS in the marginal space, the dimensionality of the problem is thus fixed and much smaller than that of the joint parameter space. For any time t, suppose that there is a function defined on the marginal space: $h_t: R^{n_u} \to R$, and we are interested in the posterior expectation of $h_t(\mathbf{u}_t)$:

$$I = \int h_t(\mathbf{u}_t) \pi(\mathbf{u}_t | \mathbf{y}_{0:t}) d\mathbf{u}_t.$$

We shall construct an IS distribution $q_t(\mathbf{u}_t|\mathbf{y}_{0:t})$, and estimate I as

(3.1)
$$\hat{I}_{IS} = \frac{1}{M} \sum_{m=1}^{M} h_t(\mathbf{u}_t^m) w_t(\mathbf{u}_t^m),$$

where \mathbf{u}_t^m are drawn from $q_t(\mathbf{u}_t)$ and $w_t(\mathbf{u}_t^m) = \pi(\mathbf{u}_t|\mathbf{y}_{0:t})/q_t(\mathbf{u}_t)$. The key issue here is certainly to find a good IS distribution $q_t(\mathbf{u}_t)$, and ideally this IS distribution should approximate the marginal posterior $\pi(\mathbf{u}_t|\mathbf{y}_{0:t})$. We first note that a special choice of the IS distribution is

$$(3.2) q_t(\mathbf{u}_t) = \pi(\mathbf{u}_t|\mathbf{y}_{0:t-1}),$$

and it should be clear that the associated weight becomes $w_t(\mathbf{u}_t) = \pi(\mathbf{y}_t|\mathbf{u}_t)$ and the algorithm is essentially equivalent to the standard PF method. In [17], a kernel-based IS distribution is suggested:

$$q_t(\mathbf{u}_t) = \sum_{m=1}^{M} w_{t-1}(\mathbf{u}_{t-1}^m) Q_m(\mathbf{u}_t | \mathbf{u}_{t-1}^m),$$

where each Q_m is obtained using a weighted Kernel density estimation (KDE) method. As a result the method requires to perform a weighted KDE procedure at each time step, which can be computationally intensive even with some fast KDE algorithms (e.g. the dual-tree methods). We discuss an alternative approach to construct the IS distribution in the next section.

3.2. The EnKF-based IS distribution. When the marginal posterior is close to Gaussian, the EnKF method can compute a good IS distribution in a very efficient manner. Loosely speaking, at a given time, we first compute an ensemble of the marginal posterior distribution using the EnKF scheme, estimate the associated Gaussian approximation from the ensemble, and use it as the IS distribution in the marginal PF. Specifically, let $\{\mathbf{u}_t^m\}_{m=1}^M$ be the posterior ensemble at time t obtained with the EnKF formulation, we use the following procedure to compute the IS distribution:

Algorithm 3.1 Estimating the IS distribution from the ensemble

1. estimate the mean and covariance from the posterior ensemble $\{\mathbf{u}_{t}^{m}\}_{m=1}^{M}$:

(3.3)
$$\mu_{\text{En}} = \frac{1}{M} \sum_{m=1}^{M} \mathbf{u}_{t}^{m}, \quad \Sigma_{\text{En}} = \frac{1}{M-1} \sum_{m=1}^{M} (\mathbf{u}_{t}^{m} - \mu_{\text{En}}) (\mathbf{u}_{t}^{m} - \mu_{\text{En}})^{T};$$

let $q'_{\rm EnKF}(\mathbf{u}) = N(\mu_{\rm En}, \Sigma_{\rm En});$ 2. draw M samples $\mathbf{u}_t^1, ..., \mathbf{u}_t^M$ from $q'_{\rm EnKF}$, and compute the weight of each sample, and

$$w_t^m = \frac{\pi(\mathbf{u}_t^m | y_{0:t})}{q_{\text{EnKF}}^{\prime}(\mathbf{u}_t^m)}, \ W_t^m = \frac{w_t^m}{\sum_{m'=1}^{M} w_t^{m'}};$$

3. estimate the mean and covariance of the weighted ensemble $\{(\mathbf{u}_t^m, W_t^m)\}$: (3.4)

$$\boldsymbol{\mu}_{\text{updated}} = \sum_{m=1}^{M} W_t^m \mathbf{u}_t^m, \quad \Sigma_{\text{updated}} = \sum_{m=1}^{M} W_t^m (\mathbf{u}_t^m - \boldsymbol{\mu}_{\text{updated}}) (\mathbf{u}_t^m - \boldsymbol{\mu}_{\text{updated}})^T;$$

let $q_{\text{EnKF}} = N(\boldsymbol{\mu}_{\text{updated}}, \Sigma_{\text{updated}}).$

It is worth noting that the EnKF ensemble does not exactly follow the posterior distribution, and thus we choose not to use directly q'_{EnKF} in Algorithm 3.1, i.e., the Gaussian approximation estimated from the EnKF ensemble, as the IS distribution. Instead, we introduce additional steps (Steps 2 and 3 in Algorithm 3.1), in which we first generate a weighted ensemble according to the true posterior, and then update the Gaussian approximation according to this weighted ensemble. By doing so we ensure that the Gaussian approximation is constructed with respect to the true posterior ensemble.

3.3. The defensive marginal particle filter. As has been discussed earlier, when strong nonlinearity is present, the true posterior can no longer be approximated by a Gaussian distribution. In this case the IS distribution obtained with the EnKF method may deviate significantly from the true marginal posterior, leading to erroneous estimates of the states. To address the issue, we use the idea of multiple importance sampling (MIS), also known as the deterministic mixture [25]. That is, to prevent the failure of the IS distribution computed with the EnKF method, one uses a mixture of the Gaussian approximation computed by EnKF and a safe distribution, which in our case is the standard PF distribution, yielding,

(3.5)
$$q_t(\mathbf{u}_t|a) = aq_{\text{EnKF}}(\mathbf{u}_t) + (1-a)q_{\text{PF}}(\mathbf{u}_t),$$

where q_{EnKF} is the Gaussian distribution computed with the EnKF procedure described above, $q_{\rm PF}$ is the distribution given by Eq. (3.2), which, as discussed earlier, is equivalent to the standard PF, and $a \in [0,1]$ is the weight of the EnKF component, which will be referred to as the weight parameter hereafter. This mixture distribution 3.5 is the defensive IS scheme proposed in [14]. If this mixture IS distribution is used in Eq. (3.1) to estimate I, the estimation variance of the mixture is bounded by [14]:

$$\sigma_{\text{DIS}}^2 \le \frac{1}{1-a}\sigma_{\text{PF}}^2 + \frac{1-a}{a}I^2,$$

with $\sigma_{\rm PF}^2$ being the estimation variance of $q_{\rm PF}$, regardless of how large the estimation variance of $q_{\rm EnKF}$ is. The MIS scheme is very similar to the mixture IS distribution in Eq. (3.5), except that it generates a fixed number of samples from each component: namely aM samples from $q_{\rm EnKF}$ and (1-a)M from $q_{\rm PF}$, and hence the name deterministic mixture. It has been shown that the use of MIS often yields more accurate and robust estimates than the standard mixture IS distribution [14, 25], and so here we adopt the MIS method as our defensive scheme.

An important issue here is how to compute the IS weight of each sample in the MIS scheme. In [32], the authors recommend the so-called balance heuristic weight:

(3.6)
$$w_t(\mathbf{u}_t) = \frac{\pi(\mathbf{u}_t|\mathbf{y}_{0:t})}{aq_{\text{EnKF}} + (1-a)q_{\text{PF}}} = \frac{1}{\frac{a}{w_{\text{EnKF}}} + \frac{(1-a)}{w_{\text{DF}}}},$$

where

(3.7)
$$w_{\text{EnKF}} = \frac{\pi(\mathbf{y}_t|\mathbf{u}_t)\pi(\mathbf{u}_t|\mathbf{y}_{0:t-1})}{\pi(\mathbf{y}_t|\mathbf{y}_{0:t-1})q_{\text{EnKF}}(\mathbf{u}_t)}, \quad w_{\text{PF}} = \pi(\mathbf{y}_t|\mathbf{u}_t)/\pi(\mathbf{y}_t|\mathbf{y}_{0:t-1}).$$

Computing w_{PF} is rather straightforward, but computing w_{EnKF} involves the evaluation of the integral:

(3.8)
$$\pi(\mathbf{u}_t|\mathbf{y}_{0:t-1}) = \int \pi(\mathbf{u}_t|\mathbf{u}_{t-1})\pi(\mathbf{u}_{t-1}|\mathbf{y}_{0:t-1})d\mathbf{u}_{0:t-1}.$$

In practice, this integral is approximated by

(3.9)
$$\pi(\mathbf{u}_t|\mathbf{y}_{0:t-1}) \approx \sum_{m=1}^{M} w_{t-1}^m \pi(\mathbf{u}_t|\mathbf{u}_{t-1}^m),$$

where $\{\mathbf{u}_{t-1}^m\}_{m=1}^M$ are the samples generated in the previous step and w_{t-1}^m is the associated weight of each sample \mathbf{u}_{t-1}^m (namely, the weighted ensemble $\{(\mathbf{u}_{t-1}^m, w_{t-1}^m)\}_{m=1}^M$ follows the distribution $\pi(\mathbf{u}_{t-1}|\mathbf{y}_{0:t-1})$). We note that, as evaluating Eq. (3.9) requires summing over M particles, computing all the weights is of M^2 complexity, which can be highly intensive when the number of particles is large. However, by using the fast multipole method [13] one can reduce the computational cost to $M \log M$ (see [17] for more discussions). Another important matter in the proposed method is to determine the value of the weight parameter a, which is discussed in Section 3.4. We hereby provide the complete defensive marginal PF (DMPF) algorithm in Algorithm 3.2.

3.4. Optimizing the weight parameter. It is highly important to choose an appropriate value for the weight parameter a in the DMPF algorithm. In previous works on MIS, a fixed a is often used, and in particular, it is suggested in [14] that the parameter should be chosen between 0.1 - 0.5. In this section, we provide a method that can automatically determine the

Algorithm 3.2 The DMPF algorithm

At t = 0:

Prediction: sample $\{\tilde{\mathbf{u}}_0^m\}_{m=1}^M$ from $\pi_0(\cdot)$;

Updating: $u_0^m = \tilde{u}_0^m + K_0(y_0 - H_0\tilde{\mathbf{u}}_0^m - \eta_t^m)$ for m = 1...M;

Compute q_{EnKF} using Algorithm 3.1 and particles $\{\hat{\mathbf{u}}_0^m\}_{m=1}^M$;

Draw M particles from q_0 from Eq. (3.5) for t = 0, and compute the weights using Eq. (3.7), yielding $\{(\mathbf{u}_0^m, w^m)\}_{m=1}^M$;

for t=1...T do

Prediction: for each m = 1...M, draw $\tilde{\mathbf{u}}_t^m = f_t(\tilde{\mathbf{u}}_t | u_{t-1}^m) + \epsilon_t^m$;

Updating: $\mathbf{u}_t^m = \tilde{\mathbf{u}}_t^m + K_t(y_t - H_t \tilde{\mathbf{u}}_t^m)$ for m = 1...M;

Compute q_{EnKF} using Algorithm 3.1 and particles $\{\hat{\mathbf{u}}_{t}^{m}\}_{m=1}^{M}$;

Estimate the weight parameter a by solving the optimization problem (3.12);

Draw M particles from q_t given by Eq. (3.5), and compute the weights using Eq. (3.7), yielding $\{(\mathbf{u}_t^m, w^m)\}_{m=1}^M$;

end

value of a at each time step. The method can assign more weight to the EnKF component if the posterior is close to Gaussian and to the PF component otherwise.

As is well known in the PF literature, the optimal IS distribution should yield equal IS weights, i.e., $w_t(\mathbf{u}_t) = 1$ for all \mathbf{u}_t , which is usually not possible in practice. Nevertheless, this gives us the idea that the variance of the weight function associated with distribution $q_t(\mathbf{u}_t|a)$ should be as small as possible, and so we can determine the value of a by minimizing the variance of $w_t(\mathbf{u}_t, a)$ (here we use the notation $w_t(\mathbf{u}_t, a)$ to emphasize the dependence of w_t on a):

(3.10)
$$\min_{a \in [0,1]} \operatorname{Var}_{q_t(\mathbf{u}_t|a)}[w_t(\mathbf{u}_t,a)] = \mathbb{E}_{q_t(\mathbf{u}_t|a)}[(w_t(\mathbf{u}_t,a)-1)^2]$$

$$= \int (w_t(\mathbf{u}_t, a) - 1)^2 q_t(\mathbf{u}_t|a) d\mathbf{u}_t.$$

Optimizing the variance directly is usually not feasible, and so a natural idea is to optimize its sample-average approximation:

$$\min_{a \in [0,1]} \frac{1}{M} \sum_{m=1}^{M} (w_t(\mathbf{u}_t^m, a) - 1)^2,$$

where $\{\mathbf{u}_t^m\}_{m=1}^M$ are drawn from distribution $q_t(\mathbf{u}_t|a)$. However, it is actually undesirable to use this sample average approximation, in that, whenever a is updated, we will have to generate new samples and compute the associated weights, which, as is discussed earlier, is of M^2 complexity. To address the issue, we choose an default value of a, say a_0 (in this work we choose $a_0 = 0.5$), and apply an IS simulation with distribution $q_t(\mathbf{u}_t|a_0)$ to estimate the variance: namely,

(3.12)
$$\min_{a \in [0,1]} \frac{1}{M} \sum_{m=1}^{M} (w_t(\mathbf{u}_t^m, a) - 1)^2 w_t(\mathbf{u}_t^m, a_0),$$

where samples are drawn from $q_t(\mathbf{u}_t|a_0)$. Solving the optimization program (3.12) does not affect the computational efficiency of the algorithm much and the reason is two-fold. First this optimization problem is rather easy to solve as it is only a one-dimensional problem, specially as our method does not require high accuracy in the solution here. Secondly by design, solving this optimization problem does not require additional evaluations of the dynamical model f_t which is usually the most computationally intensive part in the problem, or the weights that are of M^2 computational complexity.

- 4. Numerical examples. In this section we provide three numerical examples to compare the performance of the proposed DMPF method, with EnKF, PF, as well as two existing methods that combine EnKF and PF: the weighted EnKF (WEnKF) method in [26] and the Ensemble Kalman Particle Filter (EnKPF) in [11]. Here we provide a brief introduction to the two methods. The WEnKF method uses the EnKF to construct a proposal distribution in the PF framework, yielding weighted samples [26]. The EnKPF uses the progressive correction idea and introduces an "intermediate" posterior distribution at each time step; it then updates from the prior to the intermediate distribution using EnKF and from the intermediate distribution to the complete posterior using PF [11]. We note here that the EnKPF method is particularly similar to that propose in the present work, as it also provides a continuous transition indexed by $a \in [0,1]$ (γ in [11]) between EnKF and PF, which is determined automatically.
 - **4.1.** Bernoulli model. Our first example is the Bernoulli equation,

(4.1)
$$\frac{dx}{dt} - x = -x^3, \quad x(t_0) = x_0,$$

which admits an analytical solution,

(4.2)
$$x(t) = M(x_0, \Delta t) = x_0 \times (x_0^2 + (1 - x_0^2)e^{-2\Delta t})^{-1/2},$$

where $\Delta t = t - t_0$. Here for simplicity we use the analytical solution to construct the discrete-time model:

(4.3)
$$x_0 \sim N(\mu_0, \sigma_0), x_k = M(x_{k-1}, \Delta t) + \xi_k, y_k = x_k + \eta_k,$$

where ξ_k and η_k are the model and observation noise respectively. In this example we set $x_0 \sim N(-0.1, 0.2^2)$, $\Delta t = 0.3$ and the total number of steps to be 40. Moreover, we assume that both ξ_k and η_k follow zero-mean Gaussian distributions with standard deviation 0.01 and 0.8. This is an often used example with strongly non-Gaussian posteriors [1, 30].

We generate a true state and the associated data points from the model (4.3), which are shown in Fig. 1. We first draw 5×10^5 particles using the standard PF method to represent the true posteriors. We then perform the five aforementioned methods to estimate the states, each with 10^4 particles. In EnKPF, the constrained diversity τ used to determine the weights (see [11] for details) is taken to be [0.9, 1]. We compare the posterior means and variances computed by all the methods in Fig. 2. One can see from the plots that, the DMPF method yields results

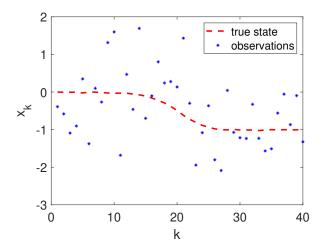


Figure 1: The true state (dashed lines) and the simulated observations (dots) of the Bernoulli model.

in a good agreement with the truth, while those of the EnKF significantly depart as the time proceeds. The results of the EnKPF method are better than EnKF, but still deviate evidently from those of PF and DMPF. The poor performance of the EnKF method in this example can be understood by examining the posterior distributions: in Fig. 3, we plot the posterior distributions computed by all methods at steps 5 and 10 respectively, where the distributions of the PF and DMPF methods are obtained by performing a kernel density estimation with the particles. As one can see here, while at k=5 the EnKF approximation remains rather close to the true posterior distribution, it significantly deviates from the the true posterior at k=10 because of the cumulation of the non-Gaussianity as time increases. We also implement the WEnKF, the results of which are highly unstable and so are not plotted in these figures.

Moreover, recall that in both DMPF and EnKPF a scalar parameter $a \in [0,1]$ is used to describe the relative strength of the EnKF and the PF components in the algorithm, and in both algorithms, the parameter is automatically determined. We plot the parameter a estimated in both methods at each time step in Fig. 4. It can be seen from the figure that, in most of the steps the weight parameter a is close to 0 in both methods, suggesting that both methods detect that the EnKF approximation is not a good approximation to the posterior in most steps and and are able to choose suitable values for a accordingly. It should also be noted here that the EnKF method usually employs a rather small number of particles, e.g. several hundreds, and here we intentionally uses a rather large number of particles to demonstrate that the large bias in the EnKF approximation can not be reduced by increasing the number of samples. In summary, this example demonstrates that, in presence of strong non-Gaussianity, the Gaussian approximation computed by the EnKF method may fail completely, while our DMPF method can nevertheless produce accurate posterior estimates.

4.2. Lorenz 63 system. Our second example is the classical Lorenz 63 system [22], an often used benchmark problem for testing data assimilation algorithms. Specifically the system

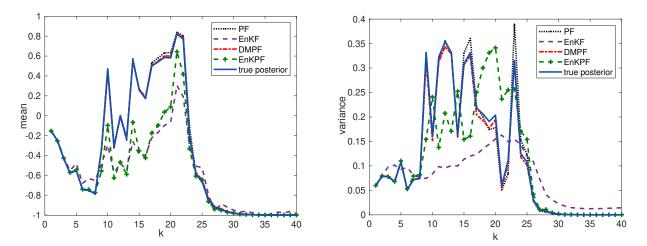


Figure 2: Left: the posterior means computed by the different methods. Right: the posterior variances computed by the different methods.

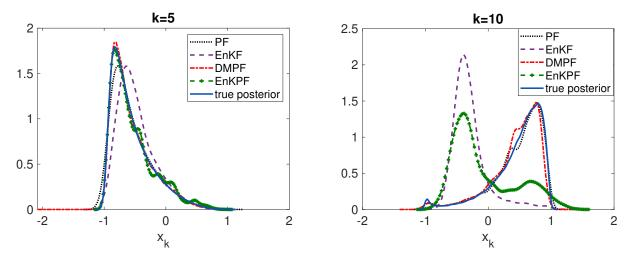


Figure 3: Left: the posterior distributions at k = 5. Right: the posterior distributions at k = 10. In both plots, the solid lines are the true posteriors and the dashed ones are the EnKF approximations.

is described by,

(4.4)
$$\begin{cases} \dot{x} = \sigma(y-x), \\ \dot{y} = x(\rho-z) - y, \\ \dot{z} = xy - \beta z. \end{cases}$$

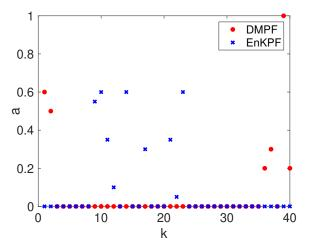


Figure 4: The weight parameter a computed at each time step in DMPF and EnKPF in the Bernoulli model.

For simplicity, we consider a discrete-time version of the system with additive noise:

(4.5)
$$\begin{cases} x_{t+1} = x_t + \sigma(y_t - x_t) \Delta t + \xi_t^x, \\ y_{t+1} = y_t + (x_t(\rho - z_t) - y_t) \Delta t + \xi_t^y, \\ x_{t+1} = z_t + (x_t y_t - \beta z_t) \Delta t + \xi_t^z, \end{cases}$$

where Δt is the discrete-time step size. Here we assume that the model noise ξ^x_t , ξ^y_t and ξ^z_t are all i.i.d zero-mean Gaussian with standard deviation σ_{ξ} . Moreover at each time t the observed data is taken to be $x^d_t = x_t + \eta^x_t$, $y^d_t = y_t + \eta^y_t$ and $z^d_t = z_t + \eta^z_t$, where the observation noise η^x_t , η^y_t and η^z_t are once again assumed to be i.i.d. zero-mean Gaussian with standard deviation σ_n .

In our numerical tests we take the parameters to be $\sigma = 10$, $\rho = 28$, $\beta = 8/3$, $\Delta t = 0.03$ and 150 steps, and the initial condition to be

$$[x_0, y_0, z_0] = [1.51, -1.53, 25.46].$$

The noise standard deviations are $\sigma_{\epsilon} = 0.5$ and $\sigma_{\eta} = 1$. In this example we also use a simulated true state and generate noisy data from it, where both of them are shown in Fig. 5. We use this example to quantitatively compare the performance of these methods. We repeat the simulations 1000 times for all methods with 10^4 particles each time, and so we can examine the statistical behavior of the methods. Also, as a comparison reference, we also perform a PF with 5×10^5 particles to represent the true posteriors. In Fig. 6, we show the weight parameter a computed in one of the DMPF and EnKPF simulations, and one can see from the figure that, unlike the first example, the parameter a calculated in DMPF is close to 1 in most of steps, indicating that the posteriors in those steps can be well approximated by the EnKF approximation.

To quantitatively compare the performance of the methods, we compute the root mean squared error (RMSE) for posterior mean and variance: namely, in the j-th simulation, we estimate the posterior mean $(\hat{\mathbf{x}}_j, \hat{\mathbf{y}}_j, \hat{\mathbf{z}}_j)$, and the posterior variance $(\mathbf{V}_j^x, \mathbf{V}_j^y, \mathbf{V}_j^z)$, and the RMSE is then calculated as,

$$\begin{aligned} \text{RMSE}_{\text{mean}} &= \frac{1}{1000} \sum_{j=1}^{1000} \left[(\hat{\mathbf{x}}_j - \hat{\mathbf{x}})^2 + (\hat{\mathbf{y}}_j - \hat{\mathbf{y}})^2 + (\hat{\mathbf{z}}_j - \hat{\mathbf{z}})^2 \right]^{\frac{1}{2}}, \\ \text{RMSE}_{\text{var}} &= \frac{1}{1000} \sum_{j=1}^{1000} \left[(\mathbf{V}_j^x - \mathbf{V}^\mathbf{x})^2 + (\mathbf{V}_j^y - \mathbf{V}^y)^2 + (\mathbf{V}_j^z - \mathbf{V}^z)^2 \right]^{\frac{1}{2}}, \end{aligned}$$

where $(\hat{\mathbf{x}}, \hat{\mathbf{y}}, \hat{\mathbf{z}})$, and $(\mathbf{V}^x, \mathbf{V}^y, \mathbf{V}^z)$ are the true values of the posterior mean and variance (computed with 5×10^5 PF particles). It should be clear that the RMSE is a measure of the estimation error: smaller RMSE usually indicates lower estimation error. In Fig. 7, we plot the RMSE of the posterior mean (left) and variance (left) for all methods, and in Table 1 we show the RMSE averaged over all time steps. Some conclusions can be drawn from the figures and the table. First the EnKF performs significantly better than PF, and this can be understood as that the posteriors in this problem can be well approximated by the EnKF (Gaussian) approximation, and the PF method does not take advantage of that. On the other hand, the DMPF and the EnKPF methods perform similar to the EnKF, suggesting that both methods can detect the fact that EnKF approximates the posteriors well and adjust the algorithm accordingly to take advantage of it.

Table 1: RMSE averaged over all time steps in the Lorenz 63 model.

-	mean	variance
PF	0.028	0.019
EnKF	0.017	0.010
DMPF	0.018	0.012
EnKPF	0.020	0.012
WEnKF	0.047	0.031

4.3. Localization of a car-like robot. Finally we consider a real-world problem, in which the position of a remotely controlled car-like robot is inferred from the on-board GPS data. The kinematic model of the car-like robot is described by the following non-linear system [17]:

(4.6)
$$\begin{aligned}
\dot{x} &= v \cos(\theta), \\
\dot{y} &= v \sin(\theta), \\
\dot{\theta} &= \frac{v}{L} \tan(\phi), \\
\dot{\phi} &= \omega,
\end{aligned}$$

where (x, y) are the position coordinates of the vehicle, L is its length, θ is the steering orientation angle, ϕ is the front wheel orientation angle, and v and ω are the linear and angular velocities respectively. The schematic illustration of the model is shown in Fig. 8.

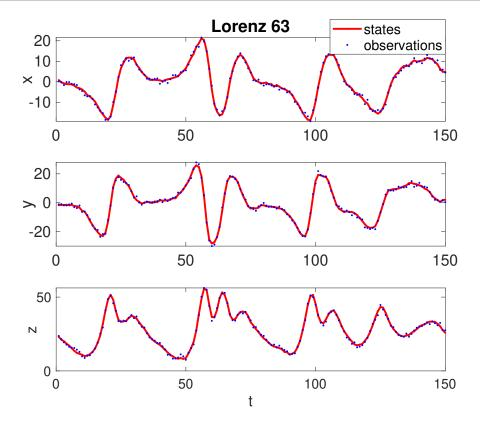


Figure 5: The true state (dashed lines) and the simulated observations (dots) of the Lorenz 63 model.

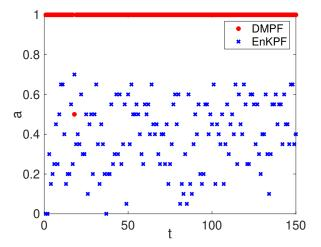


Figure 6: Parameter a in the DMPF and the EnKPF methods for the Lorenz 63 model.

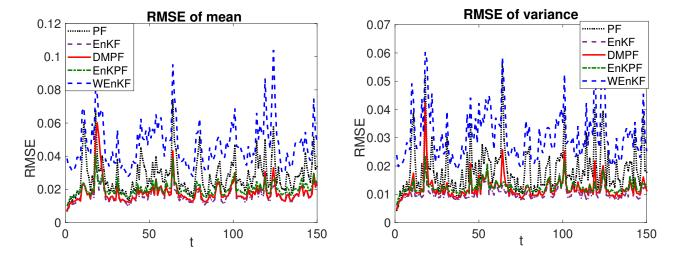


Figure 7: The RMSE of the posterior mean (left) and of the posterior variance (right) for the Lorenz 63 model.

In this problem, we assume the linear and the angular velocities v and ω are controlled as follows:

(4.7)
$$v = 0.7|\sin(t)| + 0.1, \omega = 0.08\cos(t).$$

The discrete-time version of the model is described by:

(4.8)
$$\begin{pmatrix} x_{t+1} \\ y_{t+1} \\ \theta_{t+1} \\ \phi_{t+1} \end{pmatrix} = M(t, \begin{pmatrix} x_t \\ y_t \\ \theta_t \\ \phi_t \end{pmatrix}) + \begin{pmatrix} \epsilon_x \\ \epsilon_y \\ \epsilon_\theta \\ \epsilon_\phi \end{pmatrix}$$

where M represents the standard fourth-order Runge-Kutta solution of Eq. (4.6) with $\Delta t = 0.05$. In Eq. (4.8), ϵ_x , ϵ_y , ϵ_θ and ϵ_ϕ are the errors in the state process. In particular all these errors are taken to be zero mean Gaussian with standard deviation 0.3. On the other hand, the GPS makes measurements of the pose (x, y, θ) of the vehicle, and specifically these measurements are taken to be

$$\hat{x} = x + \eta_x, \quad \hat{y} = y + \eta_y, \quad \hat{\theta} = \theta + \eta_\theta,$$

where η_x , η_y and η_θ are the observation noise following $N(0,0.3^2)$. We shall estimate x, y, θ and ω from these measurements for a time period T=5 that is discretized into 100 steps. The true states of the system are randomly generated and the measurement data are simulated from the generated true states using the prescribed model; both the true states and the associated measurements are plotted in Fig. 9. We emphasize here that no observations are made on the front-wheel angle ϕ and so only the true states of it are plotted in Fig. 9. The constrained diversity τ in EnKPF is taken to be [0.25, 0.5].

We implement all the five methods to estimate the states of the four parameters in this problem, each with 10^4 particles. Once again we repeat the simulations of each method for 1000 times and calculate the RMSE of the posterior mean and variance. In the calculation of RMSE the true posterior mean and variance are obtained by using the standard PF with 5×10^5 particles. We show the results in several figures. First, in Fig. 10 (left) we show the weight parameter a computed in one trial for both DMPF and EnKPF. We observe rather mixed results in DMPF: the weight a is estimated to be around 1 in about 40 steps and significantly less than 1 in the rest. To further understand the behavior of the DMPF method, we consider the time step at t=72 where a is estimated to be 0, which indicates that the algorithm detects strong non-Gaussianity in the step. We show the scatter plots of the particles (the particles are resampled so they all have the same weights) at this step, and one can see from the plots that the posterior samples are distributed very differently from Gaussian.

We then plot the RMSE of the mean and the variance in Fig. 11 for all methods, and we summarize the RMSE averaged over all time steps in Table 2. The figure shows that the EnKF works well for time steps before t=70, and its results become significantly inaccurate shortly after that, which makes its average RMSE over all time steps the worst among all methods. From Table 2, we can see that DMPF and EnKPF have the best performance among the five methods where the EnKPF yields lower variance RMSE. It should be noted here that, a limitation of the EnKPF is that, its performance depends critically on the constrained diversity τ , which has to be specified by the user. On the other hand, the DMPF method does not have such free parameters that need to be tuned.

Table 2: RMSE averaged over all time steps in the car-like robot model.

-	mean	variance
PF	0.069	0.017
EnKF	0.15	0.052
DMPF	0.061	0.019
EnKPF	0.059	0.013
WEnKF	0.066	0.017

5. Conclusions. In summary, we have presented a marginal particle filtering method that samples the posterior distribution in the marginal state space. In particular, we propose a defensive scheme to construct a proposal distribution in the marginal space by combining the standard PF and the EnKF-based proposals, which ensures that the algorithm performs well even when the posterior is strongly non-Gaussian. The proposed method can automatically adjust the relative weight of the PF and the EnKF components. We provide three examples to demonstrate the performance of the proposed method: in the first example we show that the DMPF method performs well when the standard EnKF fails due to the strong non-Gaussianity of the posterior distribution; the second example demonstrates that, the DMPF method can significantly outperform PF when the posterior is close to Gaussian; finally it was illustrated by the third example that the defensive scheme used in our method can provide better results than simply use the EnKF as the IS distribution, when a significant fraction of the time steps

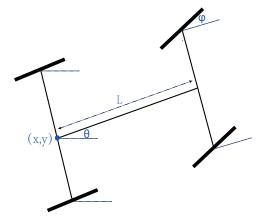


Figure 8: The schematic illustration of the car-like robot model.

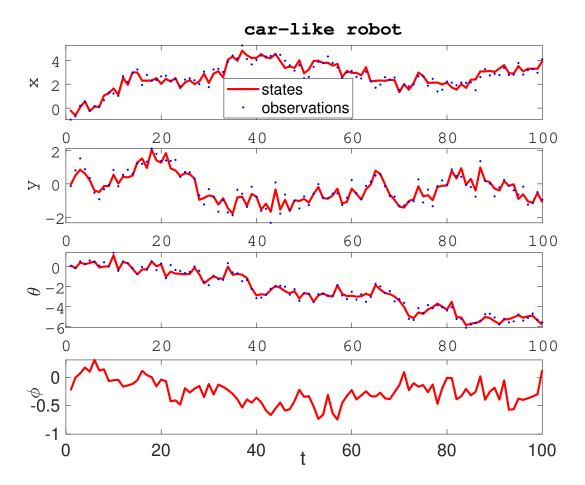


Figure 9: The true state (dashed lines) and the simulated observations (dots) of the car-like robot model.

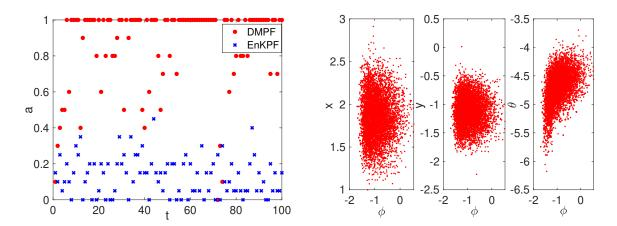


Figure 10: Left: the parameter a in DMPF and EnKPF for the car-like robot model. The scatter plots of the particles at t = 72 in the DMPF method.

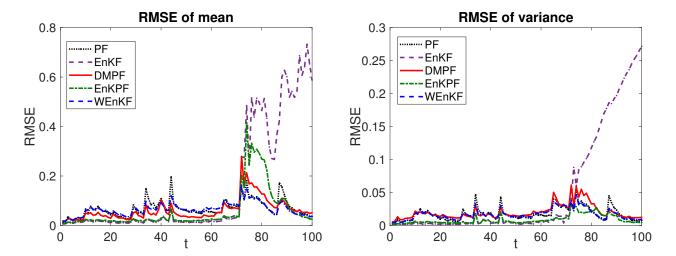


Figure 11: The RMSE of the posterior mean (left) and of the posterior variance (right) for the car-like robot model.

can not be well approximated by Gaussian. The three examples demonstrate that the DMPF method has a good performance regardless of whether the posteriors are close to Gaussian. We believe that the method can be useful in a wide range of practical data assimilation problems.

The proposed method can be improved in several aspects. First, in this work we have mainly considered problems where the marginal state space is of rather low dimensions. On the other hand, for problems of high dimensions, it becomes challenging to accurately estimate the IS weights in each step. This issue needs to be addressed so that the MPF type of methods can apply to high dimensional problems. Second, as has been discussed in [17], computing the

IS weights in each time step is of M^2 complexity where M is the number of particles, and as a result the method become prohibitively expensive for problems requiring a large number of particles. It has been suggested in [17] that some approximation techniques such as the fast multipole method [13] can be used to reduce the computational cost, but further improvement of the efficiency is still needed to make the method useful in large scale problems. Finally we reinstate it here that the proposed DMPF scheme does not require the IS distribution to be the EnKF approximation, and rather it can be used with any desired IS distribution. For example, one can design mixtures to approximate the marginal posteriors [4, 30, 6] and use them as the IS distribution in the defensive scheme. Finally, a difficulty in the particle based methods is that the underlying dynamical system is often computationally intensive, and considerable efforts have been devoted to accelerating the computation, including surrogate models [20, 21], multi-level methods [15], and dimension reduction techniques [29], just to name a few. We expect that these techniques can be used to accelerate the DMPF algorithm as well. We hope to study these issues and improve the DMPF method in the future.

REFERENCES

- [1] A. Apte, M. Hairer, A. Stuart, and J. Voss, Sampling the posterior: An approach to non-gaussian data assimilation, Physica D: Nonlinear Phenomena, 230 (2007), pp. 50–64.
- [2] Sequential Monte Carlo Methods in Practice, Springer Science & Business Media, 2001.
- [3] M. S. ARULAMPALAM, S. MASKELL, N. GORDON, AND T. CLAPP, A tutorial on particle filters for online nonlinear/non-gaussian bayesian tracking, IEEE Transactions on signal processing, 50 (2002), pp. 174–188.
- [4] T. Bengtsson, C. Snyder, and D. Nychka, Toward a nonlinear ensemble filter for high-dimensional systems, Journal of Geophysical Research: Atmospheres, 108 (2003).
- [5] O. Cappé, S. J. Godsill, and E. Moulines, An overview of existing methods and recent advances in sequential monte carlo, Proceedings of the IEEE, 95 (2007), pp. 899–924.
- [6] R. Chen and J. S. Liu, Mixture kalman filters, Journal of the Royal Statistical Society: Series B (Statistical Methodology), 62 (2000), pp. 493–508.
- [7] J.-M. CORNUET, J.-M. MARIN, A. MIRA, AND C. P. ROBERT, Adaptive multiple importance sampling, Scandinavian Journal of Statistics, 39 (2012), pp. 798–812.
- [8] A. Doucet, S. Godsill, and C. Andrieu, On sequential monte carlo sampling methods for bayesian filtering, Statistics and computing, 10 (2000), pp. 197–208.
- [9] A. DOUCET AND A. M. JOHANSEN, A tutorial on particle filtering and smoothing: Fifteen years later, Handbook of nonlinear filtering, 12 (2009), p. 3.
- [10] G. Evensen, Data assimilation: the ensemble Kalman filter, Springer Science & Business Media, 2009.
- [11] M. Frei and H. R. Künsch, Bridging the ensemble kalman and particle filters, Biometrika, 100 (2013), pp. 781–800.
- [12] M. Ghil and P. Malanotte-Rizzoli, *Data assimilation in meteorology and oceanography*, in Advances in geophysics, vol. 33, Elsevier, 1991, pp. 141–266.
- [13] L. Greengard and V. Rokhlin, A fast algorithm for particle simulations, Journal of computational physics, 73 (1987), pp. 325–348.
- [14] T. HESTERBERG, Weighted average importance sampling and defensive mixture distributions, Technometrics, 37 (1995), pp. 185–194.
- [15] A. Jasra, K. Kamatani, K. J. Law, and Y. Zhou, Multilevel particle filters, SIAM Journal on Numerical Analysis, 55 (2017), pp. 3068–3096.
- [16] A. H. JAZWINSKI, Stochastic processes and filtering theory, Courier Corporation, 2007.
- [17] M. Klaas, N. de Freitas, and A. Doucet, Toward practical n2 monte carlo: the marginal particle filter, in Uncertainty in Artificial Intelligence (UAI), AUAI Press, 2005.
- [18] L. KUZNETSOV, K. IDE, AND C. JONES, A method for assimilation of lagrangian data, Monthly Weather

- Review, 131 (2003), pp. 2247-2260.
- [19] K. LAW, A. STUART, AND K. ZYGALAKIS, Data assimilation, Cham, Switzerland: Springer, (2015).
- [20] J. LI AND D. XIU, A generalized polynomial chaos based ensemble kalman filter with high accuracy, Journal of computational physics, 228 (2009), pp. 5454-5469.
- [21] W. LI, G. LIN, AND D. ZHANG, An adaptive anova-based pckf for high-dimensional nonlinear inverse modeling, Journal of Computational Physics, 258 (2014), pp. 752–772.
- [22] E. N. LORENZ, Deterministic nonperiodic flow, Journal of the atmospheric sciences, 20 (1963), pp. 130–141.
- [23] R. Martinez-Cantin, N. de Freitas, and J. A. Castellanos, Analysis of particle methods for simultaneous robot localization and mapping and a new algorithm: Marginal-slam., in ICRA, 2007, pp. 2415–2420.
- [24] M. MORZFELD, D. HODYSS, AND C. SNYDER, What the collapse of the ensemble kalman filter tells us about particle filters, Tellus A: Dynamic Meteorology and Oceanography, 69 (2017), p. 1283809.
- [25] A. OWEN AND Y. ZHOU, Safe and effective importance sampling, Journal of the American Statistical Association, 95 (2000), pp. 135–143.
- [26] N. PAPADAKIS, É. MÉMIN, A. CUZOL, AND N. GENGEMBRE, Data assimilation with the weighted ensemble kalman filter, Tellus A: Dynamic Meteorology and Oceanography, 62 (2010), pp. 673–697.
- [27] G. POYIADJIS, A. DOUCET, AND S. S. SINGH, Particle methods for optimal filter derivative: Application to parameter estimation, in Acoustics, Speech, and Signal Processing, 2005. Proceedings.(ICASSP'05). IEEE International Conference on, vol. 5, IEEE, 2005, pp. v–925.
- [28] H. SALMAN, L. KUZNETSOV, C. JONES, AND K. IDE, A method for assimilating lagrangian data into a shallow-water-equation ocean model, Monthly Weather Review, 134 (2006), pp. 1081–1101.
- [29] A. SOLONEN, T. CUI, J. HAKKARAINEN, AND Y. MARZOUK, On dimension reduction in gaussian filters, Inverse Problems, 32 (2016), p. 045003.
- [30] A. S. Stordal, H. A. Karlsen, G. Nævdal, H. J. Skaug, and B. Vallès, *Bridging the ensemble kalman filter and particle filters: the adaptive gaussian mixture filter*, Computational Geosciences, 15 (2011), pp. 293–305.
- [31] S. Thrun, W. Burgard, and D. Fox, Probabilistic robotics, MIT press, 2005.
- [32] E. VEACH AND L. J. Guibas, Optimally combining sampling techniques for monte carlo rendering, in Proceedings of the 22nd annual conference on Computer graphics and interactive techniques, ACM, 1995, pp. 419–428.