Measurement of Hadronic Cross Sections at BESIII

CHRISTOPH FLORIAN REDMER FOR THE BESIII COLLABORATION

Institute for Nuclear Physics Johannes Gutenberg-University Mainz, 55128 Mainz, GERMANY

The uncertainties of the Standard Model prediction of the anomalous magnetic moment of the muon are currently completely dominated by hadronic contributions. The largest contribution is due to the hadronic vacuum polarization. Hadronic cross sections measured at e^+e^- colliders can be exploited as experimental input to improve the calculations, making use of the optical theorem. At the BESIII experiment in Beijing these cross sections are determined using different methods. At center-of-mass energies above 2 GeV exclusive and inclusive cross sections can be measured in an energy scan. Additionally, cross sections can be determined starting from the $\pi^+\pi^-$ mass threshold using the method of Initial State Radiation. An overview of the recent results and the status of the analyses is provided.

PRESENTED AT

Thirteenth International Conference on the Intersections of Particle and Nuclear Physics (CIPANP2018) Palm Springs, California, May 28–June 3, 2018

1 Anomalous magnetic moment of the muon

The muon anomaly $a_{\mu} = \frac{g_{\mu}-2}{2}$ describes the relative deviation of the muon's gyromagnetic factor from the value expected in Dirac theory, which is $g_{\mu} = 2$. It is one of the most precisely determined parameters in the Standard Model (SM). The theory prediction as well as the direct measurement have achieved an accuracy on the level of 0.5 ppm. However, there is a long standing discrepancy between experiment and theory, which differ by more than three standard deviations [1]. This difference gives rise to numerous activities in experiment as well as theory in order to understand if it should be considered as a hint for New Physics.

The most recent direct measurement of a_{μ} was performed by E821 at BNL [2]. Two new and systematically independent direct measurements of a_{μ} are planned. Both aim at a fourfold improvement of the Brookhaven result. The E989 experiment at Fermilab reuses the BNL storage ring [3]. Higher beam intensities and an improved apparatus are used to bring down the errors. It is expected to reproduce the accuracy of the BNL result by spring 2019. The second experiment is under construction at J-PARC [4]. A new and independent approach is applied by using a beam of ultra-cold muons, which allows to avoid the use of focusing electric fields.

The SM prediction of a_{μ} takes into account contributions from electromagnetic, weak and strong interactions. While the first two are well understood and known with good accuracy, the latter completely dominates the uncertainty of the SM prediction. Due to the running of the strong coupling constant, the contribution cannot be treated in perturbation theory at the relevant energies. The contribution of strong interaction is separated into two parts. On the one hand there is the contributions due to the hadronic vacuum polarization a_{μ}^{hVP} , and on the other hand there is the contribution due to the hadronic light-by-light scattering a_{μ}^{hLbL} . Recently, there have been a lot of activities to calculate these contributions in lattice QCD [5]. Another approach is to use experimental data as input to the calculations for the SM prediction. Especially the leading order contribution of a_{μ}^{hVP} can be systematically improved in this way. Here, the optical theorem relates the vacuum polarization to hadronic cross sections, which can be measured in e^+e^- annihilation. By increasing the accuracy of the cross section measurements, the uncertainty of a_{μ}^{hVP} is reduced. The measured cross sections are evaluated in a dispersion integral, which also contains a kernel function. Both the kernel function as well as the cross sections show an energy dependence, which decreases with the square of the center-of-mass energy. Thus, the knowledge of hadronic cross sections at $\sqrt{s} < 1 \,\text{GeV}$ is of utmost importance. This energy range is dominated by the ρ resonance, which predominantly decay into $\pi^+\pi^-$ pairs. The cross section $\sigma(e^+e^- \rightarrow \pi^+\pi^-)$ makes up for more than 70% of the value of a_{μ}^{hVP} . It is also the dominating contribution to the uncertainty of a_{μ}^{hVP} , however, here also higher pion multiplicities, and final states with kaons play a significant role. In order to contribute to the efforts to improve the SM prediction of a_{μ} , the BESIII collaboration has started a program to measure hadronic cross sections with high accuracy.

2 The BESIII detector

The BESIII detector is a magnetic spectrometer [6] located at the Beijing Electron Positron Collider (BEPCII) [7]. The cylindrical core of the BESIII detector consists of a helium-based multilayer drift chamber (MDC), a plastic scintillator time-of-flight system (TOF), and a CsI(Tl) electromagnetic calorimeter (EMC), which are all enclosed in a superconducting solenoidal magnet providing a 1.0 T magnetic field. The solenoid is supported by an octagonal flux-return yoke with resistive plate counter muon identifier modules interleaved with steel. The acceptance of charged particles and photons is 93% over 4π solid angle. The charged-particle momentum resolution at 1 GeV/c is 0.5%, and the dE/dx resolution is 6% for the electrons from Bhabha scattering. The EMC measures photon energies with a resolution of 2.5% (5%) at 1 GeV in the barrel (end cap) region. The time resolution of the TOF barrel part is 68 ps, while that of the end cap part is 110 ps.

The accelerator BEPCII provides e^+e^- collisions at center-of-mass energies between $\sqrt{s} = 2.0 \, GeV$ and 4.6 GeV. The performance in terms of peak luminosity is optimized for data taking at $\sqrt{s} = 3.773 \, \text{GeV}$, which corresponds to the peak of the $\psi(3770)$ resonance. The design luminosity of $10^{33} \, \text{cm}^{-2} \text{s}^{-1}$ is reached. Over the past years large data samples have been collected, which are used to pursue the BE-SIII physics program, focusing on charm physics, charmonium and charmoniumlike spectroscopy, light hadron physics, QCD tests, and precise τ mass measurements.

Hadronic cross section are measured at BESIII using different techniques. In the energy range covered by BEPCII the energy dependence of cross sections can be studied in a conventional energy scan. It is used to investigate exclusive as well as inclusive cross section, like the R-ratio, which relates the total inclusive hadronic cross section to the cross section of muon pair production.

Recently, also the method of initial state radiation (ISR) is used to extend the accessible energy range. The emission of a photon from the initial state lowers the effective center-of-mass energy $\sqrt{s'} = \sqrt{s - 2\sqrt{s}E_{\gamma}}$, where E_{γ} is the energy of the ISR photon. The method allows to study hadronic cross sections down to $\sqrt{s} = 2m_{\pi}$. However, cross sections measured through ISR events are radiative cross sections. The cross section of the non-radiative process can be calculated, taking into account the radiator function $H(s, E_{\gamma}, \theta_{\gamma})$, which describes the probability at a specific \sqrt{s} to emit an ISR photon of the energy E_{γ} at the polar angle θ_{γ} . The relation of radiative and non-radiative cross sections is given by $\frac{d\sigma_{\text{had}+\gamma}}{dm_{\gamma}} = \frac{2m_{\text{had}}}{s}H(s, E_{\gamma}, \theta_{\gamma})\sigma_{\text{had}}$.

The ISR photons are emitted with a characteristic angular distribution, where the emission along the initial lepton beam direction is strongly preferred. Due to momentum conservation, a hadronic system produced at $\sqrt{s'}$ is boosted to the opposite direction. Depending on the possibility to register the ISR photon in the BESIII detector, two different analysis strategies are defined for ISR events. When the hadronic system as well as the ISR photon are detected the measurement is referred to as "tagged ISR measurement". In this case, cross sections can be measured from $\sqrt{s'} = 2m_{\pi}$ in principle up to \sqrt{s} . However, the larger the mass of the produced hadronic system, i.e. $\sqrt{s'}$ becomes, the higher is the background contamination. Random signals in the EMC, e.g. from noise or machine background, can easily be mistaken the low energetic ISR photon. This is much less of a problem when the ISR photon escapes detection by being emitted along the beam pipe and only the hadronic system is measured. This type of measurement is referred to as "untagged ISR measurement". The four-momentum of the unmeasured photon can be reconstructed using energy and momentum conservation. By rejecting event candidates, where the momentum does not point along the beam axis, background is rejected efficiently. At the same time this analysis strategy selects the peaking part of the differential cross section of the ISR process, allowing for a high statistics measurement. A slight restriction in the applicability of the method comes from the boost of the hadronic system. The higher the energy of the emitted photon, the more the hadrons are boosted towards the beam axis, where the detector acceptance is limited due to the accelerator. Thus, there is a lower limit for the mass of hadronic systems to be measured in the untagged ISR method. The acceptance of the BESIII detector imposes a threshold of approximately $1 \, \text{GeV}/\text{c}^2$.

The radiation of a photon from the initial state is a higher order effect. Radiative processes are suppressed by a factor $\frac{\alpha}{\pi}$. Precision studies performed using either of the ISR methods require large data samples. The BESIII collaboration has acquired data sets of more than $10 \,\text{fb}^{-1}$ at $\sqrt{s} \geq 3.773 \,\text{GeV}$ [15, 16]. Hadronic cross sections are measured based on these data sets making use of both the tagged and untagged ISR methods.

$3 \hspace{0.1in} e^+e^- ightarrow \pi^+\pi^-$

Since the cross section $\sigma(e^+e^- \to \pi^+\pi^-)$ make up for more than 70% of a_{μ}^{hVP} , it is of utmost importance to have data with highest accuracy to improve the SM prediction. The pion production process has been studied by several experiments in the past. The results with leading accuracy come from the KLOE [9] and BaBar [10] collaborations. Both claim sub-percent accuracy for their results. However, the data differ by more than 3%, which is also reflected in the uncertainty of the evaluation of $a_{\mu}^{hVP,LO}$. In order to clarify the situation, a new high precision measurement has been performed at BESIII [11]. Using the tagged ISR method, a data set of 2.93 fb⁻¹ taken at $\sqrt{s} = 3.773$ GeV has been analyzed. The cross section of two-pion production at $600 \leq \sqrt{s} [\text{ GeV}] \leq 900$ is investigated selecting the final state $\pi^+\pi^-\gamma$. Radiative production of muon pairs in $e^+e^- \rightarrow \mu^+\mu^-\gamma$ is the dominating background contribution. The similarity of the signals of pions and muons in most detectors make it hard to distinguish them based on a single source of information. An artificial neural network (ANN) has been designed combining the information from different sub-detectors, like energy loss in the MDC, energy deposits and shower shapes in the EMC, and the penetration depth of a particle in the MUC. Taking carefully into account systematic differences between data and simulation, the ANN is trained with Monte Carlo samples. It allows to effectively separate muons from pions. The correct operation of the ANN and the validity of systematic corrections has been tested by comparing the muon event yield in data with the QED prediction as implemented in the PHOKHARA event generator [12], where an accuracy of 0.5% is claimed. Excellent agreement with the selected data is found.

Finally, the $e^+e^- \rightarrow \pi^+\pi^-\gamma_{\rm ISR}$ signal event yield is corrected for detection efficiency, and is normalized to the integrated luminosity of the data set to obtain the radiative cross section. By correcting for vacuum polarization and FSR effects, and by dividing out the radiator function, the bare cross section, relevant to determine the contribution to $a_{\mu}^{hVP,LO}$, is calculated. A total uncertainty of the cross section of 0.9% is achieved. The dominating systematic uncertainties are due to the luminosity determination and the knowledge of the radiator function, with 0.5% each. Extracting the cross section by normalizing to the muon yield might avoid these two contributions, however, the statistical uncertainty of the muon yield in the analyzed data does not allow for a result with the aimed accuracy.

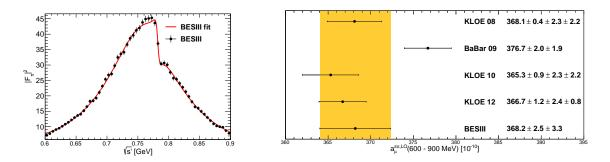


Figure 1: (From Ref. [11]) **left:** Pion form factor determined at BESIII with the result of a Gounaris-Sakurai fit. **right:** Comparison of $a_{\mu}^{\pi\pi,LO}(600-900 \text{ MeV})$ determined at BESIII and by previous experiments.

The BESIII result is compared with previous measurements based on a fit of the pion form factor with a Gounaris-Sakurai parameterization, which is illustrated in Fig. 1. Though systematic deviations can be observed for both the KLOE results as well as the BaBar results, the value of $a_{\mu}^{hVP,LO}$ obtained from the evaluation of the dispersive integral agrees nicely with the values obtained by the KLOE collaboration,

as shown in Fig. 1. The result of the BESIII measurement is $a_{\mu}^{\pi\pi,LO}(600-900 \text{ MeV}) = 368.2\pm2.5_{\text{stat}}\pm3.3_{\text{syst}}\cdot10^{-10}$. It confirms the deviation between the direct measurement and the SM prediction of a_{μ} to be on the level of more than three standard deviations. Recent dispersive evaluations of compilations of hadronic cross sections [13, 14], which include the BESIII result, were able to reduce the uncertainty of the hadronic vacuum contribution to a_{μ} by more than 20%.

$4 \quad e^+e^- ightarrow \pi^+\pi^-\pi^0$

The same data set of $2.93 \,\text{fb}^{-1}$ taken at $\sqrt{s} = 3.773 \,\text{GeV}$ is used to investigate the cross section of $e^+e^- \rightarrow \pi^+\pi^-\pi^0$. In this analysis both the tagged and untagged ISR method are applied. The final result is obtained from the error weighted mean of both methods.

For the tagged analysis, events with two oppositely charged tracks and at least three photons are selected. A 5*C* kinematic fit, constrained by energy and momentum conservation, as well as the mass of the π^0 for two photon candidates, is applied to reject background and to settle the photon combinatorics. An additional requirement, where the assigned ISR photon combined with another photon candidate in the event shows an invariant mass close to the π^0 mass, can effectively suppress remaining background.

In the untagged analysis, events with at least two photon candidates are accepted. The kinematic fit is performed, considering the ISR photon an an unmeasured particle, with known mass but unknown momenta. Consequently, the number of constraints of the fit reduces to 2C. Remaining background can be efficiently suppressed by rejecting all events where the photon four-momentum resulting from the kinematic fit is not pointing along the beam axes, i.e. $|\cos \theta_{\gamma_{\rm ISR}}| \leq 0.9983$.

The dominating background contribution to both ISR methods comes from the (radiative) production of four pions in $e^+e^- \rightarrow \pi^+\pi^-\pi^0\pi^0(\gamma_{\rm ISR})$. It is studied in a separate analysis in order to tune MC simulations for reduced systematics due to background subtraction. Details of the analysis can be found in section 5.

From the extracted signal event yields, the differential cross section is calculated. Figure 2 shows the preliminary results for the cross section as function of \sqrt{s} . At the narrow resonances ω and ϕ the BESIII result can be compared with the results of the scan measurements performed at CMD-2 [18]. Good agreement is observed is both cases. The systematic uncertainty at the narrow resonances is better than 2%. Above the $\phi(1020)$, the previous measurements are dominated BaBar result [19], obtained in an ISR measurement. Good agreement is observed with the BaBar result, including the structure attributed to the ω'' resonance, which was not observed in the measurement by DM2 [20]. A VMD inspired fit function can only describe the BESIII data by including this resonance. Furthermore, the preliminary result also allows to

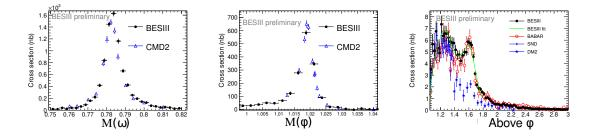


Figure 2: Comparison of the preliminary BESIII results for the cross section of $e^+e^- \rightarrow \pi^+\pi^-\pi^0$ (solid black) and previous measurements. left/center: At the ω/ϕ resonances with CMD-2 results [18] (open blue). right: Above the ϕ resonances with Babar [19] and DM2 [20]. The green line shows a fit to the BESIII data.

determine the branching ratio of $J/\psi \to \pi^+\pi^-\pi^0$. The final publication will also contain the resulting contribution of the three-pion channel to $a_{\mu}^{hVP,LO}$.

$5 \hspace{0.4cm} e^+e^- ightarrow \pi^+\pi^-\pi^0\pi^0$

The analysis of the four pion final state is performed analogously to the strategy described in section 4, taking into account the higher photon multiplicity for the additional π^0 . The tagged ISR method applies a 6*C* kinematic fit, exploiting the additionally possible constraint of another π^0 mass. In the same manner, a 3*C* fit is performed for the untagged ISR method. The dominating background contribution is the five-pion channel with three neutral pions. It is measured in a separate analysis in order to accommodate for a reliable background subtraction. Special attention is also paid to the systematic differences in the reconstruction efficiency of π^0 . The total systematic uncertainty of the preliminary result is estimated to be on the level of 3%. Figure 3 shows the preliminary result of the cross section for $e^+e^- \rightarrow \pi^+\pi^-\pi^0\pi^0$. The BESIII result is in good agreement with the recently published BaBar result [21]. Both results illustrate the potential of the ISR method to provide data with high accuracy over a wide energy range. The BESIII result has also been used to calculate the preliminary value of the contribution $a_{\mu}^{\pi^+\pi\cdot 2\pi^0,LO} = 18, 63 \pm 0.27 \pm 0.57$, which agrees well within errors with the published value from BaBar.

Further investigations of the possible sub-processes in $e^+e^- \rightarrow \pi^+\pi^-\pi^0\pi^0$ have been carried out by studying the cross section as a function of the masses of different final state particle combinations. The important sub-process $e^+e^- \rightarrow \omega\pi^0$ is studied by determining the contribution of the ω resonance in the three-pion mass $M(\pi^+\pi^-\pi^0)$. The preliminary result of the cross section is shown in Fig. 3, and is in good agreement with previous measurements, while providing an improved accuracy.

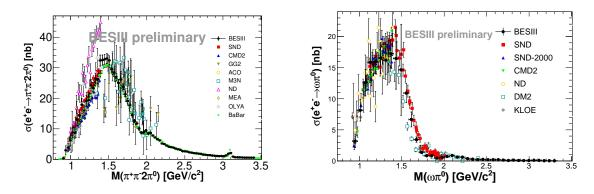


Figure 3: left: The preliminary cross section of $e^+e^- \rightarrow \pi^+\pi^-\pi^0\pi^0$ from BESIII (solid black), compared to the BaBar result [21] (solid green), and further previous scan measurements. right: The cross section of the sub-process $e^+e^- \rightarrow \omega\pi^0$ from BESIII (solid black) and previous scan experiments.

6 Outlook

With the high accuracy measurement of the pion form factor, the BESIII collaboration provided already important input to the SM calculations of a_{μ} . The accuracy of the current result is limited by systematics. An alternative approach, which normalizes the pion cross section to the muon yield, can reduce the uncertainties, but requires higher statistics. It is planned to extend the data set at $\sqrt{s} = 3.773 \,\text{GeV}$ to an integrated luminosity of 20 fb⁻¹. This data set will be large enough to determine the pion form factor with an expected accuracy on the level of 0.5%.

Additionally, the hadronic cross sections at higher multiplicities are studied. The results for $e^+e^- \rightarrow \pi^+\pi^-\pi^0$ and $e^+e^- \rightarrow \pi^+\pi^-\pi^0\pi^0$ will be published in the near future and provide further important input for a_{μ} . The cross section of $e^+e^- \rightarrow \pi^+\pi^-\pi^0\pi^0$, measured to determine the background contributions to $e^+e^- \rightarrow \pi^+\pi^-\pi^0\pi^0$ provides the first accurate measurement for the cross section in more than sixty years. So far, the channel has been taken into account in a^{hVP}_{μ} by evaluating isospin relations.

Apart from exclusive processes, also a measurement of the inclusive cross section ratio R of hadron production to muon production is performed [22]. A scan over the full energy range covered by BEPCII has been performed, providing 130 scan points. The expected number of more than 10^5 hadronic events at each energy allows for a measurement of the R ratio, which is not limited by statistics. The final goal for the measurement is an accuracy of better than 3%. It is expected that the dominating uncertainties come from the event generator LUNDAREALAW [23], which is used to estimate the reconstruction efficiencies.

References

- T. Blum, A. Denig, I. Logashenko, E. de Rafael, B. Lee Roberts, T. Teubner and G. Venanzoni, arXiv:1311.2198 [hep-ph].
- [2] G. W. Bennett et al., [Muon g-2 Collaboration], Phys. Rev. D 73, 072003, 2006.
- [3] J. Grange et al. [Muon g-2 Collaboration], arXiv:1501.06858, 2015.
- [4] Tsutomu Mibe [J-PARC g-2 Collaboration], Nucl. Phys. Proc. Suppl. 218, 242-246, 2011.
- [5] T. Blum *et al.* [RBC and UKQCD Collaborations], Phys. Rev. Lett. **121**, 022003 (2018).
 T. Blum, S. Chowdhury, M. Hayakawa and T. Izubuchi, Phys. Rev. Lett. **114**, 012001 (2015).
- [6] M. Ablikim *et al.* [BESIII Collaboration], Nucl. Instrum. Meth. A 614, 345 (2010).
- [7] C. H. Yu et al., Proceedings of IPAC2016, Busan, Korea, 2016, doi:10.18429/JACoW-IPAC2016-TUYA01.
- [8] X. Li *et al.*, Radiat. Detect. Technol. Methods 1, 13 (2017);
 Y. X. Guo *et al.*, Radiat. Detect. Technol. Methods 1, 15 (2017).
- [9] A. Anastasi *et al.* [KLOE-2 Collaboration], JHEP **03**, 173 (2018).
- [10] B. Aubert *et al.* [BaBar Collaboration], Phys. Rev. Lett. **103**, 231801 (2009).
- [11] M. Ablikim et al. [BESIII Collaboration], Phys. Lett. B 753, 629 (2016).
- [12] G. Rodrigo, H. Czyz, J. H. Kuhn, and M. Szopa, Eur. Phys. J. C 24, 71 (2002).
 H. Czyz, J. H. Kuhn, and A. Wapienik, Phys. Rev. D 77, 114005 (2008).
- [13] M. Davier, A. Hoecker, B. Malaescu, and Z. Zhang, Eur. Phys. J. C 77, 827 (2017).
- [14] A. Keshavarzi, D. Nomura, and T. Teubner, Phys. Rev. D 97, 114025 (2018).
- [15] M. Ablikim *et al.* [BESIII Collaboration], Chin. Phys. C **37**, 123001 (2013).
- [16] M. Ablikim *et al.* [BESIII Collaboration], Chin. Phys. C **39**, 093001 (2015).
- [17] M. Ablikim et al. [BESIII Collaboration], Chin. Phys. C 41 013001 (2017).

- [18] Akhmetshin et al. [CMD-2 Collaboration] Phys. Lett. B 434 426 (1988).
 Akhmetshin et al. [CMD-2 Collaboration] Phys. Lett. B 476 33 (2000).
- [19] B. Aubert *et al.* [BaBar Collaboration], Phys. Rev. D **70**, 072004 (2004).
- [20] A. Antonelli *et al.* [DM2 Collaboration], Z. Phys. C 56, 15 (1992).
- [21] J. P. Lees et al. [BaBar Collaboration], Phys. Rev. D 96, 092009 (2017).
- [22] H. Hu [BESIII Collaboration], Nucl. Part. Phys. Proc. 287-288, 61 (2017).
- [23] B. Andersson and H. Hu, arXiv:hep-ph/9910285 (1999).