Calculation of $K \to \pi\pi$ decay amplitudes with an improved Wilson fermion action in a nonzero momentum frame in lattice QCD

N. Ishizuka,^{1,2} K.-I. Ishikawa,³ A. Ukawa,^{4,5} and T. Yoshié^{1,2}

¹ Center for Computational Sciences,

University of Tsukuba, Tsukuba, Ibaraki 305-8577, Japan

² Graduate School of Pure and Applied Sciences,

University of Tsukuba, Tsukuba, Ibaraki 305-8571, Japan

³ Graduate School of Science, Hiroshima University,

Higashi-Hiroshima, Hiroshima 739-8526, Japan

⁴ RIKEN Advanced Institute for Computational Science, Kobe, Hyogo 650-0047, Japan *

⁵ Center for World Premier International Research Center Initiative (WPI),

Japan Society for the Promotion of Science, Tokyo 102-0083, Japan[†]

(Dated: December 24, 2018)

Abstract

We present our result for the $K \to \pi\pi$ decay amplitudes for both the $\Delta I = 1/2$ and 3/2 processes with the improved Wilson fermion action. In order to realize the physical kinematics, where the pions in the final state have finite momenta, we consider the decay process $K(\mathbf{p}) \to \pi(\mathbf{p}) + \pi(\mathbf{0})$ in the nonzero momentum frame with momentum $\mathbf{p} = (0, 0, 2\pi/L)$ on the lattice. Our calculations are carried out with $N_f = 2 + 1$ gauge configurations generated with the Iwasaki gauge action and nonperturbatively O(a)-improved Wilson fermion action at a = 0.091 fm (1/a = 2.176 GeV), $m_{\pi} = 260 \text{ MeV}$, and $m_K = 570 \text{ MeV}$ on a $48^3 \times 64$ (La = 4.4 fm) lattice. For these parameters the energy of the K meson is set at that of two-pion in the final state. We obtain $\text{Re}A_2 =$ $2.431(19) \times 10^{-8} \text{ GeV}$, $\text{Re}A_0 = 51(28) \times 10^{-8} \text{ GeV}$, and $\epsilon'/\epsilon = 1.9(5.7) \times 10^{-3}$ for a matching scale $q^* = 1/a$ where the errors are statistical. The dependence on the matching scale q^* of these values is weak. The systematic error arising from the renormalization factors is expected to be around 1.3% for $\text{Re}A_2$ and 11% for $\text{Re}A_0$. Prospects toward calculations with the physical quark mass are discussed.

PACS numbers: 11.15.Ha, 12.38.Gc, 13.25.Es

[†]Address after April 2018

I. INTRODUCTION

Calculation of the $K \to \pi\pi$ decay amplitudes is very important to quantitatively understand the $\Delta I = 1/2$ rule of the K meson decay and to theoretically predict the direct CPviolation parameter (ϵ'/ϵ) from the standard model. A direct lattice QCD calculation of the decay amplitudes for the $\Delta I = 3/2$ process has been attempted for a long time. The RBC-UKQCD Collaboration presented the results at the physical quark mass in Ref. [1], and those in the continuum limit in Ref. [2], which shows good agreement with experiment.

A direct calculation of the decay amplitudes for the $\Delta I = 1/2$ process has been unsuccessful for a long time, due to large statistical fluctuations coming from the disconnected diagrams. A first direct calculation was reported by the RBC-UKQCD Collaboration in Ref. [3] at the pion mass $m_{\pi} = 422$ MeV. They also presented a result at a smaller quark mass ($m_{\pi} = 330$ MeV) at Lattice 2011 [4]. They used the domain wall fermion action in their calculations which preserves the chiral symmetry on the lattice.

Expanding on the earlier works by Bernard *et al.* [5] and by Donini *et al.* [6], we showed in Ref. [7] that mixings with four-fermion operators with wrong chirality are absent even for the Wilson fermion action for the parity odd process in both the $\Delta I = 3/2$ and 1/2channels due to *CPS* symmetry. Therefore, after subtraction of an effect from the lower dimensional operator, a direct calculation of the decay amplitudes with the Wilson fermion action is possible without complications from operators with wrong chirality, as for the case with chirally symmetric lattice actions. A potential advantage with the Wilson fermion action over chirally symmetric lattice actions such as the domain wall action is that the computational cost is generally smaller. Hence, with the same amount of computational resources, a statistical improvement may be expected with the lattice calculation of the decay amplitudes, albeit this point has to be verified by actual calculations. We reported a first result with the Wilson fermion action at the pion mass $m_{\pi} = 280$ MeV in Ref. [7].

In both the RBC-UKQCD and our calculations of the $\Delta I = 1/2$ process referred above, the kinematics was a K meson at rest decaying to two zero momentum pions at an unphysical quark mass satisfying $m_K \sim 2m_{\pi}$. The RBC-UKQCD Collaboration reported a first direct calculation in the physical kinematics, where the pions in the final state have finite momenta, at the physical quark mass in Ref. [8]. They utilized the G-parity boundary condition in the spacial directions, to extract the decay amplitude from the $K \to \pi\pi$ time correlation function for the ground state of the two-pion in the physical kinematics.

In the present work, we consider the K meson decay in the physical kinematics by the nonzero momentum frame imposing the periodic boundary condition in the spacial directions. We calculate the decay amplitudes for the decay process $K(\mathbf{p}) \to \pi(\mathbf{p}) + \pi(\mathbf{0})$ with momentum $\mathbf{p} = (0, 0, 2\pi/L)$ on the lattice. We set the light quark mass so that the energy of the initial K meson equals to that of the final two-pion state. An advantage of using nonzero momentum in the periodic boundary condition over the G-parity boundary conditions is that gauge configurations, generated previously with the normal boundary condition for the other study and published on some databases, can be used.

Our calculations have been carried out on the HA-PACS and the COMA at University of

Tsukuba, the K computer at the RIKEN Advanced Institute for Computational Science, and the Oakforest-PACS at the Joint Center for Advanced High Performance Computing. This paper is organized as follows. In Sec. II we describe the method of calculation used in the present work. The simulation parameters are also given. We present our results in Sec. III. In Sec. IV conclusions of the present work are given and prospects toward calculations with the physical quark mass are discussed.

II. METHOD

A. $\Delta S = 1$ weak operators

In this section the renormalization of the weak operators for the Wilson fermion action is reviewed. The details have been shown in Ref. [7]. The effective Hamiltonian of the $K \to \pi\pi$ decay can be written as [9]

$$H = \frac{G_F}{\sqrt{2}} \left(V_{us}^* V_{ud} \right) \sum_{i=1}^{10} \left(z_i(\mu) + \tau y_i(\mu) \right) Q_i(\mu) , \qquad (1)$$

with $\tau = -(V_{ts}^*V_{td}) / (V_{us}^*V_{ud})$, and $z_i(\mu)$ and $y_i(\mu)$ $(i = 1, 2, \dots 10)$ are the coefficient functions at renormalization scale μ . Here we consider the case $\mu \leq m_c$, where three light quarks, up, down and strange, are the active quarks in the theory. The ten operators $Q_i(\mu)$ $(i = 1, 2, \dots 10)$ denote the $\Delta S = 1$ four-fermion operators renormalized at μ . The $K \to \pi\pi$ decay amplitude is obtained by $A_I = \langle K | H | \pi\pi; I \rangle$ for the two-pion state with the isospin I.

The $K \to \pi \pi$ matrix elements $\langle K|Q_i|\pi\pi; I \rangle$ calculated on the lattice are converted to those in the continuum by the renormalization factor for the operators Q_i . In the Wilson fermion action, the chiral symmetry is broken explicitly. Hence mixings among different chiral multiplets are in general allowed, and new operators arise through radiative corrections. However, such a problem is absent for the parity odd part of the operators of Q_i due to the *CPS* symmetry.

The mixing to lower dimensional operators is allowed. From the CPS symmetry and the equation of motion of the quark, there is only one operator with the dimension less than 6, which is

$$Q_P = (m_d - m_s) \cdot \bar{s}\gamma_5 d . \tag{2}$$

This operator also appears in the continuum, but does not yield nonvanishing contributions to the physical decay amplitudes, since it is a total derivative operator. However, this is not valid for the Wilson fermion action due to chiral symmetry breaking, and the operator (2) does give nonzero unphysical contributions to the amplitudes. This contribution should be subtracted nonperturbatively, because the mixing coefficient includes a power divergence due to the lattice cutoff growing as $1/a^2$. We can subtract it as

$$\overline{Q}_i = Q_i - \beta_i Q_P \ , \tag{3}$$

by imposing the following condition [10, 11],

$$\langle 0 | \overline{Q}_i | K \rangle = \langle 0 | Q_i - \beta_i \cdot Q_P | K \rangle = 0 , \qquad (4)$$

for each operator Q_i . The matrix of the renormalization factor of the subtracted operators \overline{Q}_i has the same structure as in the case in which chiral symmetry is preserved.

B. Simulation parameters

Our calculations are carried out with $N_f = 2 + 1$ gauge configurations generated with the Iwasaki gauge action and nonperturbatively O(a)-improved Wilson fermion action on a $48^3 \times 64$ at $\beta = 1.9$. The hopping parameters are $\kappa_{ud} = 0.137712$ for the up and the down quark, and $\kappa_s = 0.136400$ for the strange quark. We use the same algorithm for a generation of the gauge configurations, and the same value of β and the improved factor $C_{SW} = 1.7150$ as in Ref. [12].

We measure hadron Green's functions and the K meson decay amplitudes at every 10 trajectories. The total length of the run is 9800 trajectories and the total number of gauge configurations employed for the measurement is 980. We estimate statistical errors by the jackknife method with bins of 20 configurations (200 trajectory). The parameters determined from the spectrum analysis are a = 0.091 fm (1/a = 2.176 GeV) for lattice spacing, La = 4.37 fm for spatial lattice size, and

$$m_{\pi} = 0.11794(33) \ (\ 256.63(72) \ \text{MeV} \) ,$$

$$m_{K} = 0.26275(20) \ (\ 571.74(43) \ \text{MeV} \) , \qquad (5)$$

for the pion and the K meson mass.

In the present work, we consider the $K \to \pi\pi$ decay in the physical kinematics, where the pions in the final state have finite momenta. In order to realize this, we calculate the decay amplitudes for the decay process $K(\mathbf{p}) \to \pi(\mathbf{p}) + \pi(\mathbf{0})$ in the nonzero momentum frame with momentum $\mathbf{p} = (0, 0, 2\pi/L)$ on the lattice. We set the light quark mass so that the energy difference between the initial K meson and the final two-pion state vanishes. On our gauge configurations the energy difference is $\Delta E \equiv E_K - E_{\pi\pi}^I = -4.7(1.4)$ MeV for I = 2 and 9.8(7.8) MeV for I = 0 as shown in the following section. In the present work, we assume that these mismatches of the energy give only small effects to the decay amplitudes.

C. Time correlation function for $K \to \pi \pi$

We extract the matrix element $\langle K | \overline{Q}_i | \pi \pi; I \rangle$ from the time correlation function for the $K \to \pi \pi$ process,

$$G_i^I(t, t_1, t_2) = \frac{1}{T} \sum_{\delta=0}^{T-1} \langle 0 | W_{K^0}(t_K + \delta) \overline{Q}_i(t + \delta) W_{\pi\pi}^I(t_1 + \delta, t_2 + \delta) | 0 \rangle , \qquad (6)$$

where $\overline{Q}_i(t)$ is the subtracted weak operator at the time slice t defined by

$$\overline{Q}_i(t) = \sum_{\mathbf{x}} \overline{Q}_i(\mathbf{x}, t) , \qquad (7)$$

with the subtracted operator $\overline{Q}_i(\mathbf{x}, t)$ at the space-time position (\mathbf{x}, t) defined in (3).

The operator $W_{K^0}(t)$ in (6) is the wall source for the K^0 meson with the momentum $\mathbf{p} = (0, 0, -p) \ (p = 2\pi/L)$ at the time slice t,

$$W_{K^0}(t) = -\left[\overline{W}_d(-p,t)\gamma_5 W_s(0,t) + \overline{W}_d(0,t)\gamma_5 W_s(-p,t)\right]/2, \qquad (8)$$

where the wall source for the quark q = u, d, s with the momentum $\mathbf{k} = (0, 0, k)$ is given by

$$W_q(k,t) = \sum_{\mathbf{x}} q(\mathbf{x},t) e^{i\mathbf{x}\cdot\mathbf{k}} , \qquad (9)$$

$$\overline{W}_{q}(k,t) = \sum_{\mathbf{x}} \overline{q}(\mathbf{x},t) e^{i\mathbf{x}\cdot\mathbf{k}} .$$
(10)

We adopt $K^0 = -\bar{d}\gamma_5 s$ as the neutral K meson operator, so our correlation function has an extra minus from the usual convention.

The operator $W_{\pi\pi}^{I}(t_{1}, t_{2})$ in (6) is the wall source for the two-pion state with the isospin I with the momentum $\mathbf{p} = (0, 0, p)$ $(p = 2\pi/L)$,

$$W_{\pi\pi}^{I}(t_{1}, t_{2}) = \left[\tilde{W}_{\pi\pi}^{I}(k_{1}, k_{2}, t_{1}, t_{2}) + (t_{1} \leftrightarrow t_{2}) + (k_{1} \leftrightarrow k_{2}) + (t_{1} \leftrightarrow t_{2}, k_{1} \leftrightarrow k_{2}) \right] / 4 , \quad (11)$$

with $k_1 = p = 2\pi/L$ and $k_2 = 0$, where

$$\tilde{W}_{\pi\pi}^{I=2}(k_1, k_2, t_1, t_2) = \left(W_{\pi^0}(k_1, t_1) W_{\pi^0}(k_2, t_2) + W_{\pi^+}(k_1, t_1) W_{\pi^-}(k_2, t_2) \right) / \sqrt{3} , \qquad (12)$$

$$\tilde{W}_{\pi\pi}^{I=0}(k_1,k_2,t_1,t_2) = \left(-W_{\pi^0}(k_1,t_1)W_{\pi^0}(k_2,t_2)/\sqrt{2} + \sqrt{2}W_{\pi^+}(k_1,t_1)W_{\pi^-}(k_2,t_2)\right)/\sqrt{3} . (13)$$

The operator $W_{\pi^i}(k,t)$ is the wall source for π^i meson with the momentum $\mathbf{k} = (0,0,k)$ at the time slice t,

$$W_{\pi^{i}}(k,t) = \left[\tilde{W}_{\pi^{i}}(k_{1},k_{2},t) + (k_{1} \leftrightarrow k_{2}) \right] / 2 , \qquad (14)$$

with $k_1 = k$ and $k_2 = 0$, where

$$\tilde{W}_{\pi^+}(k_1, k_2, t) = -\overline{W}_d(k_1, t)\gamma_5 W_u(k_2, t) , \qquad (15)$$

$$\tilde{W}_{\pi^{0}}(k_{1},k_{2},t) = \left(\overline{W}_{u}(k_{1},t)\gamma_{5}W_{u}(k_{2},t) - \overline{W}_{d}(k_{1},t)\gamma_{5}W_{d}(k_{2},t)\right)/\sqrt{2} , \qquad (16)$$

$$\tilde{W}_{\pi^{-}}(k_1, k_2, t) = \overline{W}_u(k_1, t)\gamma_5 W_d(k_2, t) .$$
(17)

The periodic boundary condition is imposed in all directions. The summation over δ , where T = 64 denotes the temporal size of the lattice, is taken in (6) to improve the statistics. The time slice of the K meson is set at $t_K = 29$. The wall source of each pion is separated by four lattice unit according to $t_1 = 0$ and $t_2 = 4$ in (6) to improve the statistics following the suggestion by Ref. [8]. The gauge configurations are fixed to the Coulomb gauge at the time slice of the wall source $t_K + \delta$, $t_1 + \delta$ and $t_2 + \delta$ for each δ . The mixing coefficient of the lower dimensional operator, β_i in (3), is obtained from the following ratio of the time correlation function $K \to 0$,

$$\beta_{i} = \sum_{\delta_{1}=0}^{T-1} \langle 0 | W_{K^{0}}^{0}(t_{K}+\delta_{1}) Q_{i}(t+\delta_{1}) | 0 \rangle / \sum_{\delta_{2}=0}^{T-1} \langle 0 | W_{K^{0}}^{0}(t_{K}+\delta_{2}) Q_{P}(t+\delta_{2}) | 0 \rangle , \qquad (18)$$

in the large $t_K - t$ region, where $W_{K^0}^0(t)$ is the wall source for the K^0 meson with the zero momentum given from (8) by setting p = 0, and $Q_i(t) = \sum_{\mathbf{x}} Q_i(\mathbf{x}, t)$ and $Q_P(t) = \sum_{\mathbf{x}} Q_P(\mathbf{x}, t)$, with the operator $Q_i(\mathbf{x}, t)$ and $Q_P(\mathbf{x}, t)$ defined in (2) at the space-time position (\mathbf{x}, t) .

The quark contractions of the $K \to \pi\pi$ time correlation function $G_i^I(t, t_1, t_2)$ in (6) are given by (57), (58) and (59) in Ref. [7]. A subtraction of the contributions of the vacuum diagram, $\langle 0|W_{K^0}(t_K + \delta)\overline{Q}_i(t + \delta)|0\rangle\langle 0|W_{\pi\pi}^I(t_1 + \delta, t_2 + \delta)|0\rangle$, is not necessary in the present case of the nonzero momentum frame. Those of the $K \to 0$ time correlation function in (18) are given by (60), (61) and (62) in Ref. [7].

The quark loop at the weak operator, the quark propagator starting from the position of the weak operator and ending at the same position, appears in the quark contractions for the $K \to \pi\pi$ and the $K \to 0$ processes. We calculate them by the same method as the previous work in Ref. [7], where the stochastic methods with the hopping parameter expansion technique (HPE) and the truncated solver method (TSM) proposed in Ref. [13] are used. As found in the previous work, we find that the first term of TSM in (77) in Ref. [7] is negligible for all time correlation functions also in the present work, when the stopping condition is set at $R < 1.2 \times 10^{-6}$. Thus we adopt $N_R = 0$ and $N_T = 10$ with this stopping condition in the calculation of the quark loop.

D. Time correlation function for $\pi\pi \to \pi\pi$

We calculate two types of time correlation functions for the $\pi\pi \to \pi\pi$ process to obtain the normalization factors which are needed to extract the matrix elements $\langle K | \overline{Q}_i | \pi\pi; I \rangle$ from the time correlation function $G_i^I(t, t_1, t_2)$ in (6). These are point-wall and wall-wall time correlation functions, which are defined by

$$G_{PW}^{I}(t,t_{1},t_{2}) = \frac{1}{T} \sum_{\delta=0}^{T-1} \langle 0 | (\pi\pi)^{I}(t+\delta) W_{\pi\pi}^{I}(t_{1}+\delta,t_{2}+\delta) | 0 \rangle , \qquad (19)$$

$$G^{I}_{WW}(t,t_{1},t_{2}) = \frac{1}{T} \sum_{\delta=0}^{T-1} \langle 0 | W^{I}_{\pi\pi}(t+\delta,t+[t_{2}-t_{1}]+\delta) W^{I}_{\pi\pi}(t_{1}+\delta,t_{2}+\delta) | 0 \rangle , \quad (20)$$

The operator $(\pi\pi)^{I}(t)$ is the operator for the two-pion with the isospin I with the momentum $\mathbf{p} = (0, 0, -p) \ (p = 2\pi/L),$

$$(\pi\pi)^{I}(t) = \left[\overline{(\pi\pi)}^{I}(k_{1}, k_{2}, t) + (k_{1} \leftrightarrow k_{2})\right]/2 , \qquad (21)$$

with $k_1 = -p$ and $k_2 = 0$, where

$$\overline{(\pi\pi)}^{I=2}(k_1,k_2,t) = \left(\pi^0(k_1,t)\pi^0(k_2,t) + \pi^+(k_1,t)\pi^-(k_2,t)\right)/\sqrt{3} , \qquad (22)$$

$$\overline{(\pi\pi)}^{I=0}(k_1,k_2,t) = \left(-\pi^0(k_1,t)\pi^0(k_2,t)/\sqrt{2} + \sqrt{2}\pi^+(k_1,t)\pi^-(k_2,t)\right)/\sqrt{3} .$$
(23)

The operator $\pi^i(k,t)$ is the operator for π^i meson with the momentum $\mathbf{k} = (0,0,k)$, defined by

$$\pi^+(k,t) = -\sum_{\mathbf{x}} \bar{d}(\mathbf{x},t)\gamma_5 u(\mathbf{x},t) \cdot e^{i\mathbf{x}\cdot\mathbf{k}} , \qquad (24)$$

$$\pi^{0}(k,t) = \sum_{\mathbf{x}} \left(\bar{u}(\mathbf{x},t)\gamma_{5}u(\mathbf{x},t) - \bar{d}(\mathbf{x},t)\gamma_{5}d(\mathbf{x},t) \right) / \sqrt{2} \cdot e^{i\mathbf{x}\cdot\mathbf{k}} , \qquad (25)$$

$$\pi^{-}(k,t) = \sum_{\mathbf{x}} \bar{u}(\mathbf{x},t)\gamma_{5}d(\mathbf{x},t) \cdot e^{i\mathbf{x}\cdot\mathbf{k}} .$$
(26)

The operator $W_{\pi\pi}^{I}(t_1, t_2)$ (I = 0, 2) is defined by (12) and (13). In the present work, we fix $t_1 = 0$ and $t_2 = 4$ in (19) and (20) as in the $K \to \pi\pi$ process.

The quark contractions for the $\pi\pi \to \pi\pi$ time correlation function are given by (89) and (90) in Ref. [7]. Subtractions of the contributions of the vacuum diagrams, $\langle 0|(\pi\pi)^{I}(t + \delta)|0\rangle\langle 0|W_{\pi\pi}^{I}(t_{1} + \delta, t_{2} + \delta)|0\rangle$ and $\langle 0|W_{\pi\pi}^{I}(t + \delta, t + [t_{2} - t_{1}] + \delta)|0\rangle\langle 0|W_{\pi\pi}^{I}(t_{1} + \delta, t_{2} + \delta)|0\rangle$, are not necessary in the present case of the nonzero momentum frame.

III. RESULTS

A. Energy of two-pion state

The time correlation functions for the $\pi\pi \to \pi\pi$ process $G^{I}_{PW}(t, t_1, t_2)$ in (19) and $G^{I}_{WW}(t, t_1, t_2)$ in (20) behave in the large time region as

$$G_{PW}^{I}(t, t_1, t_2) = A^{I} \cdot f(t, t_{\pi}, E_{\pi\pi}^{I}) + C^{I} \cdot f(t, t_{\pi}, S_{\pi}) , \qquad (27)$$

$$G^{I}_{WW}(t, t_1, t_2) = A^{I}_{\pi\pi} \cdot f(t, t_{\pi}, E^{I}_{\pi\pi}) + D^{I} \cdot f(t, t_{\pi}, S_{\pi}) , \qquad (28)$$

with $t_{\pi} = (t_1 + t_2)/2$, where

$$f(t, t_{\pi}, m) = e^{-m \cdot |t - t_{\pi}|} + e^{-m \cdot (T - |t - t_{\pi}|)} , \qquad (29)$$

 $E_{\pi\pi}^{I}$ is the energy of the two-pion state with the isospin I, $S_{\pi} = \sqrt{m_{\pi}^{2} + p^{2}} - m_{\pi}$, A^{I} is a constant whose form is irrelevant, and

$$A^{I}_{\pi\pi} = \langle 0 | W^{I}_{\pi\pi}(\Delta, -\Delta) | \pi\pi; I \rangle^{2} / \langle \pi\pi; I | \pi\pi; I \rangle , \qquad (30)$$

with $\Delta = (t_2 - t_1)/2$. The terms with the constant C^I and the D^I in (27) and (28) arise from the process in which either of the two pions propagates in the opposite time direction to the other pion (*i.e.*, around-the-world effect for the two-pion operator). The effective energy of the point-wall time correlation function $G_{PW}^{I}(t)$ is plotted in Fig. 1, where the effective energy E_{eff} at t is obtained by

$$\frac{f(t+4,t_{\pi},S_{\pi})\cdot G^{I}_{PW}(t+1,t_{1},t_{2}) - f(t+1,t_{\pi},S_{\pi})\cdot G^{I}_{PW}(t+4,t_{1},t_{2})}{f(t+3,t_{\pi},S_{\pi})\cdot G^{I}_{PW}(t,t_{1},t_{2}) - f(t,t_{\pi},S_{\pi})\cdot G^{I}_{PW}(t+3,t_{1},t_{2})} = \frac{f(t+4,t_{\pi},S_{\pi})\cdot f(t+1,t_{\pi},E_{eff}) - f(t+1,t_{\pi},S_{\pi})\cdot f(t+4,t_{\pi},E_{eff})}{f(t+3,t_{\pi},S_{\pi})\cdot f(t,t_{\pi},E_{eff}) - f(t,t_{\pi},S_{\pi})\cdot f(t+3,t_{\pi},E_{eff})} , \quad (31)$$

with determined value of $S_{\pi} = \sqrt{m_{\pi}^2 + p^2} - m_{\pi}$ from the correlation function of the pion. In the present work we set the source operator for the two-pion at $(t_1, t_2) = (0, 4)$ as mentioned in the previous subsection.

We find plateaus in the time region $t \ge 13$ for both I = 0 and 2. The value in the noninteracting two-pion case obtained by adding the effective energy of the pion with the momentum $\mathbf{p} = (0, 0, 2\pi/L)$ and that for the zero momentum, which corresponds to $E_{\text{free}} = \sqrt{m_{\pi}^2 + p^2} + m_{\pi}$, is plotted for comparison. We find that the two-pion energy for I = 2 is larger than E_{free} signifying repulsive interaction of the two-pion system, whereas that for I = 0 is smaller showing attractive interaction.

In the extraction of the matrix elements $\langle K|\overline{Q}_i|\pi\pi;I\rangle$ from the time correlation function $G_i^I(t,t_1,t_2)$ in (6), the values of $E_{\pi\pi}^I$ and $A_{\pi\pi}^I$ are needed. Since the statistical error of the point-wall correlation function $G_{PW}^I(t,t_1,t_2)$ is smaller than that for the wall-wall function $G_{WW}^I(t,t_1,t_2)$, we first extract the energy $E_{\pi\pi}^I$ from $G_{PW}^I(t,t_1,t_2)$ with the determined value of $S_{\pi} = \sqrt{m_{\pi}^2 + p^2} - m_{\pi}$ from the correlation function of the pion. We then extract the amplitude $A_{\pi\pi}^I$ from $G_{WW}^I(t,t_1,t_2)$ by fitting to (28) with the determined value of $E_{\pi\pi}^I$ and S_{π} , and regarding $A_{\pi\pi}^I$ and D^I as unknown parameters. The results for $E_{\pi\pi}^I$ and $A_{\pi\pi}^I$ are

$$E_{\pi\pi}^{I=2} = 0.29519(62) , \qquad A_{\pi\pi}^{I=2} = 1.0734(67) \times 10^{21} , \qquad (32)$$

$$E_{\pi\pi}^{I=0} = 0.2885(36) , \qquad A_{\pi\pi}^{I=0} = 1.034(39) \times 10^{21} , \qquad (33)$$

in the lattice unit, where we adopt the fitting range t = [14, 26] for I = 2 and t = [14, 20]for I = 0. The energy difference between the initial K meson and the final two-pion state $\Delta E^{I} = E_{K} - E_{\pi\pi}^{I} (E_{K} = \sqrt{m_{K} + p^{2}}, p = 2\pi/L)$ are

$$\Delta E^{I=2} = -0.00216(62) \ (-4.7(1.4) \,\mathrm{MeV}) \ , \tag{34}$$

$$\Delta E^{I=0} = 0.0045(36) \quad (9.8(7.8) \,\mathrm{MeV}) \;. \tag{35}$$

In the present work, we assume that these violations of energy conservation yield only small effects to the results for the $K \to \pi\pi$ decay amplitudes.

B. $K \rightarrow \pi\pi$ matrix elements

In order to extract the $K \to \pi\pi$ matrix element, we consider an effective matrix element $M_i^I(t)$, which behaves as $M_i^I(t) = M_i^I \equiv \langle K | \overline{Q}_i(\mathbf{x}, 0) | \pi\pi; I \rangle$ in the time region $(t_1, t_2) \ll t \ll t_K$. It can be constructed from the time correlation function $G_i^I(t, t_1, t_2)$ in (6) by

$$M_i^I(t) = \frac{G_i^I(t, t_1, t_2)}{\sqrt{A_K A_{\pi\pi}^I}} \cdot F^I \cdot e^{E_K(t_K - t) + E_{\pi\pi}^I(t - t_\pi)} \times (-1) , \qquad (36)$$

where $t_{\pi} = (t_1 + t_2)/2$. Here, the energy of the K meson E_K , and the energy of the two-pion state $E_{\pi\pi}^I$ are fixed at the values obtained from the time correlation function of the K meson and the $\pi\pi \to \pi\pi$. The factor (-1) comes from our convention of the K^0 operator in (8). The constant $A_K = \langle 0|W_K|K\rangle^2/\langle K|K\rangle$ is estimated from the wall-wall propagator of the K meson, with the value $A_K = 2.3544(48) \times 10^{10}$ in the lattice unit. The constant $A_{\pi\pi}^I$ is defined by (30) and its value is given by (32) or (33).

The constant F^{I} in (36) is the Lellouch-Lüscher factor [14] in the nonzero momentum frame with the momentum $|\mathbf{p}| = p$ given in Refs. [15, 16],

$$(F^{I})^{2} = \langle K|K\rangle \cdot \langle \pi\pi; I|\pi\pi; I\rangle / V^{2} = (4\pi) \left(\frac{(E_{\pi\pi}^{I})^{2} m_{K}}{p_{c}^{3}}\right) \left(p_{c} \frac{\partial \delta^{I}(p_{c})}{\partial p_{c}} + q_{c} \frac{\partial \phi(q_{c})}{\partial q_{c}}\right) , \qquad (37)$$

where V is the lattice volume $V = L^3$, $\delta^I(p_c)$ is the two-pion scattering phase shift for the isospin I at the scattering momentum $p_c^2 = ((E_{\pi\pi}^I)^2 - p^2)/4 - m_{\pi}^2$, and the function $\phi(q_c)$ at $q_c = p_c \cdot L/(2\pi)$ is defined in Refs. [15, 16]. In the noninteracting two-pion case, the factor takes the form $(F^I)^2 \equiv (F|_{\text{free}})^2 = (m_{\pi} + E_{\pi})^2 E_K V$, where $E_{\pi} = \sqrt{m_{\pi}^2 + p^2}$ and $E_K = \sqrt{m_K^2 + p^2}$ ($p = 2\pi/L$). For the interacting case, we need the value of the first derivative of the phase shift $\delta^I(p_c)$ with the momentum p_c to calculate the factor. However, the phase at only one momentum is calculated in the present work and the derivative cannot be evaluated. In the present work, we estimate the factor with an approximation,

$$\delta^{I}(p_{c}) = p_{c} \frac{\partial \delta^{I}(p_{c})}{\partial p_{c}} + \mathcal{O}(p_{c}^{3}) , \qquad (38)$$

neglecting the cubic term, leaving a precise estimation of the factor to study in the future. The calculated values of the Lellouch-Lüscher factors are tabulated in Table I. We find that the main contribution to the factor comes from the term $q_c \cdot (\partial \phi(q_c)/\partial q_c)$ while the term with the derivative of the phase shift is small (2% for the I = 2 and 12% for the I = 0 case). We consider from this that our approximation for the phase shift in (38) does not make a large systematic error.

Our results for the effective matrix elements for the $\Delta I = 3/2$ process are plotted in Fig. 2 and Fig. 3. We do not find plateaus. Rather they show a large and systematic time dependence in the time region $(t_1 = 0, t_2 = 4) \ll t \ll (t_K = 29)$. This time dependence can be explained by the effect of the two pions propagating in the opposite time directions (*i.e.*, around-the-world effect for the two-pion operator) as follows.

Including the process in which either of the two pions propagates in the opposite direction to the other pion, the time dependence of the correlation function is given by

$$G(t, t_{1}, t_{2}) = F_{1}(t) + F_{2}(t) + F_{3}(t) , \qquad (39)$$

$$F_{1}(t) = \langle 0 | W_{K}(t_{K}) | K(p) \rangle \cdot \langle K(p) | \overline{Q}(t) | (\pi\pi)(p) \rangle \times \langle (\pi\pi)(p) | W_{\pi\pi}(t_{1}, t_{2}) | 0 \rangle = A' \cdot e^{-E_{K}(t_{K}-t)} e^{-E_{\pi\pi}^{I}(t-t_{\pi})} , \qquad (40)$$

$$F_{2}(t) = \langle \pi(0) | W_{K}(t_{K}) | K(p)\pi(0) \rangle \cdot \langle K(p)\pi(0) | \overline{Q}(t) | \pi(p) \rangle$$

$$\times \langle \pi(p) | W_{\pi\pi}(t_1, t_2) | \pi(0) \rangle \times e^{-m_{\pi}T} = B' \cdot e^{t_K(-E_K)} e^{t_{\pi}(E_{\pi}-m_{\pi})} e^{t(-E_{\pi}+m_{\pi}+E_K)} e^{-m_{\pi}T} ,$$
(41)

$$F_{3}(t) = \langle \pi(-p) | W_{K}(t_{K}) | K(p)\pi(-p) \rangle \cdot \langle K(p)\pi(-p) | \overline{Q}(t) | \pi(0) \rangle \\ \times \langle \pi(0) | W_{\pi\pi}(t_{1}, t_{2}) | \pi(-p) \rangle \times e^{-E_{\pi}T} \\ = C' \cdot e^{t_{K}(-E_{K})} e^{t_{\pi}(-E_{\pi}+m_{\pi})} e^{t(E_{\pi}-m_{\pi}+E_{K})} e^{-E_{\pi}T} , \qquad (42)$$

with $t_{\pi} = (t_1 + t_2)/2$, where the label of the isospin *I* and *i* for the operator Q_i are omitted. States K(k) and $\pi(k)$ are the *K* meson and the pion with the momentum $\mathbf{k} = (0, 0, k)$ $(k = p, 0, -p, (p = 2\pi/L)), E_K = \sqrt{m_K^2 + p^2}$ and $E_{\pi} = \sqrt{m_{\pi}^2 + p^2}$. The second and third terms in (39), $F_2(t)$ and $F_3(t)$, are the contributions from the around-the-world effect for the two-pion operator. The constant A' corresponds to the $K \to \pi\pi$ matrix element, and B' and C' to the $K\pi \to \pi$. The around-the-world effects for the *K* meson, which are suppressed by $\exp(-E_KT)$, are neglected in these equations. From (40), (41) and (42), the time dependence of the effective matrix element M(t) in (36) can be written as

$$M(t) = A + B \cdot e^{tS_{\pi}} + C \cdot e^{-tS_{\pi}} , \qquad (43)$$

with $S_{\pi} = E_{\pi\pi} - E_{\pi} + m_{\pi}$, where the constant A is the $K \to \pi\pi$ matrix element, $M_i^I = \langle K | \overline{Q}_i(\mathbf{x}, 0) | \pi\pi; I \rangle$. The other constants B and C correspond to unphysical matrix elements for the $K\pi \to \pi$ process, including exponential factors for t_{π} and T.

We try to extract the $K \to \pi\pi$ matrix elements by fitting the effective matrix elements $M_i^I(t)$ to the fitting function (43) with the determined value of S_{π} from the correlation function of the pion, regarding A, B, and C as unknown parameters. Results of the fitting are plotted in Fig. 2 and Fig. 3 by curved lines, and the extracted values of the matrix elements $A = M_i^I$ are shown by straight lines with one sigma band. We adopt the fitting range t = [13, 18]. The chi-squares of the fitting take very small values, $\chi^2/n.o.d = 9.6 \times 10^{-2}$, 3.0×10^{-4} , 4.6×10^{-4} for the $M_{1,7,8}^{I=2}$. Therefore the time dependence of the effective matrix element is explained well by the around-the-world effect for the two-pion operator and a value $m_{\pi}T = 7.55$ in the present work is not large enough to neglect this effect. We also find that the $K \to \pi\pi$ matrix element can be safely extracted by the fitting with (43). The results of the $M_i^{I=2} = M_2^{I=2} = 2/3 \cdot M_{10}^{I=2} = 2/3 \cdot M_{10}^{I=2}$ due to the Fierz identity, are used.

We should consider this effect also for the $\Delta I = 1/2$ process as for the $\Delta I = 3/2$ process. In Fig. 4 the effective matrix elements $M_i^{I=0}(t)$ for the LL-type four-fermion operators $Q_{1,2,3,4,9,10}$ which have the spin structure $\bar{q}_1\gamma_{\mu}(1-\gamma_5)q_2 \bar{q}_3\gamma_{\mu}(1-\gamma_5)q_4$, are plotted. We do not observe clear time dependence within the statistical error. In Fig. 5 the matrix elements $M_i^{I=0}(t)$ for the LR-type four-fermion operators $Q_{5,6,7,8}$ which have the spin structure $\bar{q}_1\gamma_{\mu}(1-\gamma_5)q_2 \bar{q}_3\gamma_{\mu}(1+\gamma_5)q_4$, are plotted. We see large time dependence for these cases.

Ideally one should extract the matrix elements by the three parameter fit with (43) regarding A, B and C as unknown constants as was done for the $\Delta I = 3/2$ process, to control the around-the-world effect for the two-pion operator. But the statistics in the present work is not sufficient and the time range for the fitting cannot be taken large to obtain reliable results of the matrix elements. In the present work, we therefore extract

the matrix elements by a constant fit for the LL-type four-fermion operators $Q_{1,2,3,4,9,10}$ assuming that the around-the-world effects for these operators are small, given that the results in Fig. 4 do not show clear time dependence. For the LR-type four-fermion operators $Q_{5,6,7,8}$, for which we find a large time dependence, we use a three parameter fit with (43). We adopt the fitting range t = [13, 18]. The fits are carried out well and the chi-squares of the fitting are small for all cases. Results of the fitting are shown in Fig. 4 and Fig. 5, and tabulated in Table III.

C. $K \rightarrow \pi \pi$ decay amplitudes

The decay amplitudes can be written in terms of the bare matrix element M_i^I obtained on the lattice by

$$A_{I} = \langle K | H | \pi \pi; I \rangle = \sum_{i=1}^{10} M_{i}^{I} \overline{C}_{i} = \sum_{i=1}^{10} A_{I}(i) \quad , \quad (A_{I}(i) = M_{i}^{I} \overline{C}_{i}) , \quad (44)$$

with the effective Hamiltonian H in (1), where

$$\overline{C}_{i} = \sum_{j,k=1}^{10} Z_{ij}(q^{*}a) U_{jk}(q^{*},\mu) C_{k}(\mu) , \qquad (45)$$

$$C_{i}(\mu) = \frac{G_{F}}{\sqrt{2}} \left(V_{us}^{*} V_{ud} \right) \left(z_{i}(\mu) + \tau y_{i}(\mu) \right) , \qquad (46)$$

with $\tau = -(V_{ts}^*V_{td})/(V_{us}^*V_{ud})$. The functions $C_i(\mu)$ are the coefficient functions at the renormalization scale μ and the functions $U_{ij}(q^*,\mu)$ are the running factor of the operators Q_i from the scale q^* to μ , which have been given in Ref. [9]. In the present work we set $\mu = m_c = 1.275 \text{ GeV}$ and adopt the standard model parameters tabulated in Table IV in estimations of these functions. The factors $Z_{ij}(q^*a)$ in (45) are renormalization factors which have been calculated by perturbation theory in one-loop order in Ref. [17]. A non-perturbative determination is not yet available. For the renormalization in the continuum theory, we adopt the modified minimal subtraction scheme ($\overline{\text{MS}}$) with naive dimensional regularization scheme (NDR). We choose two values $q^* = 1/a$ and π/a as the matching scale from the lattice to the continuum theory in order to estimate the systematic error coming from higher orders of perturbation theory.

Our final results of the decay amplitudes at $m_{\pi} = 260 \text{ MeV}, m_K = 570 \text{ MeV}, La = 4.4 \text{ fm},$ and a = 0.091 fm are tabulated with the experimental values in Table V. Here, the direct CP violation parameter ϵ'/ϵ is obtained by

$$\operatorname{Re}(\epsilon'/\epsilon) = \frac{\omega}{\sqrt{2}|\epsilon|} \left(\frac{\operatorname{Im}A_2}{\operatorname{Re}A_2} - \frac{\operatorname{Im}A_0}{\operatorname{Re}A_0} \right) , \qquad (47)$$

with $\omega = \text{Re}A_2/\text{Re}A_0$, where the experimental value of the indirect *CP* violation parameter $|\epsilon| = 2.228 \times 10^{-3}$ [18] is used in the estimation. In the table the experimental value of

 $\operatorname{Re}(\epsilon'/\epsilon)$ is the average value of KTeV, NA48, and E731 measurements [18]. From Table V we learn that the dependence on q^* is negligible for most of the decay amplitudes, but it is very large for Im A_2 . A nonperturbative determination of the renormalization factor is necessary to obtain a reliable result for this value. We find a large enhancement of the $\Delta I = 1/2$ process over that for the $\Delta I = 3/2$ at our quark mass $m_{\pi} = 260$ MeV. The RBC-UKQCD Collaboration found a numerical mechanism for the enhancement in Ref. [19]. We confirm this numerical mechanism also in our case. Our result for A_0 , particularly for the imaginary part, still has a large statistical error so that we do not obtain a nonzero result for $\operatorname{Re}(\epsilon'/\epsilon)$ over the error. Improving statistics by devising a more efficient operator for the two-pion state is an important work reserved for the future.

The contributions of the bare matrix element M_i^I to the decay amplitude A_I ($A_I(i)$ in (44)) are tabulated in Table II for the $\Delta I = 3/2$ and in Table III for the $\Delta I = 1/2$ process. We find that the main contribution to Re A_2 comes from the operator Q_1 and Q_2 , and that to Im A_2 from Q_8 . The main contribution to Re A_0 comes from the operator Q_2 and that to Im A_0 from Q_6 .

IV. CONCLUSIONS AND PROSPECTS

We have reported on a calculation of the $K \to \pi\pi$ decay amplitudes with Wilson fermion action. In order to realize the physical kinematics, where the pions in the final state have finite momenta, we consider the decay process $K(\mathbf{p}) \to \pi(\mathbf{p}) + \pi(\mathbf{0})$ in the nonzero momentum frame with momentum $\mathbf{p} = (0, 0, 2\pi/L)$ on the lattice.

We have been able to show a large enhancement of the $\Delta I = 1/2$ process over that for the $\Delta I = 3/2$ at our quark mass ($m_{\pi} = 260 \text{ Mev}$). However, our result for A_0 , particularly for the imaginary part, still has a large statistical error so that we have not obtained a nonzero result for $\text{Re}(\epsilon'/\epsilon)$ over the error. Improving statistics by devising a more efficient operator for the I = 0 two-pion state is necessary for a precise determination of the decay amplitudes.

Our calculation is carried out away from the physical quark mass. For calculations near or on the physical quark mass, the following extension of the present work is necessary. The scattering momentum of the two-pion state $p = \sqrt{m_K^2/4 - m_\pi^2}$ at the physical quark mass takes a larger value than that in our heavier quark mass case. Thus, excited states of the two-pion system should be considered to match the energy with m_K . On our lattice (a = 0.091 fm and La = 4.4 fm) at the physical quark mass, the invariant mass of the two-pion state in the moving frame with the total momentum $\mathbf{P} = (1, 1, 0)$ in units of lattice momentum is 400 MeV for the ground state (corresponding to the two-pion state $|\pi(1, 1, 0), \pi(0, 0, 0)\rangle$ in the noninteracting two-pion case), and 490 MeV for the first excited state $(|\pi(1, 0, 0), \pi(0, 1, 0)\rangle)$. Therefore we have to calculate the decay amplitude for the first excited state. Calculation of such amplitudes is not trivial, because the ground and excited state are mixed by the two-pion interaction. The decay amplitude for the excited state can be calculated by the diagonalization method proposed in Ref. [20], but it has not been applied to the K meson decay. Therefore, an exploratory study of the method for the K meson decay is the next step in the direction of determining the decay amplitude at physical quark mass.

Acknowledgments

This research used computational resources of the K computer provided by the RIKEN Advanced Institute for Computational Science through the HPCI System Research Project (Project ID:hp160115). This work was supported in part by Grants-in-Aid of the Ministry of Education, Culture, Sports, Science and Technology No. 15H03650, and by Multidisciplinary Cooperative Research Program in CCS, University of Tsukuba.

- T. Blum *et al.* (RBC and UKQCD Collaborations), Phys. Rev. Lett. **108**, 141601 (2012) [arXiv:1111.1699]; Phys. Rev. **D86**, 074513 (2012) [arXiv:1206.5142].
- [2] T. Blum et al. (RBC and UKQCD Collaborations), Phys. Rev. D91, 074502 (2015) [arXiv:1502.00263].
- [3] T. Blum *et al.* (RBC and UKQCD Collaborations), Phys. Rev. D84, 114503 (2011) [arXiv:1106.2714].
- [4] Q. Liu (RBC and UKQCD Collaborations), PoS (Lattice 2011)(2011)287 [arXiv:1110.2143].
- [5] C.W. Bernard, T. Draper, G. Hockney, A. Soni, Nucl. Phys. Proc. Suppl. 4, 483 (1988).
- [6] A. Donini, V. Giménez, G. Martinelli, M. Talevi, A. Vladikas, Eur. Phys. J. C10, 121 (1999) [arXiv:hep-lat/9902030].
- [7] N. Ishizuka, K.-I. Ishikawa, A. Ukawa, T. Yoshié, Phys. Rev. D92, 074503 (2015) [arXiv:1505.05289].
- [8] Z. Bai *et al.* (RBC and UKQCD Collaborations), Phys. Rev. Lett. **115**, 212001 (2015) [arXiv:1505.07863]
- [9] For a review, see, G. Buchalla, A.J. Buras, M.E. Lautenbacher, Rev. Mod. Phys. 68, 1125 (1996) [arXiv:hep-hp/9512380].
- C.W. Bernard, T. Draper, A. Soni, H.D. Politzer, M.B. Wise, Phys. Rev. D32, 2343 (1985);
 C. Dawson, G. Martinelli, G.C. Rossi, C.T. Sachrajda, S. Sharpe, M. Talevi, M. Testa, Nucl. Phys. B514, 313 (1998) [arXiv:hep-lat/9707009].
- [11] L. Maiani, G. Martinelli, G. Rossi, M. Testa, Nucl. Phys. B289, 505 (1987); M. Testa, Nucl. Phys. Proc. Suppl. 63, 38 (1998) [arXiv:hep-lat/9709044].
- [12] S. Aoki et al. (PACS-CS Collaboration), Phys. Rev. D79, 034503 (2009) [arXiv:0807.1661].
- [13] G.S. Bali, S. Collins, A. Schäfer, Comput. Phys. Commun. 181, 1570 (2010) [arXiv:0910.3970].
- [14] L. Lellouch and M. Lüscher, Commun. Math. Phys. **219**, 31 (2001) [arXiv:hep-lat/0003023].
- [15] C.H. Kim, C.T. Sachrajda, S.R. Sharpe, Nucl. Phys. B727, 218 (2005) [arXiv:hep-lat/0507006].
- [16] N.H. Christ, C. Kim, T. Yamazaki, Phys. Rev. D72, 114506 (2005) [arXiv:hep-lat/0507009].
- [17] Y. Taniguchi, JHEP 04 (2012) 143 [arXiv:1203.1401].
- [18] M. Tanabashi et al. (Particle Data Group), Phys. Rev. D 98, 030001 (2018).
- [19] P.A. Boyle *et al.* (RBC and UKQCD Collaborations), Phys. Rev. Lett. **110**, 152001 (2013) [arXiv:1212.1474].
- [20] N. Ishizuka, Nucl. Phys. Proc. Suppl. **119**, 84 (2003) [hep-lat/0209108].

Figures

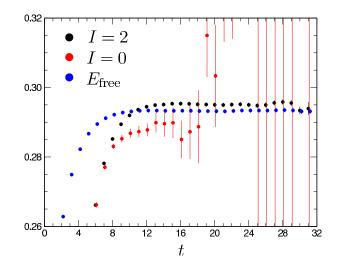


FIG. 1: Effective energy of the time correlation function $G_{PW}^{I}(t, t_1, t_2)$ for the $\pi\pi \to \pi\pi$ with the isospin I = 0 and I = 2. The source operator for the two-pion is located at $(t_1, t_2) = (0, 4)$. A value in the non-interaction case given by adding the effective energy of the pion with the momentum $\mathbf{p} = (0, 0, 2\pi/L)$ and that for the zero momentum, which corresponds to $E_{\text{free}} = \sqrt{m_{\pi}^2 + p^2} + m_{\pi}$, is plotted by blue symbol for a comparison.

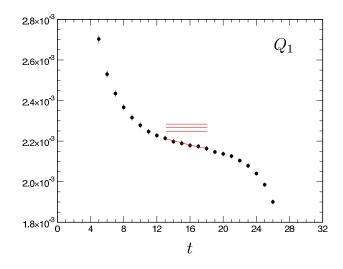


FIG. 2: Effective matrix element of $M_i^{I=2}(t)$ in (36) for the operator Q_1 in the lattice unit. The operator for the two-pion is located at $(t_1, t_2) = (0, 4)$ and the K meson at $t_K = 29$. The operator $Q_i(t)$ runs over the whole time extent. The result of the fitting to (43) in the time range t = [13, 18] is plotted by a curved line and the result of the $K \to \pi\pi$ matrix element is shown by a straight line with one sigma band.

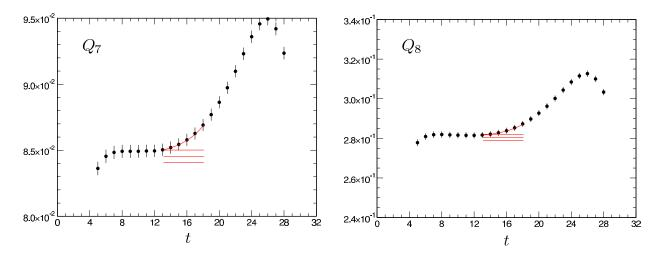


FIG. 3: Effective matrix elements of $M_i^{I=2}(t)$ in (36) for the operators $Q_{7,8}$, following the same convention as in Fig. 2.

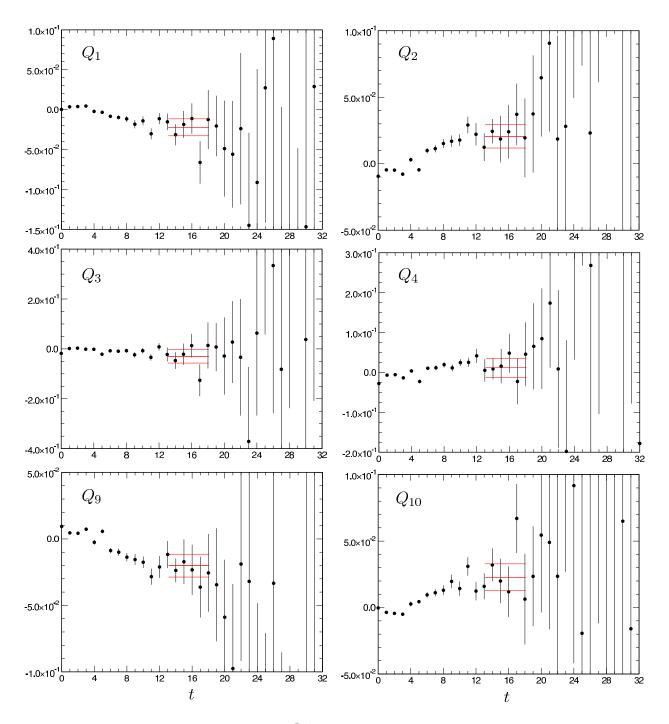


FIG. 4: Effective matrix element of $M_i^{I=0}(t)$ in (36) for the LL-type four-fermion operators $Q_{1,2,3,4,9,10}$, following the same convention as in Fig. 2.

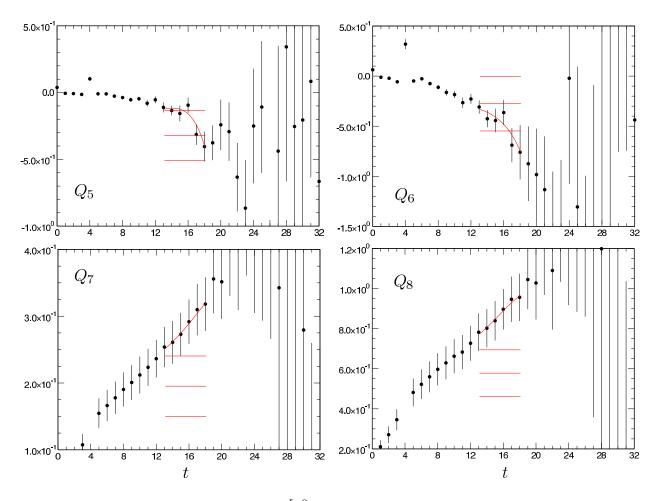


FIG. 5: Effective matrix element of $M_i^{I=0}(t)$ in (36) for the LR-type four-fermion operators $Q_{5,6,7,8}$, following the same convention as in Fig. 2.

Tables

	for $I = 2$	for $I = 0$
p_c	0.05993(25)	0.0512(50)
	$130.42(54)\mathrm{MeV}$	$111(11)\mathrm{MeV}$
$p_c \cdot (\partial \delta^I(p_c) / \partial p_c)$	-0.0429(78)	0.24(16)
$q_c \cdot (\partial \phi(q_c)/\partial q_c)$	2.0206(82)	1.75(15)
F^{I}	51.41(27)	63.9(8.6)
$F^I/F _{\rm free}$	0.9701(53)	1.21(16)

TABLE I: Lellouch-Lüscher factor F^I in (37).

TABLE II: Decay amplitude for the $\Delta I = 3/2$ process at $m_{\pi} = 260 \text{ MeV}$, $m_K = 570 \text{ MeV}$, La = 4.4 fm, and a = 0.091 fm. The second column gives the bare matrix elements $M_i^{I=2}$ for Q_i in the lattice unit. The other columns are their contribution to A_2 ($A_2(i)$ in (44)) for $q^* = 1/a$ and π/a .

<i>n</i> / a					
		$q^* = 1/a$		$q^* = \pi/a$	
i	M^I_i	$\operatorname{Re}A_2\left(\operatorname{GeV}\right)$	$\mathrm{Im}A_2(\mathrm{GeV})$	$\operatorname{Re}A_2(\operatorname{GeV})$	$\mathrm{Im}A_2(\mathrm{GeV})$
1	$2.266(18) \times 10^{-3}$	$-1.890(15) \times 10^{-08}$	0	$-1.455(11) \times 10^{-08}$	0
2	$= M_1^{I=2}$	$4.335(34) \times 10^{-08}$	0	$3.926(31) \times 10^{-08}$	0
7	$8.454(48) \times 10^{-2}$	$9.182(52) \times 10^{-11}$	$2.602(15) \times 10^{-13}$	$2.708(15) \times 10^{-10}$	$1.970(11) \times 10^{-13}$
8	$2.805(16) \times 10^{-1}$	$-2.444(14) \times 10^{-10}$	$-1.5518(87)\times10^{-12}$	$-3.614(20)\times 10^{-10}$	$-1.0736(60)\times 10^{-12}$
9	$= 3/2 \cdot M_1^{I=2}$	$-1.281(10) \times 10^{-12}$	$4.058(32) \times 10^{-13}$	$3.593(28) \times 10^{-12}$	$3.678(29) \times 10^{-13}$
10	$= 3/2 \cdot M_1^{I=2}$	$3.940(31) \times 10^{-12}$	$-1.896(15) \times 10^{-13}$	$4.432(35) \times 10^{-12}$	$-1.522(12) \times 10^{-13}$
Tot	-	$2.431(19) \times 10^{-08}$	$-1.0754(64) \times 10^{-12}$	$2.463(19) \times 10^{-08}$	$-6.611(42) \times 10^{-13}$

TABLE III: Decay amplitude for the $\Delta I = 1/2$ process at $m_{\pi} = 260 \text{ MeV}$, $m_K = 570 \text{ MeV}$, La = 4.4 fm, and a = 0.091 fm, following the same convention as in Table II.

		$q^* = 1/a$		$q^* = \pi/a$	
i	M^I_i	${ m Re}A_0({ m GeV})$	$\mathrm{Im}A_0(\mathrm{GeV})$	${ m Re}A_0({ m GeV})$	$\mathrm{Im}A_0(\mathrm{GeV})$
1	$-2.2(1.1) \times 10^{-02}$	$1.85(89) \times 10^{-07}$	0	$1.42(68) \times 10^{-07}$	0
2	$2.06(88) \times 10^{-02}$	$3.9(1.7) \times 10^{-07}$	0	$3.6(1.5) \times 10^{-07}$	0
3	$-3.0(2.7) \times 10^{-02}$	$5.3(4.8) \times 10^{-09}$	$1.1(1.0) \times 10^{-11}$	$7.0(6.4) \times 10^{-09}$	$9.5(8.6) \times 10^{-12}$
4	$1.2(2.4) \times 10^{-02}$	$0.6(1.2) \times 10^{-08}$	$0.8(1.6) \times 10^{-11}$	$0.7(1.4) \times 10^{-08}$	$0.7(1.5) \times 10^{-11}$
5	$-3.2(1.9) \times 10^{-01}$	$4.5(2.6) \times 10^{-08}$	$5.5(3.2) \times 10^{-11}$	$5.6(3.3) \times 10^{-08}$	$5.7(3.4) \times 10^{-11}$
6	$-2.8(2.7) \times 10^{-01}$	$-1.2(1.2) \times 10^{-07}$	$-1.6(1.6) \times 10^{-10}$	$-1.1(1.1) \times 10^{-07}$	$-1.3(1.3) \times 10^{-10}$
$\overline{7}$	$1.95(45) \times 10^{-01}$	$2.12(49) \times 10^{-10}$	$6.0(1.4) \times 10^{-13}$	$6.3(1.5) \times 10^{-10}$	$4.6(1.1) \times 10^{-13}$
8	$5.8(1.2) \times 10^{-01}$	$-5.0(1.0) \times 10^{-10}$	$-3.20(64)\times 10^{-12}$	$-7.4(1.5) \times 10^{-10}$	$-2.21(45) \times 10^{-12}$
9	$-2.01(86) \times 10^{-02}$	$7.6(3.2) \times 10^{-12}$	$-2.4(1.0) \times 10^{-12}$	$-2.13(91) \times 10^{-11}$	$-2.18(93) \times 10^{-12}$
10	$2.3(1.0) \times 10^{-02}$	$2.6(1.2) \times 10^{-11}$	$-1.27(56)\times 10^{-12}$	$3.0(1.3) \times 10^{-11}$	$-1.02(45) \times 10^{-12}$
Tot	-	$5.1(2.8) \times 10^{-07}$	$-0.9(1.4) \times 10^{-10}$	$4.6(2.4) \times 10^{-07}$	$-0.6(1.1) \times 10^{-10}$

TABLE IV: Standard model parameters used to evaluate the decay amplitudes in the present work (from Ref. [18]). $\tau = -(V_{ts}^*V_{td})/(V_{us}^*V_{ud})$ and $\Lambda_{\overline{\text{MS}}}^{(5)}$ is the lambda QCD for $N_f = 5$ theory. The standard representation of the CKM matrix of Ref. [18] is adopted, where the *CP* violation enters entirely through a complex phase of V_{td} , thus τ .

$\operatorname{Re}(\tau)$ $\operatorname{Im}(\tau)$	$0.0015999 \\ -0.0006469$
V_{us}	0.22452
V_{ud}	0.97446
G_F	$1.166 \times 10^{-5}{\rm GeV^{-2}}$
$\sin^2 \theta_W$	0.230
α (at $\mu = m_W$)	1/129
$\Lambda \frac{(5)}{MS}$	$231.4{\rm MeV}$
m_c	$1.275{ m GeV}$
m_b	$4.18\mathrm{GeV}$
m_t	$173.0{ m GeV}$
m_W	$80.379{ m GeV}$
m_Z	$91.1876{\rm GeV}$

TABLE V: Results of the $K \to \pi\pi$ decay amplitudes at $m_{\pi} = 260 \text{ MeV}$, $m_K = 570 \text{ MeV}$, La = 4.4 fm, and a = 0.091 fm, and the experimental values [18].

	$q^* = 1/a$	$q^* = \pi/a$	Exp.
$\operatorname{Re}A_2(\times 10^{-8}\mathrm{GeV})$	2.431 ± 0.019	2.463 ± 0.019	1.479 ± 0.004
$\operatorname{Re}A_0(\times 10^{-8}\mathrm{GeV})$	51.3 ± 27.5	45.9 ± 24.1	33.2 ± 0.2
${ m Re}A_0/{ m Re}A_2$	21.1 ± 11.3	18.6 ± 9.8	22.45 ± 0.06
$Im A_2 (\times 10^{-12} GeV)$ -	-1.0754 ± 0.0064	-0.6611 ± 0.0042	
$\mathrm{Im}A_0(\times 10^{-12}\mathrm{GeV})$	-89.1 ± 135.5	-64.9 ± 112.4	
$\operatorname{Re}(\epsilon'/\epsilon)(\times 10^{-3})$	1.94 ± 5.72	1.95 ± 5.77	1.66 ± 0.23