Phase ordering kinetics of the long-range Ising model

Henrik Christiansen,* Suman Majumder,[†] and Wolfhard Janke[‡]

Institut für Theoretische Physik, Universität Leipzig, Postfach 100 920, 04009 Leipzig, Germany

(Dated: January 11, 2019)

We use an efficient method that eases the daunting task of simulating dynamics in spin systems with long-range interaction. Our Monte Carlo simulations of the long-range Ising model for the nonequilibrium phase ordering dynamics in two spatial dimensions perform significantly faster than the standard Metropolis approach and considerably more efficiently than the kinetic Monte Carlo method. Importantly, this enables us to establish agreement with the theoretical prediction for the time dependence of domain growth, in contrast to previous numerical studies. This method can easily be generalized to applications in other systems.

Generic models of statistical physics exhibiting a transition from disordered to ordered states have been proved to be instrumental for understanding the dynamics in diverse fields, from species evolution [1] to traffic flow [1], from economic dynamics [2] to rainfall dynamics [3]. An extensively used paradigm is the Ising model with nearest-neighbor (NNIM) interaction [4, 5]. Even the complex neural dynamics of brain depends on similar underlying mechanisms [6]. The maximum entropy models obtained from experimental data upon mapping the spiking activities of the neurons onto spin variables are equivalent to Ising models [7]. However, it is believed that the neuron activities are effectively modelled by longdistance communications [6]. In nature, also many other intermolecular interactions are evidently long-range, e.g., electrostatic forces, polarization forces, etc. Hence, a more complete picture calls for employing models that consider long-range interactions.

The simplest generic model system is the long-range Ising model (LRIM), which on a *d*-dimensional lattice is described by the Hamiltonian

$$\mathcal{H} = -\sum_{i} \sum_{j < i} J(r_{ij}) s_i s_j, \text{ with } J(r_{ij}) = \frac{1}{r_{ij}^{d+\sigma}}, \quad (1)$$

where spins $s_i = \pm 1$, r_{ij} is the distance between the spins at site i and j, and $J(r_{ij})$ is the interaction strength. The model exhibits a para- to ferro-magnetic phase transition. Naturally, simulations of such systems with longrange interaction are computationally far more expensive than its short-range counterpart. For equilibrium studies, the advent of various collective updates based on the Swendsen-Wang cluster algorithm [8] allows one to perform efficient Monte Carlo (MC) simulations [9–11]. Conversely, for understanding the nonequilibrium ordering kinetics following a quench from the high-temperature disordered phase into the ordered phase below the critical temperature T_c , one is restricted to use only local moves, viz., single spin flips. This makes MC simulations of ordering kinetics in LRIM severely expensive even with present-day computational facilities, and therefore, they have rarely been attempted [12].

The understanding of ferromagnetic ordering kinetics in NNIM is well developed [4, 5]. It is characterized by formation and growth of domains of like spins and is a scaling phenomenon, i.e., the characteristic length scale a.k.a. the domain size $\ell(t)$ at time t follows the Lifshitz-Cahn-Allen (LCA) law [4]: $\ell(t) \sim t^{1/2}$ which can be derived by considering that $\ell(t)$ grows via reduction of the curvature $1/\ell(t)$ of the domain walls. Similarly for the LRIM the growth is likely to be driven by interactions between domain walls. Assuming this growth as a scaling phenomenon and using an "energy scaling" argument it has been predicted that [13–15]

$$\ell(t) \propto t^{\alpha} = \begin{cases} t^{\frac{1}{1+\sigma}} & \sigma < 1\\ (t\ln t)^{\frac{1}{2}} & \sigma = 1\\ t^{\frac{1}{2}} & \sigma > 1 \end{cases}$$
(2)

i.e., (i) in the "truly" long-range regime for $\sigma < 1$, the growth exponent α is σ dependent, (ii) at the crossover point $\sigma = 1$, the growth follows the LCA law with a multiplicative logarithmic correction, and (iii) for $\sigma > 1$, LRIM behaves asymptotically as the NNIM with $\alpha =$ 1/2. There exist few attempts to confirm these predictions via numerical solution of Ginzburg-Landau-type [16] or Langevin-type [17, 18] dynamical equations. The only available results from MC simulations [12] in this regard tackles the expensive calculation of the local energy involving all the spins by using a cut-off distance for $J(r_{ii})$ in (1). Importantly, in disagreement with (2), α is found there to be no different than in NNIM for all σ . thus suggesting a universal nonequilibrium behavior. In equilibrium it is well established both theoretically [19– 21] and in simulations [22–24] that critical exponents are not universal. For example, in the d = 2 LRIM, for $\sigma < 1$ the critical exponent η takes its mean-field value, followed by an intermediate range $1 < \sigma < \sigma_{\times}$ where it is σ -dependent, and for $\sigma > \sigma_{\times}$ it behaves like in the NNIM. The value of the crossover point σ_{\times} is still disputed [24] and predicted to be $\sigma_{\times} = 2$ [20] or $\sigma_{\times} = 7/4$ [21]. In this Letter, we present results from MC simulations for the ordering kinetics of LRIM in d = 2 using our efficient approach with the aim to check the σ -dependence of the growth exponent α .

In a standard Metropolis simulation [25] for kinetics of LRIM one attempts to flip a randomly chosen spin s_i with probability $p_i = \min[1, \exp(-\Delta E_i/k_B T)]$, where $k_B(=1)$ is the Boltzmann constant, T is the temperature and ΔE_i is the change in energy due to the flip. The aim of our approach is to avoid the expensive calculation of ΔE_i at every attempt. Instead we store the effective field, assigned to each spin, and only update other spin flips to this effective field [26].

When simulating a long-range interacting system using periodic boundary conditions (via minimum-image convention), one encounters strong finite-size effects. We circumvent this problem by using Ewald summation [11, 24, 27] for calculating the effective interaction $J(r_{ij})$. To prepare an initial configuration that mimics a hightemperature paramagnetic phase $(T \gg T_c)$ we choose a square lattice having linear dimension L with randomly 50% up and 50% down spins. Next, for each spin s_i , we store the effective field

$$h_i = \sum_{j \neq i} J(r_{ij}) s_j. \tag{3}$$

The Metropolis simulation at any given temperature can now be done efficiently with the advantage of having these stored h_i , in the following way. Using Eq. (3) one can write down the change in energy due to an attempted flip of a randomly chosen spin s_i as

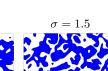
$$\Delta E_i = E_i^{\text{new}} - E_i^{\text{old}} = 2s_i \sum_{j \neq i} J(r_{ij})s_j = 2s_i h_i.$$
(4)

Now if the spin s_i is flipped the effective field h_j of any other spin s_i accounts for a change of $-2s_i J(r_{ij})$, thus $h_j \rightarrow h_j - 2s_i J(r_{ij})$. This operation can be performed with roughly the same computational effort as calculating a single ΔE_i in the traditional approach. However, one does this only for accepted spin flips. Thus many spinflip attempts can be made without this update of h_i , facilitating a significant speedup.

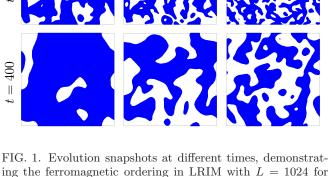
The above approach is reminiscent of the n-fold way or kinetic MC (KMC) simulations [28, 29], which have been extensively used for short-range models. In KMC for the NNIM the major advantage lies in categorizing the local spin environment into classes. To the best of our knowledge, KMC has never been applied in the LRIM, presumably because construction of classes is impossible in the long-range case and the probability of every spin flip needs to be calculated at each step. Combining the

TABLE I. Average number of POSIX clocks needed by our method for different values of σ . Estimations are made from simulations of LRIM with L = 1024 averaged over 20 initial realizations, running up to 10^4 MCS. Corresponding clocks for the standard method are $5.0(1) \times 10^{13}$. All simulations were run on a Intel Xeon CPU E5-2640 v4.

σ	0.4	0.6	0.8	1.0	1.5
Clocks (10^{10})	1.42(4)	2.1(2)	3.7(2)	5.3(3)	8.1(3)



2



1.0

 $\sigma = 0.6$

ing the ferromagnetic ordering in LRIM with L = 1024 for different σ . Only the up spins (+) are marked.

idea of updating the effective fields or the probabilities during KMC, of course, improves the performance, but even then, our approach provides ~ 5 times better performance [30] at quench temperature $T_q = 0.1T_c$ [31], which will be used subsequently for all our simulations. For this and all following analyses, the unit of time is one MC step (MCS) that consists of L^2 spin-flip attempts. The results for the ordering kinetics are averaged over 50 independent realizations for L = 2048 and 100 realizations for L < 2048.

In Table I we tabulated the number of CPU clocks needed for our method to perform 10^4 MCS for different σ . Roughly the clock time for all the σ is $\sim 10^{10}$. To run the same number of MCS using the standard approach the clock time is ~ 10^{13} . Thus an improvement factor $\approx 10^3$ can be achieved with this algorithm for the LRIM at the chosen quench temperature. Since for our method the lower the acceptance rate the more one gains in speed, at lower temperatures the efficiency gain with respect to the standard approach becomes higher, whereas at $T = \infty$ both of them should have identical run time. Note that our algorithm becomes faster as the simulation moves on because of the lower acceptance rates when the system approaches the ordered phase, and we emphasize it does not use any cut-off in $J(r_{ij})$.

Having the new methodology in place, we move on to explore the kinetics of the ferromagnetic ordering in LRIM. In Fig. 1 we present evolution snapshots for three different values of σ from a typical quench. Apparently the structural changes during the evolution are no different than in NNIM [4]. From the snapshots at the same time for different σ it is evident that the smaller the value of σ the faster is the growth. However, one needs to estimate the growth exponents in order to overrule the claim of the scaling equivalence for different σ reported in Ref. [12].

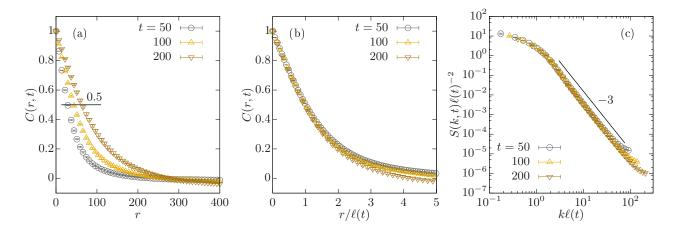


FIG. 2. (a) Correlation functions C(r,t) at different times for $\sigma = 0.6$. (b) Demonstration of the scaling of C(r,t) as a function of $r/\ell(t)$ for the same times as in (a). (c) Scaling plots for the structure factor S(k,t). The solid line there corresponds to the Porod tail behavior of $S(k,t) \sim k^{-3}$.

We now check the scaling of the morphologycharacterizing two-point equal-time correlation function $C(r,t) = \langle s_i s_j \rangle - \langle s_i \rangle \langle s_j \rangle$ and its Fourier transform, the structure factor $S(\vec{k},t) = \int d\vec{r}C(\vec{r},t)e^{i\vec{k}\vec{r}}$. Figure 2(a) presents C(r,t) at different times for $\sigma = 0.6$, showing the signature of a growing length scale with time. The multiplicative scaling during the growth is confirmed by the data collapse as shown in Fig. 2(b), on plotting the C(r,t) against $r/\ell(t)$ where the length scale $\ell(t)$ is extracted from the criterion $C[r = \ell(t), t] = 0.5$. The data at large $r/\ell(t)$ for the latest time seems to show some discrepancy attributed to finite-size effects. However, the scaling of the structure factor $S(\vec{k},t)$ that forms a basic assumption when deriving the theoretical growth laws for LRIM [14, 15], is confirmed convincingly as shown in

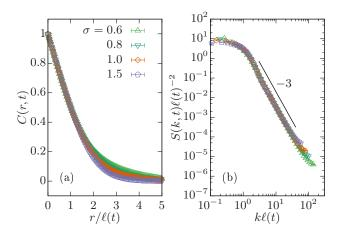


FIG. 3. (a) Scaled correlation function C(r, t) at t = 100 MCS for different σ as mentioned. (b) Same as (a) but for the scaled structure factor S(k, t). The solid line again corresponds to the Porod tail.

Fig. 2(c). Similar respective behavior is observed when scaled C(r,t) and S(k,t) at the same time are plotted for different σ in Fig. 3. The slower decay of C(r,t) for smaller values of σ could be an indication of the inverse relation of the growth exponent α with σ , as predicted in Eq. (2). Contrasting, the scaled S(k,t) for different σ in Fig. 3(b) show reasonably good overlap. The solid lines in Fig. 2(c) and Fig. 3(b) depict the consistency of the data with the Porod tail [32]: $S(k,t) \sim k^{-(d+1)}$ at large wave number k.

The multiplicative scaling of the morphologycharacterizing functions indeed suggests the presence of scaling of the growing length scale. Hence, shifting our focus on the growth exponent α in Fig. 4(a) we present the time dependence of the length scale $\ell(t)$ for $\sigma = 0.6$. The behavior is certainly not $\sim t^{1/2}$ (shown by the dashed line), but in fact the data for all L follow the predicted behavior of $t^{1/(1+\sigma)}$ until they show deviations due to finite-size effects. This already indicates that the underlying scaling behavior is indeed consistent with (2). Nevertheless, to further strengthen the claim and to gauge the effect of a finite system size we call for a finite-size scaling (FSS) analysis [33, 34] which recently has been successfully employed in kinetics of other systems [35– 37]. Quantifying the growth including an initial crossover time t_0 and length $\ell_0 = \ell(t_0)$ one can write down the ansatz $\ell(t) = \ell_0 + A(t-t_0)^{\alpha}$ and construct a FSS function $Y(y) = (\ell(t) - \ell_0)/(L - \ell_0)$ with the scaling variable $y = (L - \ell_0)^{1/\alpha} / (t - t_0)$. In the scaling regime one expects $Y \sim y^{-\alpha}$. Thus on plotting Y as a function of y for different L one must observe a data collapse with $Y \sim y^{-\alpha}$ behavior for large y provided α is chosen appropriately. We did this exercise for different σ choosing α from (2). However, not all of them are presented here, but rather a representative plot for $\sigma = 0.6$ is shown in the inset of Fig. 4(a). The collapsed data is consistent with the

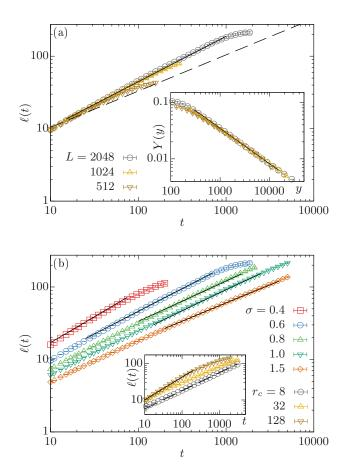


FIG. 4. (a) Time dependence of the length scale $\ell(t)$ for $\sigma = 0.6$ for three different L as indicated. The solid and the dashed lines correspond to $t^{1/(1+\sigma)}$ and $t^{1/2}$, respectively. The inset illustrates the finite-size scaling using the same data with $t_0 = 3$ and $\ell_0 = 5$. The solid line shows the expected $y^{-1/(1+\sigma)}$ behavior. (b) Time dependence of $\ell(t)$ for different σ as indicated with L = 2048. The solid lines are the respective predictions in (2). The inset here shows the length-scale data for $\sigma = 0.6$ with L = 1024 when using different cut-off distances r_c in Eq. (1). The cut-off $r_c = 8$ is close to the value of $r_c \approx 8.3$ used in Ref. [12]. The lines have the same meaning as in the main frame of (a).

underlying master curve $Y \sim y^{-\alpha}$. Considering the collapsed data for all L and fitting the ansatz $Y \sim y^{-\alpha}$ by treating $\alpha \ (= 1/(1 + \sigma))$ as a fit parameter, we obtain $\sigma = 0.605(4)$ with reasonable reduced chi-squared $\chi_r^2 = 3.47$ within the range $y \in [300, 10^4]$. Similarly, if we fix $\alpha = 1/1.6$ according to (2) and use the same fit range as above we again get a reasonable $\chi_r^2 = 4.36$.

In Fig. 4(b) we present the time dependence of the length scale $\ell(t)$ for different σ . Our data clearly indicates that α becomes larger as σ decreases. Importantly in each case the data follows the theoretically predicted behavior (2) shown as solid lines, in contradiction with results [12] reporting $\alpha = 1/2$ independent of σ . At the

crossover point $\sigma = 1$ our data follows the LCA growth with multiplicative logarithmic correction: $(t \ln t)^{\frac{1}{2}}$, albeit a power-law growth with $\alpha > 1/2$ cannot unprejudiced be ruled out. However, in accordance with (2) for $\sigma = 1.5$ in the post-crossover regime ($\sigma > 1$) the growth appears to be $\sim t^{1/2}$, as expected for the NNIM. To consolidate the visual validation we also performed for each case least-square fits of prediction (2) and verified the predicted exponent values [38]. In the inset of Fig. 4(b) we show a plot of the length scale obtained from simulations using different cut-off radii r_c in Eq. (1) for $\sigma = 0.6$. For the largest r_c the data follows $\sim t^{1/(1+\sigma)}$ behavior as is observed without any cut-off, whereas the cases with smaller r_{c} obey the LCA law. Thus, in conjunction with the previously reported simulation [12] one can infer that the use of a relatively small r_c make the spins interact only on short range leading to σ -independent growth exponents.

To conclude, we have studied the kinetics of ferromagnetic ordering using the long-range Ising model in d = 2spatial dimensions via MC simulations using an efficient method. We have introduced the idea of storing the effective field for each spin that helps to reduce the expensive calculation of local energy changes involving all the spins at every step. Our approach speeds up the simulation by a factor of $\sim 10^3$ compared to the standard Metropolis algorithm, and is even considerably faster than the efficient kinetic MC method. This enables us to simulate systems as big as 2048^2 spins without using any cut-off radius in the distance-dependent power-law interaction. Results obtained from our simulations are the first confirmation of the theoretical prediction in (2) for the growth laws in the long-range Ising model [13–15]. We have also demonstrated that the inappropriate use of a cut-off radius in the local-energy calculation may lead to a different growth exponent, explaining the mismatch between previous simulation results [12] and theory.

In equilibrium, the long-range Ising model has a dimension-dependent crossover behavior of the critical exponents [19–24], while in nonequilibrium the prediction (2) is expected to be independent of the dimension. In this light, we take the ordering kinetics of the d = 3case as our next endeavor to check this dimension independence [39]. Our method shall trigger interests to explore other aspects associated with ordering phenomena in the long-range Ising model, viz., aging and related dynamical scaling [40]. The generic simple feature of the method shall ensure its facile adoptions to nonequilibrium simulations of other models, viz., q-state Potts and clock models. In view of the delicate cut-off dependence, it would also be interesting to revisit the ordering phenomenon in long-range liquid crystals [41]. Although originally designed for simulating dynamics, our method should be proven to be handy for equilibrium simulations of systems with long-range interactions, for which there (currently) exist no cluster algorithms, e.g.,

(lattice-) polymers [31].

This project was funded by the Deutsche Forschungsgemeinschaft (DFG) under Grant Nos. JA 483/33-1 and SFB/TRR 102 (project B04), and further supported by the Leipzig Graduate School of Natural Sciences "Build-MoNa", the Deutsch-Französische Hochschule (DFH-UFA) through the Doctoral College "L⁴" under Grant No. CDFA-02-07, and the EU Marie Curie IRSES network DIONICOS under Grant No. PIRSES-GA-2013-612707. We thank Stefan Schnabel for a very important suggestion.

- * henrik.christiansen@itp.uni-leipzig.de
- [†] suman.majumder@itp.uni-leipzig.de
- [‡] wolfhard.janke@itp.uni-leipzig.de
- P. Bak, *How Nature Works* (Oxford University Press, Oxford, 1997).
- [2] T. Lux and M. Marchesi, "Scaling and criticality in a stochastic multi-agent model of a financial market," Nature **397**, 498 (1999).
- [3] O. Petrs and D. Neelin, "Critical phenomena in atmospheric precipitation," Nat. Phys. 2, 393 (2006).
- [4] A.J. Bray, "Theory of phase-ordering kinetics," Adv. Phys. 51, 481 (2002).
- [5] S. Puri and V. Wadhawan, eds., *Kinetics of Phase Transitions* (CRC Press, Boca Raton, 2009).
- [6] J.M. Beggs and D. Plenz, "Neuronal avalanches in neocortical circuits," J. Neurosci. 24, 11167 (2003).
- [7] E. Schneidman, M.J. Berry, R. Segev, and W. Bialek, "Weak pairwise correlations imply strongly correlated network states in a neural population," Nature 440, 1007 (2006).
- [8] R.H. Swendsen and J.S. Wang, "Nonuniversal critical dynamics in Monte Carlo simulations," Phys. Rev. Lett. 58, 86 (1987).
- [9] E. Luijten and H.W.J. Blöte, "Monte Carlo method for spin models with long-range interactions," Int. J. Mod. Phys. C 6, 359 (1995).
- [10] K. Fukui and S. Todo, "Order-N cluster Monte Carlo method for spin systems with long-range interactions," J. Comput. Phys. 228, 2629 (2009).
- [11] E. Flores-Sola, M. Weigel, R. Kenna, and B. Berche, "Cluster Monte Carlo and dynamical scaling for longrange interactions," Eur. Phys. J. Spec. Top. **226**, 581 (2017).
- [12] J. Gundh, A. Singh, and R.K.B. Singh, "Ordering dynamics in neuron activity pattern model: An insight to brain functionality," PloS one 10, e0141463 (2015).
- [13] A. J. Bray, "Domain-growth scaling in systems with longrange interactions," Phys. Rev. E 47, 3191 (1993).
- [14] A.J. Bray and A.D. Rutenberg, "Growth laws for phase ordering," Phys. Rev. E 49, R27 (1994).
- [15] A.D. Rutenberg and A.J. Bray, "Phase-ordering kinetics of one-dimensional nonconserved scalar systems," Phys. Rev. E 50, 1900 (1994).
- [16] H. Hayakawa, T. Ishihara, K. Kawanishi, and T.S. Kobayakawa, "Phase-ordering kinetics in nonconserved scalar systems with long-range interactions," Phys. Rev.

E 48, 4257 (1993).

- [17] B.P. Lee and J.L. Cardy, "Phase ordering in onedimensional systems with long-range interactions," Phys. Rev. E 48, 2452 (1993).
- [18] I. Ispolatov, "Persistence in systems with algebraic interaction," Phys. Rev. E 60, R2437 (1999).
- [19] G. Stell, "Extension of the Ornstein-Zernike theory of the critical region. II," Phys. Rev. B 1, 2265 (1970).
- [20] M.E. Fisher, S. Ma, and B.G. Nickel, "Critical exponents for long-range interactions," Phys. Rev. Lett. 29, 917 (1972).
- [21] J. Sak, "Recursion relations and fixed points for ferromagnets with long-range interactions," Phys. Rev. B 8, 281 (1973).
- [22] E. Luijten and H.W.J. Blöte, "Classical critical behavior of spin models with long-range interactions," Phys. Rev. B 56, 8945 (1997).
- [23] E. Luijten and H.W.J. Blöte, "Boundary between long-range and short-range critical behavior in systems with algebraic interactions," Phys. Rev. Lett. 89, 025703 (2002).
- [24] T. Horita, H. Suwa, and S. Todo, "Upper and lower critical decay exponents of Ising ferromagnets with longrange interaction," Phys. Rev. E 95, 012143 (2017).
- [25] D.P. Landau and K. Binder, A Guide to Monte Carlo Simulations in Statistical Physics (Cambridge University Press, Cambridge, 2014).
- [26] We thank A. Hucht for informing us after completion of this work, that such an approach has already been very briefly mentioned in Ref. [42] where the method was used to simulate the Heisenberg model with dipolar interactions.
- [27] P. Ewald, "Die Berechnung optischer und elektrostatischer Gitterpotentiale," Ann. Phys. 369, 253 (1921).
- [28] A.B. Bortz, M.H. Kalos, and J.L. Lebowitz, "A new algorithm for Monte Carlo simulation of Ising spin systems," J. Comput. Phys. 17, 10 (1975).
- [29] A. F. Voter, "Introduction to the kinetic Monte Carlo method," in Radiation Effects in Solids, edited by K. E. Sickafus, E. A. Kotomin, and B. P. Uberuaga (Springer, Dordrecht, 2007) p. 1.
- [30] In our approach the average waiting time between spinflips is ~ L, as it can be shown that for the coarsening period the average acceptance $\langle P_{\rm acc} \rangle \sim 1/L$. Thus we have to calculate p_i involving the computationally expensive exponential function only ~ L times, whereas in KMC, the exponential function has to be calculated L^2 times always.
- [31] The value of $T_c(\sigma)$ for the LRIM is extracted by a powerlaw fit of form $T_c(\sigma) = T_c(\infty) + a\sigma^b$ to the data presented in Ref. [24]. For the purpose of nonequilibrium simulations the precise value of T_c is not important and this rather crude estimate is sufficient.
- [32] G. Porod, "General theory," in *Small Angle X-ray Scattering*, edited by O. Glatter and O. Kratky (Academic Press, London, 1982) p. 17.
- [33] S. Majumder and S.K. Das, "Domain coarsening in two dimensions: Conserved dynamics and finite-size scaling," Phys. Rev. E 81, 050102 (2010).
- [34] S.K. Das, S. Roy, S. Majumder, and S. Ahmad, "Finitesize effects in dynamics: Critical vs. coarsening phenomena," Europhys. Lett. 97, 66006 (2012).
- [35] S. Majumder and W. Janke, "Cluster coarsening during polymer collapse: Finite-size scaling analysis," Europhys.

Lett. 110, 58001 (2015).

- [36] S. Majumder, J. Zierenberg, and W. Janke, "Kinetics of polymer collapse: Effect of temperature on cluster growth and aging," Soft Matter 13, 1276 (2017).
- [37] H. Christiansen, S. Majumder, and W. Janke, "Coarsening and aging of lattice polymers: Influence of bond fluctuations," J. Chem. Phys. 147, 094902 (2017).
- [38] W. Janke, H. Christiansen, and S. Majumder, "Coarsening in the long-range Ising model: Metropolis versus Glauber criterion," to appear in J. Phys.: Conf. Ser. (2019).
- [39] Work in progress.

- [40] M. Henkel and M. Pleimling, Non-Equilibrium Phase Transitions, Vol. 2: Ageing and Dynamical Scaling far from Equilibrium (Springer, Heidelberg, 2010).
- [41] A. Singh, S. Ahmad, S. Puri, and S. Singh, "Ordering kinetics in liquid crystals with long-ranged interactions," Eur. Phys. J. E 37, 2 (2014).
- [42] A. Hucht, A. Moschel, and K.D. Usadel, "Monte-Carlo study of the reorientation transition in Heisenberg models with dipole interactions," J. Magn. Magn. Mater 148, 32 (1995).