Origin of Magic Angles in Twisted Bilayer Graphene

Grigory Tarnopolsky, Alex J. Kruchkov, and Ashvin Vishwanath

Department of Physics, Harvard University, Cambridge, MA 02138

(Dated: August 17, 2018)

Twisted Bilayer graphene (TBG) is known to feature isolated and relatively flat bands near charge neutrality, when tuned to special magic angles. However, different criteria for the magic angle such as the vanishing of Dirac speed, minimal bandwidth or maximal band gap to higher bands typically give different results. Here we study a modified continuum model for TBG which has an infinite sequence of magic angles θ at which, we simultaneously find that (i) the Dirac speed vanishes (ii) absolutely flat bands appear at neutrality and (iii) bandgaps to the excited bands are maximized. When parameterized in terms of $\alpha \sim 1/\theta$, they recur with the simple periodicity of $\Delta \alpha \simeq 3/2$, which, beyond the first magic angle, differs from earlier calculations. Further, in this model we prove that the vanishing of the Dirac velocity ensures the exact flatness of the band and show that the flat band wave functions are related to doubly-periodic functions composed of ratios of theta functions. Also, using perturbation theory up to α^8 we capture important features of the first magic angle $\theta \approx 1.09^\circ$ ($\alpha \approx 0.586$), which precisely explains the numerical results. Finally, based on our model we discuss the prospects for observing the second magic angle in TBG.

Introduction. The recent discovery of correlated insulators and seemingly unconventional superconductivity in twisted bilayer graphene (TBG) [1, 2] has revived interest in TBG [3–34]. Importantly, these phenomena are observed in a narrow range of twist angles near 1.05° , i.e. the first magic angle where isolated and relatively flat band appear near the chemical potential [35–38]. To date, the origin and recurrence of the magic angles is not clear, even whether it is a fundamental feature or the outcome of a numerical coincidence. By slightly modifying the continuum model of TBG we show that the appearance of the exactly flat band is a fundamental feature, with a remarkable mathematical structure that is exposed in this Letter.

Two graphene sheets placed on top of each other after twisting by a small relative angle form a long-period density wave pattern (Moiré pattern). For small angles θ , the distinction between commensurate and incommensurate structures can be ignored, giving the lowest branch of Moiré periods as $L(\theta) = a_0/2 \sin \theta/2$ (a_0 is lattice constant). The question of the electronic spectrum at arbitrary small angles was studied by Lopes dos Santos et al. [39], and by Bistritzer and MacDonald and others [35–38] using a continuum model who reported appearance of the flat band at a set of magic angles starting at $\theta_1^* \approx 1.05^\circ$. More recently, several groups have used the continuum model and studied the role of topology of flat bands near the magic angles [3, 5, 8, 14, 22, 24, 40–42]. However, despite recent advances the origin of the magic angles in TBG remains mysterious.

In this Letter, we refine the notion of the magic angle as the angle where the full band becomes flat; a more stringent requirement than the previous definition based on the vanishing of Fermi velocities at the Moiré Dirac points. For this, we introduce a slight variant of the traditionally studied continuum model, which is parameterized by two constants w_0 and w_1 which denote the inter-layer coupling in the AA and AB&BA regions respectively. Early studies [35, 36, 38, 39] set $w_0 = w_1$ which we denote as the Bistritzer-MacDonald continuum model (BM-CM). Here instead we consider the continuum model with $w_0 = 0$, which acquires a chiral symmetry (a unitary particle-hole symmetry) which we call the chirally symmetric continuum model (CS-CM). Previously, the w_0 and w_1 terms were related to the scalar and non-Abelian vector potential perturbations of the Dirac fermions in Ref. [43] and our approximation corresponds to switching off the scalar part. In the CS-CM where we switch off AA coupling completely but keep AB and BAfinite, to our surprise a number of physical phenomena converge to the magic angles. Not only do the Fermi velocities of the Moiré Dirac points vanish, but under these conditions the band becomes *perfectly flat* at the recurrent set of magic angles (see Fig. 1). Moreover, the band gap to the excited bands is maximized at the same set of angles. We conclude that this is the fundamental model that captures the essence of the magic angle phenomena, which continues to influence the physics on tuning away from this special point. Here we explore the CS-CM model in more detail, both analytically and numerically, and finally discuss restoring the w_0 perturbation. While this model is motivated by its remarkable properties, interestingly we note that in the presence of lattice relaxation, the AB&BA regions expand at the expense of the AA regions effectively leading to a continuum model for TBG with reduced AA coupling[24], i.e. with $w_0/w_1 < 1$, enhancing the direct relevance of our model to the experimentally realized system.

Yet another connection that we find is the close relation between the Bloch wave function at the Dirac points and the magic angles. At the magic angles, these spinor wave functions vanish at the AB or BA sites of the Moiré unit cell. Furthermore, the wave functions of the flatband at all crystal momenta can be analytically

derived, if it is known at one point in the Brillouin Zone. An interesting mathematical aspect here is that the wave function ratios are constructed from meromorphic doubly-periodic functions that are ratios of theta functions, similar to those appearing in the Quantum Hall Effect on the torus [44]. The CS-CM has a single coupling constant $\alpha = w_1/(2v_0k_D\sin(\theta/2))$ where v_0 and k_D are the bare velocity and crystal momentum of graphene's Dirac fermions. We show that perturbation theory to high orders (up to α^8) matches with numerical results very accurately near the first magic angle. The sequence of magic angles that we find $\alpha =$ $0.586, 2.221, 3.751, 5.276, 6.795, 8.313, 9.829, 11.345, \dots$ reveals a remarkable asymptotic quasi-periodicity of $\Delta \alpha \simeq 3/2$. Comparing with the reported magic angles for the BM-CM, we see significant differences except for the first magic angle, see Table I. We finally turn on the AA-coupling and study numerically how the bandwidth and gap evolves and discuss the possibility of studying the second magic angle in experiments.

Continuum model for Twisted Bilayer Graphene. The continuum model describing a single valley of TBG con-

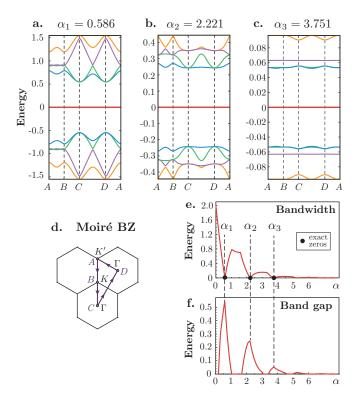


FIG. 1. Absolutely flat bands in continuum TBG Hamiltonian (1) with $w_0 = 0$: in this model, the absolutely flat band appears at exact values of magic angles $\alpha = 0.586, 2.221, 3.751$, etc, where $\alpha = w_1/(v_0k_{\theta})$. Energy is given in dimensionless units $\varepsilon = \alpha(E/w_1)$. On subfigures (a-c), the band is numerically flat up to accuracy 10^{-16} . (d) Moiré Brillouin Zone. (e-f): The bandwidth for the lowest two bands vs α . The band width drops to exact zero at the set of magic angles. At the same points, we observe the maxima of the band gap.

TABLE I. Comparison of magic angles in continuum model with $w_0 = 0$ (first row) and with $w_0 = w_1$ (second row). Only the first magic angles correspond.

	α_1	α_2	α_3	α_4	α_5
CS-CM (here)	0.586	2.221	3.75	5.28	6.80
BM-CM (Ref. [35])	0.606	1.27	1.82	2.65	3.18

siders two layers of graphene described by an effective Dirac fields near K, K' points of the moire (mini) Brillouin Zone, each rotated by an angle $\pm \theta/2$, and coupled through a Moiré potential $T(\mathbf{r})$ [3, 14, 35, 39]:

$$H = \begin{pmatrix} -iv_0 \boldsymbol{\sigma}_{\theta/2} \nabla & T(\mathbf{r}) \\ T^{\dagger}(\mathbf{r}) & -iv_0 \boldsymbol{\sigma}_{-\theta/2} \nabla \end{pmatrix}, \qquad (1)$$

where $\sigma_{\theta/2} = e^{-\frac{i\theta}{4}\sigma_z}(\sigma_x, \sigma_y)e^{\frac{i\theta}{4}\sigma_z}, \nabla = (\partial_x, \partial_y)$ and

$$T(\mathbf{r}) = \sum_{j=1}^{3} T_j e^{-i\mathbf{q}_j \mathbf{r}}$$
(2)

with $\mathbf{q}_1 = k_{\theta}(0, -1), \ \mathbf{q}_{2,3} = k_{\theta}(\pm\sqrt{3}/2, 1/2)$ and

$$T_{j+1} = w_0 \sigma_0 + w_1 \big(\cos(\phi j) \sigma_x + \sin(\phi j) \sigma_y \big) , \quad (3)$$

where $\phi = 2\pi/3$, $k_{\theta} = 2k_D \sin(\theta/2)$ is the Moiré modulation vector and $k_D = 4\pi/(3a_0)$ is the magnitude of the Dirac wave vector, where a_0 is the lattice constant of monolayer graphene. The Hamiltonian (1) acts on the spinor $\Phi(\mathbf{r}) = (\psi_1, \chi_1, \psi_2, \chi_2)^{\mathrm{T}}$ and the indices 1, 2 represent the graphene layer. Here w_0 is responsible for the AA coupling and w_1 is for AB and AB couplings.

Chirally symmetric continuum model. In this Letter, we study a model obtained from Hamiltonian (1) by setting $w_0 = 0$ [45]. Note, one can rotate the spinors to eliminate the rotation in the kinetic terms $\sigma_{\pm\theta/2} \rightarrow \sigma$ in the absence of the w_0 term. The dimensionless Hamiltonian now acts on a spinor $\Phi(\mathbf{r}) = (\psi_1, \psi_2, \chi_1, \chi_2)^{\mathrm{T}}$, and can be compactly written in the form

$$\mathcal{H} = \begin{pmatrix} 0 & \mathcal{D}^*(-\mathbf{r}) \\ \mathcal{D}(\mathbf{r}) & 0 \end{pmatrix}, \ \mathcal{D}(\mathbf{r}) = \begin{pmatrix} -2i\bar{\partial} & \alpha U(\mathbf{r}) \\ \alpha U(-\mathbf{r}) & -2i\bar{\partial} \end{pmatrix},$$
(4)

where $\bar{\partial} = \frac{1}{2}(\partial_x + i\partial_y)$ and $U(\mathbf{r}) = e^{-i\mathbf{q}_1\mathbf{r}} + e^{i\phi}e^{-i\mathbf{q}_2\mathbf{r}} + e^{-i\phi}e^{-i\mathbf{q}_3\mathbf{r}}$. The Hamiltonian \mathcal{H} has only one dimensionless parameter $\alpha = w_1/(v_0k_\theta)$ which fully controls the physics of the system. A similar idea of switching off the parameter w_0 was investigated in Ref.[43]. It was argued there that the Hamiltonian (4) can be represented as $\mathcal{H} = \boldsymbol{\sigma}(-i\nabla + \alpha \mathbf{A})$ and viewed as the Hamiltonian for Dirac fermions propagating in a background SU(2) non-Abelian field \mathbf{A} .

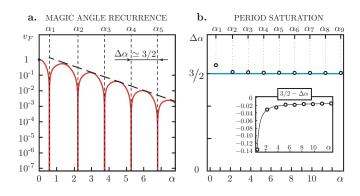


FIG. 2. Magic angle recurrence: a) Fermi velocity ($v_F = |\partial_{\mathbf{k}} E_{\mathbf{k}}|_{K,K'}$) at moire Dirac points as function of α (logarithmic scale). The first few magic angles are given by $\alpha = 0.586$, 2.221, 3.751, 5.276, 6.795, 8.313, 9.829, 11.345, etc. We clearly see that the sequence of magic angles follows the approximate "3/2" rule: the distance between two adjacent α is "quantized" with approximately 3/2 steps which saturate to 1.5 as $\alpha \to \infty$, see subfigure (b).

The band structure of the Hamiltonian (4) has some remarkable properties. First, the Hamiltonian is particlehole-symmetric, $\{\mathcal{H}, \sigma_z \otimes 1\} = 0$, which implies the spectrum to be symmetric with respect to zero energy. Second, the entire lowest band becomes absolutely flat $(\varepsilon_0(\mathbf{k}) = 0$ for all \mathbf{k} in mBZ) at the recurrent values of α corresponding to the magic angles θ of this model (see Fig. 1). The first magic angle of this model is given by $\alpha_1 \approx 0.586$, which corresponds to $\theta \approx 1.09^\circ$ on taking $w_1 = 110 \text{meV}$ and $2v_0 k_D = 19.81 \text{eV}$. Moreover, the magic angle sequence in our model reveals a simple quasiperiodicity in α with period $\Delta \alpha \simeq 3/2$ (see Fig. 3). However, in the continuum model with $w_0 \neq 0$ this feature is smeared out with increasing w_0 (see discussion below). All these remarkable features of the *chirally* symmetric continuum model (4) indicate that this model captures the origin of the magic angles in the most precise way.

Zero mode equation and Fermi velocity. We start from the fact that model (4) has two zero modes at the points K and K' of the mBZ for arbitrary α . This can be seen starting from $\alpha = 0$. In this limit there are clearly four zero modes for eqn. 4, two each from the Dirac point in each layer. While the Dirac points in the two layers differ in crystal momentum, the pair of zero modes of each Dirac point differ in their C_3 rotation eigenvalue $\omega = e^{i2\pi/3}$, and $\omega^* = e^{-i2\pi/3}$ see e.g. [3]. Thus each zero mode is uniquely labeled by symmetry eigenvalues. Furthermore, these symmetries commute with the particlehole transformation $\sigma_z \otimes 1$. We can then consider each zero mode individually. On turning on α gradually, which preserves symmetry, each zero modes being unique must remain at zero energy.

The equation for the zero mode at the K point,

 $\mathcal{D}(\mathbf{r})\psi_K(\mathbf{r}) = 0$ reads in components

$$\begin{pmatrix} -2i\bar{\partial} & \alpha U(\mathbf{r}) \\ \alpha U(-\mathbf{r}) & -2i\bar{\partial} \end{pmatrix} \begin{pmatrix} \psi_{K,1}(\mathbf{r}) \\ \psi_{K,2}(\mathbf{r}) \end{pmatrix} = 0.$$
 (5)

Obviously if $\psi_K(\mathbf{r}) = (\psi_{K,1}, \psi_{K,2})^{\mathrm{T}}$ is a solution of (5), then $\chi_K(\mathbf{r}) = \psi_K^*(-\mathbf{r})$ is a solution to $\mathcal{D}^*(-\mathbf{r})\chi_K(\mathbf{r}) = 0$. A general Bloch's wave function $\psi_{\mathbf{k}}(\mathbf{r})$ with momentum **k** in mBZ has the form

$$\psi_{\mathbf{k}}(\mathbf{r}) = \sum_{m,n} \begin{pmatrix} a_{mn} \\ b_{mn} e^{i\mathbf{q}_{1}\mathbf{r}} \end{pmatrix} e^{i(\mathbf{K}_{mn}+\mathbf{k})\mathbf{r}}, \qquad (6)$$

where $\mathbf{K}_{mn} = m\mathbf{b}_1 + n\mathbf{b}_2$ and $\mathbf{b}_{1,2} = \mathbf{q}_{2,3} - \mathbf{q}_1$ are the two Moiré reciprocal lattice vectors. The K point corresponds to $\mathbf{k} = 0$ and the renormalized Fermi velocity can be found through the first-order perturbation theory

$$v_F(\alpha) = \left| \partial_{\mathbf{k}} \frac{\langle \Phi_K | V_{\mathbf{k}} | \Phi_K \rangle}{\langle \Phi_K | \Phi_K \rangle} \right|_{\mathbf{k}=0}, \quad V_{\mathbf{k}} = \begin{pmatrix} 0 & \bar{k} \\ k & 0 \end{pmatrix}, \quad (7)$$

where $k, \bar{k} = (k_x \pm i k_y) \sigma_0$ and $\Phi_K(\mathbf{r}) = (\psi_K, \chi_K)^{\mathrm{T}}$. Using now relation $\chi_K(\mathbf{r}) = \psi_K^*(-\mathbf{r})$, we find the expression for the Fermi velocity as a function of α ,

$$v_F(\alpha) = \frac{|\langle \psi_K^*(-\mathbf{r}) | \psi_K(\mathbf{r}) \rangle|}{\langle \psi_K | \psi_K \rangle} \,. \tag{8}$$

A striking result of this paper is however not just the vanishing of the Fermi velocity, but the flattening of the entire lowest band. Below we show that it is possible to find the absolute flat band solution because of a seemingly unrelated property, that the entire zero mode spinor at the Dirac point, $\psi_K(\mathbf{r})$ vanishes exactly at the *BA* stacking points and this happens precisely at the magic angles.

Absolutely flat band. We now explain the origin of the absolutely flat band $\mathcal{H}\Phi_{\mathbf{k}}(\mathbf{r}) = \varepsilon_0(\mathbf{k})\Phi_{\mathbf{k}}, \ \varepsilon_0(\mathbf{k}) = 0$ in our model. As follows from the Hamiltonian (4), the appearance of the perfectly flat band at the set of magic angles implies that equation

$$\mathcal{D}(\mathbf{r})\psi_{\mathbf{k}}(\mathbf{r}) = 0 \tag{9}$$

has a solution for arbitrary Bloch's vector \mathbf{k} in mBZ. As we explained above this equation always has the zero mode solutions $\psi_K(\mathbf{r})$ at the point $\mathbf{k} = 0$. To relate solutions of (9) at arbitrary \mathbf{k} to the zero-mode $\psi_K(\mathbf{r})$, we make a transformation to a new wave function $\eta_{\mathbf{k}}(\mathbf{r}) = S(\mathbf{r})\psi_{\mathbf{k}}(\mathbf{r})$, with

$$S(\mathbf{r}) = \frac{1}{\rho_K(\mathbf{r})} \begin{pmatrix} \psi_{K,2}(\mathbf{r}) & -\psi_{K,1}(\mathbf{r}) \\ \psi_{K,1}^*(\mathbf{r}) & \psi_{K,2}^*(\mathbf{r}) \end{pmatrix}, \qquad (10)$$

and $\rho_K(\mathbf{r}) = \psi_K^{\dagger} \psi_K$ is the density of the zero mode wave function. Applying transformation $S(\mathbf{r})$ to the operator $\mathcal{D}(\mathbf{r})$, one finds where $h(\mathbf{r}) = \rho_K^{-1}(\mathbf{r})(\psi_{K,2}^*)^2 (2i\bar{\partial}(\psi_{K,1}^*/\psi_{K,2}^*) + \alpha(U(-\mathbf{r}) - U(\mathbf{r})(\psi_{K,1}^*/\psi_{K,2}^*)^2))$. From equation (11) we see that the only possible solution for the first component is $\eta_{\mathbf{k},1}(\mathbf{r}) = 0$ [46]. The latest gives us an important relation between the flat-band wave function at the Dirac point K and the flat-band wave function at an arbitrary mBZ point \mathbf{k} precisely at the magic angles,

$$\frac{\psi_{\mathbf{k},1}(\mathbf{r})}{\psi_{\mathbf{k},2}(\mathbf{r})} = \frac{\psi_{K,1}(\mathbf{r})}{\psi_{K,2}(\mathbf{r})}.$$
(12)

Thus for the second component of the wave function $\eta_{\mathbf{k}}(\mathbf{r})$ we have

$$\bar{\partial}\eta_{\mathbf{k},2}(\mathbf{r}) = 0\,,\tag{13}$$

where $\eta_{\mathbf{k},2}(\mathbf{r}) = \psi_{\mathbf{k},1}(\mathbf{r})/\psi_{K,1}(\mathbf{r}) = \psi_{\mathbf{k},2}(\mathbf{r})/\psi_{K,2}(\mathbf{r})$, which obeys the Bloch-periodic boundary conditions

$$\eta_{\mathbf{k},2}(\mathbf{r} + \mathbf{a}_{1,2}) = e^{i\mathbf{k}\mathbf{a}_{1,2}}\eta_{\mathbf{k},2}(\mathbf{r}),$$
 (14)

where $\mathbf{a}_{1,2} = \frac{4\pi}{3k_{\theta}} (\pm \frac{\sqrt{3}}{2}, \frac{1}{2})$ are two Moiré lattice vectors. Equation (13) may have a non-trivial solution if only the entire spinor $\psi_K(\mathbf{r})$ become zero at some point. We show below that exactly at the angles where $v_F(\alpha) = 0$, $\psi_{K,1}(\mathbf{r})$ and $\psi_{K,2}(\mathbf{r})$ do both become zero at the point $\mathbf{r}_0 = \frac{1}{3}(\mathbf{a}_1 - \mathbf{a}_2)$ which correspond to *BA* stacking point (see Fig. 3). Therefore we can find a meromorphic solution,

$$\eta_{\mathbf{k},2}(\mathbf{r}) = \frac{\vartheta_{\frac{\mathbf{ka}_1}{2\pi} - \frac{1}{6}, \frac{1}{6} - \frac{\mathbf{ka}_2}{2\pi}}(z/a_1|\omega)}{\vartheta_{-\frac{1}{6}, \frac{1}{6}}(z/a_1|\omega)}, \quad (15)$$

where z = x + iy, $a_1 = (\mathbf{a}_1)_x + i(\mathbf{a}_1)_y$, $\omega = e^{i\phi}$ and $\vartheta_{a,b}(z|\tau)$ is the theta function with rational characteristics a and b (see e.g. Ref.[47]),

$$\vartheta_{a,b}(z|\tau) = \sum_{n=-\infty}^{+\infty} e^{i\pi\tau(n+a)^2} e^{2\pi i(n+a)(z+b)} \,. \tag{16}$$

Using the properties of the theta function [47], one can verify that the meromorphic solution (15) obeys the periodic boundary conditions (14). Thus at the magic angles the wave functions $\psi_{\mathbf{k}}(\mathbf{r})$ of the exactly flat band read

$$\psi_{\mathbf{k}}(\mathbf{r}) = \frac{\vartheta_{\frac{\mathbf{k}\mathbf{a}_{1}}{2\pi} - \frac{1}{6}, \frac{1}{6} - \frac{\mathbf{k}\mathbf{a}_{2}}{2\pi}}(z/a_{1}|\omega)}{\vartheta_{-\frac{1}{6}, \frac{1}{6}}(z/a_{1}|\omega)}\psi_{K}(\mathbf{r}).$$
(17)

Note that under this construction, the zeros of $\psi_K(\mathbf{r})$ exactly cancel zeros of the theta function in the denominator.

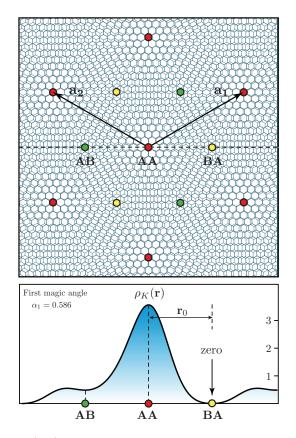


FIG. 3. (top) Schematic moire pattern with regions referred to in the text marked. (bottom) Wave function density $\rho_K(\mathbf{r}) = \psi_K^{\dagger} \psi_K$ in real space for a single zero mode at the Dirac point: $\rho_K(\mathbf{r})$ is localized on AA stacking and (exactly at the magic angles) has zeros on the BA stacking locations.

Therefore, exactly at the magic angles, where $\psi_K(\mathbf{r_0}) = 0$, the wave functions (17) satisfy the zeromode equation (9) for all \mathbf{k} in mBZ. Thus we showed that there is an perfectly flat band solution, $\varepsilon_0(\mathbf{k}) \equiv 0$.

Connection with the vanishing of Fermi velocity. Now we show that zero Fermi velocity is connected to zero of $\psi_K(\mathbf{r})$. Analyzing symmetries of the zero-mode operator $\mathcal{D}(\mathbf{r})$ one can check that if $\psi_K(\mathbf{r})$ is a solution to the equation $\mathcal{D}(\mathbf{r})\psi_K(\mathbf{r}) = 0$, then $\psi_K(R_{\phi}\mathbf{r})$ is also a solution, where R_{ϕ} denotes a counterclockwise rotation on angle ϕ . Similarly one finds that

$$\mathcal{D}(\mathbf{r} \pm \mathbf{r}_0) \begin{pmatrix} \psi_{K,1}(R_{\phi}\mathbf{r} \pm \mathbf{r}_0) \\ e^{\mp i\phi}\psi_{K,2}(R_{\phi}\mathbf{r} \pm \mathbf{r}_0) \end{pmatrix} = 0, \quad (18)$$

where $\mathbf{r}_0 = \frac{1}{3}(\mathbf{a}_1 - \mathbf{a}_2)$. Since at $\alpha = 0$ we have $\psi_K(\mathbf{r}) = (1,0)$ this implies for the zero-mode components at arbitrary α

$$\psi_{K,1}(R_{\phi}\mathbf{r} \pm \mathbf{r}_0) = \psi_{K,1}(\mathbf{r} \pm \mathbf{r}_0), \qquad (19)$$

$$\psi_{K,2}(R_{\phi}\mathbf{r} \pm \mathbf{r}_0) = e^{\pm i\phi}\psi_{K,2}(\mathbf{r} \pm \mathbf{r}_0). \qquad (20)$$

The second equation implies that $\psi_{K,2}(\mathbf{r}) = 0$ at $\mathbf{r} = \pm \mathbf{r}_0$ for arbitrary α . Now to relate appearance of zeros in $\psi_K(\mathbf{r})$ to zeros of the renormalized Fermi velocity, we notice that the Fermi velocity is proportional to an integral of motion of the operator $\mathcal{D}(\mathbf{r})[48]$

$$v(\alpha) = \psi_{K,1}(\mathbf{r})\psi_{K,1}(-\mathbf{r}) + \psi_{K,2}(\mathbf{r})\psi_{K,2}(-\mathbf{r}), \quad (21)$$

where $v(\alpha)$ does not depend on coordinates and from (8) we see that $v_F(\alpha) \sim v(\alpha)$. Using that $\psi_{K,2}(\pm \mathbf{r}_0) = 0$ we find

$$v_F(\alpha) \sim \psi_{K,1}(\mathbf{r}_0)\psi_{K,1}(-\mathbf{r}_0).$$
(22)

And one can see from the equations of motion near the point $\mathbf{r} = -\mathbf{r}_0$ that $\psi_{K,1}(-\mathbf{r}_0)$ can not be zero. Therefore $v_F(\alpha) = 0$ means that $\psi_{K,1}(\mathbf{r}_0) = 0$ and vice versa. Thus we finally obtain that $v_F(\alpha) = 0$ implies the existence of an absolutely flat band, whose wave functions are given by (17).

The appearance of zeros in $v_F(\alpha)$ is not surprising, since this is just a real function of a single parameter. By varying this parameter one hopes that $v_F(\alpha)$ crosses zero at some value of α . To check analytically that this actually happens in our model near $\alpha_1 \approx 0.586$ we use perturbation theory in α .

Perturbation theory in α . K point. One can analyze the zero mode equation (5) using perturbation theory in α , namely the spinor $\psi_K(\mathbf{r})$ should have the form

$$\psi_K(\mathbf{r}) = \begin{pmatrix} \psi_{K,1} \\ \psi_{K,2} \end{pmatrix} = \begin{pmatrix} 1 + \alpha^2 u_2 + \alpha^4 u_4 + \dots \\ \alpha u_1 + \alpha^3 u_3 + \dots \end{pmatrix}.$$
(23)

In general we can find $u_n(\mathbf{r})$ step by step to arbitrary order in α . Limiting ourselves to the first lowest terms we find

$$u_{1} = -i(e^{i\mathbf{q}_{1}\mathbf{r}} + e^{i\mathbf{q}_{2}\mathbf{r}} + e^{i\mathbf{q}_{3}\mathbf{r}}),$$

$$u_{2} = \frac{i}{\sqrt{3}}e^{-i\phi}(e^{-i\mathbf{b}_{1}\mathbf{r}} + e^{i\mathbf{b}_{2}\mathbf{r}} + e^{i(\mathbf{b}_{1}-\mathbf{b}_{2})\mathbf{r}}) + c.c. \quad (24)$$

And perturbation formula for the renormalized Fermi velocity reads

$$v_F(\alpha) = \frac{1 - 3\alpha^2 + \alpha^4 - \frac{111\alpha^6}{49} + \frac{143\alpha^8}{294} + \dots}{1 + 3\alpha^2 + 2\alpha^4 + \frac{6\alpha^6}{7} + \frac{107\alpha^8}{98} + \dots}.$$
 (25)

This expression gives for the first magic angle $\alpha_1 \approx 0.587$, which is very close to the precise value $\alpha_1 \approx 0.586$. Therefore the perturbation theory for small α quantitively explaining the appearance of α_1 . Note that up to α^2 , $v_F \approx (1 - 3\alpha^2)/(1 + 6\alpha^2)$ was reported in a model with $w_0 = w_1$ [35].

 Γ point. In our notations the Γ point corresponds to $\mathbf{k} = \mathbf{q}_1$ in (6). The symmetries of the Hamiltonian (4) imply that $\chi_{\Gamma}(\mathbf{r}) = \lambda_{\alpha} \sigma_x \psi_{\Gamma}(\mathbf{r})$, where $\lambda_{\alpha} = \pm 1$, moreover one can also obtain that $\psi_{\Gamma,2}(\mathbf{r}) = i\mu_{\alpha}\psi_{\Gamma,1}(-\mathbf{r})$,

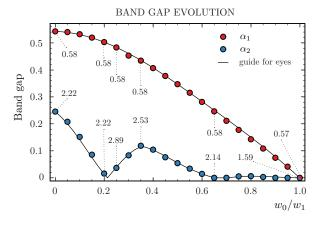


FIG. 4. Band gap evolution in the flow from CS-CM ($w_0 = 0$) to BM-CM ($w_0 = w_1$) model. The first magic angle (red dots) remains stable throughout all the region, $\alpha_1 \approx 0.58$, while both the second magic angle (blue dots) and the corresponding band gap experiences oscillations and discontinuities. The numbers with the dotted lined signify the local values of an approximate magic angle for the give w_0/w_1 .

where $\mu_{\alpha} = \pm 1$. Using the last equality and the equation (8) one immediately finds that the velocity at the Γ point is exactly zero, which means that the Γ point is the extremum for all bands. Finally using all symmetry relations we find that the whole spectrum at the Γ point is characterized by two equations

$$2\bar{\partial}\psi_{\Gamma,1} \mp \alpha U(\mathbf{r})\psi_{\Gamma,1}(-\mathbf{r}) = \varepsilon_{\Gamma}\psi_{\Gamma,1}(-x,y), \quad (26)$$

where the "-" captures all odd magic angles and "+" all even. One can study the equations (26) perturbatively for small α and find for the energy at the Γ point (which equals to half-bandwidth [49])

$$\varepsilon_{\Gamma} = 1 - 2\alpha + \frac{\alpha^2}{3} + \frac{2\alpha^3}{9} + \frac{5\alpha^4}{54} + \dots,$$
 (27)

and the wave function

$$\psi_{\Gamma,1}(\mathbf{r}) = U(-\mathbf{r}) + \frac{\alpha}{3}U(2\mathbf{r}) + \frac{\alpha^2}{18} ((2 - e^{i\phi})U(-\sqrt{7}R_{\gamma}\mathbf{r}) + (2 - e^{-i\phi})U(-\sqrt{7}R_{-\gamma}\mathbf{r}) - 4U(2\mathbf{r})) + \dots,$$
(28)

where $R_{\gamma}\mathbf{r}$ is a counterclockwise rotation on angle γ with $\tan(\gamma) = \sqrt{3}/5$. We see that the equation (27) gives $\alpha_1 \approx 0.585$.

Turning on w_0 . We turn on the w_0 terms in the $T(\mathbf{r})$ matrix (3), but still neglect relative rotations in the kinetic terms $\sigma_{\pm\theta/2} \rightarrow \sigma$. Then the dimensionless Hamiltonian has the form

$$\mathcal{H}_{w_0} = \mathcal{H} + (w_0/w_1)\sigma_0 \otimes V(\mathbf{r}), \qquad (29)$$

where

$$V(\mathbf{r}) = \begin{pmatrix} 0 & U_0(\mathbf{r}) \\ U_0^*(\mathbf{r}) & 0 \end{pmatrix}, \qquad (30)$$

and $U_0(\mathbf{r}) = e^{-i\mathbf{q}_1\mathbf{r}} + e^{-i\mathbf{q}_2\mathbf{r}} + e^{-i\mathbf{q}_3\mathbf{r}}$. We present numerical dependence for the gap between the lowest band and the next excited band at the first two magic angles as a function of w_0/w_1 (see Fig. 4). Importantly, for the first magic angle the band gap vanishes at $w_0 = w_1$.

Relevance to Experiments. We briefly discuss the importance of our model for experiments. First, we notice analytically and verify numerically that the first magic angle remains almost unchanged ($\alpha_1 \approx 0.586$) even if w_0 is continuously tuned on to approach the BM-CM models. In CS-CM model, however, the value of the first magic angle is 1.09° vs 1.05° in BM-CM. The former, perhaps fortuitously, is closer to the value reported in experiments [1, 2]. It is important to make connection with Ref. [24], where it was argued that lattice relaxation effects shrinks the AA regions, thus reducing the value of w_0 by approximately 20%. Also we note, that due to finite and relatively large gap to the higher bands observed experimentally [1, 2] qualitatively resembles the CS-CM model. Furthermore, we predict the second magic angle (the angle where both the bandwidth has minimum and the band gap has maximum), occurs around $\alpha_2 \approx 2$, which converts to $\theta \approx 0.22^{\circ}$ -0.29°, depending on the precise value of the ratio w_0/w_1 . It would be interesting to search for this angle in future experiments.

Discussion. - In this paper, we introduced a variant of the continuum model used to describe TBG, and show that the notion of magic angles acquires a remarkably robust character visible in several properties including the perfect flatness of the band at neutrality. We showed that the existence of the flat band is related to the appearance of zeros in the real space Bloch wave functions at the moire K (Dirac) point. Given that the model has flat bands, the appearance of the first magic angle can be precisely captured in perturbation theory in α , i.e. we find α when the bandwidth goes to zero. With chiral symmetry, the single valley band structure is known to be anomalous [3] (surface state of a three dimensional topological insulator in class AIII) which is only permitted since we begin with a continuum rather than a lattice model. The role of this anomaly in the flat band phenomena would be of great interest to explore. Our minimalistic model lies within a general class of continuum models for TBG allowed by symmetries. Other models (such as e.g. [35, 39]) can be viewed as including perturbation on top of our model. The flat band model captures the essence of the flatness phenomena and thus the source of magic angles in a convenient way, and points to a rich underlying mathematical structure, uncovering which is left to future work.

Acknowledgments. - We thank Bertrand Halperin and Subir Sachdev for useful comments. A. V. would like to thank Adrian Po, Liujun Zhou, T. Senthil and YiZhuang You for several discussions on TBG. G.T. was supported by the MURI grant W911NF-14-1-0003 from ARO and by DOE grant de-sc0007870. A.J.K. was supported by the Swiss National Science Foundation's grant P2ELP2_175278. A.V. was supported by a Simons Investigator award and by nsf-dmr 1411343.

- Y. Cao, V. Fatemi, S. Fang, K. Watanabe, T. Taniguchi, E. Kaxiras, and P. Jarillo-Herrero, "Unconventional superconductivity in magic-angle graphene superlattices," *Nature*, vol. 556, pp. 43–50, mar 2018.
- [2] Y. Cao, V. Fatemi, A. Demir, S. Fang, S. L. Tomarken, J. Y. Luo, J. D. Sanchez-Yamagishi, K. Watanabe, T. Taniguchi, E. Kaxiras, R. C. Ashoori, and P. Jarillo-Herrero, "Correlated Insulator Behaviour at Half-Filling in Magic Angle Graphene Superlattices," *Nature Publishing Group*, vol. 556, no. 7699, pp. 80–84, 2018.
- [3] H. C. Po, L. Zou, A. Vishwanath, and T. Senthil, "Origin of Mott insulating behavior and superconductivity in twisted bilayer graphene," pp. 1–32, 2018.
- [4] A. Thomson, S. Chatterjee, S. Sachdev, and M. S. Scheurer, "Triangular antiferromagnetism on the honeycomb lattice of twisted bilayer graphene," jun 2018.
- [5] L. Zou, H. C. Po, A. Vishwanath, and T. Senthil, "Band Structure of Twisted Bilayer Graphene: Emergent Symmetries, Commensurate Approximants and Wannier Obstructions," pp. 1–17, 2018.
- [6] F. Guinea and N. R. Walet, "Electrostatic effects and band distortions in twisted graphene bilayers," arXiv Mesoscale and Nanoscale Physics, pp. 1–7, jun 2018.
- [7] F. Guinea and N. R. Walet, "Electrostatic effects and band distortions in twisted graphene bilayers," pp. 1–9, jun 2018.
- [8] S. Carr, S. Fang, P. Jarillo-Herrero, and E. Kaxiras, "Pressure dependence of the magic twist angle in graphene superlattices," pp. 1–6, 2018.
- [9] Y. Su and S.-Z. Lin, "Spontaneous vortex-antivortex lattice in superconducting twisted bilayer graphene," pp. 1– 9, 2018.
- [10] J. González and T. Stauber, "Kohn-Luttinger superconductivity in twisted bilayer graphene," pp. 1–10, 2018.
- [11] F. Wu, T. Lovorn, E. Tutuc, I. Martin, and A. H. Mac-Donald, "Layer pseudospin skyrmions and topological moiré bands in twisted homobilayers," pp. 1–8, jul 2018.
- [12] D. K. Efimkin and A. H. MacDonald, "Helical Network Model for Twisted Bilayer Graphene," pp. 1–6, 2018.
- [13] J. Peng and J.-S. Wang, "Current-Induced Heat Transfer in Double-Layer Graphene," vol. 12, no. May, 2018.
- [14] N. F. Q. Yuan and L. Fu, "A Model for Metal-Insulator Transition in Graphene Superlattices and Beyond," 2018.
- [15] C. Xu and L. Balents, "Topological Superconductivity in Twisted Multilayer Graphene," no. 1, pp. 1–6, 2018.
- [16] E. Riccardi, O. Kashuba, M. Cazayous, A. Sacuto, and Y. Gallais, "Raman Scattering as a Selective Probe of Chiral Electronic Excitations in Bilayer Graphene," pp. 1–17, may 2018.
- [17] M. Ochi, M. Koshino, and K. Kuroki, "Possible correlated insulating states in magic-angle twisted bilayer graphene under strongly competing interactions," 2018.
- [18] H. K. Pal, "On magic angles and band flattening in twisted bilayer graphene," pp. 1–6, may 2018.

- [19] F. Wu, A. H. MacDonald, and I. Martin, "Theory of phonon-mediated superconductivity in twisted bilayer graphene," vol. 1, no. 3, pp. 1–6, 2018.
- [20] Y.-h. Zhang, D. Mao, Y. Cao, P. Jarillo-Herrero, and T. Senthil, "Moiré Superlattice with Nearly Flat Chern Bands: Platform for (Fractional) Quantum Anomalous Hall Effects and Unconventional Superconductivity," 2018.
- [21] X.-c. Wu, K. A. Pawlak, C.-m. Jian, and C. Xu, "Emergent Superconductivity in the weak Mott insulator phase of bilayer Graphene Moir\'e Superlattice," pp. 1–6, 2018.
- [22] J. Kang and O. Vafek, "Symmetry, maximally localized Wannier states, and low energy model for the twisted bilayer graphene narrow bands," pp. 1–9, may 2018.
- [23] J. M. Pizarro, M. J. Calderón, and E. Bascones, "The nature of correlations in the insulating states of twisted bilayer graphene," no. Icmm, 2018.
- [24] M. Koshino, N. F. Q. Yuan, T. Koretsune, M. Ochi, K. Kuroki, and L. Fu, "Maximally-localized Wannier orbitals and the extended Hubbard model for the twisted bilayer graphene," pp. 1–11, may 2018.
- [25] D. M. Kennes, J. Lischner, and C. Karrasch, "Strong Correlations and d+id Superconductivity in Twisted Bilayer Graphene," pp. 1–5, may 2018.
- [26] H. Isobe, N. F. Q. Yuan, and L. Fu, "Superconductivity and Charge Density Wave in Twisted Bilayer Graphene," pp. 1–15, may 2018.
- [27] L. Rademaker and P. Mellado, "Charge-transfer insulation in twisted bilayer graphene," pp. 1–6, 2018.
- [28] J.-B. Qiao and L. He, "Heterostrain engineering on twisted graphene bilayer around the first magic angle," arXiv, pp. 1–23, may 2018.
- [29] M. Zarenia, A. R. Hamilton, F. M. Peeters, and D. Neilson, "Sign Reversal of Electron-Hole Coulomb Drag in Double Bilayer Graphene Heterostructures," vol. 1, pp. 1–5, jun 2018.
- [30] T.-f. Chung, Y. Xu, and Y. P. Chen, "Transport measurements in twisted bilayer graphene: Studies of electronphonon coupling and Landau level crossing," arXiv Condensed Matter, pp. 1–35, may 2018.
- [31] M. Fidrysiak, M. Zegrodnik, and J. Spałek, "Unconventional topological superconductivity and phase diagram for a two-orbital model of twisted bilayer graphene," pp. 1–6, 2018.
- [32] T. J. Peltonen, R. Ojajärvi, and T. T. Heikkilä, "Meanfield theory for superconductivity in twisted bilayer graphene," pp. 1–7, 2018.
- [33] P. Cazeaux, M. Luskin, and D. Massatt, "Energy minimization of 2D incommensurate heterostructures," vol. 66049, pp. 1–29, jun 2018.
- [34] K. Wang, T. Hou, Y. Ren, and Z. Qiao, "Enhanced Robustness of Zero-line Modes in Graphene via a Magnetic

Field," vol. 1, pp. 1–5, 2018.

- [35] R. Bistritzer and A. H. MacDonald, "Moire bands in twisted double-layer graphene," *Proceedings of the National Academy of Sciences*, vol. 108, pp. 12233–12237, jul 2011.
- [36] R. Bistritzer and A. H. MacDonald, "Moiré butterflies in twisted bilayer graphene," *Physical Review B - Condensed Matter and Materials Physics*, vol. 84, no. 3, pp. 1–4, 2011.
- [37] J. M. B. Lopes dos Santos, N. M. R. Peres, and A. H. Castro Neto, "Continuum model of the twisted graphene bilayer," *Phys. Rev. B*, vol. 86, p. 155449, Oct 2012.
- [38] S. Shallcross, S. Sharma, E. Kandelaki, and O. A. Pankratov, "Electronic structure of turbostratic graphene," *Physical Review B - Condensed Matter and Materials Physics*, vol. 81, no. 16, 2010.
- [39] J. M. B. Lopes dos Santos, N. M. R. Peres, and A. H. Castro Neto, "Graphene Bilayer with a Twist: Electronic Structure," *Physical Review Letters*, vol. 99, p. 256802, dec 2007.
- [40] Z. Song, Z. Wang, W. Shi, G. Li, C. Fang, and B. A. Bernevig, "All magic angles are stable topological," arXiv preprint arXiv:1807.10676, 2018.
- [41] K. Hejazi, C. Liu, H. Shapourian, X. Chen, and L. Balents, "Multiple topological transitions in twisted bilayer graphene near the first magic angle," arXiv preprint arXiv:1808.01568, 2018.
- [42] H. C. Po, L. Zou, T. Senthil, and A. Vishwanath, "Faithful Tight-binding Models and Fragile Topology of Magicangle Bilayer Graphene," *ArXiv e-prints*, Aug. 2018.
- [43] P. San-Jose, J. González, and F. Guinea, "Non-abelian gauge potentials in graphene bilayers," *Phys. Rev. Lett.*, vol. 108, p. 216802, May 2012.
- [44] F. D. M. Haldane and E. H. Rezayi, "Periodic laughlinjastrow wave functions for the fractional quantized hall effect," *Phys. Rev. B*, vol. 31, pp. 2529–2531, Feb 1985.
- [45] A different anti-unitary particle hole symmetry is realized by neglecting $\pm \theta/2$ rotations in the kinetic terms $\sigma_{\pm\theta/2} \rightarrow \sigma$, [40, 41] which is not considered here.
- [46] A general solution is $\eta_{\mathbf{k},1}(\mathbf{r}) = f(z)/\rho_K(\mathbf{r})$. Since the function f(z) must obey Bloch-periodic boundary conditions it can be non-trivial only if it has poles, but obviously $\rho_K(\mathbf{r})\eta_{\mathbf{k},1}(\mathbf{r})$ is free of poles, so the only possible solution is f(z) = 0.
- [47] D. Mumford, "Tata Lectures on Theta I," Progress in Mathematics, vol. 28, pp. XIII, 240, 1983.
- [48] One can derive it by multiplying equations in (5) by $\psi_{K,1}(-\mathbf{r})$ and $\psi_{K,2}(-\mathbf{r})$ and adding to them their reversed counterparts.
- [49] We find numerically that in the model with $w_0 = 0$ the energy at the Γ point is a global maximum of the lowest band.