# The I = 1 pion-pion scattering amplitude and timelike pion form factor from $N_{\rm f} = 2 + 1$ lattice QCD

Christian Andersen<sup>a</sup>, John Bulava<sup>a</sup>, Ben Hörz<sup>b</sup>, Colin Morningstar<sup>c</sup>

<sup>a</sup> CP3-Origins, University of Southern Denmark, Campusvej 55, 5230 Odense M, Denmark

<sup>b</sup> PRISMA Cluster of Excellence and Institut für Kernphysik, University of Mainz,

<sup>c</sup> Department of Physics, Carnegie Mellon University, Pittsburgh, PA 15213, USA

# Abstract

The elastic I = 1 p-wave  $\pi\pi$  scattering amplitude is calculated together with the isovector timelike pion form factor using lattice QCD with  $N_{\rm f} = 2 + 1$  dynamical quark flavors. Wilson clover ensembles generated by the Coordinated Lattice Simulations (CLS) initiative are employed at four lattice spacings down to a = 0.05 fm, several pion masses down to  $m_{\pi} = 200$  MeV, and spatial volumes of extent L = 3.1 - 5.5 fm. The set of measurements on these ensembles, which is publicly available, enables an investigation of systematic errors due to the finite lattice spacing and spatial volume. The  $\pi\pi$  scattering amplitude is fit on each ensemble by a Breit-Wigner resonance lineshape, while the form factor is described better by a thrice-subtracted dispersion relation than the Gounaris-Sakurai parametrization.

Johann-Joachim-Becher-Weg 45, 55099 Mainz, Germany

# 1 Introduction

Lattice QCD calculations of resonant two-hadron scattering amplitudes have improved markedly in recent years thanks to algorithmic advances [1, 2] and increased computing resources.<sup>1</sup> Many calculations of the elastic  $\pi\pi$  amplitude in the vicinity of the  $\rho(770)$ exhibit sufficient statistical precision and energy resolution to determine the resonance parameters [5–15], while a few  $K\pi$  calculations similarly map out the  $K^*(892)$  [16–19]. First coupled channel results have also appeared in Refs. [18, 20–23] for the  $a_0(980)$ ,  $f_0(980)$ , and  $D_{s0}^*(2317)$  resonances. Resonant meson-meson amplitudes involving an external current have also been calculated in Refs. [10, 24, 25]. Compared to the meson-meson sector, calculations of resonant meson-baryon amplitudes are currently less advanced [26–28]. A recent review of lattice calculations of scattering amplitudes can be found in Ref. [29].

The improvement in these calculations suggests that the quark-mass dependence of such amplitudes may be investigated quantitatively, providing valuable input to effective theories of low-lying hadron resonances as well as numbers at the physical point relevant for experiment. In order to obtain reliable results however, various systematic errors must be controlled. These include effects due to the finite lattice spacing and spatial volume inherent in lattice QCD simulations, as well as systematics in the calculation of finite-volume two-hadron energies and matrix elements from which the amplitudes are determined.

While lattice spacing effects are assessed in the usual way, the treatment of finite volume effects is more subtle. Since real-time scattering amplitudes cannot be naively calculated from Euclidean-time lattice QCD simulations [30], the method proposed by Lüscher [31] is employed to infer two-to-two hadron scattering amplitudes from shifts of finite-volume two-hadron energies from their non-interacting values. This approach has been generalized to non-zero total momenta [32,33], non-zero spin [34–39], multiple coupled scattering channels [37, 40, 41], and amplitudes with an external current [42–47]. Extending this approach above three-hadron thresholds has proven difficult and been applied to Monte Carlo lattice data only in a toy scalar field theory [48]. It is, however, under active development [49–60]. Recently-proposed alternatives to this finite-volume formalism for total decay rates can be found in Refs. [61, 62].

The relation discussed above between finite-volume energy shifts and real-time twoto-two scattering amplitudes can be written as [35]

$$\det[\tilde{K}^{-1}(E_{\rm cm}) - B^{(\Lambda,d)}(E_{\rm cm})] = 0$$
(1.1)

where  $E_{\rm cm}$  is the finite-volume two-hadron energy in the center-of-mass frame,  $\tilde{K}$  is proportional to the infinite-volume K-matrix, and B is a known matrix encoding the effect of the finite volume. This determinant is block diagonalized so that Eq. 1.1 describes finite-volume energies in a single irreducible representation (irrep)  $\Lambda$  of the little group for a particular class of total momenta  $\boldsymbol{d} = (L/2\pi)\boldsymbol{P}_{\rm tot}$ , where  $\boldsymbol{d}$  is a vector of integers. The determinant is taken over total angular momentum (J), total spin (S), all coupled two-hadron scattering channels, and an index enumerating the possibly multiple occurrences of a partial wave in irrep  $\Lambda$ .

The determinant condition in Eq. 1.1 holds up to corrections which are exponentially suppressed in the spatial extent L. However, unlike finite volume corrections to single-

<sup>&</sup>lt;sup>1</sup> For recent reviews of the interplay between lattice QCD calculations and current computer architectures, see Refs. [3,4].

hadron observables, the fall-off of these residual exponential finite volume effects may in principle be different than  $m_{\pi}$ . The 'rule of thumb'  $m_{\pi}L \gtrsim 4$  which is usually applied in single-hadron calculations to ensure that finite-volume effects are at the percent level must be re-investigated in the context of scattering amplitudes. There exists therefore a hierarchy of finite volume effects: those described by Eq. 1.1 are polynomial in  $L^{-1}$  (and constitute the 'signal') while Eq. 1.1 holds only up to (unwanted) terms exponential in L.

As a benchmark amplitude suitable for an investigation of these systematic effects, we consider here the elastic I = 1 p-wave pion-pion scattering amplitude relevant for the  $\rho(770)$ . In order to extrapolate to the physical point and continuum, a range of pion masses  $m_{\pi} = 200 - 280$  MeV and lattice spacings a = 0.050 - 0.086 fm are employed. Such extrapolations have been performed recently using chiral perturbation theory and its extensions [63–74] and treat all scattering data simultaneously. As these extrapolations are somewhat involved and have not yet treated cutoff effects, we present the determination of the amplitudes only in this work and leave extrapolation to the physical quark masses and continuum for the future. Nonetheless, in our results the residual finite volume and cutoff effects are evidently small compared to the statistical errors.

We calculate scattering amplitudes over an energy range  $E_{\rm cm} \in [2m_{\pi}, E_{\rm max}]$ . Since Eq. 1.1 applies below n > 2 hadron thresholds,  $E_{\rm max}$  is reduced as  $m_{\pi}$  is lowered. Because of the chiral trajectory employed in this work (which is discussed in Sec. 2.1), for the heaviest quark masses the lowest inelastic threshold is  $\bar{K}K$ , while the lowest n > 2 hadron threshold is  $4\pi$ . Although levels in the range  $2m_{\rm K} < E_{\rm cm} < 4m_{\pi}$  could be treated using Eq. 1.1 with a coupled-channel K-matrix, we nonetheless impose a restriction to elastic scattering, namely  $E_{\rm max} = \min(4m_{\pi}, 2m_{\rm K})$ .

In addition to this  $\pi\pi$  scattering amplitude, we also calculate the I = 1 timelike pion form factor, which encodes the coupling of an external (timelike) photon to two pions in an isovector configuration. Phenomenologically, it can be extracted from  $e^+e^- \rightarrow$  hadrons and hadronic  $\tau$ -decays [75] and is of particular relevance for the hadronic vacuum polarization (HVP), a leading source of theoretical uncertainty in the anomalous magnetic moment of the muon  $(g-2)_{\mu}$  [76,77]. Using the optical theorem, the imaginary part of the HVP can be related to

$$R_{\rm had}(s) = \sigma({\rm e^+e^-} \to {\rm hadrons}) / \frac{4\pi\alpha_{\rm em}(s)^2}{3s}, \qquad (1.2)$$

where  $\sigma(e^+e^- \rightarrow hadrons)$  is the total cross section,  $\alpha_{em}$  the electromagnetic coupling, and  $s = E_{cm}^2$  the usual Mandelstam variable. In the elastic region  $R_{had}$  is given by the two-pion contribution

$$R_{\rm had}(s) = \frac{1}{4} \left( 1 - \frac{4m_{\pi}^2}{s} \right)^{\frac{3}{2}} |F_{\pi}(s)|^2, \tag{1.3}$$

which contains the timelike pion form factor  $F_{\pi}(s)$ . The phase of this form factor is fixed by Watson's theorem, so we are interested in the amplitude only here. Furthermore, we work in the isospin limit, where electromagnetic interactions are ignored and  $m_{\rm u} = m_{\rm d}$ . Because of this, the elastic region persists up to either  $s = 4m_{\rm K}^2$  or  $s = 16m_{\pi}^2$ .

Although a precise determination of this form factor is phenomenologically desirable, there exists only the pioneering determination of Ref. [10] which employs a single lattice spacing, heavier quark masses, and a (single) smaller physical volume than this work. It is therefore imperative to also investigate lattice spacing and finite volume effects for this quantity, the former of which may be affected by renormalization and O(a)-improvement of the electromagnetic current.

In addition to its phenomenological impact, the timelike pion form factor is an important stepping stone toward more complicated resonance photoproduction amplitudes. Such amplitudes are relevant for ongoing and future experiments which photoproduce resonances. An additional step in this direction is the  $\pi\gamma \to \pi\pi$  amplitude studied using lattice QCD in Refs. [24, 25]. However, the timelike pion form factor calculated here does not require disconnected flavor-singlet Wick contractions, which are ignored in Refs. [24, 25].

Preliminary work toward the results reported here is found in Ref. [78]. The remainder of this paper is organized as follows. For completeness we review the gauge field ensembles, methods for calculating finite-volume two-pion energies and matrix elements, and their relation to infinite-volume scattering amplitudes in Sec. 2. Results are given in Sec. 3 and conclusions in Sec. 4.

# 2 Lattice QCD Methods

The subset of CLS ensembles used in this work is discussed in Sec. 2.1 and application of the stochastic LapH method for all-to-all quark propagation in Sec. 2.2. The analysis strategy used to extract the required finite volume energies and matrix elements from temporal correlation functions is contained in Sec. 2.3, while the relation between finitevolume quantities and infinite-volume scattering amplitudes is given in Sec. 2.4.

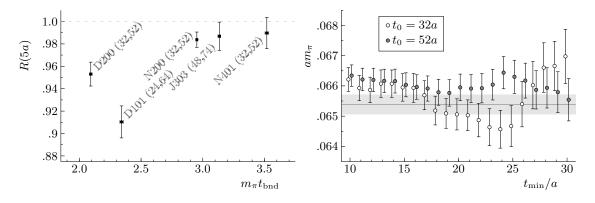
#### 2.1 Gauge field ensembles

The ensembles of gauge field configurations employed here are from the Coordinated Lattice Simulations (CLS) initiative and are presented in Refs. [79,80]. They employ the tree-level improved Lüscher-Weisz gauge action [81] and non-perturbatively O(a)-improved Wilson fermions [82]. Open boundary conditions [83] are implemented in the temporal direction. Although these boundary conditions were adopted to reduce autocorrelation times of the global topological charge, they also influence finite-temporal-extent effects in temporal correlation functions.

Contributions to two-hadron correlation functions where the hadrons propagate in opposite temporal directions, which for identical particles and zero total momentum yield a constant in time [84–87], are present with periodic boundary conditions but absent in this setup. Therefore, for large temporal extent T and if both interpolators are far from the boundaries, all two-point correlation functions with open temporal boundary conditions have the form

$$\lim_{\substack{T \to \infty \\ t_0, (T-t_f) \to \infty}} C_T(t_0, t_f) = C(t_f - t_0) \times \left\{ 1 + O(e^{-E_0 t_{\text{bnd}}}) \right\},$$
(2.1)

where  $C_T(t_0, t_f) = \langle \mathcal{O}(t_f) \overline{\mathcal{O}}(t_0) \rangle_T$  is the correlator with open boundaries of extent T,  $C(t) = \langle \mathcal{O}(t) \overline{\mathcal{O}}(0) \rangle$  the correlator in the  $T \to \infty$  limit,  $E_0$  the lightest state with vacuum quantum numbers and  $t_{\text{bnd}} = \min(t_0, T - t_f)$  the minimal distance from an interpolator to the temporal boundaries. Since presumably  $E_0 \approx 2m_{\pi}$ , if  $m_{\pi} t_{\text{bnd}} \gtrsim 2$  then the exponential



**Figure 1**: Left: R(5a) from Eq. 2.2 for all  $(\frac{t_0}{a}, \frac{t'_0}{a})$  pairs on ensembles where multiple source times are employed. Right:  $t_{\min}$ -plot from single-exponential fits (which ignore boundary effects) to the zero-momentum single-pion correlator over the range  $[t_{\min}, t_{\max}]$  for each  $t_0$  individually on the D200 ensemble. The pion mass extracted from the  $t_0$ -averaged correlator is shown by the error band.

corrections in Eq. 2.1 are parametrically similar to exponentially suppressed finite-volume effects in single-hadron energies.

While correlation functions are affected by temporal boundary conditions, the transfer matrix (and therefore also the spectrum) is unaffected. Although having an interpolating operator near a temporal boundary does not change its quantum numbers, we are after excited states and employ generalized eigenvalue methods requiring hermitian correlation matrices. The source and sink interpolators therefore must not be significantly affected by the temporal boundaries in order to maintain hermiticity. To this end, we always choose a minimum distance to the boundary  $(t_{\text{bnd}})$  of at least  $m_{\pi}t_{\text{bnd}} \gtrsim 2$ . As in Ref. [6], our resulting insensitivity to finite-T effects can be demonstrated using the single-pion correlation function. Fitting this correlation function to a single exponential ignores contributions from the temporal boundaries. Fits of this type on a single ensemble are shown in Fig. 1, where the fitted energy is shown to be insensitive to the source interpolator position  $t_0$ . Insensitivity to  $t_0$  in our most precisely determined correlation function suggests that temporal boundary effects may be neglected in subsequent fits.

Another measure of finite-T effects is the ratio

$$R_{t_0,t_0'}(t) = \frac{C_T(t_0, t+t_0)}{C_T(t_0', t+t_0')}$$
(2.2)

which under the asymptotic assumptions of Eq. 2.1 receives corrections to unity of  $O(e^{-E_0 t_{bnd}})$ . R(5a) is also shown in Fig. 1 for various  $(t_0, t'_0)$  pairs on all ensembles with multiple source times. This ratio shows significant deviations from unity for  $m_{\pi} t_{bnd} \leq 3$ , despite no observable difference in the fitted energies. While the deviation of  $R_{t_0,t'_0}(t)$  from unity in the single-pion correlator suggests that averaging over source times may affect the hermiticity of correlation matrices, such deviations are not visible in two-pion correlation functions. For the D200 ensemble the ratio with  $(t_0/a, t'_0/a) = (32, 52)$ , shown for the pion in Fig. 1 left panel as the left-most point, is consistent with unity for the single- $\rho$  meson correlator at rest and the two-pion correlator (each with a single unit of momentum) in the same channel. While we omit a complete discussion of algorithmic details used in configuration generation, some aspects are relevant for the analysis of correlation functions measured on these ensembles. The CLS ensembles employ twisted-mass reweighting [88] for the degenerate light quark doublet and use the RHMC algorithm [89] for the strange quark determinant. One reweighting factor  $(W_0)$  is used to change the light quark action to clover Wilson, while another  $(W_1)$  corrects for the RHMC approximation. Efficient evaluation of these reweighting factors is discussed in Ref. [79]. Measurements of primary observables must be multiplied by the corresponding re-weighting factors on each configuration according to

$$\langle A \rangle = \frac{\langle AW \rangle_W}{\langle W \rangle_W} \tag{2.3}$$

where  $W = W_0 W_1$  and  $\langle \dots \rangle_W$  denotes an ensemble average with respect to the simulated action. The denominator of Eq. 2.3 must also be taken into account in any resampling procedure used to estimate statistical errors or covariances. If both the twisted mass parameter and the range and degree of the rational approximation are chosen appropriately, these reweighting factors are typically close to unity. However, we observe anomalously large fluctuations in the reweighted zero-momentum single-pion correlator for a single source time on each of the C101 and D101 ensembles. These ensembles have the lightest quark mass at the coarsest lattice spacing and large fluctuations may indicate an inefficient choice of the simulated action. Data on these two source times are removed from the final analysis and are not included in Tab. 1.

There are several possibilities for the trajectory of  $m_s$  as  $m_l = m_u = m_d$  is lowered toward its physical value. Quark masses on the CLS ensembles employed here are tuned to lie on a chiral trajectory with tr  $M_q = \text{const.}$ , where  $M_q$  is the bare quark mass matrix  $M_q =$ diag $(m_u, m_d, m_s)$ , in order to reduce the quark mass dependence of certain renormalized quantities. An additional chiral trajectory in which  $m_s = \text{const.}$  is presented in Ref. [80]. While it is interesting to investigate the quark-mass dependence of scattering amplitudes on both chiral trajectories, we present results on the tr  $M_q = \text{const.}$  trajectory only.

As discussed in Ref. [90], fixing the trace of the bare mass matrix is not equivalent to fixing the sum of renormalized quark masses. There a Taylor expansion is employed to slightly shift the quark masses in order to satisfy  $\phi_4 = 8t_0(m_{\rm K}^2 + \frac{1}{2}m_{\pi}^2) = \text{const.}$ , which is not performed here. At the coarsest lattice spacing, imposing tr  $M_{\rm q} = \text{const.}$  results in deviations of less than 5% of tr  $M^{\rm R}/(\text{tr }M^{\rm R})^{\rm symm}$  (where the trace in the denominator is evaluated at the symmetric point  $m_{\rm u} = m_{\rm d} = m_{\rm s}$ ) from unity at the lightest pion masses considered in Ref. [90]. This small deviation from our desired chiral trajectory presumably has little effect on the observables considered here.

Properties of the CLS ensembles used in this work are given in Tab. 1, which also contains  $\tau_{\text{meas}}$ , the separation in molecular dynamics units (MDU) between our measurements of hadronic correlation functions, and  $t_{\text{bnd}}$ , the minimum distance from an interpolator to a temporal boundary. The timelike pion form factor is not determined on the coarsest lattice spacing. A more precise scale determination can be found in Tab. 3 of Ref. [90], while pseudoscalar meson masses and decay constants can be found in Tab. 2 of that work.

As discussed above, open temporal boundary conditions are employed to decrease the integrated autocorrelation time of the global topological charge. However, there is still a significant amount of autocorrelation present in some observables on the CLS ensembles. A method to estimate statistical errors in the presence of large autocorrelations is outlined

ID	$\beta$	$a[{ m fm}]$	$L^3 \times T$	$m_{\pi}, m_K [\text{MeV}]$	$\tau_{\rm meas}[{\rm MDU}]$	$N_{\rm conf}$	$m_{\pi}t_{\rm bnd}$
C101	3.4	0.086	$48^3 \times 96$	220, 470	8	300	2.5
D101			$64^3 \times 128$		8	303	2.3
N401	3.46	0.076	$48^3 \times 128$	280, 460	16	274	3.5
N200	3.55	0.064	$48^3 \times 128$	280, 460	8	854	3.0
D200			$64^3 \times 128$	200,  480	8	558	2.1
J303	3.7	0.050	$64^3 \times 192$	260, 470	16	328	3.1

**Table 1**: Parameters of the CLS ensembles used in this work. The timelike pion form factor is not determined on the coarsest lattice spacing. After the ensemble ID in the first column, we list the gauge coupling, lattice spacing and dimensions, pseudoscalar meson masses, the separation between correlation function measurements in molecular dynamics units (MDU), the number of such measurements, and the minimum distance from an interpolator to a temporal boundary.

in Refs. [91, 92]. This involves propagating the errors linearly, a method which may not be suitable for our purposes given the non-linear nature of the *B*-matrix elements given in Eq. 1.1 and discussed further in Sec. 2.3. Therefore, we simply 'bin' our correlator measurements and employ the bootstrap procedure with  $N_B = 800$  bootstrap samples. Although no statistically significant autocorrelations are observed in any of our correlation functions, the largest integrated autocorrelation times ( $\tau_{int}$ ) measured on these ensembles span the range  $\tau_{int} \approx 30 - 150$  for  $\beta = 3.4 - 3.7$ , respectively [79].

# 2.2 Correlation function construction

Since we employ two-pion interpolators in which each pion is projected to definite momentum, quark propagators between all space-time points are required. We employ the stochastic LapH method to estimate such all-to-all propagators and efficiently construct correlation functions [2]. Based on Ref. [1], this method endeavors to make all-to-all propagators tractable by considering quark propagation between a low-dimensional subspace defined by the lowest  $N_{\rm ev}$  modes of the three-dimensional gauge-covariant Laplace operator, hereafter referred to as the 'LapH subspace'. This projection is a form of quark smearing, with an approximately Gaussian spatial profile and width controlled by the  $N_{\rm ev}$ th eigenvalue. In order to maintain a constant width,  $N_{\rm ev}$  must be scaled proportionally to the spatial volume.

This smearing procedure enables more efficient stochastic estimation schemes by employing noisy combinations of Laplacian eigenvectors. It was determined in Ref. [2] that (at least for the range of spatial volumes considered there) with a moderate level of dilution the quality of the stochastic estimator remains constant as the volume is increased while maintaining a fixed number of dilution projectors. This work further demonstrates that the quality of the stochastic LapH estimator does not degrade for even larger volumes. Without significantly increasing the number of dilution projectors, we obtain precise results for scattering amplitudes with stochastic LapH on spatial volumes up to  $V = (5.5 \text{ fm})^3$ .

In the stochastic LapH framework,  $N_{\rm R}$  stochastic sources  $\{\rho_r\}$  are introduced in time,

ID	$(\rho, n_{ ho})$	$N_{\rm ev}$	dilution	$N_{\rm R}^{\rm fix}$	$N_{\rm R}^{\rm rel}$	$N_{t_0}$	$N_{\rm D}$
C101	(0.1, 20)	392	$(\mathrm{TF},\mathrm{SF},\mathrm{LI16})_{\mathrm{F}}$ $(\mathrm{TI8},\mathrm{SF},\mathrm{LI16})_{\mathrm{R}}$	6	2	1	1408
D101		928	$(\mathrm{TF},\mathrm{SF},\mathrm{LI16})_{\mathrm{F}}(\mathrm{TI8},\mathrm{SF},\mathrm{LI16})_{\mathrm{R}}$	6	2	2	1792
N401	(0.1, 25)	320	$(\mathrm{TF},\mathrm{SF},\mathrm{LI16})_\mathrm{F}(\mathrm{TI8},\mathrm{SF},\mathrm{LI16})_\mathrm{R}$	5	2	2	1664
N200	(0.1, 36)	192	$(TF, SF, LI8)_F (TI8, SF, LI8)_R$	5	2	2	832
D200		448	$(\mathrm{TF},\mathrm{SF},\mathrm{LI8})_{\mathrm{F}}(\mathrm{TI8},\mathrm{SF},\mathrm{LI8})_{\mathrm{R}}$	5	2	2	832
J303	(0.1, 60)	208	$(\mathrm{TF},\mathrm{SF},\mathrm{LI8})_{\mathrm{F}}(\mathrm{TI16},\mathrm{SF},\mathrm{LI8})_{\mathrm{R}}$	5	2	3	1504

**Table 2**: Parameters of the stochastic LapH implementation used in this work.  $(\rho, n_{\rho})$  are the stout link smearing parameters,  $N_{\rm ev}$  the number of Laplacian eigenvectors,  $N_{\rm R}$  the number of independent noise sources,  $N_{t_0}$  the number of source times for fixed quark lines, and  $N_{\rm D}$  the total number of light quark Dirac matrix inversions per gauge configuration. Notation for the dilution scheme is explained in the text.

spin, and Laplacian eigenvector indices. These sources are diluted by specifying  $N_{\rm dil}$  complete orthogonal dilution projectors  $\{P_b\}$  so that an unbiased estimator of the smearedsmeared all-to-all quark propagator is furnished by

$$\mathcal{Q}(y,x) \approx \frac{1}{N_{\rm R}} \sum_{r=1}^{N_{\rm R}} \sum_{b=1}^{N_{\rm dil}} \varphi_{rb}(y) \, \varrho_{rb}^{\dagger}(x), \qquad (2.4)$$

where  $\rho_{rb} = V_{\rm s}P_b \rho_r$  is the smeared stochastic source,  $\varphi_{rb} = S Q \rho_{rb}$  the smeared sink, Q the quark propagator, and  $S = V_{\rm s}V_{\rm s}^{\dagger}$  the smearing operator which projects onto the LapH subspace. To date, only schemes where dilution in each of these indices is done independently have been employed. A common strategy is to interlace n dilution projectors uniformly (denoted In) in the index in question. The 'full' dilution limit (denoted 'F') is recovered if n is equal to the total dimension of the index. Full specification of a dilution scheme therefore specifies a prescription in each of time, spin, and Laplacian eigenvector space. For example (TF, SF, LI8) refers to full dilution in time and spin, and eight dilution projectors interlaced uniformly among the Laplacian eigenvectors.

As discussed in Ref. [2], it is typically beneficial to employ different dilution schemes for 'fixed' quark propagators (denoted by the subscript 'F'), where  $x_0 \neq y_0$  and 'relative' quark propagators (denoted 'R') where  $x_0 = y_0$ . We therefore employ either full or interlace dilution in time, full dilution in spin, and interlace dilution in eigenvector space. The dilution scheme and other parameters of the stochastic LapH algorithm employed here are given in Tab. 2.

Tab. 2 also contains information on the LapH subspace and thus the smearing operator S applied to quark fields in our interpolating operators. Before calculating eigenvectors, the gauge link field entering the covariant 3-D Laplace operator is stout smeared [93]. The stout smearing parameters  $(\rho, n_{\rho})$  together with the number of retained eigenvectors  $N_{\rm ev}$  therefore define our smearing scheme. We maintain an approximately constant physical link-smearing radius  $(r_{\rm link}/a)^2 = \rho n_{\rho}$  by tuning  $n_{\rho}$  appropriately. The quark smearing procedure is defined by retaining all eigenvectors with eigenvalue  $\lambda \leq (a\sigma_{\rm s})^2$ , where  $\sigma_{\rm s} = 1$ GeV. As the physical volume (V) is increased the number of eigenvectors must be scaled

as  $N_{\rm ev} \propto V$ . The stout smearing parameters and  $N_{\rm ev}$  are given in Tab. 2.

We employ interpolating operators with light quarks only, since we calculate elastic pion-pion scattering amplitudes. The number of required light quark Dirac matrix inversions per configuration, denoted  $N_{\rm D}$ , is also given in Tab. 2. Our treatment of all-to-all propagators enables us to efficiently evaluate all required Wick contractions involving twopion and single- $\rho$  interpolators, which are enumerated in Ref. [2]. An unbiased estimator results only if each quark line in a diagram employs independent stochastic sources. As discussed in Ref. [94], in each diagram we typically average over some number of multiple noise 'orderings', i.e. different permutations of the  $N_{\rm R}$  available quark lines.

The correlation functions used in pion-pion scattering require smeared quark fields only. However, correlation functions for the timelike pion form factor contain the unsmeared vector current operator. These current correlation functions are easily constructed in the stochastic LapH framework although they employ quark fields which are not projected onto the LapH subspace.

As done in Ref. [95], by exploiting  $\gamma_5$ -hermiticity it can be ensured that quark fields in the vector current bilinear are always unsmeared sinks  $\phi_{rb} = Q \rho_{rb}$ . This motivates the construction of 'current sinks' defined as

$$J_{rb;r'b'}^{(\boldsymbol{d},\Lambda)}(t) = \sum_{\mathbf{x},\mathbf{y}} \phi_{rb}^{\dagger}(x) \, \Gamma^{(\boldsymbol{d},\Lambda)}(\mathbf{x},\mathbf{y}) \, \phi_{r'b'}(y), \qquad (2.5)$$

where  $t = x_0 = y_0$  and  $\Gamma^{(\boldsymbol{d},\Lambda)}$  denotes projection onto an irreducible representation (irrep)  $\Lambda$  of the little group of total momentum  $\boldsymbol{d}$ .  $J^{(\boldsymbol{d},\Lambda)}(t)$  has two noise/dilution indices and can therefore be employed in the correlation function construction procedure of Ref. [2] exactly as a smeared  $\rho$ -meson interpolator.

As suggested by Eq. 2.4, in order to save disk space the quark sinks are typically projected onto the LapH subspace before they are written to disk. However, the current functions of Eq. 2.5 must be constructed from unprojected sinks. For fixed quark lines the  $\{\phi_{rb}\}$  must be kept in memory until calculation of  $J^{(\mathbf{d},\Lambda)}(t)$  is complete. After construction of the current functions, the quark sinks are smeared and written to disk in the usual way.

The calculation of the Laplacian eigenvectors is performed using a variant of the thick restarted Lanczos method [96], which entails global re-orthogonalizations of the Krylov subspace. These re-orthogonalizations scale poorly with  $N_{\rm ev}$ , so that as L is increased calculation of the Laplacian eigenvectors will eventually dominate the computational cost. However, for the  $L \leq 5.5$  fm volumes considered here the Dirac matrix inversions are still most computationally intensive.

We perform these Dirac matrix inversions using the efficient DFL\_SAP\_GCR solver in the openQCD software suite.<sup>2</sup> In summation, our workflow consists of three main tasks: (1) Dirac matrix inversion, (2) hadron source/sink construction, and (3) formation of correlation functions. Due to their large storage footprint, the Laplacian eigenvectors are computed first in task 1 and not saved to disk. They are then recomputed during task 2, which is implemented entirely in 3-D. Task 3 then no longer requires any lattice-wide objects and is simply tensor contraction of noise-dilution indices.

These different tasks are typically performed on different computer architectures, but a rough breakdown of the relative cost is 70-80% for the Dirac matrix inversions, 20-26%

<sup>&</sup>lt;sup>2</sup> http://luscher.web.cern.ch/luscher/openQCD/

for task 2, and 1-5% for task 3. In total, 1-3% of the total for these three tasks is spent on calculating Laplacian eigenvectors.

#### 2.3 Finite-volume energies and matrix elements

We consider all elastic energy levels in isovector irreps where the  $J^{PG} = 1^{-+}$  partial wave is the leading contribution up to total momentum  $d^2 \leq 4$ , which are tabulated in Tab. 3. To calculate the energies, we follow the procedure of Refs. [6, 16], which is outlined below.

Outside the resonance region, interacting finite-volume two-pion energies are close to their non-interacting values, while for levels with  $E_{\rm cm}$  near  $m_{\rho}$  these gaps are larger. To exploit the small differences outside the resonance region and to treat all energies in a unified manner, we employ the ratio fits described in Ref. [6]. Using this method, we construct ratios

$$R_{n}(t) = \frac{\hat{C}_{n}(t)}{C_{\pi}(\boldsymbol{p}_{1}^{2}, t) C_{\pi}(\boldsymbol{p}_{2}^{2}, t)},$$

$$\hat{C}_{n} = (v_{n}(t_{0}, t_{d}), C(t)v_{n}(t_{0}, t_{d}))$$
(2.6)

where  $(\mathbf{p}_1, \mathbf{p}_2)$  are momenta of the constituent pions in the nearest non-interacting level and  $C_{\pi}(\mathbf{p}^2, t)$  is a single-pion correlation function with momentum  $\mathbf{p}^2$ . The vector  $v_n(t_0, t_d)$ is a generalized eigenvector of the correlator matrix C(t) solving the generalized eigenvalue problem (GEVP)  $C(t_d)v_n = \lambda_n C(t_0)v_n$  [97,98]. The  $\{v_n\}$  are used to define the diagonal correlators  $\hat{C}_n(t)$  between operators with optimal overlap onto the *n*th level, and are determined for a single  $(t_0, t_d)$  only. The fitted energies vary little as these diagonalization times, as well as the operator basis, are varied.

The difference  $\Delta E_n$  between an energy and its closest non-interacting  $\pi\pi$  counterpart is extracted directly using single-exponential fits to the ratio in Eq. 2.6. Alternatively, the interacting energy may be obtained from single- or two-exponential fits to  $\hat{C}_n$  directly. All of these correlated- $\chi^2$  fits are performed over some time range  $[t_{\min}, t_{\max}]$ , the variation of which should not affect the fitted energies for asymptotically large t. Energies obtained from ratio, single-, and two-exponential fits all typically depend little on  $t_{\max}$ , while ratio fits typically exhibit a reduced dependence on  $t_{\min}$  as well. However, the excited state contamination in ratio fits may be non-monotonic leading to 'bumps' in  $t_{\min}$  plots. As an important consistency check, we check agreement of the energies obtained from these three types of fits, different  $(t_0, t_d)$  combinations, and GEVP operator sets.

Our fit ranges are chosen conservatively so that the systematic errors discussed above due to the GEVP and fit ranges are smaller than the statistical ones. This is demonstrated using extensive comparisons of  $t_{\rm min}$ -plots for different fit types,  $(t_0, t_d)$  choices, and GEVP operator bases, similar to Refs. [6, 16]. Bootstrap resamples of all reweighted correlation functions are publicly available in HDF5 format<sup>3</sup>, as is a python Juypter notebook<sup>4</sup> which performs the entire analysis chain. This tool not only provides an interface to view systematics related to our choices of fitting procedure, fitting ranges, and GEVP, but also enables direct access to all results at each step. Generally, in physical units we take  $(t_0, t_d) \approx (0.5, 0.9)$ fm,  $t_{\min} = 0.7 - 1.3$  fm, and  $t_{\max} = 2 - 2.6$  fm.

<sup>&</sup>lt;sup>3</sup> https://doi.org/10.5281/zenodo.1341045

<sup>&</sup>lt;sup>4</sup> https://github.com/ebatz/jupan

In addition to determining the energies, on the three finest lattice spacings we calculate matrix elements of the electromagnetic current

$$j_{\mu}^{\rm em} = \frac{2}{3}\bar{u}\gamma_{\mu}u - \frac{1}{3}\bar{d}\gamma_{\mu}d + \dots$$
 (2.7)

where the ellipsis denotes contributions from heavier quarks. For the vacuum-to- $\pi\pi$  matrix elements considered in this work, we require insertions of the isovector component and a dimension-five counterterm required to implement O(a)-improvement

$$V^{a}_{\mu} = \bar{\psi}\gamma_{\mu}\frac{\tau^{a}}{2}\psi, \qquad \tilde{\partial}_{\nu}T^{a}_{\mu\nu} = i\tilde{\partial}_{\nu}\bar{\psi}\sigma_{\mu\nu}\frac{\tau^{a}}{2}\psi, \qquad (2.8)$$

where  $\psi = (u, d)^T$ ,  $\tau^a$  the usual Pauli matrices in isospin space,  $\sigma_{\mu\nu} = \frac{i}{2}[\gamma_{\mu}, \gamma_{\nu}]$ , and  $\tilde{\partial}_{\mu}$  the symmetrized lattice derivative. The isovector index *a* is taken to be maximal and henceforth omitted.

The determination of the timelike pion form-factor then employs linear combinations

$$V^{(\Lambda,d)} = \sum_{\mu} b^{(\Lambda,d)}_{\mu} V_{R,\mu}, \qquad \sum_{\mu} b^{(\Lambda,d)*}_{\mu} b^{(\Lambda,d)}_{\mu} = 1$$
(2.9)

where the coefficients  $b_{\mu}^{(\Lambda,d)}$  project the current onto (a row of) irrep  $\Lambda$  and spatial momentum d. The vector current bilinear appearing in Eq. 2.9 has been renormalized and O(a)-improved non-perturbatively according to

$$(V_{\rm R})_{\mu} = Z_{\rm V} \left( 1 + ab_{\rm V} \, m_{\rm l} + a\bar{b}_{\rm V} \, {\rm tr} \, M_q \right) (V_{\rm I})_{\mu}, \qquad (V_{\rm I})_{\mu} = V_{\mu} + ac_{\rm V} \tilde{\partial}_{\nu} T_{\mu\nu}, \tag{2.10}$$

where the renormalization and improvement coefficients  $Z_V$ ,  $b_V$ ,  $\bar{b}_V$ , and  $c_V$  are functions of the gauge coupling only in this mass-independent scheme.

We take  $\tilde{Z}_{\rm V} = Z_{\rm V} (1 + ab_{\rm V} m_{\rm l} + a\bar{b}_{\rm V} \operatorname{tr} M_q)$  and  $c_{\rm V}$  from the non-perturbative determination of Ref. [99]. An alternative determination of the non-singlet current renormalization constants for this lattice discretization is found in Ref. [100]. Another preliminary non-perturbative determination of  $Z_{\rm V}$  can be found in Ref. [101], while non-perturbative determinations of  $b_{\rm V}$  and  $\bar{b}_{\rm V}$  are performed in Refs. [102, 103].

Operationally, we calculate current correlation functions using Eq. 2.5 for both the dimension four and five operators in Eq. 2.8 projected onto definite momentum d and irrep  $\Lambda$ . These current correlation functions, which are vectors in the GEVP index, are given as

$$D^{(\Lambda,d)}(t-t_0) = \langle J^{(\Lambda,d)}(t)\bar{O}^{(\Lambda,d)}(t_0)\rangle, \qquad (2.11)$$

where J denotes either of the operators in Eq. 2.8 projected according to Eq. 2.9 and  $\hat{O}^{(\Lambda,d)}$  is an interpolator for irrep  $(\Lambda, d)$ .

To extract the finite volume matrix elements  $\langle 0|\hat{V}^{(\Lambda,d)}|\Lambda dn\rangle$ , we calculate the current correlation functions (defined in Eq. 2.11) containing each the two operators in Eq. 2.8. These are used to form optimized current correlation functions using the GEVP eigenvectors

$$\hat{D}_n(t) = (D(t), v_n),$$
(2.12)

where the inner product is taken over the GEVP index. Using these optimized current correlators, we then construct three ratios which plateau to the desired matrix elements asymptotically for large t (up to GEVP systematics)

$$R_n^{(1)}(t) = \left| \frac{\hat{D}_n(t)}{\sqrt{\hat{C}_n(t)e^{-E_n t}}} \right|, \qquad R_n^{(2)}(t) = \left| \frac{\hat{D}_n(t)}{A_n e^{-E_n t}} \right|, \qquad R_n^{(3)}(t) = \left| \frac{\hat{D}_n(t)A_n}{\hat{C}_n(t)} \right|, \quad (2.13)$$

where  $A_n$  and  $E_n$  are determined previously from the ratio fits to  $\hat{C}_n(t)$ . The final matrix elements are then obtained from a plateau average of these ratios over a range  $[t_{\min}, t_{\max}]$ .

Each of these ratios possesses different excited state contamination. In analogy with the determination of the energies discussed above, consistency of the matrix elements using different ratios,  $(t_0, t_d)$ , and GEVP bases provides a stringent check in their determination. GEVP corrections to  $A_n$  have a different form than those of the energies [104], and our choices of fit ranges are optimized with the energies in mind. For this reason we take  $R_n^{(1)}(t)$  in Eq. 2.13 as the best estimate of the matrix elements. Nonetheless, all three ratios are typically consistent. Data illustrating the  $t_{\min}$ -dependence of these ratios and the comparisons mentioned above may also be found in the HDF5 files and Jupyter notebook. After determining the matrix elements for each current operator, we combine them to form the renormalized combination in Eq. 2.10.

### 2.4 Amplitudes from finite volume energies and matrix elements

First we determine the elastic I = 1 *p*-wave pion-pion scattering amplitude using the finitevolume energies discussed in Sec. 2.3. This amplitude is obtained from the determinant condition introduced for general two-to-two scattering in Eq. 1.1. However, considerable simplification occurs for elastic scattering between spinless identical particles. Here the *K*-matrix is diagonal in orbital angular momentum  $\ell$  with trivial structure in the irrep occurrence index  $n_{occ}$ . The box matrix *B*, which encodes the effect of the finite periodic spatial volume, mixes different orbital angular momenta and is dense in  $n_{occ}$ .

All the irreps used in this work are given in Tab. 3 together with the pattern of partial wave mixing induced by the infinite-dimensional *B*-matrix. Explicit expressions for all *B*-matrix elements up to  $\ell \leq 6$  are given in Ref. [35]. Several off-diagonal *B*-matrix elements vanish for identical particles, preventing partial wave mixing between even and odd  $\ell$ . If contributions from  $\ell \geq 3$  partial waves are neglected, this simplification provides a one-to-one correspondence between energies in the irreps of Tab. 3 and

$$\tilde{K}_{11}^{-1}(E_{\rm cm}) = \left(\frac{q_{\rm cm}}{m_{\pi}}\right)^3 \cot \delta_1(E_{\rm cm}),$$
(2.14)

where  $q_{\rm cm}$  is the center of mass momentum and  $\delta_1$  the  $I = 1 \pi \pi$  phase shift. This approximation is justified by the near-threshold suppression of higher partial waves and to test it we perform global fits including *f*-wave contributions. Refs. [9,35] perform similar fits and find such contributions negligible.

We turn now to the determination of the timelike pion form factor  $|F_{\pi}(E_{\rm cm})|$  using the finite-volume matrix elements calculated according to Sec. 2.4. The relations employed here for zero-to-two matrix elements are given in Refs. [10, 43, 46] which are based on the seminal work of Ref. [47].

d	Λ	l
(0, 0, 0)	$T_{1u}^+$	$1, 3, 5^2, \ldots$
(0, 0, n)	$\begin{array}{c} A_1^+ \\ E^+ \end{array}$	$1, 3, 5^2, \dots \\ 1, 3^2, 5^3, \dots$
(0, n, n)	$\begin{array}{c} A_1^+ \\ B_1^+ \\ B_2^+ \end{array}$	$ \begin{array}{c} 1, \ 3^2, \ 5^3, \ \dots \\ 1, \ 3^2, \ 5^3 \ \dots \\ 1, \ 3^2, \ 5^3, \ \dots \end{array} $
(n, n, n)	$\begin{array}{c} A_1^+ \\ E^+ \end{array}$	$ \begin{array}{c} 1,  3^2,  5^2,  \dots \\ 1,  3^2,  5^4,  \dots \end{array} $

**Table 3**: Finite-volume irreps  $\Lambda$  (second column) of the little group for various classes of total momenta  $\mathbf{P}_{tot} = (2\pi/L)\mathbf{d}$  (first column) employed here. The superscripts on the partial waves ( $\ell$ ) contributing to that irrep denote the number of multiple occurrences, while the '+' indicates positive *G*-parity.

We first define the angle  $\phi_1^{(\boldsymbol{d},\Lambda)}$  using  $B_{11}^{(\boldsymbol{d},\Lambda)} = (q_{\rm cm}/m_{\pi})^3 \cot \phi_1^{(\boldsymbol{d},\Lambda)}$  where B is from Eq. 1.1. This pseudophase is used together with the physical phase shift to relate the finite-and infinite-volume matrix elements

$$|F_{\pi}(E_{\rm cm})|^2 = g_{\Lambda}(\gamma) \left( q_{\rm cm} \frac{\partial \delta_1}{\partial q_{\rm cm}} + u \frac{\partial \phi_1^{(\boldsymbol{d},\Lambda)}}{\partial u} \right) \frac{3\pi E_{\rm cm}^2}{2q_{\rm cm}^5 L^3} \left| \langle 0|V^{(\boldsymbol{d},\Lambda)}|\boldsymbol{d}\Lambda n \rangle \right|^2, \tag{2.15}$$

where  $q_{\rm cm}$  is the magnitude of the center-of-mass (three) momentum,  $u^2 = L^2 q_{\rm cm}^2 / (2\pi)^2$ , and

$$g_{\Lambda}(\gamma) = \begin{cases} \gamma^{-1}, & \Lambda = A_1^+ \\ \gamma, & \text{otherwise} \end{cases}$$
(2.16)

where  $\gamma = E/E_{\rm cm}$ . The infinite volume matrix elements are therefore obtained from their finite volume counterparts using the multiplicative Lellouch-Lüscher-Meyer (LLM) factor shown on the r.h.s of Eq. 2.15.

As is evident from Eq. 2.15, determination of  $|F_{\pi}(E_{\rm cm})|$  requires not only the finitevolume matrix element  $|\langle 0|V^{(\boldsymbol{d},\Lambda)}|\boldsymbol{d}\Lambda n\rangle|$  but also the derivative of  $\delta_1$ . This derivative is obtained from a parametrization of the phase shift points described above and covariances between all data are treated explicitly using the bootstrap procedure. Parametrization of  $\delta_1(E_{\rm cm})$  and  $|F_{\pi}(E_{\rm cm})|$  is discussed in Sec. 3.

# 3 Results

We first present results for the elastic  $\pi\pi$  scattering amplitude. As discussed in Sec. 2.4, if  $\ell \geq 3$  contributions to Eq. 1.1 are neglected there is a one-to-one correspondence between finite-volume energies and  $\tilde{K}_{11}(E_{\rm cm})$  defined in Eq. 2.14. This energy dependence is parametrized by a Breit-Wigner shape

$$\tilde{K}_{11}^{-1}(E_{\rm cm}) = \left(\frac{m_{\rho}^2}{m_{\pi}^2} - \frac{E_{\rm cm}^2}{m_{\pi}^2}\right) \frac{6\pi E_{\rm cm}}{g_{\rho\pi\pi}^2 m_{\pi}}$$
(3.1)

		$\ell = 1$ fits			$\ell = 1, 3$ fits			
ID	$N_{\rm lvl}$	$m_{ ho}/m_{\pi}$	$g_{ ho\pi\pi}$	$\hat{\chi}^2$	$m_ ho/m_\pi$	$g_{ ho\pi\pi}$	$m_\pi^7 a_3 \times 10^3$	$\hat{\chi}^2$
D101	43	3.366(15)	6.19(10)	2.51	3.370(15)	6.23(10)	-0.56(30)	2.49
C101	21	3.395(26)	5.67(17)	1.07	3.399(30)	5.72(19)	-0.18(26)	1.11
N401	19	2.717(16)	5.84(12)	1.64	2.721(16)	5.88(13)	-2.7(3.0)	1.71
N200	15	2.733(16)	5.94(10)	1.34	2.733(16)	5.94(10)	0.0(2.9)	1.45
D200	17	3.877(34)	6.16(19)	0.81	3.883(36)	6.15(20)	-0.61(94)	0.84
J303	18	3.089(25)	6.30(17)	0.75	3.096(25)	6.32(17)	-4.2(3.6)	0.73

**Table 4**: Results of correlated- $\chi^2$  fits of the I = 1 elastic *p*-wave  $\pi\pi$  amplitude to Eq. 3.1. After the ensemble ID and the number of levels, the three subsequent columns show results from fits ignoring  $\ell = 3$  contributions. The remaining columns contain results from fits including the *f*-wave contribution as described in the text.

involving two free parameters  $g_{\rho\pi\pi}^2$  and  $m_{\rho}^2/m_{\pi}^2$ . A correlated- $\chi^2$  fit of all points is performed according to the 'determinant residual' method of Ref. [35] with  $\mu = 10$ , although without  $\ell \geq 3$  contributions the  $\tilde{K}^{-1}$ - and *B*-matrices are one-dimensional so that the determinant is trivial. Results for these fit parameters, which are both constrained to be positive, as well as the  $\chi^2$  per degree of freedom,  $\hat{\chi}^2 = \chi^2/N_{\rm d.o.f}$ , are given in Tab. 4 for each of the ensembles employed here.

The influence of  $\ell \geq 3$  partial waves is assessed by enlarging the determinant condition of Eq. 1.1 to include the  $\ell = 3$  contributions noted in Tab. 3. For this fit the *f*-wave is parametrized by an unconstrained constant  $\tilde{K}_{33}^{-1}(E_{\rm cm}) = -(m_{\pi}^7 a_3)^{-1}$  yielding results which are also shown in Tab. 4. We see therefore that there is little dependence on including  $\ell \geq 3$ .

Interested readers may perform further fits using App. A, where energies and phase shift points for all ensembles (neglecting  $\ell \geq 3$ ) are tabulated and plotted, or the Jupyter notebook described in Sec. 2.3 where bootstrap samples of all energy levels are available. However, it is worth comparing some of the ensembles in this data set here. An explicit check of finite volume effects using the C101 and D101 ensembles, which have the same parameters but different volumes, is shown in Fig. 2. That figure also shows a comparison between the N401 and N200 ensembles, which have (approximately) the same quark masses but different lattice spacing. It is thus evident on these ensembles that both effects are not visible within our statistical errors. Finally, all results for  $m_{\rho}$  and  $g_{\rho\pi\pi}$  in shown in Fig. 6, where they are converted to physical units using the scale determined in Ref. [90].

We turn now to results for the I = 1 timelike pion form factor, which are determined according to Sec. 2.3. Results for the form factor from Eq. 2.15 are also tabulated in App. A. As discussed in Sec. 2.3, we employ a non-perturbative determination [99] of  $c_V$  multiplying the dimension-five counter term in Eq. 2.10. Apart from the one from Ref. [99], there is the preliminary determination of Ref. [101] which obtains values larger in magnitude using a different improvement condition. If  $c_V$  is non-negligible, the relative magnitude of the leading order matrix elements to this counterterm is of interest. Their ratio is shown in Fig. 3. Given its 5 - 15% size, a larger  $c_V$  could indicate larger cutoff

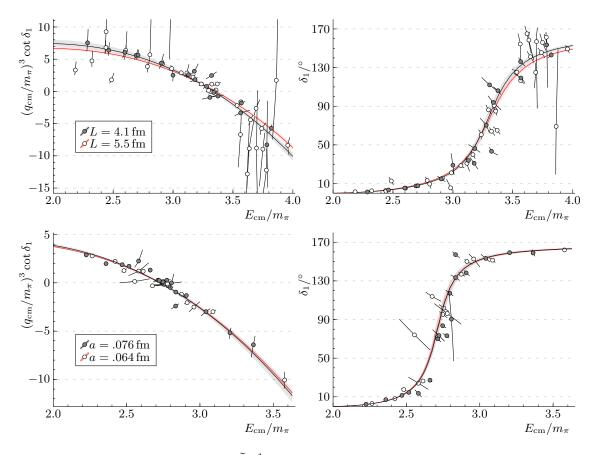
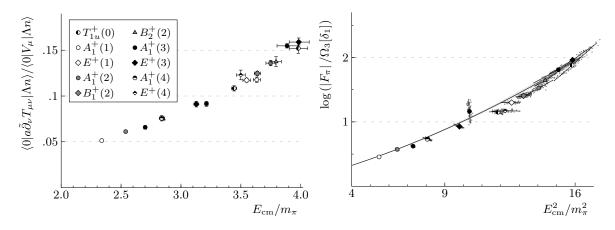


Figure 2: Top row: Comparison of  $\tilde{K}_{11}^{-1}(E_{\rm cm})$  (left) and  $\delta_1(E_{\rm cm})$  (right) between the C101 and D101 ensembles, which have the same parameters but different physical volumes. Bottom row: The same comparison for the N200 and N401 ensembles (white and gray markers respectively), which have (approximately) the same quark masses but different lattice spacings.



**Figure 3**: Left: ratio of matrix elements for the O(a) counterterm over the leading matrix element for the D200 ensemble. Right: Thrice-subtracted dispersive fit to  $\ln Q_3(s)$  on the D200 ensemble. The central 68% of bootstrap samples (thinned out for clarity) are shown for each individual point, together with the best-fit line.

effects in the form factor than we observe using  $c_V(g_0)$  from Ref. [99], which is at the few-percent level.

We now turn to parametrization of the form factor. Ref. [10] employs the Gounaris-Sakurai parametrization [105]

$$F_{\pi}^{GS}(\sqrt{s}) = \frac{f_0}{q_{\rm cm}^2 h(\sqrt{s}) - q_{\rho}^2 h(m_{\rho}) + b(q_{\rm cm}^2 - q_{\rho}^2) - \frac{q_{\rm cm}^3}{\sqrt{s}}i},$$
(3.2)  
$$b = -h(m_{\rho}) - \frac{24\pi}{g_{\rho\pi\pi}^2} - \frac{2q_{\rho}^2}{m_{\rho}}h'(m_{\rho}), \qquad f_0 = -\frac{m_{\pi}^2}{\pi} - q_{\rho}^2 h(m_{\rho}) - b\frac{m_{\rho}^2}{4},$$
$$h(\sqrt{s}) = \frac{2}{\pi}\frac{q_{\rm cm}}{\sqrt{s}}\ln\left(\frac{\sqrt{s} + 2q_{\rm cm}}{2m_{\pi}}\right),$$

where the notation is from Ref. [106] and  $q_{\rho}$  is the center-of-mass momentum at the resonance energy. This parametrization depends only on  $m_{\rho}$  and  $g_{\rho\pi\pi}$ , and therefore describes the form factor with no additional free parameters.

Additional parametrizations are suggested by unitarity constraints. In the elastic approximation, the form factor satisfies the n-subtracted dispersion relation

$$F_{\pi}(s) = \sum_{k=0}^{n-1} \frac{s^k}{k!} \frac{d^k}{ds^k} F_{\pi}(0) + \frac{s^n}{\pi} \int_{4m_{\pi}^2}^{\infty} \frac{dz}{z^n} \frac{\tan \delta_1(z) \operatorname{Re} F_{\pi}(z)}{z - s - i\epsilon}.$$
(3.3)

This dispersion relation has the Omnès-Muskhelishvili solution [107, 108] of

$$F_{\pi}(s) = Q_n(s) \exp\left\{\frac{s^n}{\pi} \int_{4m_{\pi}^2}^{\infty} \frac{dz}{z^n} \frac{\delta_1(z)}{z - s - i\epsilon}\right\}$$
(3.4)  
=  $Q_n(s) \Omega_n[\delta_1](s), \qquad \ln Q_n(s) = \sum_{k=1}^{n-1} p_k s^k,$ 

where due to charge conservation the k = 0 term vanishes, and we have defined the Omnès function  $\Omega_n[\delta_1](s)$ . The constants  $p_k$  are fit parameters and proportional to logarithmic

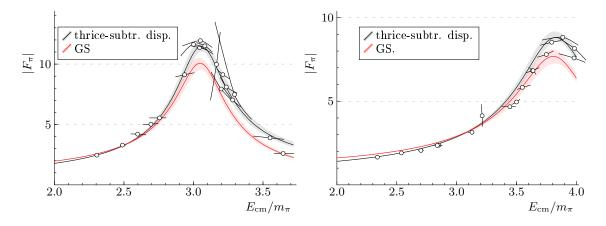


Figure 4: Form factor results shown with both the Gounaris-Sakurai (GS) parametrization and the thrice-subtracted dispersive fit on the J303 ensemble (*left*) and D200 ensemble (*right*).

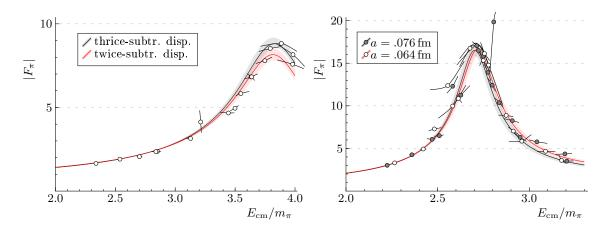
		n = 2			n = 3	
ID	$N_{\rm lvl}$	$m_{\pi}^2 p_1$	$\hat{\chi}^2$	$m_{\pi}^2 p_1$	$m_{\pi}^4 p_2$	$\hat{\chi}^2$
N401	18	0.1372(13)	8.9	0.099(4)	0.0144(7)	5.5
N200	15	0.1405(18)	6.0	0.104(7)	0.0143(12)	3.6
D200	17	0.0738(17)	5.7	0.0674(16)	0.0034(2)	4.1
J303	18	0.1129(15)	2.7	0.101(4)	0.0075(6)	2.1

**Table 5**: Results from twice- and thrice-subtracted dispersive fits (see Eq. 3.4) to the form factor on each ensemble with the three finest lattice spacings. The large  $\hat{\chi}^2$  is due to the significant correlations between  $E_{\rm cm}$  and  $\ln Q_n$ .

derivatives of  $F_{\pi}$ . Given the Breit-Wigner parametrization for the phase shift, the twicesubtracted dispersion relation (n = 2) has a single additional parameter  $(p_1)$  and the thrice-subtracted (n = 3) two additional parameters,  $p_1$  and  $p_2$ . These parameters appear in  $\ln Q_n(s)$ , while  $\Omega_n[\delta_1](s)$  depends only on the Breit-Wigner parametrization of  $\delta_1$ .

For these fits, we isolate  $\ln Q_n(s)$  by constructing  $\ln(|F_{\pi}|/\Omega_n[\delta_1])$  and fit it to the appropriate polynomial. An example of a thrice-subtracted fit is shown in Fig. 3, while the twice- and thrice subtracted fits are compared in Fig. 5 for the D200 ensemble. Finally, the Gounaris-Sakurai parametrization is compared to the thrice-subtracted fit on the J303 and D200 ensembles in Fig. 4.

The results from these fits are compared in Tab. 5. The large  $\hat{\chi}^2$  is due to the significant correlation between the horizontal and vertical errors, which is visible in Fig. 3. Fits with four subtractions (n = 4) do not significantly reduce  $\hat{\chi}^2$ . Results from the N401 and N200 ensembles, which have similar quark masses but different lattice spacings, are shown in Fig. 5 together with thrice-subtracted fits. Agreement between these two ensembles indicates that cutoff effects are also under control in the form factor.



**Figure 5**: *Left*: The twice- and thrice-subtracted dispersive fits on the D200 ensemble. *Right*: Comparison of form factor with thrice-subtracted dispersive fits on both the N401 and N200 ensembles, which have similar quark masses and different lattice spacings.

# 4 Conclusions

This work presents an  $N_{\rm f} = 2+1$  calculation of the I = 1 elastic *p*-wave  $\pi\pi$  scattering phase shift and timelike pion form factor which addresses systematic errors due to the finite lattice spacing, mixing of higher partial waves, and residual (exponential) finite volume effects.

While we do not perform continuum and chiral extrapolations here, our data can be used for future such extrapolations. Chiral extrapolations of lattice scattering data using unitarized extensions of chiral effective theory [65, 67–74] have been performed, although to date cutoff effects have not been considered. Nonetheless, it is evident in our data that cutoff effects in both the scattering amplitude (shown in Fig. 2) and the timelike pion form factor (Fig. 5) are small with respect to our statistical errors. The coarser lattice spacing in this comparison is a = 0.075 fm. Furthermore, for the scattering amplitude we also check explicitly (in Fig. 2) that finite volume effects are also insignificant at our coarsest lattice spacing. The two volumes used here have  $m_{\pi}L = 4.6$  and 6.1.

As discussed in Sec. 1, complete extrapolations of the energy dependence of amplitudes are left for future work. However as a necessary ingredient to determine the form factor, we use Breit-Wigner fits to model the energy dependence of  $\delta_1(E_{\rm cm})$ . A summary of the fit results for the resonance mass and coupling are shown in Fig. 6. The CLS ensembles employed here adjust  $m_{\rm s}$  as  $m_{\rm l}$  is lowered to its physical value such that tr  $M_{\rm q}$  = const. is fixed. This is to be contrasted with the more common strategy of fixing  $m_{\rm s}$  to its physical value for all  $m_{\rm l}$  such as the recent  $N_{\rm f} = 2 + 1$  results in Ref. [7] which employs rooted staggered fermions. Compared with the more standard trajectory, it appears that the slope of  $m_{\rho}$  is somewhat flatter here. Although not shown in this work, recent summaries of existing results for the  $\rho$ -resonance parameters are found in Refs. [5,6].

In addition to future fits and extrapolations, our results for the timelike pion form factor can be used to extend the vector-vector correlator as described in Ref. [76] and implemented in Ref. [109] without reliance on experiment. This may significantly improve lattice determinations of hadronic vacuum polarization contribution to anomalous magnetic moment of the muon,  $a_{\mu}^{\text{HVP}}$ .

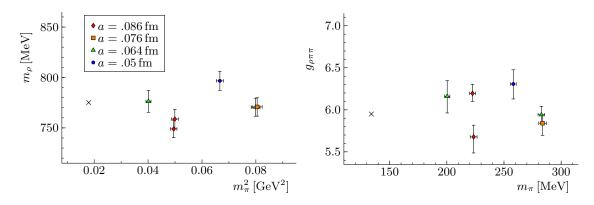
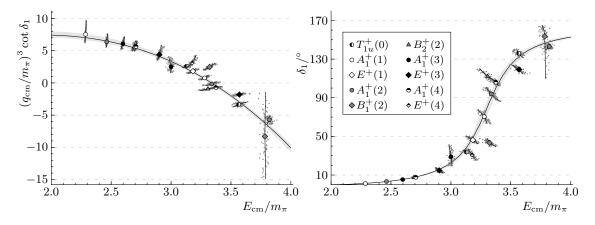


Figure 6: The resonance mass  $m_{\rho}$  (*left*) in physical units and the coupling  $g_{\rho\pi\pi}$  (*right*) from Breit-Wigner fits to the scattering amplitude on all ensembles.

Finally, the computational effort expended on the CLS lattices for this work can be largely re-used for other two-to-two amplitude calculations. First work in this direction for  $N\pi$  scattering has already appeared in Ref. [26]. The set of ensembles used here will also be augmented by several others at lighter quark masses, include one with L = 6.5 fm at the physical point, which is presented in Ref. [110].

# A Finite volume energies and scattering amplitudes

In this appendix, we tabulate and plot the finite-volume energies, scattering amplitude, and timelike pion form factor for all ensembles in Tab. 1. The scattering amplitude and form factor tabulated here employ the truncation to  $\ell \leq 1$ . The C101, D101, N401, N200, D200, J303 ensembles are tabulated in Tabs. 6, 7, 8, 9, 10, 11 and plotted in Figs. 7, 8, 9, 10, 11, 12, respectively.



**Figure 7**:  $\tilde{K}_{11}^{-1}$  (left) and phase shift (right) on the C101 ensemble, together with the Breit-Wigner fit.

Acknowledgements: We gratefully acknowledge communications with H. Meyer, J. R. Pelaez, C. Hanhart, M. T. Hansen, S. Schaefer, M. Dalla Brida, and F. Erben. Special thanks to F. Knechtli for helping us secure computer resources used for this project and V.

$d^2$	irrep.	level	$E_{\rm cm}/m_{\pi}$	$p_{\rm cm}/m_{\pi}$	$(p_{\rm cm}/m_{\pi})^3 \cot \delta_1$	$\delta_1$
0	$T_{1u}^{+}$	0	3.148(23)	1.477(37)	2.99(40)	31.0(2.5)
0	- 1 <i>u</i>	1	3.564(33)	2.176(58)	-3.34(42)	136.1(4.6)
1	$A_1^+$	0	2.2864(61)	0.3069(70)	7.5(1.7)	1.29(24)
	1	1	3.318(32)	1.752(53)	1.18(31)	63.0(5.0)
	$E^+$	0	3.211(34)	1.578(54)	2.13(31)	43.0(2.7)
2	$A_1^+$	0	2.4630(75)	0.5165(93)	6.4(1.0)	3.32(45)
		1	3.426(37)	1.934(64)	0.40(24)	81.6(4.7)
		2	3.821(26)	2.650(50)	-5.6(1.3)	142.4(6.7)
	$B_1^+$	0	3.310(34)	1.739(57)	2.34(30)	44.4(2.5)
		1	3.783(22)	2.579(42)	-8.3(6.7)	153(28)
	$B_2^+$	0	2.692(12)	0.812(16)	5.59(80)	7.45(85)
		1	3.409(40)	1.905(68)	-0.39(20)	98.4(4.6)
3	$A_1^+$	0	2.5980(100)	0.687(13)	6.08(99)	5.36(73)
		1	2.999(14)	1.249(21)	2.5(1.3)	29(11)
		2	3.476(46)	2.021(81)	-1.12(16)	111.4(3.9)
	$E^+$	0	2.922(18)	1.135(26)	5.51(76)	12.4(1.3)
		1	3.570(56)	2.186(100)	-1.81(25)	119.2(4.8)
4	$A_1^+$	0	2.710(15)	0.836(21)	5.9(1.5)	7.4(1.5)
		1	3.422(71)	1.93(12)	-0.44(43)	99.3(9.7)
	$E^+$	0	3.189(23)	1.542(37)	3.44(44)	29.1(2.5)
		1	3.593(48)	2.228(87)	-0.98(89)	106(15)

 Table 6: Results from the C101 ensemble.

$d^2$	irrep.	level	$E_{\rm cm}/m_{\pi}$	$p_{ m cm}/m_\pi$	$(p_{\rm cm}/m_\pi)^3 \cot \delta_1$	$\delta_1$
0	$T_{1u}^+$	0	2.7894(88)	0.945(12)	4.23(43)	12.3(1.0)
		1	3.236(22)	1.617(35)	1.16(27)	60.6(5.0)
		2	3.646(30)	2.324(55)	-4.41(80)	141.2(5.8)
1	$A_1^+$	0	2.1880(38)	0.1968(42)	4.6(1.6)	1.09(30)
		1	2.9555(99)	1.184(15)	4.42(47)	16.2(1.5)
		2	3.324(20)	1.761(34)	1.13(24)	64.1(4.1)
		3	3.564(24)	2.175(42)	-6.3(7.3)	153(31)
		4	3.674(20)	2.374(36)	-4.04(83)	137.8(6.3)
	$E^+$	0	2.912(12)	1.121(17)	4.32(47)	15.4(1.3)
		1	3.358(18)	1.820(31)	0.22(18)	84.9(4.2)
		2	3.740(26)	2.496(49)	-5.76(94)	145.6(5.0)
2	$A_1^+$	0	2.3229(49)	0.3490(57)	4.7(1.2)	2.49(55)
		1	3.068(11)	1.353(17)	2.89(32)	28.5(2.4)
		2	3.297(19)	1.717(32)	0.15(19)	86.2(4.8)
		3	3.693(16)	2.409(29)	-2.6(1.2)	125(13)
		4	3.750(22)	2.515(41)	-9.0(4.2)	156.0(8.7)
	$B_1^+$	0	2.988(13)	1.233(19)	3.55(30)	21.1(1.2)
		1	3.149(11)	1.479(18)	1.2(3.6)	56(60)
		2	3.535(30)	2.124(54)	-2.19(21)	125.2(3.5)
	$B_2^+$	0	2.4392(51)	0.4875(62)	6.82(97)	2.86(37)
		1	3.114(11)	1.424(18)	2.73(24)	31.9(2.0)
		2	3.346(20)	1.798(33)	-0.03(20)	90.8(4.8)
		3	3.620(15)	2.276(27)	-13(12)	165(14)
		4	3.779(24)	2.569(45)	-12.2(4.3)	161.4(6.1)
3	$A_1^+$	0	2.4411(78)	0.4897(95)	9.3(5.9)	2.1(1.1)
		1	2.6267(67)	0.7250(88)	4.2(2.5)	8.4(4.2)
		2	3.281(24)	1.692(40)	1.00(16)	65.6(2.7)
		3	3.742(19)	2.501(35)	-9.7(4.5)	157.9(9.6)
		4	3.878(22)	2.760(44)	-9.0(5.8)	152.9(5.6)
		5	3.938(28)	2.876(55)	-9.4(1.5)	152.6(4.3)
	$E^+$	0	2.6031(68)	0.6940(89)	6.04(69)	5.47(55)
		1	3.369(21)	1.838(36)	1.16(15)	65.1(2.3)
		2	3.697(16)	2.417(30)	-9(12)	157(42)
		3	3.862(16)	2.728(31)	2(10)	69(65)
4	$A_1^+$	0	2.494(15)	0.555(18)	2.14(70)	11.0(2.9)
		1	3.171(13)	1.514(21)	2.34(18)	38.5(1.7)
		2	3.566(20)	2.178(35)	-1.62(23)	116.7(3.6)
		3	3.959(19)	2.919(38)	-8.0(1.9)	148.2(6.5)
	$E^+$	0	2.7979(94)	0.957(13)	4.39(68)	12.0(1.6)
		1	3.222(13)	1.595(21)	3.27(30)	31.6(2.0)
		2	3.406(16)	1.900(28)	-0.6(1.1)	102(22)
		3	3.638(19)	2.309(34)	-2.47(28)	125.2(3.4)
		4	3.980(21)	2.959(43)	-9.9(2.0)	152.9(5.0)

Table 7: Results from the D101 ensemble.

$d^2$	irrep.	level	$E_{\rm cm}/m_{\pi}$	$p_{ m cm}/m_{\pi}$	$(p_{\rm cm}/m_\pi)^3 \cot \delta_1$	$\delta_1$	$ F_{\pi} $
0	$T_{1u}^{+}$	0	2.714(22)	0.841(30)	0.281(64)	70.0(3.3)	17.05(69)
	10	1	3.205(13)	1.568(21)	-5.18(57)	159.2(2.4)	3.518(53)
1	$A_1^+$	0	2.2248(24)	0.2375(27)	2.89(19)	2.29(12)	3.019(29)
		1	2.798(22)	0.957(31)	-0.481(39)	117.2(2.9)	12.42(77)
	$E^+$	0	2.775(20)	0.925(28)	0.269(48)	73.2(2.2)	13.92(99)
2	$A_1^+$	0	2.3597(55)	0.3920(65)	1.98(18)	7.05(47)	4.257(53)
		1	2.836(23)	1.010(33)	-0.958(48)	133.3(2.9)	10.38(60)
	$B_1^+$	0	2.748(21)	0.888(28)	0.094(38)	83.6(2.3)	15.8(1.1)
	$B_2^+$	0	2.509(11)	0.574(14)	1.55(22)	15.7(1.6)	6.49(15)
	_	1	2.907(22)	1.113(33)	-1.316(79)	138.2(2.8)	8.26(30)
3	$A_1^+$	0	2.4699(91)	0.525(11)	1.87(23)	11.5(1.0)	6.07(12)
		1	2.806(15)	0.969(20)	-0.01(72)	90(36)	19.8(3.3)
		2	2.950(34)	1.176(51)	-2.03(29)	147.8(5.2)	6.32(60)
	$E^+$	0	2.627(31)	0.725(41)	0.96(26)	32.7(4.6)	11.26(98)
		1	3.041(33)	1.313(50)	-2.99(38)	153.3(4.1)	5.78(21)
4	$A_1^+$	0	2.582(26)	0.666(34)	2.25(91)	13.6(3.8)	12.3(1.0)
		1	2.834(23)	1.008(32)	-2.40(27)	157.1(3.2)	
	$E^+$	0	2.722(39)	0.853(53)	0.23(11)	73.5(6.0)	16.5(1.4)
		1	3.194(16)	1.550(26)	-4.24(81)	155.5(4.5)	4.360(92)

**Table 8**: Results from the N401 ensemble. The form factor is omitted for a single level in the  $\Lambda(d^2) = A_1^+(4)$  irrep for which a plateau could not be identified.

$d^2$	irrep.	level	$E_{\rm cm}/m_{\pi}$	$p_{\rm cm}/m_{\pi}$	$(p_{\rm cm}/m_{\pi})^3 \cot \delta_1$	$\delta_1$	$ F_{\pi} $
	mep.	lever	$D_{\rm cm}/m_{\pi}$	$p_{\rm cm}/m_{\pi}$	$(p_{\rm cm}/m_{\pi})$ corol	01	1'
0	$T_{1u}^+$	0	2.749(27)	0.889(37)	-0.077(41)	95.3(3.1)	15.3(1.1)
1	$A_1^+$	0	2.2654(24)	0.2830(27)	2.78(10)	3.104(68)	3.308(36)
		1	2.874(22)	1.065(32)	-1.176(36)	136.9(2.1)	8.88(42)
	$E^+$	0	2.756(35)	0.898(48)	-0.179(40)	101.8(3.5)	16.1(1.5)
2	$A_1^+$	0	2.4215(66)	0.4659(80)	2.22(16)	8.14(36)	4.94(12)
		1	2.913(29)	1.121(43)	-2.059(96)	150.0(2.6)	7.04(48)
	$B_1^+$	0	2.676(51)	0.791(68)	-0.311(32)	113.9(4.8)	16.7(1.5)
	$B_2^+$	0	2.613(10)	0.707(14)	1.20(10)	26.4(1.3)	10.87(47)
	_	1	3.089(24)	1.385(37)	-2.99(22)	151.4(2.6)	4.67(16)
3	$A_1^+$	0	2.482(18)	0.540(22)	1.26(17)	17.5(1.2)	7.29(21)
		1	2.959(39)	1.189(58)	-2.51(52)	152.7(6.8)	5.85(45)
		2	3.176(20)	1.522(32)	-5.2(1.4)	160.3(5.0)	3.60(51)
	$E^+$	0	2.56(11)	0.63(13)	0.14(21)	74(16)	12.4(1.7)
4	$A_1^+$	0	2.582(69)	0.667(89)	1.22(66)	24.0(6.4)	10.0(1.9)
	$E^{+}$	0	2.778(96)	0.93(13)	-0.10(15)	96(11)	14.8(3.6)

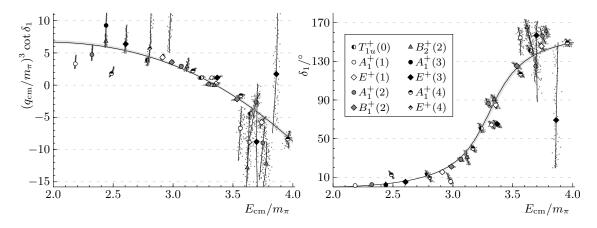
Table 9:Results from the N200 ensemble.

$d^2$	irrep.	level	$E_{\rm cm}/m_{\pi}$	$p_{ m cm}/m_{\pi}$	$(p_{\rm cm}/m_\pi)^3 \cot \delta_1$	$\delta_1$	$ F_{\pi} $
0	$T_{1u}^{+}$	0	3.444(22)	1.965(38)	6.39(86)	23.3(2.3)	4.655(98)
	10	1	3.980(75)	2.96(15)	-2.5(1.3)	116(13)	7.55(37)
1	$A_1^+$	0	2.3385(45)	0.3672(53)	10.1(1.3)	1.26(14)	1.656(16)
		1	3.633(30)	2.300(55)	2.53(60)	54.1(5.4)	6.81(22)
	$E^+$	0	3.548(32)	2.147(57)	4.64(68)	34.1(2.8)	5.81(18)
2	$A_1^+$	0	2.5386(65)	0.6111(83)	9.0(1.2)	3.02(33)	1.908(18)
		1	3.748(40)	2.512(75)	1.05(47)	75.3(5.6)	7.77(27)
	$B_1^+$	0	3.637(26)	2.308(48)	4.32(41)	39.1(1.9)	6.81(21)
	$B_2^+$	0	2.851(11)	1.033(16)	8.5(1.3)	7.06(94)	2.369(31)
		1	3.794(43)	2.598(81)	0.36(43)	85.1(5.6)	8.50(19)
3	$A_1^+$	0	2.701(11)	0.824(14)	11.2(2.5)	3.83(74)	2.056(21)
		1	3.213(15)	1.580(24)	4.6(4.0)	23(16)	4.12(67)
		2	3.886(91)	2.78(18)	-0.83(52)	100.2(7.1)	8.79(38)
	$E^+$	0	3.128(19)	1.446(29)	8.7(1.6)	11.4(1.7)	3.137(40)
		1	3.983(84)	2.97(17)	-1.79(62)	109.3(7.6)	8.13(64)
4	$A_1^+$	0	2.839(19)	1.015(27)	14.1(6.5)	4.2(1.5)	2.354(27)
	$E^+$	0	3.499(37)	2.061(64)	8.4(3.2)	19.3(5.4)	4.94(16)

Table 10:Results from the D200 ensemble.

$d^2$	irrep.	level	$E_{\rm cm}/m_\pi$	$p_{ m cm}/m_\pi$	$(p_{\rm cm}/m_\pi)^3 \cot \delta_1$	$\delta_1$	$ F_{\pi} $
0	$T_{1u}^+$	0	3.044(28)	1.317(42)	0.50(11)	71.6(3.0)	11.36(30)
1	$A_1^+$	0	2.3048(48)	0.3280(55)	4.32(36)	2.49(15)	2.460(25)
		1	3.211(29)	1.578(47)	-0.802(87)	112.0(3.0)	9.12(41)
	$E^+$	0	3.082(43)	1.374(66)	0.32(14)	78.6(4.0)	11.51(46)
2	$A_1^+$	0	2.4890(79)	0.5488(98)	3.95(40)	5.87(43)	3.291(40)
		1	3.236(48)	1.617(77)	-1.70(13)	129.6(4.2)	8.10(67)
	$B_1^+$	0	3.001(64)	1.251(96)	-0.05(13)	91.9(5.4)	11.63(64)
	$B_2^+$	0	2.755(27)	0.898(38)	2.66(65)	17.7(3.0)	5.55(12)
		1	3.199(83)	1.56(13)	-3.48(83)	150.8(8.5)	7.9(1.2)
3	$A_1^+$	0	2.599(19)	0.688(25)	2.90(51)	11.1(1.3)	4.197(67)
		1	3.165(36)	1.505(57)	-0.7(1.6)	109(40)	10.0(2.8)
		2	3.30(11)	1.71(18)	-5.6(3.1)	158(30)	7.5(4.1)
	$E^+$	0	2.936(28)	1.155(42)	1.92(34)	32.9(3.3)	9.12(41)
		1	3.550(61)	2.15(11)	-5.22(85)	148.9(5.8)	3.89(18)
4	$A_1^+$	0	2.694(30)	0.814(41)	2.48(59)	16.5(2.5)	5.02(12)
		1	3.281(73)	1.69(12)	-2.95(46)	143.3(7.1)	7.03(78)
	$E^+$	0	3.049(64)	1.324(98)	0.37(24)	76.3(6.9)	11.94(54)
		1	3.645(46)	2.321(83)	-27(38)	173(84)	2.598(91)

Table 11:Results from the J303 ensemble.



**Figure 8**: Same as Fig. 7 for the D101 ensemble. One state in each of the  $A_1^+(3)$  and  $B_2^+(2)$  irreps which have very large errors have been removed from the plot.

Koch for contributions at an early stage. BH was supported by Science Foundation Ireland under Grant No. 11/RFP/PHY3218. CJM acknowledges support from the U.S. NSF under award PHY-1613449 and through TeraGrid/XSEDE resources provided by TACC, SDSC, and NICS under grant number TG-MCA07S017. Computing facilities were provided by the Danish e-Infrastructure Cooperation (DeIC) National HPC Centre at the University of Southern Denmark. The authors wish to acknowledge the DJEI/DES/SFI/HEA Irish Centre for High-End Computing (ICHEC) for the provision of computational facilities and support. We are grateful to our CLS colleagues for sharing the gauge field configurations on which this work is based. We acknowledge PRACE for awarding us access to resource FERMI based in Italy at CINECA, Bologna and to resource SuperMUC based in Germany at LRZ, Munich. Furthermore, this work was supported by a grant from the Swiss National Supercomputing Centre (CSCS) under project ID s384. We are grateful for the support received by the computer centers. The authors gratefully acknowledge the Gauss Centre for Supercomputing (GCS) for providing computing time through the John von Neumann Institute for Computing (NIC) on the GCS share of the supercomputer JUQUEEN at Jülich Supercomputing Centre (JSC). GCS is the alliance of the three national supercomputing centres HLRS (Universität Stuttgart), JSC (Forschungszentrum Jülich), and LRZ (Bayerische Akademie der Wissenschaften), funded by the German Federal Ministry of Education and Research (BMBF) and the German State Ministries for Research of Baden-Württemberg (MWK), Bayern (StMWFK) and Nordrhein-Westfalen (MIWF). The USQCD QDP++ library [111] was used in designing the software used for the calculations reported here.

# References

- Hadron Spectrum Collaboration, M. Peardon, J. Bulava, J. Foley, C. Morningstar, J. Dudek, R. G. Edwards, B. Joo, H.-W. Lin, D. G. Richards, and K. J. Juge, A Novel quark-field creation operator construction for hadronic physics in lattice QCD, Phys. Rev. D80 (2009) 054506, [arXiv:0905.2160].
- [2] C. Morningstar, J. Bulava, J. Foley, K. J. Juge, D. Lenkner, M. Peardon, and C. H. Wong, Improved stochastic estimation of quark propagation with Laplacian Heaviside smearing in

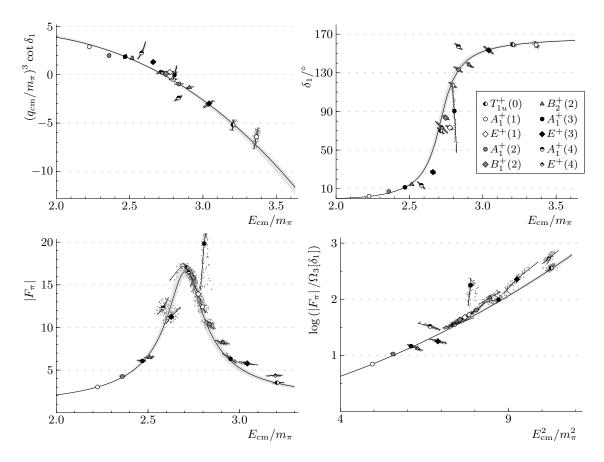


Figure 9: Top row: Same as Fig. 7 for the N401 ensemble. Bottom row: the timelike pion form factor (*left*) and the ratio employed in the thrice-subtracted subtracted dispersive fit (*right*), which is also shown.

lattice QCD, Phys. Rev. D83 (2011) 114505, [arXiv:1104.3870].

- [3] P. A. Boyle, Machines and Algorithms, PoS LATTICE2016 (2017) 013.
- [4] A. Rago, Lattice QCD on new chips: a community summary, EPJ Web Conf. 175 (2018) 01021, [arXiv:1711.01182].
- [5] C. Alexandrou, L. Leskovec, S. Meinel, J. Negele, S. Paul, M. Petschlies, A. Pochinsky, G. Rendon, and S. Syritsyn, *P*-wave ππ scattering and the ρ resonance from lattice QCD, *Phys. Rev.* D96 (2017), no. 3 034525, [arXiv:1704.05439].
- [6] J. Bulava, B. Fahy, B. Hörz, K. J. Juge, C. Morningstar, and C. H. Wong, I = 1 and I = 2 $\pi - \pi$  scattering phase shifts from  $N_{\rm f} = 2 + 1$  lattice QCD, Nucl. Phys. B910 (2016) 842–867, [arXiv:1604.05593].
- [7] Z. Fu and L. Wang, Studying the ρ resonance parameters with staggered fermions, Phys. Rev. D94 (2016), no. 3 034505, [arXiv:1608.07478].
- [8] D. Guo, A. Alexandru, R. Molina, and M. Döring, ρ resonance parameters from lattice QCD, Phys. Rev. D94 (2016), no. 3 034501, [arXiv:1605.03993].
- [9] D. J. Wilson, R. A. Briceno, J. J. Dudek, R. G. Edwards, and C. E. Thomas, Coupled ππ, KK̄ scattering in P-wave and the ρ resonance from lattice QCD, Phys. Rev. D92 (2015), no. 9 094502, [arXiv:1507.02599].

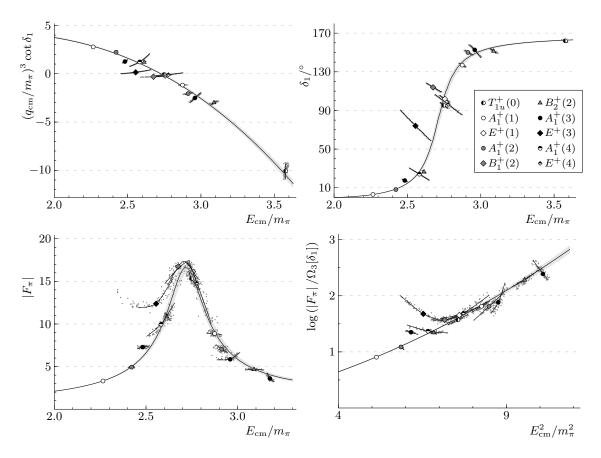


Figure 10: Same as Fig. 9 for the N200 ensemble.

- [10] X. Feng, S. Aoki, S. Hashimoto, and T. Kaneko, *Timelike pion form factor in lattice QCD*, *Phys. Rev.* D91 (2015), no. 5 054504, [arXiv:1412.6319].
- [11] Hadron Spectrum Collaboration, J. J. Dudek, R. G. Edwards, and C. E. Thomas, Energy dependence of the  $\rho$  resonance in  $\pi\pi$  elastic scattering from lattice QCD, Phys.Rev. D87 (2013), no. 3 034505, [arXiv:1212.0830].
- [12] C. Pelissier and A. Alexandru, Resonance parameters of the rho-meson from asymmetrical lattices, Phys. Rev. D87 (2013), no. 1 014503, [arXiv:1211.0092].
- [13] CS Collaboration, S. Aoki et al., ρ Meson Decay in 2+1 Flavor Lattice QCD, Phys. Rev. D84 (2011) 094505, [arXiv:1106.5365].
- [14] C. B. Lang, D. Mohler, S. Prelovsek, and M. Vidmar, Coupled channel analysis of the ρ meson decay in lattice QCD, Phys. Rev. D84 (2011), no. 5 054503, [arXiv:1105.5636].
   [Erratum: Phys. Rev.D89,no.5,059903(2014)].
- [15] X. Feng, K. Jansen, and D. B. Renner, Resonance Parameters of the ρ-Meson from Lattice QCD, Phys. Rev. D83 (2011) 094505, [arXiv:1011.5288].
- [16] R. Brett, J. Bulava, J. Fallica, A. Hanlon, B. Hörz, and C. Morningstar, Determination of s- and p-wave  $I = 1/2 \ K\pi$  scattering amplitudes in  $N_{\rm f} = 2 + 1$  lattice QCD, Nucl. Phys. **B932** (2018) 29–51, [arXiv:1802.03100].
- [17] **RQCD** Collaboration, G. S. Bali, S. Collins, A. Cox, G. Donald, M. Göckeler, C. B. Lang, and A. Schäfer,  $\rho$  and  $K^*$  resonances on the lattice at nearly physical quark masses and  $N_f = 2$ , Phys. Rev. **D93** (2016), no. 5 054509, [arXiv:1512.08678].

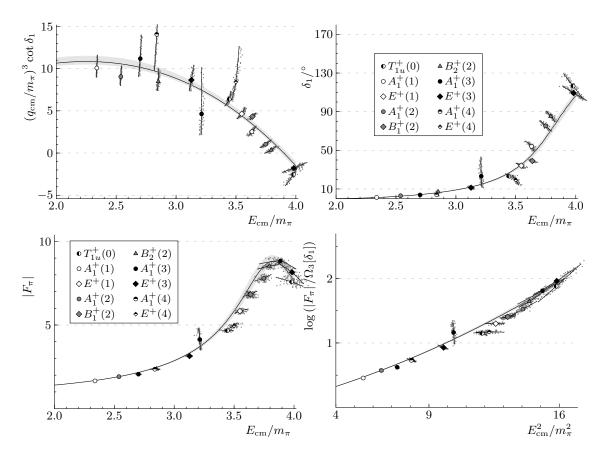


Figure 11: Same as Fig. 9 for the D200 ensemble.

- [18] D. J. Wilson, J. J. Dudek, R. G. Edwards, and C. E. Thomas, Resonances in coupled  $\pi K, \eta K$  scattering from lattice QCD, Phys. Rev. **D91** (2015), no. 5 054008, [arXiv:1411.2004].
- [19] S. Prelovsek, L. Leskovec, C. Lang, and D. Mohler,  $K \pi$  scattering and the  $K^*$  decay width from lattice QCD, Phys.Rev. D88 (2013), no. 5 054508, [arXiv:1307.0736].
- [20] G. Moir, M. Peardon, S. M. Ryan, C. E. Thomas, and D. J. Wilson, *Coupled-Channel*  $D\pi$ ,  $D\eta$  and  $D_s\bar{K}$  Scattering from Lattice QCD, JHEP **10** (2016) 011, [arXiv:1607.07093].
- [21] R. A. Briceno, J. J. Dudek, R. G. Edwards, and D. J. Wilson, *Isoscalar*  $\pi\pi$  scattering and the  $\sigma$  meson resonance from QCD, Phys. Rev. Lett. **118** (2017), no. 2 022002, [arXiv:1607.05900].
- [22] Hadron Spectrum Collaboration, J. J. Dudek, R. G. Edwards, and D. J. Wilson, An  $a_0$  resonance in strongly coupled  $\pi\eta$ ,  $K\overline{K}$  scattering from lattice QCD, Phys. Rev. D93 (2016), no. 9 094506, [arXiv:1602.05122].
- [23] D. Mohler, C. B. Lang, L. Leskovec, S. Prelovsek, and R. M. Woloshyn, D<sup>\*</sup><sub>s0</sub>(2317) Meson and D-Meson-Kaon Scattering from Lattice QCD, Phys. Rev. Lett. **111** (2013), no. 22 222001, [arXiv:1308.3175].
- [24] C. Alexandrou, L. Leskovec, S. Meinel, J. Negele, S. Paul, M. Petschlies, A. Pochinsky, G. Rendon, and S. Syritsyn,  $\pi\gamma \to \pi\pi$  transition and the  $\rho$  radiative decay width from lattice QCD, Phys. Rev. D98 (2018), no. 7 074502, [arXiv:1807.08357].

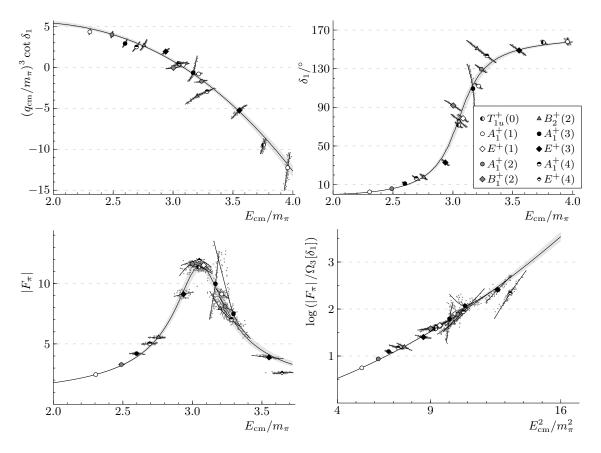


Figure 12: Same as Fig. 9 for the J303 ensemble.

- [25] R. A. Briceño, J. J. Dudek, R. G. Edwards, C. J. Shultz, C. E. Thomas, and D. J. Wilson,  $The \pi\pi \to \pi\gamma^* \text{ amplitude and the resonant } \rho \to \pi\gamma^* \text{ transition from lattice QCD, Phys.}$ Rev. D93 (2016), no. 11 114508, [arXiv:1604.03530].
- [26] C. W. Andersen, J. Bulava, B. Hörz, and C. Morningstar, Elastic I = 3/2, p-wave nucleon-pion scattering amplitude and the  $\Delta(1232)$  resonance from  $N_f = 2+1$  lattice QCD, Phys. Rev. D97 (2018), no. 1 014506, [arXiv:1710.01557].
- [27] C. B. Lang, L. Leskovec, M. Padmanath, and S. Prelovsek, *Pion-nucleon scattering in the Roper channel from lattice QCD*, *Phys. Rev.* D95 (2017), no. 1 014510, [arXiv:1610.01422].
- [28] C. Lang and V. Verduci, Scattering in the  $\pi N$  negative parity channel in lattice QCD, Phys.Rev. **D87** (2013), no. 5 054502, [arXiv:1212.5055].
- [29] R. A. Briceno, J. J. Dudek, and R. D. Young, Scattering processes and resonances from lattice QCD, Rev. Mod. Phys. 90 (2018), no. 2 025001, [arXiv:1706.06223].
- [30] L. Maiani and M. Testa, Final state interactions from Euclidean correlation functions, Phys. Lett. B245 (1990) 585–590.
- [31] M. Lüscher, Two particle states on a torus and their relation to the scattering matrix, Nucl. Phys. B354 (1991) 531–578.
- [32] K. Rummukainen and S. A. Gottlieb, Resonance scattering phase shifts on a nonrest frame lattice, Nucl. Phys. B450 (1995) 397-436, [hep-lat/9503028].

- [33] C. h. Kim, C. T. Sachrajda, and S. R. Sharpe, Finite-volume effects for two-hadron states in moving frames, Nucl. Phys. B727 (2005) 218–243, [hep-lat/0507006].
- M. Göckeler, R. Horsley, M. Lage, U. G. Meissner, P. E. L. Rakow, A. Rusetsky,
   G. Schierholz, and J. M. Zanotti, Scattering phases for meson and baryon resonances on general moving-frame lattices, Phys. Rev. D86 (2012) 094513, [arXiv:1206.4141].
- [35] C. Morningstar, J. Bulava, B. Singha, R. Brett, J. Fallica, A. Hanlon, and B. Hörz, Estimating the two-particle K-matrix for multiple partial waves and decay channels from finite-volume energies, Nucl. Phys. B924 (2017) 477–507, [arXiv:1707.05817].
- [36] R. A. Briceno, Z. Davoudi, and T. C. Luu, Two-Nucleon Systems in a Finite Volume: (I) Quantization Conditions, Phys. Rev. D88 (2013), no. 3 034502, [arXiv:1305.4903].
- [37] R. A. Briceno, Two-particle multichannel systems in a finite volume with arbitrary spin, Phys. Rev. D89 (2014), no. 7 074507, [arXiv:1401.3312].
- [38] F. Romero-López, A. Rusetsky, and C. Urbach, Vector particle scattering on the lattice, Phys. Rev. D98 (2018), no. 1 014503, [arXiv:1802.03458].
- [39] A. Woss, C. E. Thomas, J. J. Dudek, R. G. Edwards, and D. J. Wilson, Dynamically-coupled partial-waves in ρπ isospin-2 scattering from lattice QCD, JHEP 07 (2018) 043, [arXiv:1802.05580].
- [40] S. He, X. Feng, and C. Liu, Two particle states and the S-matrix elements in multi-channel scattering, JHEP 07 (2005) 011, [hep-lat/0504019].
- [41] N. Li and C. Liu, Generalized Lüscher formula in multichannel baryon-meson scattering, Phys. Rev. D87 (2013), no. 1 014502, [arXiv:1209.2201].
- [42] R. A. Briceño and M. T. Hansen, Relativistic, model-independent, multichannel 2 → 2 transition amplitudes in a finite volume, Phys. Rev. D94 (2016), no. 1 013008, [arXiv:1509.08507].
- [43] R. A. Briceño and M. T. Hansen, Multichannel 0 → 2 and 1 → 2 transition amplitudes for arbitrary spin particles in a finite volume, Phys. Rev. D92 (2015), no. 7 074509, [arXiv:1502.04314].
- [44] R. A. Briceno and Z. Davoudi, Moving multichannel systems in a finite volume with application to proton-proton fusion, Phys. Rev. D88 (2013), no. 9 094507, [arXiv:1204.1110].
- [45] M. T. Hansen and S. R. Sharpe, Multiple-channel generalization of Lellouch-Luscher formula, Phys. Rev. D86 (2012) 016007, [arXiv:1204.0826].
- [46] H. B. Meyer, Lattice QCD and the Timelike Pion Form Factor, Phys. Rev. Lett. 107 (2011) 072002, [arXiv:1105.1892].
- [47] L. Lellouch and M. Lüscher, Weak transition matrix elements from finite volume correlation functions, Commun. Math. Phys. 219 (2001) 31–44, [hep-lat/0003023].
- [48] F. Romero-López, A. Rusetsky, and C. Urbach, Two- and three-body interactions in φ<sup>4</sup> theory from lattice simulations, Eur. Phys. J. C78 (2018), no. 10 846, [arXiv:1806.02367].
- [49] M. Mai and M. Doring, Finite-volume spectrum of  $\pi^+\pi^+$  and  $\pi^+\pi^+\pi^+$  systems, arXiv:1807.04746.
- [50] M. Döring, H. W. Hammer, M. Mai, J. Y. Pang, A. Rusetsky, and J. Wu, Three-body spectrum in a finite volume: the role of cubic symmetry, Phys. Rev. D97 (2018), no. 11 114508, [arXiv:1802.03362].

- [51] R. A. Briceño, M. T. Hansen, and S. R. Sharpe, Numerical study of the relativistic three-body quantization condition in the isotropic approximation, Phys. Rev. D98 (2018), no. 1 014506, [arXiv:1803.04169].
- [52] H. W. Hammer, J. Y. Pang, and A. Rusetsky, Three particle quantization condition in a finite volume: 2. general formalism and the analysis of data, JHEP 10 (2017) 115, [arXiv:1707.02176].
- [53] H.-W. Hammer, J.-Y. Pang, and A. Rusetsky, Three-particle quantization condition in a finite volume: 1. The role of the three-particle force, JHEP 09 (2017) 109, [arXiv:1706.07700].
- [54] R. A. Briceño, M. T. Hansen, and S. R. Sharpe, Relating the finite-volume spectrum and the two-and-three-particle S matrix for relativistic systems of identical scalar particles, Phys. Rev. D95 (2017), no. 7 074510, [arXiv:1701.07465].
- [55] M. T. Hansen and S. R. Sharpe, Applying the relativistic quantization condition to a three-particle bound state in a periodic box, Phys. Rev. D95 (2017), no. 3 034501, [arXiv:1609.04317].
- [56] M. T. Hansen and S. R. Sharpe, Threshold expansion of the three-particle quantization condition, Phys. Rev. D93 (2016), no. 9 096006, [arXiv:1602.00324].
- [57] M. T. Hansen and S. R. Sharpe, Expressing the three-particle finite-volume spectrum in terms of the three-to-three scattering amplitude, Phys. Rev. D92 (2015), no. 11 114509, [arXiv:1504.04248].
- [58] M. T. Hansen and S. R. Sharpe, Relativistic, model-independent, three-particle quantization condition, Phys. Rev. D90 (2014), no. 11 116003, [arXiv:1408.5933].
- [59] K. Polejaeva and A. Rusetsky, Three particles in a finite volume, Eur. Phys. J. A48 (2012) 67, [arXiv:1203.1241].
- [60] R. A. Briceno and Z. Davoudi, Three-particle scattering amplitudes from a finite volume formalism, Phys. Rev. D87 (2013), no. 9 094507, [arXiv:1212.3398].
- [61] M. T. Hansen, H. B. Meyer, and D. Robaina, From deep inelastic scattering to heavy-flavor semileptonic decays: Total rates into multihadron final states from lattice QCD, Phys. Rev. D96 (2017), no. 9 094513, [arXiv:1704.08993].
- [62] S. Hashimoto, Inclusive semi-leptonic B meson decay structure functions from lattice QCD, PTEP 2017 (2017), no. 5 053B03, [arXiv:1703.01881].
- [63] D. Djukanovic, M. R. Schindler, J. Gegelia, G. Japaridze, and S. Scherer, Universality of the rho-meson coupling in effective field theory, Phys. Rev. Lett. 93 (2004) 122002, [hep-ph/0407239].
- [64] D. Djukanovic, J. Gegelia, A. Keller, and S. Scherer, Complex-mass renormalization in chiral effective field theory, Phys. Lett. B680 (2009) 235–238, [arXiv:0902.4347].
- [65] J. Nebreda and J. R. Pelaez., Strange and non-strange quark mass dependence of elastic light resonances from SU(3) Unitarized Chiral Perturbation Theory to one loop, Phys. Rev. D81 (2010) 054035, [arXiv:1001.5237].
- [66] D. Djukanovic, J. Gegelia, A. Keller, S. Scherer, and L. Tiator, Vector form factor of the pion in chiral effective field theory, Phys. Lett. B742 (2015) 55–60, [arXiv:1410.3801].
- [67] R. Bavontaweepanya, X.-Y. Guo, and M. F. M. Lutz, On the chiral expansion of vector meson masses, Phys. Rev. D98 (2018), no. 5 056005, [arXiv:1801.10522].

- [68] B. Hu, R. Molina, M. Döring, M. Mai, and A. Alexandru, *Chiral extrapolations of the*  $\rho(770)$  meson in  $N_f = 2 + 1$  lattice QCD simulations, Phys. Rev. **D96** (2017), no. 3 034520, [arXiv:1704.06248].
- [69] D. R. Bolton, R. A. Briceno, and D. J. Wilson, Connecting physical resonant amplitudes and lattice QCD, Phys. Lett. B757 (2016) 50-56, [arXiv:1507.07928].
- [70] Z.-W. Liu, J. M. M. Hall, D. B. Leinweber, A. W. Thomas, and J.-J. Wu, Structure of the Λ(1405) from Hamiltonian effective field theory, Phys. Rev. D95 (2017), no. 1 014506, [arXiv:1607.05856].
- [71] Z.-W. Liu, W. Kamleh, D. B. Leinweber, F. M. Stokes, A. W. Thomas, and J.-J. Wu, Hamiltonian effective field theory study of the N\*(1440) resonance in lattice QCD, Phys. Rev. D95 (2017), no. 3 034034, [arXiv:1607.04536].
- [72] A. Martínez Torres, E. Oset, S. Prelovsek, and A. Ramos, An analysis of the Lattice QCD spectra for D<sup>\*</sup><sub>s0</sub>(2317) and D<sup>\*</sup><sub>s1</sub>(2460), PoS Hadron2017 (2018) 024, [arXiv:1712.09468].
- [73] Z.-H. Guo, L. Liu, U.-G. Meißner, J. A. Oller, and A. Rusetsky, Chiral study of the  $a_0(980)$  resonance and  $\pi\eta$  scattering phase shifts in light of a recent lattice simulation, Phys. Rev. **D95** (2017), no. 5 054004, [arXiv:1609.08096].
- [74] X.-Y. Guo, Y. Heo, and M. F. M. Lutz, On chiral extrapolations of charmed meson masses and coupled-channel reaction dynamics, Phys. Rev. D98 (2018), no. 1 014510, [arXiv:1801.10122].
- [75] F. Jegerlehner and A. Nyffeler, The Muon g-2, Phys. Rept. 477 (2009) 1–110, [arXiv:0902.3360].
- [76] H. B. Meyer and H. Wittig, Lattice QCD and the anomalous magnetic moment of the muon, Prog. Part. Nucl. Phys. 104 (2019) 46–96, [arXiv:1807.09370].
- [77] D. Giusti, F. Sanfilippo, and S. Simula, The light-quark contribution to the leading HVP term of the muon g 2 from twisted-mass fermions, Phys. Rev. **D98** (2018) 114504, [arXiv:1808.00887].
- [78] J. Bulava, B. Hörz, B. Fahy, K. J. Juge, C. Morningstar, and C. H. Wong, *Pion-pion* scattering and the timelike pion form factor from  $N_{\rm f} = 2 + 1$  lattice QCD simulations using the stochastic LapH method, PoS LATTICE2015 (2016) 069, [arXiv:1511.02351].
- [79] M. Bruno et al., Simulation of QCD with  $N_f = 2 + 1$  flavors of non-perturbatively improved Wilson fermions, JHEP **02** (2015) 043, [arXiv:1411.3982].
- [80] **RQCD** Collaboration, G. S. Bali, E. E. Scholz, J. Simeth, and W. Söldner, *Lattice simulations with*  $N_f = 2 + 1$  *improved Wilson fermions at a fixed strange quark mass, Phys. Rev.* **D94** (2016), no. 7 074501, [arXiv:1606.09039].
- [81] M. Luscher and P. Weisz, On-Shell Improved Lattice Gauge Theories, Commun. Math. Phys. 97 (1985) 59. [Erratum: Commun. Math. Phys.98,433(1985)].
- [82] J. Bulava and S. Schaefer, Improvement of  $N_{\rm f} = 3$  lattice QCD with Wilson fermions and tree-level improved gauge action, Nucl. Phys. B874 (2013) 188–197, [arXiv:1304.7093].
- [83] M. Lüscher and S. Schaefer, Lattice QCD without topology barriers, JHEP 07 (2011) 036, [arXiv:1105.4749].
- [84] W. Detmold, K. Orginos, M. J. Savage, and A. Walker-Loud, Kaon Condensation with Lattice QCD, Phys. Rev. D78 (2008) 054514, [arXiv:0807.1856].
- [85] S. Prelovsek and D. Mohler, A Lattice study of light scalar tetraquarks, Phys. Rev. D79 (2009) 014503, [arXiv:0810.1759].

- [86] X. Feng, K. Jansen, and D. B. Renner, The pi+ pi+ scattering length from maximally twisted mass lattice QCD, Phys. Lett. B684 (2010) 268-274, [arXiv:0909.3255].
- [87] J. J. Dudek, R. G. Edwards, and C. E. Thomas, S and D-wave phase shifts in isospin-2  $\pi\pi$  scattering from lattice QCD, Phys. Rev. **D86** (2012) 034031, [arXiv:1203.6041].
- [88] M. Lüscher and F. Palombi, Fluctuations and reweighting of the quark determinant on large lattices, PoS LATTICE2008 (2008) 049, [arXiv:0810.0946].
- [89] M. A. Clark and A. D. Kennedy, Accelerating dynamical fermion computations using the rational hybrid Monte Carlo (RHMC) algorithm with multiple pseudofermion fields, Phys. Rev. Lett. 98 (2007) 051601, [hep-lat/0608015].
- [90] M. Bruno, T. Korzec, and S. Schaefer, Setting the scale for the CLS 2 + 1 flavor ensembles, Phys. Rev. D95 (2017), no. 7 074504, [arXiv:1608.08900].
- [91] ALPHA Collaboration, S. Schaefer, R. Sommer, and F. Virotta, Critical slowing down and error analysis in lattice QCD simulations, Nucl. Phys. B845 (2011) 93–119, [arXiv:1009.5228].
- [92] ALPHA Collaboration, U. Wolff, Monte Carlo errors with less errors, Comput. Phys. Commun. 156 (2004) 143–153, [hep-lat/0306017]. [Erratum: Comput. Phys. Commun.176,383(2007)].
- [93] C. Morningstar and M. J. Peardon, Analytic smearing of SU(3) link variables in lattice QCD, Phys. Rev. D69 (2004) 054501, [hep-lat/0311018].
- [94] J. Bulava, B. Hörz, and C. Morningstar, Multi-hadron spectroscopy in a large physical volume, EPJ Web Conf. 175 (2018) 05026, [arXiv:1710.04545].
- [95] Hadron Spectrum Collaboration, E. V. Mastropas and D. G. Richards, Decay constants of the pion and its excitations on the lattice, Phys. Rev. D90 (2014), no. 1 014511, [arXiv:1403.5575].
- [96] K. Wu and H. Simon, Thick-restart lanczos method for large symmetric eigenvalue problems, SIAM Journal on Matrix Analysis and Applications 22 (2000), no. 2 602–616, [https://doi.org/10.1137/S0895479898334605].
- [97] C. Michael, Adjoint Sources in Lattice Gauge Theory, Nucl. Phys. B259 (1985) 58-76.
- [98] M. Luscher and U. Wolff, How to Calculate the Elastic Scattering Matrix in Two-dimensional Quantum Field Theories by Numerical Simulation, Nucl. Phys. B339 (1990) 222–252.
- [99] A. Gerardin, T. Harris, and H. B. Meyer, Non-perturbative renormalization and O(a)-improvement of the non-singlet vector current with  $N_{\rm f} = 2 + 1$  Wilson fermions and tree-level Symanzik improved gauge action, arXiv:1811.08209.
- [100] M. Dalla Brida, T. Korzec, S. Sint, and P. Vilaseca, High precision renormalization of the flavour non-singlet Noether currents in lattice QCD with Wilson quarks, arXiv:1808.09236.
- [101] J. Heitger, F. Joswig, A. Vladikas, and C. Wittemeier, Non-perturbative determination of  $c_V, Z_V$  and  $Z_S/Z_P$  in  $N_f = 3$  lattice QCD, EPJ Web Conf. **175** (2018) 10004, [arXiv:1711.03924].
- [102] P. Korcyl and G. S. Bali, Non-perturbative determination of improvement coefficients using coordinate space correlators in N<sub>f</sub> = 2 + 1 lattice QCD, Phys. Rev. D95 (2017), no. 1 014505, [arXiv:1607.07090].

- [103] P. Fritzsch, Mass-improvement of the vector current in three-flavor QCD, JHEP 06 (2018) 015, [arXiv:1805.07401].
- [104] B. Blossier, M. Della Morte, G. von Hippel, T. Mendes, and R. Sommer, On the generalized eigenvalue method for energies and matrix elements in lattice field theory, JHEP 04 (2009) 094, [arXiv:0902.1265].
- [105] G. J. Gounaris and J. J. Sakurai, Finite width corrections to the vector meson dominance prediction for rho —> e+ e-, Phys. Rev. Lett. 21 (1968) 244–247.
- [106] A. Francis, B. Jaeger, H. B. Meyer, and H. Wittig, A new representation of the Adler function for lattice QCD, Phys. Rev. D88 (2013) 054502, [arXiv:1306.2532].
- [107] R. Omnes, On the Solution of certain singular integral equations of quantum field theory, Nuovo Cim. 8 (1958) 316–326.
- [108] N. Muskhelishvili, Singular integral equations:. P. Noordhoff, 1953.
- [109] M. Della Morte et al., A lattice calculation of the hadronic vacuum polarization contribution to  $(g-2)_{\mu}$ , EPJ Web Conf. 175 (2018) 06031, [arXiv:1710.10072].
- [110] D. Mohler, S. Schaefer, and J. Simeth, CLS 2+1 flavor simulations at physical light- and strange-quark masses, EPJ Web Conf. 175 (2018) 02010, [arXiv:1712.04884].
- [111] SciDAC Collaboration, R. G. Edwards and B. Joo, The Chroma software system for lattice QCD, Nucl. Phys. Proc. Suppl. 140 (2005) 832.