Observation of Transverse $\Lambda/\bar{\Lambda}$ Hyperon Polarization in e^+e^- Annihilation at Belle

Y. Guan,^{29, 20, 10} A. Vossen,^{10, 29} I. Adachi,^{20, 16} K. Adamczyk,⁶⁷ J. K. Ahn,⁴³ H. Aihara,⁹² S. Al Said,^{85, 41} D. M. Asner,⁴ H. Atmacan,⁸¹ V. Aulchenko,^{5,70} T. Aushev,⁵⁹ R. Ayad,⁸⁵ V. Babu,⁸⁶ I. Badhrees,^{85,40} A. M. Bakich,⁸⁴ V. Bansal,⁷² P. Behera,²⁸ C. Beleño,¹⁵ M. Berger,⁸² V. Bhardwaj,²⁴ B. Bhuyan,²⁶ T. Bilka,⁶ J. Biswal,³⁶ A. Bobrov,^{5,70} G. Bonvicini,⁹⁶ A. Bozek,⁶⁷ M. Bračko,^{53,36} T. E. Browder,¹⁹ L. Cao,³⁸ D. Červenkov,⁶ P. Chang,⁶⁶ V. Chekelian,⁵⁴ A. Chen,⁶⁴ B. G. Cheon,¹⁸ K. Chilikin,⁴⁸ K. Cho,⁴² S.-K. Choi,¹⁷ Y. Choi,⁸³ D. Cinabro,⁹⁶ S. Cunliffe,⁹ N. Dash,²⁵ S. Di Carlo,⁴⁶ J. Dingfelder,³ Z. Doležal,⁶ T. V. Dong,^{20, 16} Z. Drásal,⁶ S. Eidelman, 5,70,48 D. Epifanov, 5,70 J. E. Fast, 72 T. Ferber, 9 B. G. Fulsom, 72 R. Garg, 73 V. Gaur, 95 N. Gabyshev, 5,70 A. Garmash, 5,70 M. Gelb, 38 A. Giri, 27 P. Goldenzweig, 38 B. Golob, 49,36 E. Guido, 34 J. Haba,^{20,16} K. Hayasaka,⁶⁹ H. Hayashii,⁶³ S. Hirose,⁶⁰ W.-S. Hou,⁶⁶ T. Iijima,^{61,60} K. Inami,⁶⁰ G. Inguglia,⁹ A. Ishikawa,⁹⁰ R. Itoh,^{20,16} M. Iwasaki,⁷¹ Y. Iwasaki,²⁰ W. W. Jacobs,²⁹ I. Jaegle,¹¹ H. B. Jeon,⁴⁵ S. Jia,² Y. Jin,⁹² D. Joffe,³⁹ K. K. Joo,⁷ T. Julius,⁵⁵ K. H. Kang,⁴⁵ T. Kawasaki,⁹⁹ C. Kiesling,⁵⁴ D. Y. Kim,⁸⁰ H. J. Kim,⁴⁵ J. B. Kim,⁴³ K. T. Kim,⁴³ S. H. Kim,¹⁸ K. Kinoshita,⁸ P. Kodyš,⁶ S. Korpar,^{53,36} D. Kotchetkov,¹⁹ P. Križan,^{49,36} R. Kroeger,⁵⁶ P. Krokovny,^{5,70} T. Kuhr,⁵⁰ R. Kulasiri,³⁹ A. Kuzmin,^{5,70} Y.-J. Kwon,⁹⁸ J. S. Lange,¹³ I. S. Lee,¹⁸ S. C. Lee,⁴⁵ L. K. Li,³⁰ Y. B. Li,⁷⁴ L. Li Gioi,⁵⁴ J. Libby,²⁸ D. Liventsev,^{95,20} M. Lubej,³⁶ T. Luo,¹² M. Masuda,⁹¹ T. Matsuda,⁵⁷ D. Matvienko,^{5,70,48} M. Merola,^{33,62} H. Miyata,⁶⁹ R. Mizuk,^{48,58,59} G. B. Mohanty,⁸⁶ H. K. Moon,⁴³ T. Mori,⁶⁰ R. Mussa,³⁴ M. Nakao,^{20,16} T. Nanut,³⁶ K. J. Nath,²⁶ Z. Natkaniec,⁶⁷ M. Nayak,^{96,20} M. Niiyama,⁴⁴ N. K. Nisar,⁷⁵ S. Nishida,^{20,16} S. Ogawa,⁸⁹ S. Okuno,³⁷ H. Ono,^{68,69} P. Pakhlov,^{48,58} G. Pakhlova,^{48,59} B. Pal,⁴ S. Pardi,³³ H. Park,⁴⁵ S. Paul,⁸⁸ T. K. Pedlar,⁵¹ R. Pestotnik,³⁶ L. E. Piilonen,⁹⁵ V. Popov,^{48,59} E. Prencipe,²² A. Rabusov,⁸⁸ A. Rostomyan,⁹ G. Russo,³³ D. Sahoo,⁸⁶ Y. Sakai,^{20,16} M. Salehi,^{52,50} S. Sandilya,⁸ L. Santelj,²⁰ T. Sanuki,⁹⁰ V. Savinov,⁷⁵ O. Schneider,⁴⁷ G. Schnell,^{1, 23} C. Schwanda,³¹ R. Seidl,⁷⁷ Y. Seino,⁶⁹ K. Senyo,⁹⁷ O. Seon,⁶⁰ M. E. Sevior,⁵⁵ V. Shebalin,^{5,70} C. P. Shen,² T.-A. Shibata,⁹³ J.-G. Shiu,⁶⁶ F. Simon,^{54,87} A. Sokolov,³² E. Solovieva,^{48,59} M. Starič,³⁶ J. F. Strube,⁷² M. Sumihama,¹⁴ T. Sumiyoshi,⁹⁴ W. Sutcliffe,³⁸ K. Suzuki,⁸² M. Takizawa,^{79,21,76} U. Tamponi,³⁴ K. Tanida,³⁵ F. Tenchini,⁵⁵ M. Uchida,⁹³ T. Uglov,^{48,59} Y. Unno,¹⁸ S. Uno,^{20,16} P. Urquijo,⁵⁵ Y. Usov,^{5,70} S. E. Vahsen,¹⁹ C. Van Hulse,¹ R. Van Tonder,³⁸ G. Varner,¹⁹ A. Vinokurova,^{5,70} V. Vorobyev,^{5,70,48} E. Waheed,⁵⁵ B. Wang,⁸ C. H. Wang,⁶⁵ M.-Z. Wang,⁶⁶ P. Wang,³⁰ X. L. Wang,¹² S. Watanuki,⁹⁰ E. Widmann,⁸² E. Won,⁴³ H. Ye,⁹ J. Yelton,¹¹ J. H. Yin,³⁰ C. Z. Yuan,³⁰ Y. Yusa,⁶⁹ Z. P. Zhang,⁷⁸ V. Zhilich,^{5,70} V. Zhukova,^{48,58} V. Zhulanov,^{5,70} and A. Zupanc^{49,36}

(The Belle Collaboration)

¹University of the Basque Country UPV/EHU, 48080 Bilbao

Beihang University, Beijing 100191

³University of Bonn, 53115 Bonn

⁴Brookhaven National Laboratory, Upton, New York 11973

⁵Budker Institute of Nuclear Physics SB RAS, Novosibirsk 630090

⁶Faculty of Mathematics and Physics, Charles University, 121 16 Prague

Chonnam National University, Kwangju 660-701

⁸ University of Cincinnati, Cincinnati, Ohio 45221

⁹Deutsches Elektronen-Synchrotron, 22607 Hamburg

¹⁰Duke University, Durham, North Carolina 27708

¹¹University of Florida, Gainesville, Florida 32611

¹²Key Laboratory of Nuclear Physics and Ion-beam Application (MOE)

and Institute of Modern Physics, Fudan University, Shanghai 200443

¹³ Justus-Liebig-Universität Gießen, 35392 Gießen

¹⁴Gifu University, Gifu 501-1193

¹⁵II. Physikalisches Institut, Georg-August-Universität Göttingen, 37073 Göttingen

¹⁶SOKENDAI (The Graduate University for Advanced Studies), Hayama 240-0193

¹⁷ Gyeongsang National University, Chinju 660-701

¹⁸Hanyang University, Seoul 133-791

¹⁹ University of Hawaii, Honolulu, Hawaii 96822

²⁰ High Energy Accelerator Research Organization (KEK), Tsukuba 305-0801

²¹ J-PARC Branch, KEK Theory Center, High Energy Accelerator Research Organization (KEK), Tsukuba 305-0801

²²Forschungszentrum Jülich, 52425 Jülich

²³IKERBASQUE, Basque Foundation for Science, 48013 Bilbao

²⁴Indian Institute of Science Education and Research Mohali, SAS Nagar, 140306

²⁵Indian Institute of Technology Bhubaneswar, Satya Nagar 751007

²⁶Indian Institute of Technology Guwahati, Assam 781039

²⁷ Indian Institute of Technology Hyderabad, Telangana 502285

²⁸Indian Institute of Technology Madras, Chennai 600036

²⁹Indiana University, Bloomington, Indiana 47408

³⁰Institute of High Energy Physics, Chinese Academy of Sciences, Beijing 100049

³¹Institute of High Energy Physics, Vienna 1050

³²Institute for High Energy Physics, Protvino 142281

³³INFN - Sezione di Napoli, 80126 Napoli

³⁴INFN - Sezione di Torino, 10125 Torino

³⁵Advanced Science Research Center, Japan Atomic Energy Agency, Naka 319-1195

³⁶ J. Stefan Institute, 1000 Ljubljana

³⁷Kanagawa University, Yokohama 221-8686

³⁸Institut für Experimentelle Teilchenphysik, Karlsruher Institut für Technologie, 76131 Karlsruhe

³⁹Kennesaw State University, Kennesaw, Georgia 30144

⁴⁰King Abdulaziz City for Science and Technology, Riyadh 11442

⁴¹Department of Physics, Faculty of Science, King Abdulaziz University, Jeddah 21589

⁴²Korea Institute of Science and Technology Information, Daejeon 305-806

⁴³Korea University, Seoul 136-713

⁴⁴Kyoto University, Kyoto 606-8502

⁴⁵Kyungpook National University, Daegu 702-701

⁴⁶LAL, Univ. Paris-Sud, CNRS/IN2P3, Université Paris-Saclay, Orsay

⁴⁷École Polutechnique Fédérale de Lausanne (EPFL). Lausanne 1015

⁴⁸P.N. Lebedev Physical Institute of the Russian Academy of Sciences, Moscow 119991

⁴⁹ Faculty of Mathematics and Physics, University of Ljubljana, 1000 Ljubljana

⁵⁰Ludwig Maximilians University, 80539 Munich

⁵¹Luther College, Decorah, Iowa 52101

⁵² University of Malaya, 50603 Kuala Lumpur

⁵³University of Maribor, 2000 Maribor

⁵⁴Max-Planck-Institut für Physik, 80805 München

⁵⁵School of Physics, University of Melbourne, Victoria 3010

⁵⁶ University of Mississippi, University, Mississippi 38677

⁵⁷ University of Miyazaki, Miyazaki 889-2192

⁵⁸ Moscow Physical Engineering Institute, Moscow 115409

⁵⁹ Moscow Institute of Physics and Technology, Moscow Region 141700

⁶⁰Graduate School of Science, Nagoya University, Nagoya 464-8602

⁶¹Kobayashi-Maskawa Institute, Nagoya University, Nagoya 464-8602

⁶² Università di Napoli Federico II, 80055 Napoli

⁶³Nara Women's University, Nara 630-8506

⁶⁴National Central University, Chung-li 32054

⁶⁵National United University, Miao Li 36003

⁶⁶Department of Physics, National Taiwan University, Taipei 10617

⁶⁷H. Niewodniczanski Institute of Nuclear Physics, Krakow 31-342

⁶⁸Nippon Dental University, Niigata 951-8580

⁶⁹Niigata University, Niigata 950-2181

⁷⁰Novosibirsk State University, Novosibirsk 630090

⁷¹Osaka City University, Osaka 558-8585

⁷² Pacific Northwest National Laboratory, Richland, Washington 99352

⁷³Panjab University, Chandigarh 160014

⁷⁴Peking University, Beijing 100871

⁷⁵ University of Pittsburgh, Pittsburgh, Pennsylvania 15260

⁷⁶ Theoretical Research Division, Nishina Center, RIKEN, Saitama 351-0198

⁷⁷RIKEN BNL Research Center, Upton, New York 11973

⁷⁸University of Science and Technology of China, Hefei 230026

⁷⁹Showa Pharmaceutical University, Tokyo 194-8543

⁸⁰Soongsil University, Seoul 156-743

⁸¹ University of South Carolina, Columbia, South Carolina 29208

⁸²Stefan Meyer Institute for Subatomic Physics, Vienna 1090

⁸³ Sungkyunkwan University, Suwon 440-746

⁸⁴School of Physics, University of Sydney, New South Wales 2006

⁸⁵Department of Physics, Faculty of Science, University of Tabuk, Tabuk 71451

⁸⁶ Tata Institute of Fundamental Research. Mumbai 400005

⁸⁷ Excellence Cluster Universe, Technische Universität München, 85748 Garching

⁸⁸Department of Physics, Technische Universität München, 85748 Garching

⁸⁹ Toho University, Funabashi 274-8510

⁹⁰Department of Physics, Tohoku University, Sendai 980-8578

⁹¹Earthquake Research Institute, University of Tokyo, Tokyo 113-0032

⁹²Department of Physics, University of Tokyo, Tokyo 113-0033

⁹³ Tokyo Institute of Technology, Tokyo 152-8550

⁹⁴ Tokyo Metropolitan University, Tokyo 192-0397

⁹⁵ Virginia Polytechnic Institute and State University, Blacksburg, Virginia 24061
⁹⁶ Wayne State University, Detroit, Michigan 48202

Yamaqata University, Yamaqata 990-8560

⁹⁸ Yonsei University, Seoul 120-749

⁹⁹Kitasato University, Tokyo 108-0072

(Dated: August 17, 2018)

We report the first observation of the spontaneous polarization of Λ and $\overline{\Lambda}$ hyperons transverse to the production plane in e^+e^- annihilation, which is attributed to the effect arising from a polarizing fragmentation function. For inclusive $\Lambda/\bar{\Lambda}$ production, we also report results with subtracted feeddown contributions from Σ^0 and charm. This measurement uses a dataset of 800.4 fb⁻¹ collected by the Belle experiment at or near a center-of-mass energy of 10.58 GeV. We observe a significant polarization that rises with the fractional energy carried by the $\Lambda/\bar{\Lambda}$ hyperon.

PACS numbers: 13.88.+e,13.66.-a,14.65.-q,14.20.-c

The Λ hyperon plays a special role in the study of the spin structure of hadrons due to its self-analyzing weak decay. The observation of large transverse polarizations of Λ hyperons in unpolarized hadronic collisions over four decades ago [1] was contradictory to the understanding at the time that transverse single-spin asymmetries are suppressed [2] in perturbative QCD. This tension helped put in motion a program to study transverse-spin phenomena [3], which has been a major focus of the hadron physics community ever since. Even though there has been tremendous progress in understanding transverse spin phenomena, the original hyperon polarization phenomenon [4] still eludes a definitive explanation. A real difficulty is that, in hadronic collisions, it is not possible to disentangle initial-state effects, related to dynamics inside the colliding hadrons, and final-state effects, related to the fragmentation of the partons.

The fragmentation function (FF), describing the production of transversely polarized Λ hyperons [5] from unpolarized quarks, is denoted by $D_{1T}^{\perp\Lambda/q}(z, p_{\perp}^2)$ [6, 7]. It depends on the fractional energy, z, of the fragmenting quark carried by the observed hyperon and the transverse momentum of the hyperon, p_{\perp} , relative to the parent quark. Beyond its connection to the phenomenology of Λ production, $D_{1T}^{\perp\Lambda/q}$ has recently been a focus of intense theoretical interest [7–11] because it is time-reversal-odd (T-odd). It is known that the gauge structure of QCDuniversality is modified for the Sivers function, which can be seen as the counterpart of $D_{1T}^{\perp \Lambda/q}$ for the parton distribution function [12–16]. The Sivers function describes the transverse-momentum dependence of unpolarized quarks on the transverse polarization of the parent nucleon, and the predicted sign-change of this function in semi-inclusive deep-inelastic scattering (SIDIS)

compared to hadronic collisions has been a focus of several experimental programs [17]. The question of modified universality is equally important for FFs [9], and an extraction of $D_{1T}^{\perp\Lambda/q}$ would be the first measurement of a T-odd and chiral-even FF. The chiral-evenness of $D_{1T}^{\perp\Lambda/q}$ arises from the fact that the fragmenting quark is unpolarized, so this function does not have to be sensitive to the spin of the quark. The chiral-evenness is of importance as a test of universality: since the perturbative QCD interactions conserve chirality, chiral-odd functions appear only in combination with other chiral-odd functions, so that the sign is difficult to determine. We present here the first observation of the transverse polarization of Λ hyperons produced in e^+e^- annihilation, from which $D_{1T}^{\perp\Lambda/q}$ can be extracted. A dataset of 800.4 fb⁻¹ at or near $\sqrt{s} = 10.58$ GeV

collected by the Belle experiment [18] at the KEKB [19] e^+e^- collider is used. For systematic studies and to correct the data for detector effects, Monte Carlo (MC) simulated events are generated using Pythia6.2 [20] for fragmentation and Evtgen [21] for particle decays, then processed with a full simulation of the detector response based on a GEANT3 [22] model of the Belle detector. This measurement considers the processes $e^+e^- \to \Lambda(\bar{\Lambda})X$ as well as associated production $e^+e^- \to$ $\Lambda(\bar{\Lambda})h^{\pm}X$, where h denotes a light hadron $(h = \pi, K)$ on the opposite side and provides additional information on the fragmenting quark flavor [9].

Using the event-shape-variable thrust, T, a sample of light and charm quark fragmentation events, $e^+e^- \rightarrow$ $q\bar{q}$, (q = u, d, s, c), is selected [23, 24]. The thrust T is defined in the e^+e^- center-of-mass system as T = $\max \frac{\sum_i |\hat{\mathbf{T}} \cdot \mathbf{p}_i|}{\sum_i |\mathbf{p}_i|}$. Here, \mathbf{p}_i are the momenta of all detected charged particles and neutral clusters in the event, and

 \mathbf{T} indicates the unit vector along the thrust axis. All charged tracks in the event, with the exception of the Λ daughter particles, are required to originate within a region of less than 2.0 cm in the transverse $(r - \phi)$ plane and $4.0 \,\mathrm{cm}$ along the beam (z) axis with respect to the e^+e^- interaction point (IP). We require T > 0.8, which reduces the contribution of Υ events to less than 1%. In each event, we reconstruct Λ candidates from the decay mode $\Lambda \to p\pi^-$. The daughter proton and pion are constrained to a decay vertex, and the four-momenta are updated with the vertex constraint. The Λ candidate is required to have a displaced vertex, consistent with a long-lived particle originating from the IP. To further suppress backgrounds, we require the likelihood (\mathcal{L}) for one of the daughter particles to be a proton (p) by requiring $\mathcal{L}(p)/(\mathcal{L}(p) + \mathcal{L}(\pi)) > 0.6$. The light hadrons in the associated production are selected in the hemisphere opposite to the Λ , and are identified using the likelihood ratios $\mathcal{L}(K)/(\mathcal{L}(K) + \mathcal{L}(p))$ and $\mathcal{L}(K)/(\mathcal{L}(K))$ $+ \mathcal{L}(\pi)$). The identified muons and electrons are vetoed. In particular, the ratios $\mathcal{L}(K)/(\mathcal{L}(K) + \mathcal{L}(p)) > 0.2$ and $\mathcal{L}(K)/(\mathcal{L}(K) + \mathcal{L}(\pi)) > 0.6$ are required to identify K^{\pm} . And $\mathcal{L}(K)/(\mathcal{L}(K) + \mathcal{L}(\pi)) < 0.4$ is required to identify π^{\pm} . Hemispheres are assigned according to the thrust axis, where the axis direction is chosen in such a way that it points into the same hemisphere as the Λ , that is $\hat{\mathbf{T}} \cdot \mathbf{p}_{\Lambda} > 0$ and $\hat{\mathbf{T}} \cdot \mathbf{p}_{h} < 0$. The polar angle of the light hadrons ranges from about 0.4 rad to 2.8 rad in the $e^+e^$ center-of-mass system.

The transverse momentum of the Λ , p_t , is measured with respect to either the thrust axis of the event, or the momentum of the observed hadron in associated production. We refer to these as the "thrust frame" and the "hadron frame", respectively. We define the direction $\hat{\mathbf{n}}$ along which the polarization of Λ is investigated as $\hat{\mathbf{n}} \propto \hat{\mathbf{m}} \times \hat{\mathbf{p}}_{\Lambda}$, where $\hat{\mathbf{m}}$ is equal to $\hat{\mathbf{T}} (-\hat{\mathbf{p}}_h)$ in the thrust (hadron) frame. Given a transverse polarization P of the Λ , the distribution of protons from the Λ decays is given by

$$\frac{1}{N}\frac{dN}{d\cos\theta} = 1 + \alpha P\cos\theta,\tag{1}$$

where N is the total signal yield, θ is the angle between $\hat{\mathbf{n}}$ and the proton momentum in the Λ rest frame, and $\alpha = 0.642 \pm 0.013$ is the world average value of the parityviolating decay asymmetry for the Λ [25]. Assuming *CP* conservation, the value of α for the $\bar{\Lambda}$ decay is of the same magnitude as for the Λ with an opposite sign.

The Λ signal is clearly observed in the invariant mass $(M_{p\pi^-})$ spectrum, and the purity of the Λ ($\bar{\Lambda}$) is about 91% (93%). A linear average of the $\cos\theta$ distributions of events in the sideband regions, [1.103, 1.108] GeV/ c^2 and [1.123, 1.128] GeV/ c^2 , is subtracted from that in the signal region, [1.11, 1.12] GeV/ c^2 , to exclude background contributions. The transverse polarization of the Λ is investigated as a function of z_{Λ} and $p_{\rm t}$, where

 $z_{\Lambda} = 2E_{\Lambda}/\sqrt{s}$. Four z_{Λ} bins with boundaries at $z_{\Lambda} =$ [0.2, 0.3, 0.4, 0.5, 0.9], four p_t bins with boundaries at $p_{\rm t} = [0.0, 0.2, 0.5, 0.8, 1.6] \, \text{GeV}/c$, and five $\cos\theta$ bins are adopted in the thrust frame. To correct for detector inefficiencies, the dependence of the efficiency on $\cos\theta$ is derived from MC. Also, due to the smearing in the reconstruction of z_{Λ} , $p_{\rm t}$ and $\cos\theta$, bin-to-bin migrations are expected. Based on MC, we find that in the thrust frame, the bin migration is dominated by the smearing in $p_{\rm t}$, which is caused by the resolution of the thrust axis. Depending on the z_{Λ} range, between 2% and 35% of the events are falsely reconstructed in the adjacent $p_{\rm t}$ bins. An unfolding procedure based on the singular value decomposition (svd) is used to correct the z_{Λ} , $p_{\rm t}$, and $\cos\theta$ smearing and detector efficiencies simultaneously [26]. The sideband subtracted $\cos\theta$ distributions are used as input in the svd unfolding. The response matrix is estimated from MC. The unfolded $\cos\theta$ distributions are then self-normalized: $R(\theta) = N(\theta)/\langle N \rangle$, where $\langle N \rangle$ denotes the averaged number of events in each $\cos \theta$ bin. The normalized $\cos\theta$ distributions are then individually fit using the function $1 + f_0 \cos\theta$, where f_0 is a free parameter. The magnitude of the polarization is $P = f_0/\alpha$. The obtained polarizations are displayed in Fig. 1.

A significant transverse polarization is observed. In general, the magnitude of the polarization rises with z_{Λ} . The $p_{\rm t}$ behavior is more complex and depends on the z_{Λ} range. For $z_{\Lambda} > 0.5$, where the Λ is the leading particle, and for $z_{\Lambda} < 0.3$, we observe rising asymmetries with $p_{\rm t}$. In contrast, for intermediate z_{Λ} , the dependence seems to be reversed. This behavior may be caused by different quark-flavor contributions in the different $[z_{\Lambda}, p_t]$ regions, as different quark flavors can give rise to different polarizations and kinematic dependencies. Based on MC [27] studies, for Λ [28], in the highest z_{Λ} bin, the s quark contribution is dominant. In the intermediate two z_{Λ} bins, there is less s quark contribution compared to the highest z_{Λ} bin. The contribution of u quarks, which could produce polarization with a different sign compared to squarks, might cancel the s quark contribution and cause the reversed p_t dependence. However, it should also be noted that there is a larger charm contribution in the two intermediate z_{Λ} bins [27].

Considering associated production of a light hadron on the opposite side, four z_h bins with boundaries at $z_h = [0.2, 0.3, 0.4, 0.5, 0.9]$ are adopted, where $z_h = 2E_h/\sqrt{s}$. In the hadron frame, the detector smearing effects are found to be negligible because of the much better resolution of $-\hat{\mathbf{p}}_h$ compared to that of $\hat{\mathbf{T}}$. Also, less than 5% of events are falsely reconstructed in the wrong z_Λ or z_h bins. Thus, svd unfolding is not applied here. The efficiency-corrected $\cos \theta$ distributions are fit in the same way as those in the thrust frame. Due to particle misidentifications, the purity of the π^+ (π^-) is about 91.8% (94.8%) and that of K^+ (K^-) is 87.4% (69.8%), based

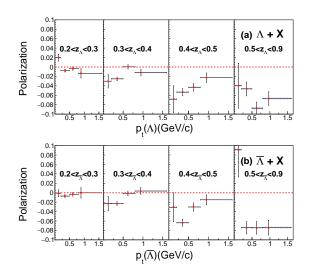


FIG. 1. Transverse polarization amplitudes of inclusive Λ 's as a function of z_{Λ} and p_t in the thrust frame. The top (a) and bottom (b) plots display the results for Λ and $\overline{\Lambda}$, respectively. The sum of statistical and systematic uncertainties are indicated by the error bars and the shaded areas show the uncertainties from α .

on MC. The contributions from mis-identified h^{\pm} are included in the results without further correction. The amplitudes of the transverse polarization of Λ hyperons as a function of z_{Λ} and z_h calculated in the hadron frame are shown in Fig. 2. These results can give additional insight into the quark flavor fragmenting into the Λ . In particular, in the low z_{Λ} region, the polarization in $\Lambda h^+ X$ and $\Lambda h^- X$ is significantly different, even showing opposite sign and a magnitude that increases with higher z_h . In contrast, in the region $z_{\Lambda} > 0.5$, the differences between $\Lambda h^+ X$ and $\Lambda h^- X$ are modest, although deviations can still be seen.

We investigate the flavor of the (anti-)quark going into the same hemisphere with the Λ particles using MC. We find that the flavor tag of the light hadron depends on z_h and z_Λ [27]. At low z_Λ [28], the contributions of the various quark flavors for Λ are nearly charge symmetric in processes $\Lambda h^+ X$ and $\Lambda h^- X$. In general, the results suggest that the Λ polarization from s quark fragmentation is negative because, in $\Lambda K^+ X$ at high z_{Λ} , where s to Λ fragmentation absolutely dominates, the observed asymmetries are negative. In $\Lambda \pi^- X$ and $\Lambda K^- X$ at low z_{Λ} , u to Λ fragmentation dominates, and the observed positive asymmetries suggest that the u quark fragmentation to Λ is positive. In $\Lambda \pi^- X$ and $\Lambda K^- X$ at high z_{Λ} , there is a larger contribution from s compared to low z_{Λ} , resulting in negative polarizations. For $\Lambda \pi^+ X$ at low z_{Λ} , \bar{u} fragmenting into a Λ dominates, and the observed polarizations are negative. At high z_{Λ} , s fragmenting into Λ is dominant, resulting in negative polarization. The sign of the Λ polarization fragmenting from d quarks is

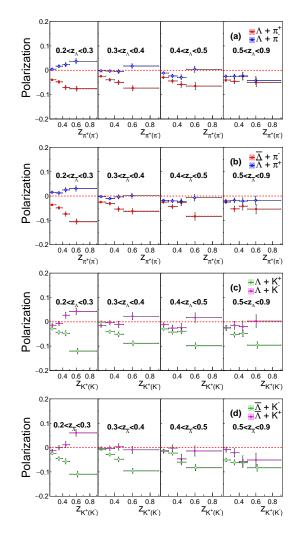


FIG. 2. Transverse polarizations of Λ 's observed in $\Lambda \pi^{\pm} X$ (a), $\Lambda K^{\pm} X$ (b), $\bar{\Lambda} \pi^{\pm} X$ (c) and $\bar{\Lambda} K^{\pm} X$ (d), as a function of z_{Λ} and z_{h} in the hadron frame. The different panels show the different z_{Λ} regions as labeled on the plots. Error bars indicate the sum of statistical and systematic uncertainties added in quadrature. The shaded areas show the uncertainties from α .

not well determined.

The results presented in Fig. 1 and Fig. 2 show the transverse polarization for inclusive Λ particles, including those directly-produced from $q\bar{q}$ fragmentations and those indirectly-produced from decays. Based on MC, about 30% of Λ candidates come from charm, mainly via $c \to \Lambda_c$, and in light quarks (*uds*) about 20% of the Λ candidates come from Σ^0 and 10% from Ξ decays. We note that the strong decays, such as that of Σ^* , are considered as part of the fragmentation function. The charm is expected to be different from light quarks because it is much heavier, thus we need to also separately correct for the charm contribution. To study direct fragmentation of light quarks into Λ hyperons, also the contributions from Σ^0 and Ξ decays need to be taken into account.

We analyzed Σ^0 -, Ξ - and *D*-enhanced samples. The *D*enhanced sample serves as a tag for charm events. The Σ^0 is reconstructed from $\Sigma^0 \to \Lambda \gamma$, which practically saturates the branching fraction of the Σ^0 [25], and the Ξ is reconstructed from $\Xi^- \to \Lambda \pi^-$, which also saturates the branching fraction of the Ξ , while D mesons are reconstructed using $D^0 \to K^-\pi^+$ and $D^+ \to K^-\pi^+\pi^+$ modes. No hemisphere requirement is imposed on the Σ^0 or Ξ candidates. D candidates are required to be in the opposite hemisphere. An invariant-mass window is required to select the $\Sigma^0(\Xi, D)$ -enhanced sample. Events without $\Sigma^0(D)$ candidates are referred to as the $\Sigma^0(D)$ suppressed samples. The Ξ -enhanced sample is found having consistent polarizations with the nominal sample within statistical uncertainties. Also, given the relatively smaller contribution, Ξ is considered as part of the signal. We correct for the feed-down from charm and Σ^0 in light quarks. The measured polarization can be expressed as:

$$P^{\text{mea}} = (1 - \sum_{i} F_i)P^{\text{prompt}} + \sum_{i} F_i P_i, \qquad (2)$$

where P^{prompt} is the polarization of signal Λ particles from light quarks, P_i is the polarization associated with the i^{th} feed-down process and F_i is the fraction of the i^{th} process. The F_i are estimated from MC but scaled according to measured cross sections for Σ^0 [29] and D mesons. We have three main processes for feed-down production of Λ particles: from Σ^0 decays in *uds*, from Σ^0 decays in charm, and from other sources in charm. We have four measurements of polarizations with different F_i using four samples: Σ^0 -enhanced-*D*-enhanced, Σ^0 -enhanced-*D*-suppressed, Σ^0 -suppressed-*D*-enhanced and Σ^0 -suppressed-*D*-suppressed. Then the feed-downcorrected polarizations are determined by solving Eq. (2)for the five z_{Λ} bins in the thrust frame. We cannot consider the transverse momentum dependence in either reference frame due to limited statistics. The bin-to-bin migrations are not significant between different z_{Λ} bins, and hence the svd unfolding is not applied here. A factor estimated from MC, which ranges from 1.1 to 1.3, is used to correct for the detector smearing effects on the $\cos\theta$ distributions. The feed-down-corrected results are shown in Fig. 3. Given the large uncertainties, no strong conclusion can be drawn from the results for Λ from charm production or Σ^0 decays.

Systematic uncertainties from the sideband subtraction are estimated by varying the scale factor of events in the sidebands. When the shape used to describe the background contributions under the $M_{p\pi^-}$ mass peak is changed from a first-order to a second-order polynomial function, the obtained scale factor increases from 1.0 to 1.3. The resulting variations on the polarizations range from 0.000 to 0.002 for different bins and are assigned as systematic uncertainties.

The covariance matrix due to the MC statistics in the svd unfolding is assigned as a systematic uncertainty.

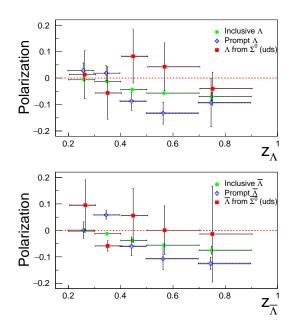


FIG. 3. The unfolded transverse polarizations of prompt Λ 's from *uds* fragmentation (blue crosses) and Λ 's from $\Sigma^0 \to \Lambda \gamma$ decays (red squares) in *uds* fragmentation, compared to the original polarizations observed for inclusive Λ 's (green dots), as a function of z_{Λ} in the thrust frame. Error bars show the statistical and systematic uncertainties added in quadrature. The shaded areas show the uncertainties from α .

The resultant uncertainties range from 0.001 to 0.016 for different bins. The reconstructed z_{Λ} and p_t distributions are found to be slightly different in data and MC. The response matrix of the MC thus is varied according to these differences and the changes on the obtained polarizations, which range from 0.000 to 0.033 for different bins, are assigned as systematic uncertainties. For the feed-downcorrected results shown in Fig. 3, the uncertainties of the correction factor for detector smearing from limited MC statistics are assigned as systematic uncertainties.

We estimate the systematics from possible non-linear $\cos\theta$ contributions by adding a second-order term to the fitting model, described as $f_0 + f_1 \cos\theta + f_2 \cos^2\theta$, where f_0 , f_1 and f_2 are free parameters. The differences in the extracted polarizations (f_1/α) from the nominal values, ranging from 0.0000 to 0.0003, are assigned as systematic uncertainties. All systematic uncertainties are then added in quadrature. In addition, the scale uncertainty from the decay parameter α [25] is assigned and displayed separately as shaded areas in the figures.

We perform two checks to verify that our measurement is not biased. First, the reference axis is replaced by $\hat{\mathbf{n}}' \equiv \pm \hat{\mathbf{p}}_{\Lambda} \times \hat{\mathbf{n}}$, which is still normal to the Λ direction but in the Λ production plane. Second, we use event mixing by reconstructing Λ candidates using a proton and a pion from different events. No significant bias is observed.

In summary, we have studied the transverse polarization of $\Lambda(\bar{\Lambda})$ in the inclusive processes $e^+e^- \to \Lambda(\bar{\Lambda})X$ and $e^+e^- \to \Lambda(\bar{\Lambda})h^{\pm}X$ with the data collected by Belle. A significant transverse polarization is observed, which is the first such observation in e^+e^- annihilation. Its magnitude as a function of z_{Λ} and p_{t} is presented, and increases with z_{Λ} as predicted [9]. The results are consistent between inclusive Λ and $\overline{\Lambda}$ production. By selecting an identified light hadron in the opposite hemisphere, we obtain sensitivity to the flavor dependence of the observed polarization. Strong flavor dependences are seen in the $\Lambda(\bar{\Lambda})h^{\pm}X$ measurements. Our results suggest positive polarization for $u(\bar{u})$ quark fragmentation to a $\Lambda(\bar{\Lambda})$ and negative polarization for $s(\bar{s})$ quark fragmentation to a Λ ($\overline{\Lambda}$). A conclusive understanding needs more dedicated studies with theoretical calculations. Furthermore, we attempt to separate the contributions for directlyproduced Λ particles from light quarks and those from charm and Σ^0 decays. The results presented in this Letter provide rich information about the transverse polarization of Λ hyperons and will further contribute to the understanding of the fragmentation processes in Λ production. These results will also be useful to test the universality of T-odd FFs, in combination with data from hadron collisions [1, 30–34] and future SIDIS data.

We thank the KEKB group for excellent operation of the accelerator; the KEK cryogenics group for efficient solenoid operations; and the KEK computer group, the NII, and PNNL/EMSL for valuable computing and SINET5 network support. We acknowledge support from MEXT, JSPS and Nagoya's TL-PRC (Japan); ARC (Australia); FWF (Austria); NSFC and CCEPP (China); MSMT (Czechia); CZF, DFG, EXC153, and VS (Germany); DST (India); INFN (Italy); MOE, MSIP, NRF, RSRI, FLRFAS project and GSDC of KISTI and KREONET/GLORIAD (Korea); MNiSW and NCN (Poland); MES (Russia); ARRS (Slovenia); IKERBASQUE and MINECO (Spain); SNSF (Switzerland); MOE and MOST (Taiwan); and DOE and NSF (USA).

- [1] G. Bunce et al., Phys. Rev. Lett. 36, 1113 (1976).
- [2] G. L. Kane, J. Pumplin, and W. Repko, Phys. Rev. Lett. 41, 1689 (1978).
- [3] V. Barone, F. Bradamante, and A. Martin, Prog. Part. Nucl. Phys. 65, 267 (2010).
- [4] For a review of the data, see, e.g., K. Heller, in Proceedings of the 12th International Symposium on Spin Physics, Amsterdam, 1996 (World Scientific, Singapore, 1997).
- [5] For simplicity the symbol Λ will henceforward be used to refer to both Λ and $\overline{\Lambda}$; charge conjugate modes are implied unless explicitly stated.
- [6] P. J. Mulders and R. D. Tangerman, Nucl. Phys. B461, 197 (1996), [Erratum: Nucl. Phys. B484, 538 (1997)].

- [7] M. Anselmino, D. Boer, U. D'Alesio, and F. Murgia, Phys. Rev. D 63, 054029 (2001).
- [8] D. Boer, R. Jakob, and P. J. Mulders, Nucl. Phys. B504, 345 (1997).
- [9] D. Boer, Z.-B. Kang, W. Vogelsang, and F. Yuan, Phys. Rev. Lett. 105, 202001 (2010).
- [10] S. Y. Wei, K. B. Chen, Y. K. Song, and Z. T. Liang, Phys. Rev. D 91, 034015 (2015).
- [11] K. B. Chen, W. H. Yang, S. Y. Wei, and Z. T. Liang, Phys. Rev. D 94, 034003 (2016).
- [12] S. J. Brodsky, D. S. Hwang, and I. Schmidt, Phys. Lett. B 530, 99 (2002).
- [13] J. C. Collins, Phys. Lett. B **536**, 43 (2002).
- [14] X.-d. Ji and F. Yuan, Phys. Lett. B 543, 66 (2002).
- [15] A. V. Belitsky, X. Ji, and F. Yuan, Nucl. Phys. B656, 165 (2003).
- [16] A. Airapetian *et al.* (HERMES Collaboration), Phys. Rev. Lett. **103**, 152002 (2009).
- [17] M. Grosse Perdekamp and F. Yuan, Ann. Rev. Nucl. Part. Sci. 65, 429 (2015).
- [18] A. Abashian *et al.* (Belle Collaboration), Nucl. Instrum. Methods Phys. Res. Sect. A **479**, 117 (2002); also see detector section in J. Brodzicka *et al.*, Prog. Theor. Exp. Phys. **2012**, 04D001 (2012).
- [19] S. Kurokawa and E. Kikutani, Nucl. Instrum. Methods Phys. Res. Sect. A **499**, 1 (2003), and other papers included in this Volume; T. Abe *et al.*, Prog. Theor. Exp. Phys. **2013**, 03A001 (2013) and following articles up to 03A011.
- [20] T. Sjöstrand, P. Eden, C. Friberg, L. Lonnblad, G. Miu, S. Mrenna, and E. Norrbin, Comput. Phys. Commun. 135, 238 (2001).
- [21] D. Lange, Nucl. Instrum. Methods Phys. Res. Sect. A 462, 152 (2001)
- [22] R. Brun, F. Bruyant, M. Maire, A. McPherson, and P. Zanarini, CERN-DD-EE-84-1 (1987).
- [23] R. Seidl *et al.* (Belle Collaboration), Phys. Rev. D 78, 032011 (2008).
- [24] A. Vossen *et al.* (Belle Collaboration), Phys. Rev. Lett. **107**, 072004 (2011).
- [25] C. Patrignani *et al.* (Particle Data Group), Chin. Phys. C 40, 100001 (2016).
- [26] A. Höcker and V. Kartvelishvili, Nucl. Instrum. Meth. A 372, 469 (1996).
- [27] See Supplemental Material at [URL will be inserted by publisher] for figures showing the composition of quark flavors.
- [28] Note, here the discussions focus on Λ , the contributions of the various quark flavors for $\overline{\Lambda}$ can be inferred considering charge conjugation.
- [29] M. Niiyama *et al.* (Belle Collaboration), Phys. Rev. D **97**, 072005 (2018).
- [30] B. Lundberg et al., Phys. Rev. D 40, 3557 (1989).
- [31] E. J. Ramberg et al., Phys. Lett. B 338, 403 (1994).
- [32] I. Abt *et al.* (HERA-B Collaboration), Phys. Lett. B **638**, 415 (2006).
- [33] V. Fanti et al., Eur. Phys. J. C 6, 265 (1999).
- [34] G. Aad *et al.* (ATLAS Collaboration), Phys. Rev. D **91**, 032004 (2015).

Supplement to the publication: Observation of Transverse $\Lambda/\overline{\Lambda}$ Hyperon Polarization in e^+e^- Annihilation at Belle

This supplement provides more detailed information accompanying the Letter "Observation of Transverse $\Lambda/\bar{\Lambda}$ Hyperon Polarization in e^+e^- Annihilation at Belle".

In Fig. 4, we show the invariant mass of p and π^- , where a clear Λ signal can be seen. Fig. 5 and 6 display the $\cos\theta$ distributions and the svd-unfolded $\cos\theta$ distributions, respectively, for two bins in the thrust frame: $0.4 < z_{\Lambda} < 0.5$; $0.2 < p_t$ (GeV/c) < 0.5 and $0.4 < z_{\Lambda} < 0.5$; $0.5 < p_t$ (GeV/c) < 0.8. The numerical results of transverse polarizations of Λ 's observed in the thrust frame and with associated production in the hadron frame are listed in Table I and Table II, respectively. Table III displays the transverse polarizations for measured inclusive Λ 's, and the unfolded results for prompt Λ 's in the *uds* sample and Λ 's from Σ^0 decays in the *uds* sample in the thrust frame.

We investigate the flavor of the (anti-)quark going into the same hemisphere with the Λ using MC, which is generated by Pythia 6.2. The composition of quark flavors is displayed in Fig. 7 for inclusive Λ 's and Fig. 8 for Λ 's in the associated production with light hadrons (π^{\pm} , K^{\pm}).

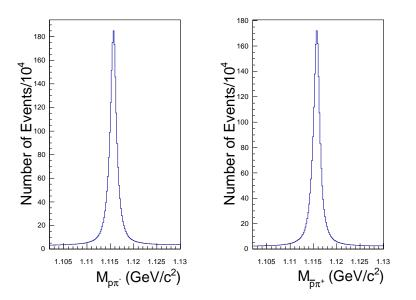


FIG. 4. Distributions of invariant mass of p and π^- as Λ candidates (left) and invariant mass of \bar{p} and π^+ as $\bar{\Lambda}$ candidates (right).

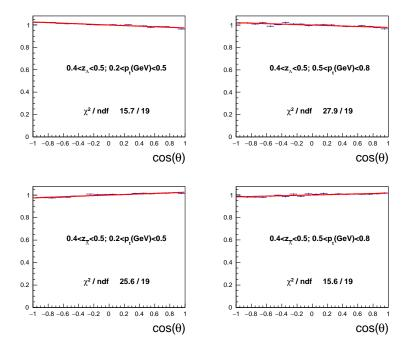


FIG. 5. The efficiency-corrected and normalized $\cos\theta$ distributions in two specific $[z_{\Lambda}, p_t]$ bins. The top and bottom plots show the distributions for inclusive Λ and $\bar{\Lambda}$, respectively, where the detector efficiencies are estimated using MC samples.

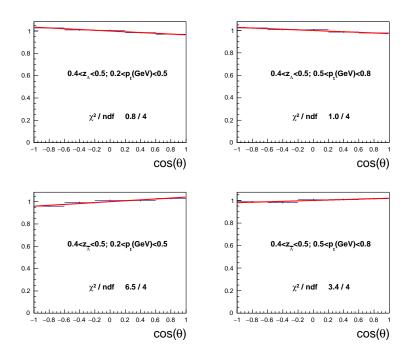


FIG. 6. The svd-unfolded and normalized $\cos\theta$ distributions in two specific $[z_{\Lambda}, p_t]$ bins for inclusive Λ (top) and $\bar{\Lambda}$ (bottom).

TABLE I. Transverse polarizations, expressed in percent, observed in different $[z_{\Lambda}, p_t]$ bins for inclusive Λ and $\overline{\Lambda}$ in the thrust frame. The first, second and third uncertainties are statistical, systematic and due to α , respectively. The second and third columns list the averaged z_{Λ} and p_t .

| $z_{\Lambda}, p_{\rm t} \; ({\rm GeV}/c)$ | $< z_{\Lambda} >$ | $< p_{\rm t} > ({\rm GeV}/c)$ | Λ (%) | Λ (%) |
|-------------------------------------------|-------------------|-------------------------------|------------------------------------|------------------------------------|
| [0.2, 0.3], [0.0, 0.2] | 0.25 | 0.13 | $1.98 \pm 0.65 \pm 0.31 \pm 0.04$ | $-0.09 \pm 0.71 \pm 0.26 \pm 0.00$ |
| [0.2, 0.3], [0.2, 0.5] | 0.25 | 0.34 | $-0.78 \pm 0.24 \pm 0.15 \pm 0.02$ | $-0.69 \pm 0.25 \pm 0.18 \pm 0.01$ |
| [0.2, 0.3], [0.5, 0.8] | 0.26 | 0.60 | $-0.33 \pm 0.32 \pm 0.16 \pm 0.01$ | $-0.34 \pm 0.35 \pm 0.21 \pm 0.01$ |
| [0.2, 0.3], [0.8, 1.6] | 0.28 | 0.88 | $-1.34 \pm 0.88 \pm 0.45 \pm 0.03$ | $-0.02 \pm 0.95 \pm 0.56 \pm 0.00$ |
| [0.3, 0.4], [0.0, 0.2] | 0.34 | 0.13 | $-3.01 \pm 1.33 \pm 0.54 \pm 0.06$ | $-2.29 \pm 1.42 \pm 0.61 \pm 0.05$ |
| [0.3, 0.4], [0.2, 0.5] | 0.35 | 0.34 | $-2.51 \pm 0.35 \pm 0.14 \pm 0.05$ | $-2.29 \pm 0.37 \pm 0.17 \pm 0.05$ |
| [0.3, 0.4], [0.5, 0.8] | 0.35 | 0.62 | $0.04 \pm 0.42 \pm 0.18 \pm 0.00$ | $-0.14 \pm 0.45 \pm 0.20 \pm 0.00$ |
| [0.3, 0.4], [0.8, 1.6] | 0.35 | 0.96 | $-1.17 \pm 0.63 \pm 0.30 \pm 0.02$ | $0.38 \pm 0.66 \pm 0.33 \pm 0.01$ |
| [0.4, 0.5], [0.0, 0.2] | 0.44 | 0.13 | $-6.83 \pm 2.55 \pm 1.25 \pm 0.14$ | $-3.08 \pm 2.68 \pm 1.52 \pm 0.06$ |
| [0.4, 0.5], [0.2, 0.5] | 0.44 | 0.35 | $-5.34 \pm 0.66 \pm 0.27 \pm 0.11$ | $-6.37 \pm 0.70 \pm 0.29 \pm 0.13$ |
| [0.4, 0.5], [0.5, 0.8] | 0.45 | 0.63 | $-4.31 \pm 0.75 \pm 0.31 \pm 0.09$ | $-3.03 \pm 0.79 \pm 0.34 \pm 0.06$ |
| [0.4, 0.5], [0.8, 1.6] | 0.45 | 0.99 | $-2.28 \pm 0.93 \pm 0.44 \pm 0.05$ | $-1.51 \pm 0.95 \pm 0.42 \pm 0.03$ |
| [0.5, 0.9], [0.0, 0.2] | 0.59 | 0.13 | $-3.98 \pm 4.11 \pm 2.41 \pm 0.08$ | $9.12 \pm 4.22 \pm 3.93 \pm 0.18$ |
| [0.5, 0.9], [0.2, 0.5] | 0.59 | 0.35 | $-4.66 \pm 1.19 \pm 0.87 \pm 0.09$ | $-7.43 \pm 1.23 \pm 0.51 \pm 0.15$ |
| [0.5, 0.9], [0.5, 0.8] | 0.59 | 0.63 | $-8.76 \pm 1.18 \pm 0.60 \pm 0.18$ | $-7.43 \pm 1.21 \pm 0.54 \pm 0.15$ |
| [0.5, 0.9], [0.8, 1.6] | 0.60 | 1.04 | $-6.70 \pm 1.37 \pm 0.56 \pm 0.14$ | $-7.41 \pm 1.38 \pm 0.73 \pm 0.15$ |

| n = | (π, κ) in the hadr | on frame. The first, seco | | is are statistical, systema | the and due to a, respective |
|-----|------------------------------------------------------------------------------------------------------------------------------------------------------------------------------------------------------------------------------------------------------------------------------------------------------------------------------------------------------------------------------------------------------------------------------------------------------------------------------------------------------------------------------------------------------------------------------------------------------------------------------------------------------------------------------------------------------------------------------------------------------------------------------------------------------------------------------------------------------|-----------------------------------------------------------------------------------------------------------------------------------------------------------------------------------------------------------------------------------------------------------------------------------------|-----------------------------------------------------------------------------------------------------------------------------------------------------------------------------------------------------------------------------------------------------|-----------------------------------------------------------------------------------------------------------------------------------------------------------------------------------------------------------------------------------------------------------------------------------------|-----------------------------------------------------------------------------------------------------------------------------------------------------------------------------------------------------------------------------------------------------------------------------------------|
| | z_{Λ}, z_h | $\Lambda \pi^+ X$ (%) | $\Lambda \pi^- X$ (%) | $\Lambda K^+ X \ (\%)$ | $\Lambda K^- X$ (%) |
| | | | $0.49 \pm 0.38 \pm 0.26 \pm 0.01$ | | |
| | | | $1.68 \pm 0.58 \pm 0.14 \pm 0.03$ | | |
| | | | $2.33 \pm 0.85 \pm 0.20 \pm 0.05$ | | |
| | | | $3.72 \pm 1.03 \pm 0.31 \pm 0.08$ | | |
| | | | $-0.20 \pm 0.34 \pm 0.07 \pm 0.00$ | | |
| | | | $-0.32 \pm 0.53 \pm 0.04 \pm 0.01$ | | |
| | | | $-0.53 \pm 0.79 \pm 0.03 \pm 0.01$ | | |
| | | | $1.75 \pm 0.97 \pm 0.10 \pm 0.04$ | | |
| | | | $-1.13 \pm 0.45 \pm 0.02 \pm 0.02$ | | |
| | | | $-2.31 \pm 0.69 \pm 0.06 \pm 0.05$ | | |
| | | | $-2.90 \pm 1.03 \pm 0.07 \pm 0.06$ | | |
| | | | $0.41 \pm 1.28 \pm 0.03 \pm 0.01$ | | |
| | | | $-2.47 \pm 0.59 \pm 0.00 \pm 0.05$ | | |
| | | | $-2.42 \pm 0.90 \pm 0.09 \pm 0.05$ | | |
| | | | $-2.31 \pm 1.33 \pm 0.17 \pm 0.05$ | | |
| | | $-4.94 \pm 1.79 \pm 0.08 \pm 0.10$ $\bar{\Lambda}\pi^+ X \ (\%)$ | $-4.15 \pm 1.60 \pm 0.21 \pm 0.08$ | $-9.57 \pm 1.55 \pm 0.19 \pm 0.19$ $\overline{\Lambda}K^+X$ (%) | $\frac{0.29 \pm 2.36 \pm 0.33 \pm 0.01}{\bar{\Lambda}K^{-}X \ (\%)}$ |
| | $z_{\bar{\Lambda}}, z_h$ | | $\frac{\bar{\Lambda}\pi^{-}X~(\%)}{-3.59\pm0.40\pm0.04\pm0.07}$ | | |
| | | | $-3.59 \pm 0.40 \pm 0.04 \pm 0.07$ $-4.86 \pm 0.61 \pm 0.04 \pm 0.10$ | | |
| | | | $-4.86 \pm 0.01 \pm 0.04 \pm 0.10$ $-7.37 \pm 0.88 \pm 0.01 \pm 0.15$ | | $-4.53 \pm 0.77 \pm 0.02 \pm 0.09$ $-5.66 \pm 1.08 \pm 0.07 \pm 0.11$ |
| | | | $-10.47 \pm 0.88 \pm 0.01 \pm 0.13$ $-10.47 \pm 1.02 \pm 0.24 \pm 0.21$ | | |
| | | | $-2.49 \pm 0.39 \pm 0.03 \pm 0.05$ | | |
| | | | $-3.11 \pm 0.62 \pm 0.04 \pm 0.06$ | | |
| | | | $-5.36 \pm 0.93 \pm 0.11 \pm 0.11$ | | |
| | | | | | |
| | | $0 16 \pm 101 \pm 0.03 \pm 0.00$ | $1_{-6}25 \pm 110 \pm 018 \pm 013$ | -0.94 + 1.48 + 0.04 + 0.02 | $-9.58 \pm 1.07 \pm 0.23 \pm 0.19$ |
| | | | | $-0.94 \pm 1.48 \pm 0.04 \pm 0.02$ $-1.50 \pm 0.83 \pm 0.07 \pm 0.03$ | |
| | [0.4, 0.5], [0.2, 0.3] | $-1.79 \pm 0.46 \pm 0.03 \pm 0.04$ | $-2.48 \pm 0.52 \pm 0.02 \pm 0.05$ | $-1.50 \pm 0.83 \pm 0.07 \pm 0.03$ | $-1.30 \pm 0.59 \pm 0.08 \pm 0.03$ |
| | [0.4, 0.5], [0.2, 0.3] [0.4, 0.5], [0.3, 0.4] | $\begin{array}{c} -1.79 \pm 0.46 \pm 0.03 \pm 0.04 \\ -1.99 \pm 0.71 \pm 0.05 \pm 0.04 \end{array}$ | $\begin{array}{c} -2.48 \pm 0.52 \pm 0.02 \pm 0.05 \\ -4.32 \pm 0.82 \pm 0.10 \pm 0.09 \end{array}$ | $\begin{array}{c} -1.50 \pm 0.83 \pm 0.07 \pm 0.03 \\ -0.18 \pm 1.29 \pm 0.04 \pm 0.00 \end{array}$ | $\begin{array}{c} -1.30 \pm 0.59 \pm 0.08 \pm 0.03 \\ -2.26 \pm 0.84 \pm 0.00 \pm 0.05 \end{array}$ |
| | $\begin{bmatrix} 0.4, \ 0.5 \end{bmatrix}, \begin{bmatrix} 0.2, \ 0.3 \end{bmatrix} \\ \begin{bmatrix} 0.4, \ 0.5 \end{bmatrix}, \begin{bmatrix} 0.3, \ 0.4 \end{bmatrix} \\ \begin{bmatrix} 0.4, \ 0.5 \end{bmatrix}, \begin{bmatrix} 0.3, \ 0.4 \end{bmatrix} \\ \begin{bmatrix} 0.4, \ 0.5 \end{bmatrix}, \begin{bmatrix} 0.4, \ 0.5 \end{bmatrix}$ | $\begin{array}{c} -1.79 \pm 0.46 \pm 0.03 \pm 0.04 \\ -1.99 \pm 0.71 \pm 0.05 \pm 0.04 \\ -2.18 \pm 1.06 \pm 0.02 \pm 0.04 \end{array}$ | $-2.48 \pm 0.52 \pm 0.02 \pm 0.05$ | $\begin{array}{c} -1.50 \pm 0.83 \pm 0.07 \pm 0.03 \\ -0.18 \pm 1.29 \pm 0.04 \pm 0.00 \\ -4.65 \pm 1.86 \pm 0.22 \pm 0.09 \end{array}$ | $\begin{array}{c} -1.30 \pm 0.59 \pm 0.08 \pm 0.03 \\ -2.26 \pm 0.84 \pm 0.00 \pm 0.05 \end{array}$ |
| | $ \begin{bmatrix} 0.4, 0.5 \end{bmatrix}, \begin{bmatrix} 0.2, 0.3 \end{bmatrix} \\ \begin{bmatrix} 0.4, 0.5 \end{bmatrix}, \begin{bmatrix} 0.3, 0.4 \end{bmatrix} \\ \begin{bmatrix} 0.4, 0.5 \end{bmatrix}, \begin{bmatrix} 0.4, 0.5 \end{bmatrix}, \begin{bmatrix} 0.4, 0.5 \end{bmatrix} \\ \begin{bmatrix} 0.4, 0.5 \end{bmatrix}, \begin{bmatrix} 0.5, 0.9 \end{bmatrix} $ | $\begin{array}{c} -1.79 \pm 0.46 \pm 0.03 \pm 0.04 \\ -1.99 \pm 0.71 \pm 0.05 \pm 0.04 \\ -2.18 \pm 1.06 \pm 0.02 \pm 0.04 \\ -0.68 \pm 1.32 \pm 0.04 \pm 0.01 \end{array}$ | $\begin{array}{c} -2.48 \pm 0.52 \pm 0.02 \pm 0.05 \\ -4.32 \pm 0.82 \pm 0.10 \pm 0.09 \\ -2.69 \pm 1.27 \pm 0.08 \pm 0.05 \end{array}$ | $\begin{array}{c} -1.50 \pm 0.83 \pm 0.07 \pm 0.03 \\ -0.18 \pm 1.29 \pm 0.04 \pm 0.00 \\ -4.65 \pm 1.86 \pm 0.22 \pm 0.09 \\ -1.41 \pm 2.09 \pm 0.30 \pm 0.03 \end{array}$ | $\begin{array}{l} -1.30 \pm 0.59 \pm 0.08 \pm 0.03 \\ -2.26 \pm 0.84 \pm 0.00 \pm 0.05 \\ -5.97 \pm 1.15 \pm 0.12 \pm 0.12 \end{array}$ |
| | $ \begin{bmatrix} 0.4, 0.5 \end{bmatrix}, \begin{bmatrix} 0.2, 0.3 \end{bmatrix} \\ \begin{bmatrix} 0.4, 0.5 \end{bmatrix}, \begin{bmatrix} 0.3, 0.4 \end{bmatrix} \\ \begin{bmatrix} 0.4, 0.5 \end{bmatrix}, \begin{bmatrix} 0.4, 0.5 \end{bmatrix} \\ \begin{bmatrix} 0.4, 0.5 \end{bmatrix}, \begin{bmatrix} 0.4, 0.5 \end{bmatrix} \\ \begin{bmatrix} 0.4, 0.5 \end{bmatrix}, \begin{bmatrix} 0.5, 0.9 \end{bmatrix} \\ \begin{bmatrix} 0.5, 0.9 \end{bmatrix}, \begin{bmatrix} 0.2, 0.3 \end{bmatrix} $ | $\begin{array}{c} -1.79 \pm 0.46 \pm 0.03 \pm 0.04 \\ -1.99 \pm 0.71 \pm 0.05 \pm 0.04 \\ -2.18 \pm 1.06 \pm 0.02 \pm 0.04 \\ -0.68 \pm 1.32 \pm 0.04 \pm 0.01 \\ -2.45 \pm 0.60 \pm 0.03 \pm 0.05 \end{array}$ | $\begin{array}{c} -2.48 \pm 0.52 \pm 0.02 \pm 0.05 \\ -4.32 \pm 0.82 \pm 0.10 \pm 0.09 \\ -2.69 \pm 1.27 \pm 0.08 \pm 0.05 \\ -8.34 \pm 1.53 \pm 0.16 \pm 0.17 \end{array}$ | $\begin{array}{c} -1.50 \pm 0.83 \pm 0.07 \pm 0.03 \\ -0.18 \pm 1.29 \pm 0.04 \pm 0.00 \\ -4.65 \pm 1.86 \pm 0.22 \pm 0.09 \\ -1.41 \pm 2.09 \pm 0.30 \pm 0.03 \\ -0.84 \pm 1.10 \pm 0.03 \pm 0.02 \end{array}$ | $\begin{array}{c} -1.30 \pm 0.59 \pm 0.08 \pm 0.03 \\ -2.26 \pm 0.84 \pm 0.00 \pm 0.05 \\ -5.97 \pm 1.15 \pm 0.12 \pm 0.12 \\ -8.26 \pm 1.25 \pm 0.10 \pm 0.17 \\ -5.08 \pm 0.75 \pm 0.07 \pm 0.10 \end{array}$ |
| | $ \begin{bmatrix} 0.4, 0.5 \end{bmatrix}, \begin{bmatrix} 0.2, 0.3 \end{bmatrix} \\ \begin{bmatrix} 0.4, 0.5 \end{bmatrix}, \begin{bmatrix} 0.3, 0.4 \end{bmatrix} \\ \begin{bmatrix} 0.4, 0.5 \end{bmatrix}, \begin{bmatrix} 0.4, 0.5 \end{bmatrix}, \begin{bmatrix} 0.4, 0.5 \end{bmatrix} \\ \begin{bmatrix} 0.4, 0.5 \end{bmatrix}, \begin{bmatrix} 0.5, 0.9 \end{bmatrix} \\ \begin{bmatrix} 0.5, 0.9 \end{bmatrix}, \begin{bmatrix} 0.2, 0.3 \end{bmatrix} \\ \begin{bmatrix} 0.5, 0.9 \end{bmatrix}, \begin{bmatrix} 0.3, 0.4 \end{bmatrix} $ | $\begin{array}{c} -1.79 \pm 0.46 \pm 0.03 \pm 0.04 \\ -1.99 \pm 0.71 \pm 0.05 \pm 0.04 \\ -2.18 \pm 1.06 \pm 0.02 \pm 0.04 \\ -0.68 \pm 1.32 \pm 0.04 \pm 0.01 \\ -2.45 \pm 0.60 \pm 0.03 \pm 0.05 \\ -1.76 \pm 0.93 \pm 0.06 \pm 0.04 \end{array}$ | $\begin{array}{c} -2.48 \pm 0.52 \pm 0.02 \pm 0.05 \\ -4.32 \pm 0.82 \pm 0.10 \pm 0.09 \\ -2.69 \pm 1.27 \pm 0.08 \pm 0.05 \\ -8.34 \pm 1.53 \pm 0.16 \pm 0.17 \\ -1.96 \pm 0.67 \pm 0.03 \pm 0.04 \end{array}$ | $\begin{array}{c} -1.50 \pm 0.83 \pm 0.07 \pm 0.03 \\ -0.18 \pm 1.29 \pm 0.04 \pm 0.00 \\ -4.65 \pm 1.86 \pm 0.22 \pm 0.09 \\ -1.41 \pm 2.09 \pm 0.30 \pm 0.03 \\ -0.84 \pm 1.10 \pm 0.03 \pm 0.02 \\ -2.13 \pm 1.72 \pm 0.12 \pm 0.04 \end{array}$ | $\begin{array}{l} -1.30 \pm 0.59 \pm 0.08 \pm 0.03 \\ -2.26 \pm 0.84 \pm 0.00 \pm 0.05 \\ -5.97 \pm 1.15 \pm 0.12 \pm 0.12 \\ -8.26 \pm 1.25 \pm 0.10 \pm 0.17 \\ -5.08 \pm 0.75 \pm 0.07 \pm 0.10 \\ -6.09 \pm 1.04 \pm 0.05 \pm 0.12 \end{array}$ |
| | $ \begin{bmatrix} 0.4, 0.5 \end{bmatrix}, \begin{bmatrix} 0.2, 0.3 \end{bmatrix} \\ \begin{bmatrix} 0.4, 0.5 \end{bmatrix}, \begin{bmatrix} 0.3, 0.4 \end{bmatrix} \\ \begin{bmatrix} 0.4, 0.5 \end{bmatrix}, \begin{bmatrix} 0.3, 0.4 \end{bmatrix} \\ \begin{bmatrix} 0.4, 0.5 \end{bmatrix}, \begin{bmatrix} 0.5, 0.9 \end{bmatrix} \\ \begin{bmatrix} 0.5, 0.9 \end{bmatrix}, \begin{bmatrix} 0.2, 0.3 \end{bmatrix} \\ \begin{bmatrix} 0.5, 0.9 \end{bmatrix}, \begin{bmatrix} 0.3, 0.4 \end{bmatrix} \\ \begin{bmatrix} 0.5, 0.9 \end{bmatrix}, \begin{bmatrix} 0.3, 0.4 \end{bmatrix} \\ \begin{bmatrix} 0.5, 0.9 \end{bmatrix}, \begin{bmatrix} 0.3, 0.4 \end{bmatrix} \\ \begin{bmatrix} 0.5, 0.9 \end{bmatrix}, \begin{bmatrix} 0.3, 0.4 \end{bmatrix} \\ \begin{bmatrix} 0.5, 0.9 \end{bmatrix}, \begin{bmatrix} 0.4, 0.5 \end{bmatrix} $ | $\begin{array}{c} -1.79 \pm 0.46 \pm 0.03 \pm 0.04 \\ -1.99 \pm 0.71 \pm 0.05 \pm 0.04 \\ -2.18 \pm 1.06 \pm 0.02 \pm 0.04 \\ -0.68 \pm 1.32 \pm 0.04 \pm 0.01 \\ -2.45 \pm 0.60 \pm 0.03 \pm 0.05 \\ -1.76 \pm 0.93 \pm 0.06 \pm 0.04 \\ -2.05 \pm 1.38 \pm 0.05 \pm 0.04 \end{array}$ | $\begin{array}{c} -2.48 \pm 0.52 \pm 0.02 \pm 0.05 \\ -4.32 \pm 0.82 \pm 0.10 \pm 0.09 \\ -2.69 \pm 1.27 \pm 0.08 \pm 0.05 \\ -8.34 \pm 1.53 \pm 0.16 \pm 0.17 \\ -1.96 \pm 0.67 \pm 0.03 \pm 0.04 \\ -5.26 \pm 1.06 \pm 0.25 \pm 0.11 \end{array}$ | $\begin{array}{c} -1.50 \pm 0.83 \pm 0.07 \pm 0.03 \\ -0.18 \pm 1.29 \pm 0.04 \pm 0.00 \\ -4.65 \pm 1.86 \pm 0.22 \pm 0.09 \\ -1.41 \pm 2.09 \pm 0.30 \pm 0.03 \\ -0.84 \pm 1.10 \pm 0.03 \pm 0.02 \\ -2.13 \pm 1.72 \pm 0.12 \pm 0.04 \\ -5.77 \pm 2.42 \pm 0.30 \pm 0.12 \end{array}$ | $\begin{array}{c} -1.30 \pm 0.59 \pm 0.08 \pm 0.03 \\ -2.26 \pm 0.84 \pm 0.00 \pm 0.05 \\ -5.97 \pm 1.15 \pm 0.12 \pm 0.12 \\ -8.26 \pm 1.25 \pm 0.10 \pm 0.17 \\ -5.08 \pm 0.75 \pm 0.07 \pm 0.10 \\ -6.09 \pm 1.04 \pm 0.05 \pm 0.12 \\ -6.21 \pm 1.39 \pm 0.14 \pm 0.13 \end{array}$ |

TABLE II. Transverse polarizations of $\Lambda(\bar{\Lambda})$ in percent observed in different $[z_{\Lambda(\bar{\Lambda})}, z_h]$ bins for processes $e^+e^- \to \Lambda(\bar{\Lambda})h^{\pm}X$ $(h = \pi, K)$ in the hadron frame. The first, second and third uncertainties are statistical, systematic and due to α , respectively.

TABLE III. Transverse polarizations, expressed in percent, observed in different z_{Λ} bins for directly measured inclusive Λ 's, and the unfolded values for prompt Λ 's in the *uds* sample and Λ 's from Σ^0 decays in the *uds* sample in the thrust frame. The first uncertainty is the sum of statistical and systematic uncertainties while the second reflects the uncertainty from α .

| z_{Λ} | | inclusive $\bar{\Lambda}$ (%) | | prompt $\bar{\Lambda}$ (%) | Λ from $Σ^0$ decays (%) | $\bar{\Lambda}$ from $\bar{\Sigma}^0$ decays (%) |
|---------------|---------------------------|-------------------------------|----------------------------|-----------------------------------------------------------------------------------------|---------------------------|--------------------------------------------------|
| [0.2, 0.3] | $-0.64 \pm 0.17 \pm 0.01$ | $-0.27 \pm 0.19 \pm 0.01$ | $2.79 \pm 2.91 \pm 0.06$ | $0.08 \pm 3.10 \pm 0.00$ | $1.31 \pm 9.09 \pm 0.03$ | $9.56 \pm 9.58 \pm 0.19$ |
| [0.3, 0.4] | $-1.33 \pm 0.16 \pm 0.03$ | $-1.27 \pm 0.15 \pm 0.03$ | $1.88 \pm 2.90 \pm 0.04$ | $\begin{array}{c} 5.84 \pm 1.57 \pm 0.12 \\ \text{-}6.01 \pm 3.53 \pm 0.12 \end{array}$ | $-5.65 \pm 9.91 \pm 0.11$ | $-5.87 \pm 1.95 \pm 0.12$ |
| [0.4, 0.5] | $-4.35 \pm 0.23 \pm 0.09$ | $-3.75 \pm 0.22 \pm 0.08$ | $-8.74 \pm 3.44 \pm 0.18$ | $-6.01 \pm 3.53 \pm 0.12$ | $8.22 \pm 10.04 \pm 0.17$ | $5.60 \pm 10.30 \pm 0.11$ |
| [0.5, 0.7] | $-5.67 \pm 0.33 \pm 0.11$ | $-5.59 \pm 0.34 \pm 0.11$ | $-13.25 \pm 4.08 \pm 0.27$ | $-10.69 \pm 4.12 \pm 0.22$ | $4.26 \pm 9.05 \pm 0.09$ | $0.06 \pm 9.21 \pm 0.00$ |
| [0.7, 0.9] | $-6.98 \pm 1.44 \pm 0.14$ | -7.47 \pm 1.43 \pm 0.15 | $-9.29\pm9.05\pm0.19$ | $-12.49 \pm 2.32 \pm 0.25$ | $-4.03 \pm 6.24 \pm 0.08$ | $-1.37 \pm 18.13 \pm 0.03$ |

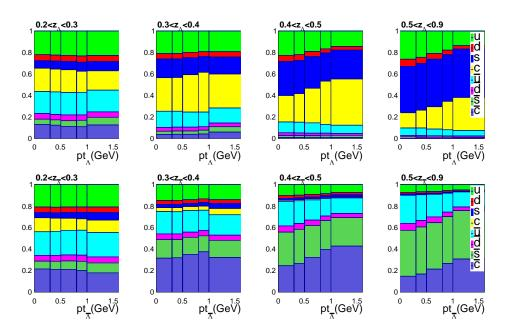


FIG. 7. The flavor of the quark going into the same hemisphere with the Λ or $\bar{\Lambda}$ in the inclusive process $e^+e^- \to \Lambda X$ (top) and $e^+e^- \to \bar{\Lambda} X$ (bottom) in different $[z_{\Lambda}, p_t]$ regions. The Y axis shows the fractions from different quark flavors in a stacked style.

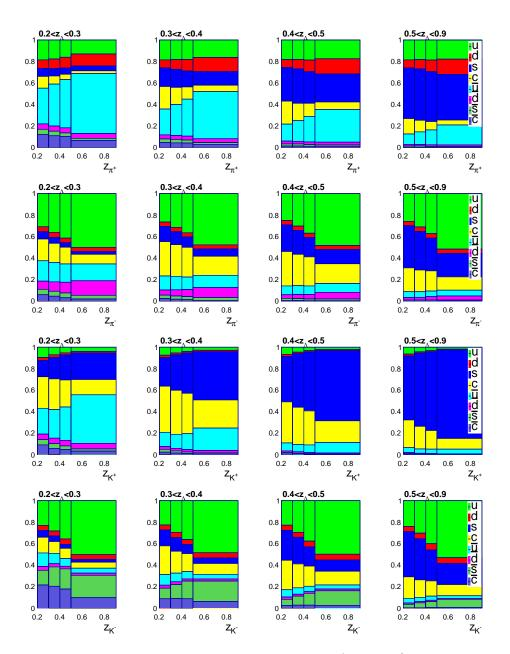


FIG. 8. The flavor of quark going into the same hemisphere with the Λ in $e^+e^- \to \Lambda h^{\pm}X$ $(h = \pi, K)$ in different $[z_{\Lambda}, z_{h^{\pm}}]$ bins. The Y axis shows the fractions from different quark flavors in a stacked style.