VOLANS-CARINA: A NEW 90 Myr OLD STELLAR ASSOCIATION AT 85 pc

JONATHAN GAGNÉ,^{1,2} JACQUELINE K. FAHERTY,³ AND ERIC E. MAMAJEK^{4,5}

¹Carnegie Institution of Washington DTM, 5241 Broad Branch Road NW, Washington, DC 20015, USA

 $^2N\!ASA$ Sagan Fellow

³Department of Astrophysics, American Museum of Natural History, Central Park West at 79th St., New York, NY 10024, USA

⁴ Jet Propulsion Laboratory, California Institute of Technology, 4800 Oak Grove Drive, Pasadena, CA 91109, USA

⁵Department of Physics & Astronomy, University of Rochester, Rochester, NY 14627, USA

Submitted to ApJ

ABSTRACT

We present a characterization of the new Volans-Carina Association (VCA) of stars near the Galactic plane $(b \simeq -10^{\circ})$ at a distance of $\simeq 75$ -100 pc, previously identified as group 30 by Oh et al. (2017). We compile a list of 19 likely members from *Gaia* DR2 with spectral types B8–M2, and 46 additional candidate members from *Gaia* DR2, 2MASS and AllWISE with spectral types A0–M9 that require further follow-up for confirmation. We find an isochronal age of 89^{+5}_{-7} Myr based on MIST isochrones calibrated with Pleiades members. This new association of stars is slightly younger than the Pleiades, with less members but located at a closer distance, making its members $\simeq 3$ times as bright than those of the Pleiades on average. It is located further than members of the AB Doradus moving group which have a similar age, but it is more compact on the sky which makes it less prone to contamination from random field interlopers. Its members will be useful benchmarks to understand the fundamental properties of stars, brown dwarfs and exoplanets at $\simeq 90$ Myr. We also provide an updated version of the BANYAN Σ Bayesian classification tool that includes the Volans-Carina association.

Keywords: methods: data analysis — stars: kinematics and dynamics — proper motions

1. INTRODUCTION

The *Gaia* mission (Gaia Collaboration et al. 2016) is reshaping our understanding of the Solar neighborhood and the Milky Way kinematics. The Data Release 1 of the *Gaia* mission (Lindegren et al. 2016) on 2016 September 14 published precise parallaxes ($\simeq 0.3 \,\mathrm{mas}$) and proper motions for 2 million stars in the Tycho-2 catalog (Høg et al. 2000), more than a factor two improvement over the Hipparcos mission ($\simeq 1 \text{ mas}$; Perryman et al. 1997; van Leeuwen 2007) that was still widely used to characterize stars and young associations in the Solar neighborhood (e.g., Zuckerman & Song 2004; Torres et al. 2008). The first data release already led to the discovery of several new pairs and larger groups of co-moving stars (e.g., Andrews et al. 2017; Oelkers et al. 2017; Oh et al. 2017). The Data Release 2 of Gaia (Gaia DR2 hereafter; Gaia Collaboration et al. 2018;

Lindegren et al. 2018)¹ published $\simeq 1.3$ billion trigonometric distances and $\simeq 7.2$ million radial velocities on 2018 April 25 with a precision 100 times better than that of Hipparcos, and is instigating a revolution in stellar astronomy, among other fields.

The new ensembles of co-moving stars identified by Oh et al. (2017) include group 30, consisting of 8 stars at a distance of $\simeq 80-90$ pc with similar sky positions and proper motions. This group was further vetted by Faherty et al. (2018) where they performed a comprehensive check of the 4555 groups identified by Oh et al. (2017) and found that group 30 was a new coeval association within 100 pc with an age similar to the Pleiades (112±5 Myr; Dahm 2015) based on its color-magnitude diagram and the X-ray properties of a single member.

¹ See also Luri et al. (2018), Mignard et al. (2018), Babusiaux et al. (2018), Sartoretti et al. (2018), Soubiran et al. (2018), Cropper et al. (2018), Evans et al. (2018b), Hambly et al. (2018), and Riello et al. (2018) for relevant calibration.

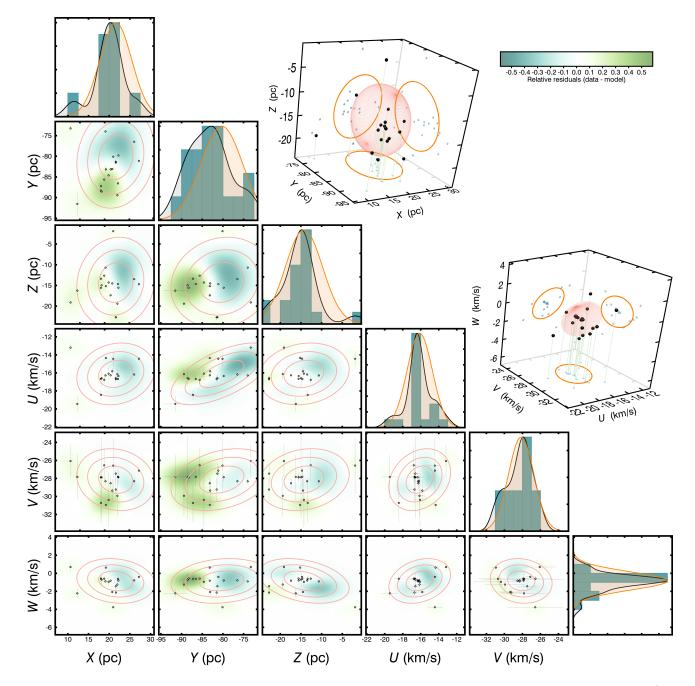


Figure 1. Projections in Galactic position XYZ and space velocities UVW of the Volans-Carina association members (black circles) compared to 1 to 3σ contours of the BANYAN Σ multivariate Gaussian models (orange lines). Over-densities and under-densities of the data with respect to the Gaussian models are designated with blue and green shaded regions, respectively. The 1-dimensional panels show histograms of the members (green bars) compared to the projected 1σ model contour (orange lines) and a kernel density estimate of the members distribution (black lines). See Section 3 for more detail.

The reason why this group had not been identified before is likely because its members are close to the Galactic plane ($b = -10 \pm 1^{\circ}$). In this paper, we use *Gaia* DR2 data to characterize this new association of stars and compile a more complete list of members and candidate members.

The 8 stars in group 30 are located in the Carina constellation, however there are already two associations of stars named after this constellation (the Carina-Near moving group; Zuckerman et al. 2006; and the Carina association; Torres et al. 2008). We will show in this paper that 6 new candidate members of this group not initially identified by Oh et al. (2017) are located in the Volans constellation. We will therefore refer to group 30 as the Volans-Carina Association ("VCA" or "Vol-Car").

VCA	Designation	Spec.	R.A. ^b	Decl. ^b	G	Trig.	Source ^c	Ref. ^d
ID	0	Type ^a	(hh:mm:ss.sss)	(dd:mm:ss.ss)	(mag)	dist. (pc)		
1	c Car (HR 3571)	B8 II	08:55:02.791	-60:38:39.00	3.728 ± 0.005	93.8 ± 3.0	3	1
2	HD 80563	F3V	09:17:34.075	-63:23:13.88	8.2152 ± 0.0004	91.45 ± 0.23	1	2
3	HD 83946	F5V	09:38:54.019	-64:59:26.10	8.7190 ± 0.0005	90.55 ± 0.22	2	2
4	HD 309681	G0	09:25:01.560	-64:37:30.49	9.026 ± 0.001	86.70 ± 0.91	2	3
5	CD-67 852	(K0)	10:12:29.772	-67:52:32.79	9.7674 ± 0.0007	81.92 ± 0.15	1	_
6	TYC 8933-327-1	(K4)	08:26:49.603	-63:46:36.08	10.5379 ± 0.0005	76.45 ± 0.60	2	_
7	TYC 8953-1289-1	(K4)	09:39:10.366	-66:46:14.85	10.7231 ± 0.0005	84.29 ± 0.18	1	_
8	TYC 8950-1447-1	(K6)	09:48:19.150	-64:03:21.12	11.034 ± 0.001	77.17 ± 0.14	1	_
9	TYC 9210-1818-1	(K6)	10:08:21.890	-67:56:39.63	11.2997 ± 0.0007	86.79 ± 0.17	1	_
10	2MASS J09201987-6607418	(K8)	09:20:19.783	-66:07:41.06	12.025 ± 0.002	87.37 ± 0.18	2	_
11	2MASS J09345577-6500076	$\mathbf{K7}$	09:34:55.690	-65:00:07.10	12.2903 ± 0.0008	86.84 ± 0.25	2	4
12	2MASS J09330015-6251207	(M1)	09:33:00.082	-62:51:20.17	12.5210 ± 0.0009	88.57 ± 0.18	2	_
13	2MASS J09263145-6236236 $^{\rm e}$	(M1)	09:26:31.370	-62:36:22.98	12.6322 ± 0.0009	90.07 ± 0.92	2	_
14	2MASS J08591364-6919442	(M2)	08:59:13.574	-69:19:43.48	12.7541 ± 0.0004	87.15 ± 0.58	2	_
15	2MASS J10223868-5847599	(M2)	10:22:38.585	-58:47:59.67	12.8032 ± 0.0005	82.82 ± 0.20	2	_
16	2MASS J08591527-6918426	(M2)	08:59:15.199	-69:18:41.80	12.812 ± 0.001	87.34 ± 0.16	2	_
17	2MASS J09311626-6414270	(M2)	09:31:16.178	-64:14:26.44	12.859 ± 0.001	88.08 ± 0.26	2	_
18	2MASS J09174971-6628140 $^{\rm e}$	(M2)	09:17:49.649	-66:28:13.45	13.076 ± 0.001	94.11 ± 0.32	2	-
19	2MASS J09203649-6309598	(M2)	09:20:36.427	-63:09:59.14	13.111 ± 0.002	91.61 ± 0.18	2	-

 a Spectral types between parentheses were estimated from the absolute *Gaia G*-band magnitude with the method described in Section 4.

 b J2000 position at epoch 2015 from the *Gaia* DR2 catalog.

^c Sources for inclusion in the list of members: (1) original list from Oh et al. 2017; (2) XYZUVW box search in Gaia DR2; and (3) box search in observables without radial velocity in Gaia DR2.

^dReferences for spectral types.

^e Gaia DR2 absolute G magnitude versus $G - G_{\rm RP}$ color is consistent with an unresolved binary.

References—(1) Garrison & Gray 1994; (2) Houk & Cowley 1975; (3) Nesterov et al. 1995; (4) Riaz et al. 2006.

An initial list of Volans-Carina members is compiled in Section 2. In Section 3, we build a kinematic model of Volans-Carina based on the Oh et al. (2017) compilation of members and include it in the BANYAN Σ Bayesian classification algorithm (Gagné et al. 2018). We use this updated version of BANYAN Σ to identify additional members and candidate members based on *Gaia* DR2,

2MASS and AllWISE in Section 4. In Section 5, we investigate the age of the Volans-Carina association, the chromospheric activity of its members, and we build its preliminary present-day mass function. We conclude in Section 6.

2. IDENTIFICATION OF THE VOLANS-CARINA ASSOCIATION

Oh et al. (2017) identified a list of 8 co-moving Gaia DR1 stars in Volans-Carina, which they designated as group 30. Faherty et al. (2018) verified that the stars from group 30 filled out a logical sequence in a color-magnitude diagram, confirmed this association as newly identified within 100 pc, and found one of its members (HIP 47017 or HD 83359) to be detected in ROSAT. In Section 4 we will use the BANYAN Σ (Gagné et al. 2018) Bayesian classification algorithm to uncover new members with Gaia DR2, 2MASS (Skrutskie et al. 2006) and AllWISE (Wright et al. 2010; Kirkpatrick et al. 2014). Before building a kinematic model of Volans-Carina and including it in BANYAN Σ , we searched Gaia DR2 for any obvious additional members will full kinematics.

We cross-matched the Oh et al. (2017) list of group 30 stars with Gaia DR2 and calculated the average Galactic positions XYZ and space velocities UVW of the 5 members that have a radial velocity measurement provided by Gaia DR2². We find average values of XYZ = (22, -80, -15) pc and $UVW = (-16.0, -27.9, -0.7) \,\mathrm{km \, s^{-1}}$. The XYZUVW positions of all *Gaia* DR2 entries within 125 pc of the Sun with radial velocity measurements were calculated similarly, which allowed us to identify 13 new objects within $4 \,\mathrm{km \, s^{-1}}$ (in UVW) and 15 pc (in XYZ) that we included in our list of members. This search also recovered the 8 members of Oh et al. (2017) in addition to the 13 new objects. We also recovered two A/F-type stars (HD 83523 and HD 83946) that were previously identified by Shaya & Olling (2011) as co-moving with the Oh et al. (2017) group 30 member HD 83359.

We recovered one additional member of Volans-Carina by doing a similar box search in *Gaia* DR2 that did not require a radial velocity measurement directly in the *Gaia* DR2 catalog. To do so, we calculated the average sky position ($\alpha = 145.9^{\circ}, \delta = -66.1^{\circ}$), proper motion ($\mu_{\alpha} \cos \delta = -37.5 \operatorname{mas yr}^{-1}, \mu_{\delta} = 43.6 \operatorname{mas yr}^{-1}$), radial velocity (22.3 km s⁻¹) and parallax (11.8 mas) of the members by weighting individual measurements with the squared inverse of their error bars. We then identified any object in the 125 pc *Gaia* DR2 sample within 10 degrees, 10 mas yr^{-1} in both directions of proper motion, and 3 mas in parallax. The 160 resulting objects were cross-matched with SIMBAD (Ochsenbein et al. 2000) to verify whether they have radial velocity measurements in the literature. Only 3 objects (TYC 9205– 1922–1, c Car and HD 83523) had radial velocity measurements with a precision better than 10 km s^{-1} , and of those three only the B8 star c Car had a radial velocity ($25.0 \pm 4.1 \text{ km s}^{-1}$; Gontcharov 2006) consistent with that of the average Volans-Carina members (22.3 km s^{-1}). We therefore added c Car to the list of members, which are compiled in Table 1. This table does not include the original Oh et al. (2017) members HD 83948, HD 82406 and HD 83359, because they do not yet have a radial velocity measurement.

3. A KINEMATIC MODEL OF VOLANS-CARINA

In this section we build a kinematic model (in XYZGalactic positions and UVW space velocities) of the Volans-Carina members to include it in the BANYAN Σ Bayesian classification algorithm (Gagné et al. 2018). BANYAN Σ uses the sky position, proper motion and optionally radial velocity and/or distance of a star to compare it with the kinematic models of 27 young associations within 150 pc of the Sun, excluding Volans-Carina, and a model of the field stars within 300 pc. The kinematic models are composed of one multivariate Gaussian in XYZUVW space for each group, or a mixture of 10 multivariate Gaussians for the field. We used the method described in Section 5 of Gagné et al. (2018) to fit a single multivariate Gaussian to the XYZUVWdistribution of Volans-Carina members listed in Table 3. The BANYAN Σ tool itself is not used to build the kinematic models, but instead will rely on the model to calculate membership probabilities.

The resulting central position for the Volans-Carina model in XYZUVW space is:

$$\bar{x}_0 = \begin{bmatrix} 21.6 & -80.3 & -14.3 & -16.11 & -28.13 & -0.85 \end{bmatrix},$$

in units of pc and $\mathrm{km}\,\mathrm{s}^{-1}$, and its covariance matrix (in the same units) is:

$$\bar{\bar{\Sigma}} = \begin{bmatrix} 15 & 2.6 & 1.6 & 0.80 & -0.73 & -0.56 \\ 2.6 & 25 & 2.6 & 4.4 & 2.2 & 0.77 \\ 1.6 & 2.6 & 20 & 0.93 & 1.1 & -1.5 \\ 0.80 & 4.4 & 0.94 & 2.0 & 0.48 & 0.39 \\ -0.73 & 2.2 & 1.1 & 0.48 & 2.0 & -0.16 \\ -0.56 & 0.77 & -1.5 & 0.39 & -0.16 & 1.0 \end{bmatrix}$$

The 1σ contours of the Gaussian model projected on the XYZUVW axes are the square root of the diagonal

 $^{^2}$ We weighted individual measurements with their squared inverse errors

elements of $\overline{\Sigma}$, and the off-diagonal elements of $\overline{\Sigma}$ represent the covariances in the distribution of members in 6-dimensional space.

The construction of BANYAN Σ kinematic models also includes a Monte Carlo calculation (see Section 7 of Gagné et al. 2018) where 10^7 random synthetic stars are drawn and where a Bayesian prior is adjusted such that 50%, 68%, 82% or 90% of the true members are recovered with a Bayesian probability P > 90% when the input measurements include (1) sky position and proper motion only, (2) sky position, proper motion and radial velocity, (3) sky position, proper motion and parallax, or (4) sky position, proper motion, radial velocity and parallax, respectively. This is done to make BANYAN Σ easier to use with a single probability threshold that generates a fixed recovery rate of true members across all associations. We found the following values for the natural logarithm of these Bayesian priors for Volans-Carina (referred to as $\ln \alpha_k$ in Gagné et al. 2018) in the order corresponding to the scenarios of input data described above:

 $\ln \alpha_k = \begin{bmatrix} -17.2 & -18.7 & -21.1 & -22.0 \end{bmatrix}.$

Other relevant characteristics of Volans-Carina are listed in Table 2, and its new model was included in version 1.2 of BANYAN Σ in both the IDL and Python versions of the algorithm³, where the Volans-Carina association is abbreviated as VCA.

4. COMPLETING THE CENSUS OF CANDIDATE MEMBERS

In this Section, we use the BANYAN Σ Bayesian classifier algorithm to identify additional candidate members of the Volans-Carina association. We perform two separate searches: the first one is based on the full *Gaia* DR2 nearest 125 pc sample, and is appropriate to identify the previously missing stellar members of Volans-Carina, especially among the *Gaia* DR2 entries that do not have a radial velocity measurement. The second search is based on a cross-match of the 2MASS (Skrutskie et al. 2006) and AllWISE (Wright et al. 2010; Kirkpatrick et al. 2014) surveys, and is appropriate to identify the substellar members too faint to be detected in *Gaia* DR2.

4.1. A Gaia DR2 Search for Stellar Members

 Table 2.
 Fundamental and Average Properties of the Volans-Carina association

Property	Value
Age (Myr)	89^{+5}_{-7}
Members	19
Candidate members	46
Spatial size ^{a} (pc)	4.4
Kinematic size $(\mathrm{km}\mathrm{s}^{-1})$	1.2
$\langle R.A. \rangle$	$09{:}37{:}00\pm2.7^{\circ}$
$\langle \text{Decl.} \rangle$	$-65{:}18{:}00\pm2.8\degree$
$\langle \mu_{\alpha} \cos \delta \rangle \; (\max \mathrm{yr}^{-1})$	-36 ± 7
$\langle \mu_{\delta} \rangle \; (\mathrm{mas} \mathrm{yr}^{-1})$	42 ± 6
$\langle \mathrm{RV} \rangle \; (\mathrm{km}\mathrm{s}^{-1})$	23 ± 2
$\langle \text{Trig.dist.} \rangle$ (pc)	86 ± 5
$\langle \text{Parallax} \rangle \ (\text{mas})$	11.6 ± 0.6
$\langle X \rangle ~({ m pc})$	20.5 ± 3.0
$\langle Y \rangle ~(\mathrm{pc})$	-81.6 ± 4.8
$\langle Z \rangle$ (pc)	-4.6 ± 8.5
$\langle U \rangle \; (\mathrm{km s^{-1}})$	-16.14 ± 0.88
$\langle V \rangle \; (\mathrm{km s^{-1}})$	-28.4 ± 1.1
$\langle W \rangle \; (\mathrm{km s^{-1}})$	-1.1 ± 1.2

^a The spatial and kinematic sizes are defined as the radius of a sphere that would have the same volume as the 1σ contour of the XYZor UVW projections of the 6-dimensional BANYAN Σ kinematic model.

NOTE—All average values $\langle X \rangle$ are obtained with a weighted average of the individual measurements of the members listed in Table 1, and their error bars are obtained with an un-biased weighted standard deviation. In both cases, the weights are set to the squared of the individual inverse error bars. The error bars are representative of the intrinsic scatter, not an error on the average. See Gagné et al. (2018) for more details.

The 1427111 Gaia DR2 entries within 125 pc^4 were analyzed with the BANYAN Σ Bayesian classification algorithm to identify additional candidate members of the Volans-Carina association. The 58 entries with Volans-Carina Bayesian membership probabilities above 90% and a predicted UVW position within 5 km s^{-1} of the locus of Volans-Carina members were selected.

The spectral types of the new candidate members recovered here were estimated based on their absolute *Gaia* DR2 *G*-band magnitude with the relations of Gagné & Faherty (2018), and they are reported in Table 4 with the list of candidate members.

³ An IDL version is available at https://github.com/ jgagneastro/banyan_sigma_idl and a Python version at https: //github.com/jgagneastro/banyan_sigma (Gagné et al. 2018b,a), and a web tool is available at www.exoplanetes.umontreal.ca/ banyan/banyansigma.php.

⁴ including those without radial velocity measurements

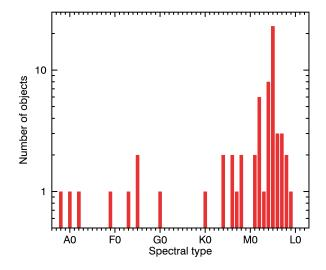


Figure 2. Spectral types histogram of Volans-Carina members and candidates. The census of members is dominated by M-type dwarfs, which is expected for a typical initial mass function. See Section 4 for more detail.

4.2. A 2MASS-AllWISE Search for Substellar Members

We selected all 2MASS and AllWISE entries located between $127^{\circ} < \alpha < -155^{\circ}.5$ and $-72^{\circ}.3 < \delta < -57^{\circ}$, and performed a cross-match where each 2MASS entry was paired with its nearest AllWISE neighbor. A proper motion was then calculated for each of these 5 136 857 matches based on the 2MASS and AllWISE astrometries, with the method described by Gagné et al. (2015). The sky positions and proper motions of all matches were analyzed with the BANYAN Σ classification algorithm, and the 2 927 entries with a Bayesian probability above 90% and located at minimum distance of less than 5 km s⁻¹ from the locus of Volans-Carina members in UVW space were selected for further consideration.

All resulting 2MASS entries were cross-matched with Gaia DR2 by projecting back the Gaia entries at epoch 2000 (using the sky positions and proper motions of Gaia DR2) with a cross-match radius of 2". All 2884 matches in Gaia DR2 with parallaxes were rejected because they were already investigated in Section 4.1. A visual inspection of near-infrared color-magnitude diagrams at the average distance of Volans-Carina (86 pc) for the 43 remaining candidate members allowed us to reject 29 of them that have photometric properties inconsistent with substellar objects of either young or field ages (i.e., those with W1-W2 < 0.1 and $M_{W1} > 8.5$; or those with $J - K_S < 0.8$ were rejected; see Kirkpatrick et al. 2011; Dupuy & Liu 2012; Faherty et al. 2016).

The Digitized Sky Survey, 2MASS and WISE images of the remaining sources were inspected, allowing us to reject an additional 11/14 that were bright at

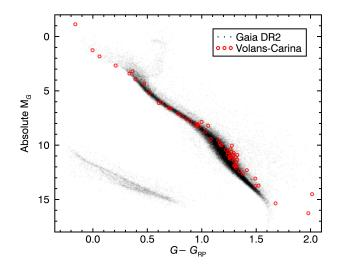


Figure 3. Gaia absolute G versus $G - G_{\rm RP}$ magnitude for the 100 pc sample of high-quality parallaxes in Gaia DR2 (black dots) compared to the proposed members and candidate members of the Volans-Carina association (red empty circles). See Section 4 for more detail.

visible wavelengths, extended sources or clearly contaminated by neighbors. Such rejection criteria are typical of brown dwarf surveys (e.g., Kirkpatrick et al. 2011; Robert et al. 2016), and we rely on them because our 2MASS-AllWISE candidates not in Gaia DR2 have colors typical of substellar objects. The first two criteria are especially useful to distinguish nearby substellar objects from distant extragalactic contaminants, which can otherwise have similar near-infrared colors. The remaining three objects (2MASS J09254243-6408524, 2MASS J09285886-6541371 and 2MASS J09374003-6226201) are listed in Table 4 and have respective spectral type estimates M7, M9 and M6 based on their absolute $K_{\rm S}$ -band magnitudes at the average distance of Volans-Carina compared with the spectral typeabsolute magnitude relations of Faherty et al. (2016). A spectroscopic follow-up will be needed to confirm their substellar nature, and measure their radial velocities and spectroscopic signs of youth to confirm their membership in the Volans-Carina association.

5. DISCUSSION

In this Section, we investigate the fundamental properties of the Volans-Carina members, including their age (Section 5.1), chromospheric activity (Section 5.2) and present-day mass function (Section 5.3). We also discuss a white dwarf interloper that has a cooling age that is too old for it to be a member of Volans-Carina (Section 5.4), and the similarity between the age and kinematics of Volans-Carina and the Platais 8 association (Section 5.5).

VCA	Name	X	Y	Z	U	V	W
ID		(pc)	(pc)	(pc)	$(\rm kms^{-1})$	$(\rm kms^{-1})$	$(\rm kms^{-1})$
1	c Car	12.29 ± 0.39	-91.5 ± 2.9	-16.26 ± 0.52	-19.44 ± 0.83	-27.8 ± 2.4	-2.22 ± 0.51
2	HD 80563	17.976 ± 0.045	-88.30 ± 0.22	-15.578 ± 0.039	-16.66 ± 0.10	-27.89 ± 0.41	-0.582 ± 0.075
3	HD 83946	22.109 ± 0.054	-86.57 ± 0.21	-14.680 ± 0.036	-16.68 ± 0.25	-27.82 ± 0.97	-0.61 ± 0.17
4	HD 309681	19.18 ± 0.20	-83.18 ± 0.87	-15.18 ± 0.16	-14.35 ± 0.26	-30.94 ± 0.45	0.64 ± 0.15
5	CD-67 852	26.047 ± 0.049	-76.49 ± 0.15	-13.489 ± 0.026	-16.18 ± 0.12	-28.31 ± 0.31	-0.787 ± 0.057
6	TYC 8933-327-1	10.636 ± 0.084	-73.26 ± 0.58	-19.12 ± 0.15	-13.19 ± 0.30	-26.1 ± 1.8	0.70 ± 0.47
7	TYC 8953-1289-1	22.227 ± 0.046	-79.81 ± 0.17	-15.547 ± 0.033	-16.35 ± 0.15	-27.87 ± 0.49	-0.797 ± 0.098
8	TYC 8950-1447-1	19.105 ± 0.034	-74.01 ± 0.13	-10.687 ± 0.019	-16.28 ± 0.11	-28.32 ± 0.39	-0.903 ± 0.059
9	TYC 9210-1818-1	27.177 ± 0.052	-81.10 ± 0.15	-14.712 ± 0.028	-14.43 ± 0.19	-27.13 ± 0.54	-0.39 ± 0.10
10	2MASS J09201987-6607418	20.329 ± 0.043	-83.18 ± 0.17	-17.396 ± 0.036	-16.27 ± 0.15	-28.53 ± 0.60	-0.82 ± 0.13
11	2MASS J09345577-6500076	20.743 ± 0.060	-83.07 ± 0.24	-14.516 ± 0.042	-15.82 ± 0.32	-29.3 ± 1.3	-2.07 ± 0.22
12	2MASS J09330015-6251207	18.794 ± 0.039	-85.63 ± 0.18	-12.635 ± 0.026	-16.77 ± 0.41	-26.5 ± 1.8	-0.59 ± 0.27
13	2MASS J09263145-6236236	18.01 ± 0.18	-87.23 ± 0.89	-13.37 ± 0.14	-18.44 ± 0.51	-30.7 ± 2.1	-0.60 ± 0.34
14	2MASS J08591364-6919442	21.58 ± 0.15	-81.32 ± 0.55	-22.69 ± 0.15	-16.59 ± 0.33	-27.5 ± 1.1	-1.44 ± 0.31
15	2MASS J10223868-5847599	20.977 ± 0.051	-80.10 ± 0.19	-1.8878 ± 0.0046	-14.44 ± 0.81	-26.6 ± 3.1	-3.772 ± 0.075
16	2MASS J08591527-6918426	21.609 ± 0.039	-81.52 ± 0.15	-22.726 ± 0.041	-16.69 ± 0.33	-29.2 ± 1.2	-2.14 ± 0.35
17	2MASS J09311626-6414270	19.849 ± 0.058	-84.62 ± 0.25	-14.293 ± 0.042	-16.08 ± 0.70	-30.4 ± 3.0	-0.94 ± 0.51
18	2MASS J09174971-6628140	21.983 ± 0.075	-89.42 ± 0.31	-19.409 ± 0.067	-16.14 ± 0.55	-29.9 ± 2.2	-1.25 ± 0.48
19	2MASS J09203649-6309598	18.150 ± 0.036	-88.54 ± 0.17	-14.976 ± 0.029	-16.59 ± 0.92	-27.9 ± 4.5	-0.70 ± 0.76

Table 3. Galactic positions and space velocities of Volans-Carina members.

5.1. The Age of the Volans-Carina Association

We used a Bayesian method to determine a probability density for the age of Volans-Carina, based on the fiducial MIST solar-metallicity model isochrones of Choi et al. (2016) that include stellar rotation ($v = 0.4v_{\rm crit}$) and were generated with the revised Gaia DR2 photometric zero points of Evans et al. $(2018a)^5$. It is well known that the model-derived bolometric corrections as a function of effective temperature have systematic biases that depend on spectral types and surface gravity (i.e., mass and age). Therefore, relying on the models without calibration would generate biased ages (e.g., see Bell et al. 2015). Additional potential causes of systematic errors include the effect of magnetic fields that inflate the radius of young low-mass stars (e.g., see Malo et al. 2014b; Feiden 2016) and the effect of increased chromospheric activity on the colors of K- and possibly later-type dwarfs (Stauffer et al. 2003).

One way to circumvent these systematic biases is to use associations with a well-calibrated age to apply color corrections on the model isochrones, however in general this still requires assumptions on how these corrections depend on age. Fortunately, the members of Volans-Carina form a sequence that is remarkably close to that of the Pleiades $(112 \pm 5 \text{ Myr}; \text{ Dahm 2015})$ in color-magnitude diagrams (e.g., see Figure 4), which indicates that the two associations have a similar age. We can therefore derive an absolute magnitude-dependent color correction of the model isochrones based on the Pleiades members that will be valid for ages in the vicinity $\simeq 112 \text{ Myr}$. Model isochrones at very different ages will yield small probabilities of matching all members of Volans-Carina, and therefore applying an age-dependence on the Pleiades-derived color correction would only have a small effect on our age determination.

Members of the Pleiades were de-reddened with the relation of Taylor (2008); i.e., $E(B - V) = 0.057 \pm 0.008 \text{ mag}$ for R.A. < 56.819°, and $E(B - V) = 0.034 \pm 0.011 \text{ mag}$ otherwise. The reddening map of Capitanio et al. (2017) and the distance and position of VCA indicates a reddening of $E(B - V) = 0.009 \pm 0.016 \text{ mag}$. We also identified 5 stars⁶ in the reddening catalog of Reis et al. (2011) in the direction of VCA at distances 26–112 pc. All of them have a negligible reddening within the error bars, consistent with the reddening map of Capitanio et al. (2017). We therefore consider that the

 $^{^5}$ The corrected models are available at http://waps.cfa. harvard.edu/MIST/model_grids.html since 2018 April 27, 3:30PM EST.

 $^{^6}$ HD 77370 (26 pc; $E(b-y) = -0.004 \pm 0.009$), HD 75171 (59 pc; $E(b-y) = -0.006 \pm 0.006$), HD 79629 (83 pc; $E(b-y) = 0.005 \pm 0.007$), HD 80563 (VCA 2; 91 pc; $E(b-y) = -0.003 \pm 0.012$), HD 82244 (112 pc; $E(b-y) = 0.008 \pm 0.014$).

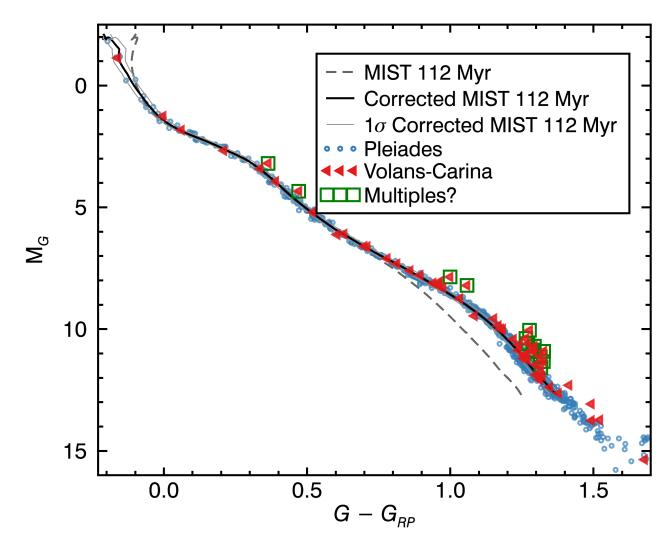


Figure 4. Gaia absolute G versus $G - G_{RP}$ magnitude for members of Volans-Carina (blue leftward triangles) and the Pleiades (red circles) compared to the 112 Myr solar-metallicity MIST isochrone (dashed gray line), and the empirically corrected isochrone (thick black line). The 1σ uncertainties in the corrected isochrone resulting from the intrinsic spread in the Pleiades members are displayed as thin gray lines, and the potential unresolved multiples are marked with green squares. Members of the Pleiades were de-reddened with the relation of Taylor (2008), and the over-luminous Pleiades members that likely correspond to multiple systems were removed. Members of Volans-Carina have negligible reddening. The sequence formed by the members of Volans-Carina is similar to that of the Pleiades members, indicating that the two associations are likely coeval. See Section 5.1 for more detail.

members of VCA are subject to a negligible amount of reddening from interstellar extinction.

The Q-method de-reddening calibration for dwarf stars from Pecaut & Mamajek (2013) is inappropriate for c Car as the star is a supergiant (B8 II with Mn metallic lines; Garrison & Gray 1994), and has been classified by other authors since the 1950s as class II or III (B8 III; Cucchiaro et al. 1977; B8 II; de Vaucouleurs 1957). Gutierrez-Moreno (1979) shows that the there is considerable spread in intrinsic (U-B) and (B-V) colors between supergiants and giants, however the Johnson colors or c Car $(U - B = -0.440 \pm 0.006,$ $B-V = -0.103 \pm 0.005$; Mermilliod & Mermilliod 1994⁷) appear to be consistent with a negligibly reddened star with type between B7 and B8 and luminosity class II and III. Philip & Egret (1980) dereddened the *uvby* photometry and estimated color excess of E(b-y) = 0.009, consistent with $A_v = 0.04$ following the calibration of Glaspey (1971).

In Figure 5, we show deviations in the $G - G_{\rm RP}$ colors of Pleiades members compared to the 112 Myr MIST isochrone, as a function of absolute *G*-band magnitude.

⁷ Vizier catalog II/168/ubvmeans

We used a sliding weighted average to derive a color correction in steps of 0.5 mag and a running box width of 1 mag. We used weights proportional to the squared inverse of the error bars on the colors of individual members. A 1σ error bar was also calculated at each point of the sequence by using a sliding un-biased weighted standard deviation⁸ with the same weights and box width.

The average color correction and its error bars were then smoothed with a sliding average using a box width of 3 array elements. The resulting color correction is displayed in Figure 5, and is only valid for the *Gaia* DR2 absolute *G*-band versus $G - G_{\rm RP}$ color-magnitude diagram, for stars with colors in the range -0.18..1.37 mag and absolute magnitudes in the range -2..12.6 mag.

 $\mathrm{Decl.}^\mathrm{b}$ 2MASS $R.A.^{b}$ Parallax Mem. Prob.^c Spec. $\mu_{\alpha} \cos \delta$ μ_{δ} $(mas yr^{-1})$ ID Type^a (hh:mm:ss.sss) (dd:mm:ss.ss) $(mas yr^{-1})$ (mas) (%) -67:16:35.95 -18.69 ± 0.16 08383351-6716368 08:38:33.458 53.86 ± 0.18 11.66 ± 0.09 99.3(M5) 11.43 ± 0.08 -22.47 ± 0.16 08485563-6113261 08:48:55.579 -61:13:25.38 45.64 ± 0.17 97.6 (M5) -24.49 ± 0.04 08511579-7140152 (K8)08:51:15.710-71:40:14.37 60.56 ± 0.04 12.61 ± 0.02 94.208524066-6552278^d (M4)08:52:40.594 -65:52:27.06 -21.29 ± 0.11 48.32 ± 0.11 11.23 ± 0.06 99.508524155-6401229 -24.97 ± 0.19 (M6)08:52:41.501 -64:01:22.14 49.68 ± 0.23 12.03 ± 0.09 99.408544569-7055078 (M5)08:54:45.629 -70:55:07.08 -25.42 ± 0.09 59.88 ± 0.10 12.31 ± 0.06 96.9 08555655-6146057 (M5)08:55:56.496 -61:46:05.11 -23.05 ± 0.14 43.65 ± 0.14 10.75 ± 0.07 97.0 09040687-6325337 (M5)09:04:06.799 -63:25:32.92 -29.42 ± 0.10 50.47 ± 0.08 12.81 ± 0.05 98.4 $09090086-6826022^{d}$ (M5)09:09:00.787 -68:26:01.52 -24.6 ± 1.2 50.7 ± 1.2 13.26 ± 0.75 98.9 $09111442 {\hbox -} 6631389$ (M4)09:11:14.359 -66:31:38.18 -29.16 ± 0.09 47.69 ± 0.09 11.59 ± 0.04 99.909133635-6522114 09:13:36.286 -65:22:10.77 -28.70 ± 0.09 46.31 ± 0.09 11.36 ± 0.05 (M5)99.9 43.90 ± 0.10 09181573-6310540 (M5)09:18:15.672 -63:10:53.32 -30.81 ± 0.10 11.60 ± 0.06 99.8 09191188-6640123^d (M6) 09:19:11.796 -66:40:11.47 -35.45 ± 0.27 53.86 ± 0.27 13.36 ± 0.13 97.3 $09202620\text{-}6329547^{\rm d}$ (M7)09:20:26.126 -63:29:54.15 -29.74 ± 0.42 42.14 ± 0.46 10.99 ± 0.21 99.6 99.9 09221992-6756519 09:22:19.841 -67:56:51.15 -32.11 ± 0.07 48.84 ± 0.07 11.70 ± 0.04 (M4)09223111-6206070^d (M5)09:22:31.037 -62:06:06.57 -31.41 ± 0.19 40.42 ± 0.17 11.16 ± 0.09 99.6 09234200 - 6556512(M4)09:23:41.916 -65:56:50.53 -32.52 ± 0.06 46.24 ± 0.06 11.66 ± 0.03 99.909244301-6254468 (M5)09:24:42.943 -62:54:46.14 -30.83 ± 0.13 42.19 ± 0.13 11.08 ± 0.07 99.709244337-6856223 (M5)09:24:43.270 -68:56:21.48 -32.35 ± 0.11 50.46 ± 0.11 11.53 ± 0.07 99.8 09244959-6216319 (M7)09:24:49.519 -62:16:31.28 -30.27 ± 0.35 39.48 ± 0.29 11.40 ± 0.17 99.3 09254243-6408524 (M7)09:25:42.362 -64:08:51.77 -30.7 ± 4.9 45.2 ± 8.1 . . . 96.8 42.26 ± 0.14 09280826-6553589 (M5)09:28:08.165 -65:53:58.23 -30.59 ± 0.16 10.55 ± 0.08 98.7 09283051-6642067 A0V09:28:30.456 -66:42:05.99 -32.88 ± 0.28 46.76 ± 0.27 11.93 ± 0.15 99.909285886-6541371 09:28:58.791 -65:41:36.48 -32.5 ± 9.0 45 ± 16 . . . 92.8 (M9) . . . (M5)09:29:31.111 -63:45:37.15 -30.95 ± 0.11 43.41 ± 0.09 11.41 ± 0.05 99.709293121-6345391^f (M4)09:29:31.147 -63:45:39.03 -34.81 ± 0.08 41.77 ± 0.07 11.32 ± 0.04 99.9 09312193-6419239^d (M5)09:31:21.845 -64:19:23.40 -31.45 ± 0.14 41.15 ± 0.15 10.34 ± 0.08 97.0 09313619-6659363 (M8)09:31:36.103 -66:59:35.59 -37.5 ± 1.1 48.29 ± 0.91 11.48 ± 0.64 99.7 09314405-6600538 (M5)09:31:43.946 -66:00:53.09 -38.72 ± 0.11 52.21 ± 0.10 13.53 ± 0.06 97.209323325-6908439^e (M5)09:32:33.149 -69:08:43.18 -34.15 ± 0.15 48.30 ± 0.19 11.53 ± 0.08 99.809330028-6330381 (M4)09:33:00.187 -63:30:37.54 -34.34 ± 0.06 41.41 ± 0.07 11.29 ± 0.03 99.9 09345645-6459579^d F5V 09:34:56.376-64:59:57.38 -34.70 ± 0.06 43.97 ± 0.05 11.44 ± 0.03 99.9 09360518-6457011 A₂V 09:36:05.098 -64:57:00.25 -35.08 ± 0.08 40.57 ± 0.07 11.39 ± 0.04 99.8 09374003-6226201 (M6)09:37:39.936 -62:26:19.50 -46.6 ± 5.3 42.3 ± 7.3 . . . 93.009384522-6651326 A9IV/V 09:38:45.130 -66:51:31.99 -36.61 ± 0.05 45.09 ± 0.05 11.69 ± 0.03 99.9 09410683-6658584^d (M5)09:41:06.749 -66:58:57.79 -32.51 ± 0.12 39.79 ± 0.11 10.44 ± 0.07 91.6 09430009-6422290^d (M5)09:43:00.014 -64:22:28.53 -33.57 ± 0.12 38.83 ± 0.13 10.45 ± 0.07 96.309451524-6908233 09:45:15.134 -69:08:22.66 -39.16 ± 0.04 47.61 ± 0.05 (M3) 12.03 ± 0.02 99.8

Table 4. Candidate Members of Volans-Carina.

Table 4 continued

⁸ See https://www.gnu.org/software/gsl/manual/html_node/ Weighted-Samples.html

Gagné et al.

Table 4 (continued)

2MASS	Spec.	R.A. ^b	Decl. ^b	$\mu_{\alpha}\cos\delta$	μδ	Parallax	Mem. Prob. ^c
ID	$Type^{a}$	(hh:mm:ss.sss)	(dd:mm:ss.ss)	$({\rm masyr^{-1}})$	$({\rm masyr^{-1}})$	(mas)	(%)
$09522444\text{-}6731136^{\rm d}$	(M5)	09:52:24.343	-67:31:12.96	-39.60 ± 0.13	43.99 ± 0.14	11.48 ± 0.08	99.9
09575077 - 6415362	(M8)	09:57:50.676	-64:15:35.51	-40.61 ± 0.90	40.41 ± 0.92	10.75 ± 0.44	99.1
10014811 - 6508434	(M4)	10:01:48.014	-65:08:42.82	-43.77 ± 0.08	41.02 ± 0.08	11.97 ± 0.05	99.9
10024136-6845179	(M4)	10:02:41.256	-68:45:17.33	-41.62 ± 0.05	38.07 ± 0.05	10.67 ± 0.03	95.1
10082205 - 6757040	(M5)	10:08:21.938	-67:57:03.45	-37.94 ± 0.10	38.79 ± 0.10	11.46 ± 0.06	97.7
$10101695\text{-}6616006^{\rm d}$	(M5)	10:10:16.841	-66:16:00.06	-45.45 ± 0.10	40.45 ± 0.10	12.28 ± 0.06	99.9
$10164923\text{-}6603058^{\rm d}$	(M5)	10:16:49.104	-66:03:05.37	-47.00 ± 0.12	38.49 ± 0.13	11.84 ± 0.07	99.8
10222892 - 6115485	(M5)	10:22:28.822	-61:15:48.06	-45.37 ± 0.17	30.11 ± 0.16	11.01 ± 0.08	95.5

^a Spectral types between parentheses are photometric spectral types were estimated from the absolute Gaia G-band magnitude. Other spectral types reported in this table are from Houk & Cowley (1975).

^b J2000 position at epoch 2015 from the *Gaia* DR2 catalog.

^c Bayesian probability for Volans-Carina membership obtained with BANYAN Σ .

 d Gaia DR2 absolute G magnitude versus $G - G_{\rm RP}$ color is consistent with an unresolved binary.

^e Gaia DR2 absolute G magnitude versus $G - G_{\rm RP}$ color is consistent with an unresolved triple.

 f Gaia DR2 absolute G magnitude versus $G - G_{
m RP}$ color is consistent with an unresolved quadruple.

NOTE—All objects with a parallax measurement have their proper motion and parallax measurements from Lindegren et al. (2018). All objects without parallax measurements have their proper motion measurements from a combination of 2MASS and AllWISE (e.g., see the method of Gagné et al. 2015).

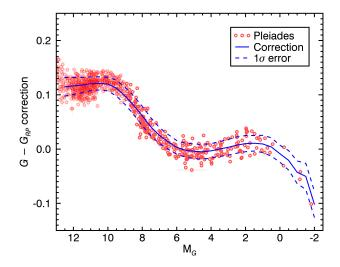


Figure 5. Empirical color correction in $G - G_{\rm RP}$ color versus *G*-band absolute magnitude based on a comparison of Pleiades members (red circles) with the 112 Myr solarmetallicity MIST isochrone. The average and 1σ errors on the color correction are displayed as full and dashed blue lines, respectively. The data behind this figure are available in the online version of this paper. See Section 5.1 for more detail.

We used the empirical color correction displayed in Figure 5 to correct all MIST isochrones and we built an age probability density function for both the Pleiades and Volans-Carina, using all members listed in Table 5

(but excluding 4 over-luminous members (HD 83359, J0917–6628, J0926–6236 and HD 309681) that are likely multiple systems, see Figure 4) with the method described by Gagné et al. (2018). In summary, the minimum $N\sigma$ distance is calculated between a star and each corrected MIST model isochrone (excluding giant phases) in color-magnitude space, where σ are the measurement errors for the star in color and absolute magnitude. The $N\sigma$ distance is translated to a probability density function by assuming that the measurement errors are Gaussian, and the probability density functions of all association members are multiplied to obtain a final probability density for the age of the association as a whole. In this analysis, we also included the error bars on the color correction in the $N\sigma$ calculations, which means that the uncertainty caused by the intrinsic spread of Pleiades members in this color-magnitude space is taken into account.

The resulting age probability density functions are displayed in Figure 6 for the Pleiades and Volans-Carina. We find a Pleiades age of 105^{+13}_{-9} Myr consistent with our initial assumption of 112 ± 5 Myr, and we find an age of 89^{+5}_{-7} Myr for Volans-Carina. This age is consistent with the determination of Faherty et al. (2018) based on a *Gaia* DR1 absolute *G* versus *Gaia*-2MASS G-J color-magnitude diagram and X-ray properties of its 8 members identified by Oh et al. (2017). Future age determinations based on the lithium depletion boundary will be useful to confirm our age measurement. At the

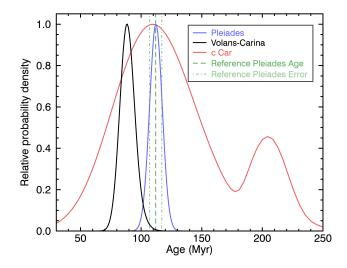


Figure 6. Age probability density function for Volans (black line) and the Pleiades (blue line) derived with our comparison to empirically corrected MIST isochrones. The age of the Pleiades (112 ± 5 Myr) that was assumed to correct the MIST isochrones is displayed with green dashed and dot-dashed lines. We find an age of 89^{+5}_{-7} Myr for Volans-Carina. See Section 5.1 for more detail.

age of the Pleiades, the lithium depletion boundary is expected to happen at spectral types $\simeq M6-M7$ (Dahm 2015). There are 4 candidate members listed in Table 4 with estimated spectral types that fall in this range.

In Figure 7, we show the global properties of Volans-Carina compared to other young associations within 150 pc of the Sun. Volans-Carina fills a space unoccupied by any other association in the age–distance plane, which presents the opportunity to study a $\simeq 90$ Myr-old population brighter than the Pleiades, but not nearby enough that its members are spread on a large region of the sky.

5.2. Chromospheric Activity

Young stars have stronger chromospheric activity compared to their field-aged counterparts, which translates into stronger and more variable H α emission (e.g., Schmidt et al. 2007), more frequent flares (e.g., Hilton et al. 2010) and stronger emission at UV and X-ray wavelengths (e.g., Kastner et al. 2003; Rodriguez et al. 2011, 2013; Malo et al. 2014a). This stronger level of chromospheric activity is correlated with faster rotation rates (e.g., see Messina et al. 2010), as rotation drives stellar dynamos (e.g., Charbonneau 2010; Reiners et al. 2012).

We cross-matched our sample of members and candidate members with the ROSAT all-sky survey (Boller et al. 2016) and the GALEX catalog (Martin et al. 2005) and found that 5 of them have entries in one or both of

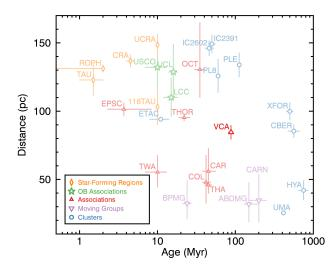


Figure 7. Distribution of ages and distances of young associations within 150 pc of the Sun. The Volans-Carina Association (VCA) fills a region in age and distance unoccupied by any other association. The full names of young associations are: 118 Tau (118TAU), AB Doradus (ABDMG), β Pictoris (β PMG), Carina (CAR), Carina-Near (CARN), Coma Berenices (CBER), Columba (COL), Corona Australis (CRA), ϵ Chamaeleontis (EPSC), η Chamaeleontis (ETAC), the Hyades cluster (HYA), Lower Centaurus Crux (LCC), Octans (OCT), Platais 8 (PL8), the Pleiades cluster (PLE), ρ Ophiuchi (ROPH), the Tucana-Horologium association (THA), 32 Orionis (THOR), TW Hya (TWA), Upper Centaurus Lupus (UCL), Upper CrA (UCRA), the core of the Ursa Major cluster (UMA), Upper Scorpius (USCO), Taurus (TAU), Volans-Carina (VCA) and χ^1 For (XFOR). See Section 5.1 for more detail.

the catalogs. We compared the X-ray and UV emission properties of these stars with those of field stars and members of young associations compiled by Gagné et al. (2018) in Figures 8 and 9. All 5 stars have emission levels typical for ages younger than a few hundred Myr, consistent with our age determination in Section 5.1.

5.3. Present-Day Mass Function

In this section we construct a preliminary present-day mass function for the Volans-Carina association, based only on the members with a parallax mesurement in *Gaia* DR2. The analysis presented here does not include errors on the model-derived masses or small number statistics Poisson error bars – A more detailed measurement will be done after a spectroscopic confirmation of all Volans-Carina members presented here.

We calculated a preliminary present-day mass function of the Volans-Carina association by comparing the 58 candidate members in Table 5 with the empirically corrected MIST isochrone track discussed in Section 5.1. The mass of each star was assigned with the point on the model track at the closest $N\sigma$ separation in a G versus

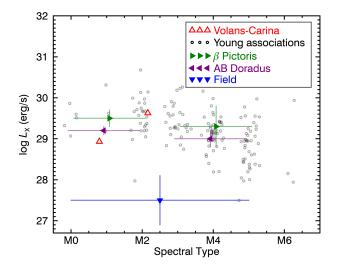


Figure 8. ROSAT X-ray luminosity of Volans-Carina Mtype candidate members compared to the Malo et al. (2014a) compilations and the new candidate members of young associations identified by Gagné & Faherty (2018). The two Volans-Carina objects detected in ROSAT have a level of X-ray emission consistent with the age derived here. See Section 5.2 for more detail.

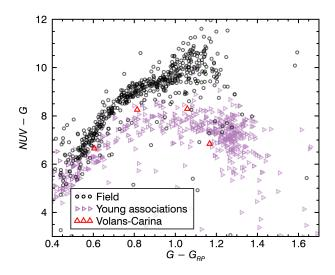


Figure 9. GALEX-Gaia NUV - G color as a function of $Gaia \ G - G_{\rm RP}$ colors of field stars (black circles), members of young associations (compiled by Gagné et al. 2018; purple leftward triangles) and candidate members of Volans-Carina detected in GALEX (red upward triangles). None of the new candidate members of Volans-Carina listed in Table 4 are detected in GALEX. The Volans-Carina candidate members have NUV - G colors bluer than the field sequence, which is indicative of strong chromospheric activity and consistent with a young age. See Section 5.2 for more detail.

 $G - G_{\rm RP}$ color-magnitude diagram. This $N\sigma$ separation is calculated using the error of the $G - G_{\rm RP}$ color and the absolute G-band measurement, as well as the error on the empirical color correction discussed in Section 5.1. The eight candidates with colors redder than the full MIST sequence were ignored, and they likely correspond to stars with masses below $0.1 M_{\odot}$. Their spectral types are in the range M6–M9. We refrain from using less reliable substellar cooling tracks to estimate the masses of these redder objects until a deeper survey focused on the Volans-Carina brown dwarfs allows us to uncover additional such low-mass objects.

The resulting present-day mass function is displayed in Figure 10, with a fiducial log-normal initial mass function ($\sigma = 0.5 \text{ dex}, m_c = 0.25 M_{\odot}$; Bochanski et al. 2010) anchored on the members with masses 1–3 M_{\odot} . Our preliminary present-day mass function is well represented by a log-normal distribution in the range $\geq 0.2 M_{\odot}$, indicating that our census of Volans-Carina members is likely near completion in this range of masses.

If we assume that the fiducial log-normal present-day mass function remains valid down to the lowest-mass brown dwarfs, we estimate a total stellar and substellar population of $\simeq 120$ members in Volans-Carina. Counting all candidate members not in *Gaia* DR2 or otherwise excluded from our determination of the present-day mass function, around $\simeq 40$ members would remain to be discovered, $\simeq 75\%$ of which would be in the substellar regime. These missing objects are likely too faint to be in *Gaia* DR2.

5.4. A White Dwarf Interloper

An inspection of the *Gaia* DR2 entries in the vicinity of Volans-Carina that share similar proper motions revealed one potential white dwarf member (Gaia DR2 5298305642425782528, J0852–6143 hereafter), located at J2000 coordinates $8^{\rm h}52^{\rm m}40^{\rm s}.39$, – $61^{\circ}43'46''.4$ at epoch 2015. However, this object only obtains a 19.7% Volans-Carina membership probability based on BANYAN Σ .

We compared J0852–6143 with the Fontaine et al. (2001) white dwarf cooling tracks⁹ (see also Holberg & Bergeron 2006; Kowalski & Saumon 2006; Tremblay et al. 2011; Bergeron et al. 2011) in a *Gaia* DR2 absolute *G* magnitude versus $G_{\rm BP} - G_{\rm RP}$ color-magnitude diagram (see Figure 11) to construct a probability density function of its mass, age and temperature. We used unit priors on all parameters, and compared J0852–6143

⁹ Available at http://www.astro.umontreal.ca/~bergeron/ CoolingModels/

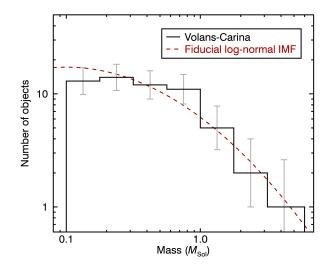


Figure 10. Preliminary present-day mass function for the Volans-Carina members with a *Gaia* DR2 parallax (black lines), compared with a fiducial log-normal initial mass function ($\sigma = 0.5 \text{ dex}, m_c = 0.25 M_{\odot}$) anchored on the 1–3 M_{\odot} members. The current census of Volans-Carina members seems complete down to $\simeq 0.2 M_{\odot}$. See Section 5.3 for more detail.

to the models with pure hydrogen (thin and thick) and pure helium atmospheres.

We calculated its most probable age, $T_{\rm eff}$ and mass by marginalizing over all other dimensions (including the atmospheric composition), and found an age of 3– 8 Gyr, a mass of $\simeq 0.15 \, M_{\odot}$ and $T_{\rm eff} = 3000^{+500}_{-800}$ K. The extremely low mass of this white dwarf is also indicative that it is likely a more massive, older and slightly cooler double-degenerate binary. Given that the age of J0852– 6143 is safely much older than that of Volans-Carina, we reject it as a candidate member. Based on our selection criteria and the Monte Carlo analysis of Gagné et al. (2018; Section 8), we expect less than one additional such interloper in our list of members and candidate members presented in Table 4.

5.5. Is Volans-Carina Related to Other Known Associations?

Despite its similar age to the Pleiades association and the AB Doradus moving group, the average UVW space velocities of the Volans-Carina members with full kinematics $(U = -16.1 \pm 0.9 \,\mathrm{km}\,\mathrm{s}^{-1}, V = -28.4 \pm 1.1 \,\mathrm{km}\,\mathrm{s}^{-1},$ $W = -1.1 \pm 1.2 \,\mathrm{km}\,\mathrm{s}^{-1})$ are different from those of the Pleiades $(U = -6.4 \pm 1.9 \,\mathrm{km}\,\mathrm{s}^{-1}, V = -28.7 \pm$ $0.7 \,\mathrm{km}\,\mathrm{s}^{-1}, W = -14.1 \pm 1.1 \,\mathrm{km}\,\mathrm{s}^{-1})$ and the AB Doradus moving group $(U = -7.7 \pm 0.8 \,\mathrm{km}\,\mathrm{s}^{-1}, V =$ $-27.8 \pm 0.7 \,\mathrm{km}\,\mathrm{s}^{-1}, W = -15.3 \pm 1.8 \,\mathrm{km}\,\mathrm{s}^{-1})$ in the U and W directions. Both the spatial and kinematic sizes of Volans-Carina (reported in Table 2) are typical of other nearby associations such as the Pleiades and

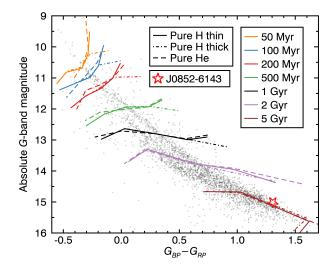


Figure 11. Color-magnitude position of the white dwarf J0852–6143 (red star) compared to the 100 pc sample of *Gaia* DR2 white dwarfs (black circles) and isochrones calculated from the cooling tracks of Fontaine et al. (2001). J0852–6143 is older than 3 Gyr, regardless of its atmospheric composition. See Section 5.4 for more detail.

Hyades (see panels c and d of Figure 3 in Gagné et al. 2018). Its spatial size is slightly smaller than the typical sizes of the looser nearby young moving groups such as Tucana-Horologium, β Pictoris and AB Doradus (~10–20 pc) although its kinematic size is comparable to them.

Comparing the center of the BANYAN Σ Volans-Carina model in UVW space to those of the other 27 associations included in the algorithm (see Gagné et al. 2018), we find that the closest known association in UVW space is the slightly younger ($\simeq 60$ Myr; Platais et al. 1998) Platais 8¹⁰, located at 8 km s⁻¹ from Volans-Carina in UVW space, and $\simeq 46$ pc in XYZ space. Both associations are spatially much smaller than the physical separation between the two groups (5.0 pc and 4.4 pc respectively for Platais 8 and Volans-Carina), but their relative proximity and similar ages and kinematics indicates that the two groups may correspond to two starformation events that originally took place in the same complex of molecular clouds.

6. CONCLUSIONS

We present a characterization of the young Volans-Carina association, identified as 'Group 30', a group of 8 co-moving stars by Oh et al. (2017) and Faherty et al. (2018). We find 11 additional high-likelihood members with *Gaia* DR2, and we use the MIST isochrones an-

 $^{^{10}}$ The members of Platais 8 have average UVW space velocities of $U=-11.5\pm1.0\,\rm km\,s^{-1},\,V=-23.2\pm0.8\,\rm km\,s^{-1},\,W=-4.1\pm0.5\,\rm km\,s^{-1}.$

chored on the Pleiades to determine an age of 89^{+5}_{-7} Myr for Volans-Carina. We build a kinematic model of its members in *XYZUVW* space and include it in the BANYAN Σ Bayesian classification tool to identify 43 additional candidate members with estimated spectral types in the range A0–M9 in *Gaia* DR2, and 3 with estimated spectral types in the range M6–M9 in 2MASS and AllWISE.

We find that the present-day mass function of Volans-Carina follows a fiducial log-normal distribution and seems complete for masses above $0.2 M_{\odot}$, and we estimate that $\simeq 40$ additional members, mostly brown dwarfs, remain to be discovered in the association. Brown dwarfs in Volans-Carina with spectral types $\gtrsim L1$ are too faint to be detected in 2MASS, but the members with spectral types up to $\gtrsim L6$ should be detected in the WISE W2 band. Proper motion surveys based on only WISE such as Backyard Worlds: Planet 9 (Kuchner et al. 2017) will be needed to identify them.

We thank the anonymous referee for valuable suggestions. We thank Ricky L. Smart, Pierre Bergeron and Amélie Simon for useful comments, and Pierre Bergeron for sending white dwarf model tracks in the *Gaia* DR2 passbands. This research made use of: the SIMBAD database and VizieR catalog access tool, operated at the Centre de Données astronomiques de Strasbourg, France (Ochsenbein et al. 2000); data products from the Two Micron All Sky Survey (2MASS; Skrutskie et al. 2006), which is a joint project of the University of Massachusetts and the Infrared Processing and Analysis Center (IPAC)/California Institute of Technology (Caltech), funded by the National Aeronautics and Space Administration (NASA) and the National Science Foundation (Skrutskie et al. 2006); data products from the Wide-field Infrared Survey Explorer (WISE; and Wright et al. 2010), which is a joint project of the University of California, Los Angeles, and the Jet Propulsion Laboratory (JPL)/Caltech, funded by NASA. The Digitized Sky Surveys were produced at the Space Telescope Science Institute under U.S. Government grant NAG W-2166. The images of these surveys are based on photographic data obtained using the Oschin Schmidt Telescope on Palomar Mountain and the UK Schmidt Telescope. The plates were processed into the present compressed digital form with the permission of these institutions. The Second Palomar Observatory Sky Survey (POSS-II) was made by the California Institute of Technology with funds from the National Science Foundation, the National Geographic Society, the Sloan Foundation, the Samuel Oschin Foundation, and the Eastman Kodak Corporation. The Oschin Schmidt Telescope is operated by the California Institute of Technology and Palomar Observatory. This work presents results from the European Space Agency (ESA) space mission Gaia. Gaia data are being processed by the Gaia Data Processing and Analysis Consortium (DPAC). Funding for the DPAC is provided by national institutions, in particular the institutions participating in the Gaia Multi-Lateral Agreement (MLA). The Gaia mission website is https://www.cosmos.esa.int/gaia. The Gaia archive website is https://archives.esac.esa.int/gaia. This research was started at the NYC Gaia DR2 Workshop at the Center for Computational Astrophysics of the Flatiron Institute in 2018 April. Part of this research was carried out at the Jet Propulsion Laboratory, California Institute of Technology, under a contract with the National Aeronautics and Space Administration. EEM acknowledges support from the NASA NExSS program.

Table 5. Members and Candidates of Volans-Carina used for Isochrone Age Determination.

Name	Spectral	$R.A.^{b}$	$\mathrm{Decl.}^{\mathrm{b}}$	Trig. Dist.	G	G_{RP}	$G_{\rm BP}$
	$Type^{a}$	(hh:mm:ss.sss)	(dd:mm:ss.ss)	(pc)	(mag)	(mag)	(mag)
TYC 8933-327-1	(K4)	08:26:49.603	-63:46:36.08	76.5 ± 0.6	10.5379 ± 0.0005	9.933 ± 0.001	11.008 ± 0.001
J0838-6716	(M5)	08:38:33.458	-67:16:35.95	85.7 ± 0.6	17.050 ± 0.001	15.703 ± 0.003	19.07 ± 0.03
J0848-6113	(M5)	08:48:55.579	-61:13:25.38	87.5 ± 0.6	16.795 ± 0.001	15.482 ± 0.004	18.68 ± 0.02
J0851-7140	(K8)	08:51:15.710	-71:40:14.37	79.3 ± 0.1	11.5974 ± 0.0007	10.818 ± 0.002	12.289 ± 0.003
J0852-6552	(M4)	08:52:40.594	-65:52:27.06	89.0 ± 0.5	15.132 ± 0.002	13.869 ± 0.004	16.821 ± 0.009
J0852-6401	(M6)	08:52:41.501	-64:01:22.14	83.1 ± 0.6	17.227 ± 0.001	15.849 ± 0.003	19.37 ± 0.03
J0854-7055	(M5)	08:54:45.629	-70:55:07.08	81.2 ± 0.4	15.188 ± 0.001	13.948 ± 0.002	16.80 ± 0.01
c Car	B8 II	08:55:02.791	-60:38:39.00	94 ± 3	3.728 ± 0.005	3.889 ± 0.003	3.776 ± 0.005
J0855-6146	(M5)	08:55:56.496	-61:46:05.11	93.0 ± 0.6	15.936 ± 0.001	14.679 ± 0.002	17.660 ± 0.009

Table 5 continued

THE VOLANS-CARINA ASSOCIATION

Name	Spectral	R.A. ^b	Decl. ^b	Trig. Dist.	G	$G_{\rm RP}$	$G_{\rm BP}$
	$Type^{a}$	(hh:mm:ss.sss)	(dd:mm:ss.ss)	(pc)	(mag)	(mag)	(mag)
J0859-6919	(M2)	08:59:13.574	-69:19:43.48	87.1 ± 0.6	12.7541 ± 0.0004	11.792 ± 0.001	13.693 ± 0.002
J0859-6918	(M2)	08:59:15.199	-69:18:41.80	87.3 ± 0.2	12.812 ± 0.001	11.872 ± 0.003	13.741 ± 0.004
J0904-6325	(M5)	09:04:06.799	-63:25:32.92	78.1 ± 0.3	15.329 ± 0.001	14.092 ± 0.002	16.927 ± 0.006
J0909-6826	(M5)	09:09:00.787	-68:26:01.52	75 ± 4	15.716 ± 0.002	14.391 ± 0.002	17.469 ± 0.008
J0911-6631	(M4)	09:11:14.359	-66:31:38.18	86.3 ± 0.3	14.6815 ± 0.0006	13.499 ± 0.002	16.141 ± 0.005
J0913-6522	(M5)	09:13:36.286	-65:22:10.77	88.0 ± 0.4	15.7496 ± 0.0008	14.487 ± 0.002	17.43 ± 0.01
HD 80563	F3V	09:17:34.075	-63:23:13.88	91.4 ± 0.2	8.2152 ± 0.0004	7.880 ± 0.002	8.451 ± 0.001
J0917-6628	(M2)	09:17:49.649	-66:28:13.45	94.1 ± 0.3	13.076 ± 0.001	12.018 ± 0.002	14.215 ± 0.005
J0918-6310	(M5)	09:18:15.672	-63:10:53.32	86.2 ± 0.4	15.933 ± 0.001	14.664 ± 0.002	17.67 ± 0.01
J0919-6640	(M6)	09:19:11.796	-66:40:11.47	74.8 ± 0.7	17.443 ± 0.001	15.950 ± 0.005	20.18 ± 0.05
J0920-6607	(K8)	09:20:19.783	-66:07:41.06	87.4 ± 0.2	12.025 ± 0.002	11.212 ± 0.004	12.762 ± 0.006
J0920-6329	(M7)	09:20:26.126	-63:29:54.15	91 ± 2	12.020 ± 0.002 18.524 ± 0.002	17.002 ± 0.007	20.7 ± 0.1
J0920-6309	(M2)	09:20:36.427	-63:09:59.14	91.6 ± 0.2	13.111 ± 0.002	12.136 ± 0.004	14.099 ± 0.007
J0922-6756	(M4)	09:22:19.841	-67:56:51.15	85.5 ± 0.3	14.518 ± 0.002	12.100 ± 0.001 13.351 ± 0.007	15.916 ± 0.008
J0922-6206	(M5)	09:22:31.037	-62:06:06.57	89.6 ± 0.7	17.067 ± 0.001	15.653 ± 0.003	19.35 ± 0.03
J0923-6556	(M3) (M4)	09:22:31.037 09:23:41.916	-65:56:50.53	85.8 ± 0.2	14.6577 ± 0.0005	13.482 ± 0.002	16.092 ± 0.004
J0924-6254	(M5)	09:24:42.943	-62:54:46.14	90.3 ± 0.2	14.0577 ± 0.0005 16.650 ± 0.001	15.352 ± 0.002 15.352 ± 0.002	10.032 ± 0.004 18.50 ± 0.01
J0924-6856	(M5)	09:24:42.943 09:24:43.270	-68:56:21.48	30.3 ± 0.0 86.7 ± 0.5	15.9008 ± 0.0009	13.332 ± 0.002 14.645 ± 0.002	17.568 ± 0.006
J0924-6216	(M7)	09:24:49.519	-62:16:31.28	88 ± 1	13.3008 ± 0.0003 18.465 ± 0.002	14.043 ± 0.002 16.973 ± 0.005	17.503 ± 0.000 20.9 ± 0.1
HD 309681	G0	09:24.49.519 09:25:01.560	-64:37:30.49	86.7 ± 0.9	9.026 ± 0.001	8.554 ± 0.003	9.375 ± 0.003
J0926-6236	(M1)	09:26:31.370	-62:36:22.98	90.1 ± 0.9 90.1 ± 0.9	9.020 ± 0.001 12.6322 ± 0.0009	3.334 ± 0.003 11.633 ± 0.002	9.373 ± 0.003 13.645 ± 0.003
	. ,						
J0928-6553	(M5) A OV	09:28:08.165	-65:53:58.23	94.8 ± 0.8	16.801 ± 0.001	15.494 ± 0.003	18.67 ± 0.02
HD 82406	A0V	09:28:30.456	-66:42:05.99	84 ± 1	5.8724 ± 0.0007	5.875 ± 0.004	5.905 ± 0.003
J0929-6345	(M4)	09:29:31.147	-63:45:39.03	88.3 ± 0.3	14.7788 ± 0.0007	13.50 ± 0.02	16.202 ± 0.008
J0931-6414	(M2)	09:31:16.178	-64:14:26.44	88.1 ± 0.3	12.859 ± 0.001	11.899 ± 0.002	13.819 ± 0.004
J0931-6419	(M5)	09:31:21.845	-64:19:23.40	96.7 ± 0.7	16.502 ± 0.001	15.186 ± 0.003	18.33 ± 0.02
J0931-6600	(M5)	09:31:43.946	-66:00:53.09	73.9 ± 0.3	20.61 ± 0.03	18.64 ± 0.04	21.0 ± 0.6
J0932-6908	(M5)	09:32:33.149	-69:08:43.18	86.7 ± 0.6	15.599 ± 0.001	14.273 ± 0.007	16.94 ± 0.02
J0933-6251	(M1)	09:33:00.082	-62:51:20.17	88.6 ± 0.2	12.5210 ± 0.0009	11.627 ± 0.003	13.345 ± 0.004
J0933-6330	(M4)	09:33:00.187	-63:30:37.54	88.6 ± 0.3	14.1925 ± 0.0006	13.109 ± 0.001	15.399 ± 0.003
J0934-6500	K7	09:34:55.690	-65:00:07.10	86.8 ± 0.2	12.2903 ± 0.0008	11.431 ± 0.004	13.089 ± 0.005
HD 83359	F5V	09:34:56.376	-64:59:57.38	87.4 ± 0.2	7.9007 ± 0.0004	7.537 ± 0.002	8.162 ± 0.002
HD 83523	A2V	09:36:05.098	-64:57:00.25	87.8 ± 0.3	6.5449 ± 0.0004	6.484 ± 0.004	6.595 ± 0.003
HD 83948	A9IV/V	09:38:45.130	-66:51:31.99	85.5 ± 0.2	7.3311 ± 0.0003	7.122 ± 0.002	7.487 ± 0.002
HD 83946	F5V	09:38:54.019	-64:59:26.10	90.5 ± 0.2	8.7190 ± 0.0005	8.329 ± 0.001	8.994 ± 0.001
TYC 8953-1289-1	(K4)	09:39:10.366	-66:46:14.85	84.3 ± 0.2	10.7231 ± 0.0005	10.094 ± 0.001	11.225 ± 0.002
J0941-6658	(M5)	09:41:06.749	-66:58:57.79	95.8 ± 0.7	15.7639 ± 0.0009	14.476 ± 0.002	17.533 ± 0.007
J0943-6422	(M5)	09:43:00.014	-64:22:28.53	95.7 ± 0.6	16.033 ± 0.001	14.718 ± 0.004	17.63 ± 0.03
J0945-6908	(M3)	09:45:15.134	-69:08:22.66	83.2 ± 0.1	13.342 ± 0.001	12.309 ± 0.003	14.431 ± 0.005
TYC 8950-1447-1	(K6)	09:48:19.150	-64:03:21.12	77.2 ± 0.1	11.034 ± 0.001	10.335 ± 0.002	11.627 ± 0.003
J0952-6731	(M5)	09:52:24.343	-67:31:12.96	87.1 ± 0.6	15.6347 ± 0.0007	14.344 ± 0.002	17.425 ± 0.007
J1001-6508	(M4)	10:01:48.014	-65:08:42.82	83.6 ± 0.3	15.019 ± 0.001	13.799 ± 0.003	16.587 ± 0.007
J1002-6845	(M4)	10:02:41.256	-68:45:17.33	93.7 ± 0.3	14.427 ± 0.001	13.274 ± 0.004	15.783 ± 0.007
TYC 9210-1818-1	(K6)	10:08:21.890	-67:56:39.63	86.8 ± 0.2	11.2997 ± 0.0007	10.590 ± 0.001	11.905 ± 0.002
J1008-6757	(M5)	10:08:21.938	-67:57:03.45	87.3 ± 0.5	16.160 ± 0.002	14.863 ± 0.005	17.93 ± 0.02
J1010-6616	(M5)	10:10:16.841	-66:16:00.06	81.5 ± 0.4	15.2555 ± 0.0005	13.962 ± 0.002	17.070 ± 0.004
CD-67 852	(K0)	10:12:29.772	-67:52:32.79	81.9 ± 0.2	9.7674 ± 0.0007	9.247 ± 0.003	10.157 ± 0.003
J1016-6603	(M5)	10:16:49.104	-66:03:05.37	84.4 ± 0.5	15.2210 ± 0.0006	13.950 ± 0.002	16.935 ± 0.005
J1022-6115	(M5)	10:22:28.822	-61:15:48.06	90.9 ± 0.7	16.718 ± 0.001	15.396 ± 0.002	18.55 ± 0.04
J1022-5847	(M2)	10:22:38.585	-58:47:59.67	82.8 ± 0.2	12.8032 ± 0.0005	11.846 ± 0.002	13.767 ± 0.003

 $Table \ 5 \ continued$

Gagné et al.

Table 5 (continued)

Name	Spectral	R.A. ^b	Decl. ^b	Trig. Dist.	G	$G_{\rm RP}$	$G_{\rm BP}$
	$Type^{a}$	(hh:mm:ss.sss)	(dd:mm:ss.ss)	(pc)	(mag)	(mag)	(mag)

 a Spectral types between parentheses were estimated from the absolute *Gaia G*-band magnitude.

 b J2000 position at epoch 2015 from the Gaia DR2 catalog.

NOTE—All measurements in this table are from Lindegren et al. (2018), except for spectral types for which references are listed in Table 1.

JG wrote the codes, manuscript, generated figures and led all analysis; JKF provided data on the Oh et al. (2017) members and general comments; EEM provided general comments, helped parse the literature and provide additional information on the members of Volans-Carina, and provided help with the determination of the association name and reddening.

Software: BANYAN Σ (Gagné et al. 2018).

REFERENCES

- Ammons, S. M., Robinson, S. E., Strader, J., et al. 2006, The Astrophysical Journal, 638, 1004
- Andrews, J. J., Chanamé, J., & Agüeros, M. A. 2017,
- Monthly Notices of the Royal Astronomical Society, 472, 675

Babusiaux, C., van Leeuwen, F., Barstow, M., et al. 2018, Astronomy & Astrophysics,

doi:10.1051/0004-6361/201832843

- Bell, C. P. M., Mamajek, E. E., & Naylor, T. 2015, Monthly Notices of the Royal Astronomical Society, 454, 593
- Bergeron, P., Wesemael, F., Dufour, P., et al. 2011, The Astrophysical Journal, 737, 28
- Bochanski, J. J., Hawley, S. L., Covey, K. R., et al. 2010, The Astronomical Journal, 139, 2679
- Boller, T., Freyberg, M. J., Trümper, J., et al. 2016, Astronomy & Astrophysics, 588, A103
- Capitanio, L., Lallement, R., Vergely, J. L., Elyajouri, M., & Monreal-Ibero, A. 2017, Astronomy and Astrophysics, 606, A65
- Charbonneau, P. 2010, Living Reviews in Solar Physics, 7, 3
- Choi, J., Dotter, A., Conroy, C., et al. 2016, The Astrophysical Journal, 823, 102

Cropper, M., Katz, D., Sartoretti, P., & et al. 2018, Astronomy & Astrophysics, doi:10.1051/0004-6361/201832763

- Cucchiaro, A., Macau-Hercot, D., Jaschek, M., & Jaschek, C. 1977, Astronomy & Astrophysics Supplement Series, 30, 71
- Dahm, S. E. 2015, The Astrophysical Journal, 813, 108
- de Vaucouleurs, A. 1957, Monthly Notices of the Royal Astronomical Society, 117, 449
- Dupuy, T. J., & Liu, M. C. 2012, The Astrophysical Journal Supplement, 201, 19

- Evans, D. W., Riello, M., De Angeli, F., et al. 2018a, arXiv.org, arXiv:1804.09368
- —. 2018b, Astronomy & Astrophysics, doi:10.1051/0004-6361/201832756
- Faherty, J. K., Bochanski, J. J., Gagné, J., et al. 2018, arXiv.org, arXiv:1804.09058
- Faherty, J. K., Riedel, A. R., Cruz, K. K., et al. 2016, The Astrophysical Journal Supplement Series, 225, 10
- Feiden, G. A. 2016, Astronomy and Astrophysics, 593, A99
- Fontaine, G., Brassard, P., & Bergeron, P. 2001, The Publications of the Astronomical Society of the Pacific, 113, 409
- Gagné, J., & Faherty, J. K. 2018, The Astrophysical Journal, 862, 138
- Gagné, J., Lafrenière, D., Doyon, R., Malo, L., & Artigau, É. 2015, The Astrophysical Journal, 798, 73
- Gagné, J., Roy-Loubier, O., Faherty, J. K., Doyon, R., & Malo, L. 2018, arXiv.org, 1804.03093v1
- Gagné, J., Mamajek, E. E., Malo, L., et al. 2018a, BANYAN Σ (IDL) v1.1, Zenodo, doi:10.5281/zenodo.1165086
 —. 2018b, BANYAN Σ (Python) v1.1, Zenodo,

doi:10.5281/zenodo.1165085

- Gagné, J., Mamajek, E. E., Malo, L., et al. 2018, The Astrophysical Journal, 856, 23
- Gaia Collaboration, Brown, A. G. A., Vallenari, A., et al. 2018, Astronomy & Astrophysics, doi:10.1051/0004-6361/201833051
- Gaia Collaboration, Prusti, T., de Bruijne, J. H. J., et al. 2016, Astronomy and Astrophysics, 595, A1
- Garrison, R. F., & Gray, R. O. 1994, The Astronomical Journal, 107, 1556
- Glaspey, J. W. 1971, Astronomical Journal, 76, 1041
- Gontcharov, G. A. 2006, Astronomy Letters, 32, 759

- Gutierrez-Moreno, A. 1979, Astronomical Society of the Pacific, 91, 299
- Hambly, N. C., Cropper, M., Boudreault, S., et al. 2018, Astronomy & Astrophysics, doi:10.1051/0004-6361/201832716
- Hilton, E. J., West, A. A., Hawley, S. L., & Kowalski, A. F. 2010, The Astronomical Journal, 140, 1402
- Høg, E., Fabricius, C., Makarov, V. V., et al. 2000, Astronomy and Astrophysics, 355, L27
- Holberg, J. B., & Bergeron, P. 2006, The Astronomical Journal, 132, 1221
- Houk, N., & Cowley, A. P. 1975, University of Michigan Catalogue of two-dimensional spectral types for the HD stars. Volume I. Declinations -90 to -53., I
- Kastner, J. H., Crigger, L., Rich, M., & Weintraub, D. A. 2003, The Astrophysical Journal, 585, 878
- Kirkpatrick, D. J., Cushing, M. C., Cruz, K. K., et al. 2011, The Astrophysical Journal Supplement, 197, 19
- Kirkpatrick, D. J., Schneider, A. C., Fajardo-Acosta, S., et al. 2014, The Astrophysical Journal, 783, 122
- Kowalski, P. M., & Saumon, D. 2006, The Astrophysical Journal, 651, L137
- Kuchner, M. J., Faherty, J. K., Schneider, A. C., et al. 2017, The Astrophysical Journal Letters, 841, L19
- Lindegren, L., Hernández, J., Bombrun, A., et al. 2018, Astronomy & Astrophysics, doi:10.1051/0004-6361/201832727
- Lindegren, L., Lammers, U., Bastian, U., et al. 2016, Astronomy & Astrophysics, 595, A4
- Luri, X., A Brown, A. G., Sarro, L., et al. 2018, Astronomy & Astrophysics, doi:10.1051/0004-6361/201832964
- Malo, L., Artigau, É., Doyon, R., et al. 2014a, The Astrophysical Journal, 788, 81
- Malo, L., Doyon, R., Feiden, G. A., et al. 2014b, The Astrophysical Journal, 792, 37
- Martin, D. C., Fanson, J., Schiminovich, D., et al. 2005, The Astrophysical Journal, 619, L1
- Mermilliod, J. C. 1987, Astronomy and Astrophysics Supplement Series (ISSN 0365-0138), 71, 413
- Mermilliod, J.-C., & Mermilliod, M. 1994, Catalogue of Mean UBV Data on Stars
- Messina, S., Desidera, S., Turatto, M., Lanzafame, A. C., & Guinan, E. F. 2010, Astronomy and Astrophysics, 520, A15
- Mignard, F., Klioner, S., Lindegren, L., et al. 2018, Astronomy & Astrophysics, doi:10.1051/0004-6361/201832916
- Nesterov, V. V., Kuzmin, A. V., Ashimbaeva, N. T., et al. 1995, Astronomy and Astrophysics, 110, 367

- Ochsenbein, F., Bauer, P., & Marcout, J. 2000, Astronomy and Astrophysics Supplement, 143, 23
- Oelkers, R. J., Stassun, K. G., & Dhital, S. 2017, The Astronomical Journal, 153, 259
- Oh, S., Price-Whelan, A. M., Hogg, D. W., Morton, T. D., & Spergel, D. N. 2017, The Astronomical Journal, 153, 257
- Pecaut, M. J., & Mamajek, E. E. 2013, The Astrophysical Journal Supplement, 208, 9
- Perryman, M. A. C., Lindegren, L., Kovalevsky, J., et al. 1997, Astronomy and Astrophysics 323, 323, L49
- Philip, A. D., & Egret, D. 1980, Astronomy and Astrophysics Supplement, 40, 199
- Platais, I., Kozhurina-Platais, V., & van Leeuwen, F. 1998, The Astronomical Journal, 116, 2423
- Reiners, A., Joshi, N., & Goldman, B. 2012, The Astronomical Journal, 143, 93
- Reis, W., Corradi, W., de Avillez, M. A., & Santos, F. P. 2011, The Astrophysical Journal, 734, 8
- Riaz, B., Gizis, J. E., & Harvin, J. 2006, The Astronomical Journal, 132, 866
- Riello, M., De Angeli, F., Evans, D. W., et al. 2018, Astronomy & Astrophysics, doi:10.1051/0004-6361/201832712
- Robert, J., Gagné, J., Artigau, É., et al. 2016, The Astrophysical Journal, 830, 144
- Rodriguez, D., Bessell, M. S., Zuckerman, B., & Kastner, J. H. 2011, The Astrophysical Journal, 727, 62
- Rodriguez, D., Zuckerman, B., Kastner, J. H., et al. 2013, The Astrophysical Journal, 774, 101
- Sartoretti, P., Katz, D., Cropper, M., et al. 2018, Astronomy & Astrophysics, doi:10.1051/0004-6361/201832836
- Schmidt, S. J., Cruz, K. K., Bongiorno, B. J., Liebert, J., & Reid, N. I. 2007, The Astronomical Journal, 133, 2258
- Shaya, E. J., & Olling, R. P. 2011, The Astrophysical Journal Supplement, 192, 2
- Skrutskie, M. F., Cutri, R. M., Stiening, R., et al. 2006, The Astronomical Journal, 131, 1163
- Soubiran, C., Jasniewicz, G., Chemin, L., et al. 2018, Astronomy & Astrophysics, doi:10.1051/0004-6361/201832795
- Stauffer, J. R., Jones, B. F., Backman, D., et al. 2003, The Astronomical Journal, 126, 833
- Taylor, B. J. 2008, The Astronomical Journal, 136, 1388
- Torres, C. A. O., Quast, G. R., Melo, C. H. F., & Sterzik, M. F. 2008, Handbook of Star Forming Regions, I, 757
- Tremblay, P. E., Bergeron, P., & Gianninas, A. 2011, The Astrophysical Journal, 730, 128
- van Leeuwen, F. 2007, Astronomy & Astrophysics, 474, 653

Wright, E. L., Eisenhardt, P. R. M., Mainzer, A. K., et al.

2010, The Astronomical Journal, 140, 1868

Zuckerman, B., Bessell, M. S., Song, I., & Kim, S. 2006, The Astrophysical Journal, 649, L115
Zuckerman, B., & Song, I. 2004, Annual Review of Astronomy & Astrophysics, 42, 685