Weakly Supervised Bilinear Attention Network for Fine-Grained Visual Classification

Tao Hu¹, Jizheng Xu², Cong Huang², Honggang Qi¹, Qingming Huang¹, Yan Lu², ¹ University of Chinese Academy of Sciences, Beijing, China ² Microsoft Research Asia, Beijing, China *hutao16@mails.ucas.ac.cn*

Abstract

For fine-grained visual classification, objects usually share similar geometric structure but present variant local appearance and different pose. Therefore, localizing and extracting discriminative local features play a crucial role in accurate category prediction. Existing works either pay attention to limited object parts or train isolated networks for locating and classification. In this paper, we propose Weakly Supervised Bilinear Attention Network (WS-BAN) to solve these issues. It jointly generates a set of attention maps (region-ofinterest maps) to indicate the locations of object's parts and extracts sequential part features by Bilinear Attention Pooling (BAP). Besides, we propose attention regularization and attention dropout to weakly supervise the generating process of attention maps. WS-BAN can be trained end-to-end and achieves the state-of-the-art performance on multiple fine-grained classification datasets, including CUB-200-2011, Stanford Car and FGVC-Aircraft, which demonstrated its effectiveness.

1 Introduction

Fine-Grained Visual Classification (FGVC) aims to classify subordinate level categories under some basic-level category, such as species of the bird, model of the car, type of the aircraft and identity of the human face. Although great success has been achieved for basic-level classification in the last few years, such as ImageNet [Russakovsky et al., 2015], by using Convolutional Neural Network (CNN), FGVC is still challenging because of three main reasons: (1) High intra-class variances. Objects that belong to the same category usually present significantly different poses and viewpoints; (2) Low inter-class variances. Objects that belong to different categories may be very similar apart from some minor differences, e.g. color style of a bird's head can usually determine its category; (3) Expensive human annotation results in limited training data. Labeling fine-grained categories usually require specialized knowledge and a large amount of annotation time.

To distinguish fine-grained categories that have very similar features, the key process is to focus on the feature rep-

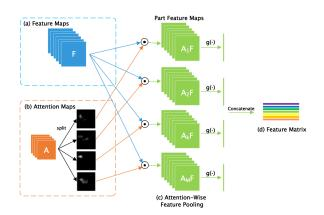


Figure 1: The process of Bilinear Attention Pooling. The network backbone first generates feature maps (a) and attention maps (b). Each attention map represents one of object's visual parts; (c) Part feature maps are generated by element-wise multiplying each attention map with feature maps. Then, part features are extracted by convolution and pooling operation $g(\cdot)$; (d)The final feature matrix is obtained by concatenating all these part features.

resentation of the object's parts. According to whether the method requires additional part location annotation, current state-of-the-art methods can be divided into two groups, *i.e.* image-level annotation [Jaderberg et al., 2015; Lin et al., 2015; Fu et al., 2017; Zheng et al., 2017; He and Peng, 2017] and location-level annotation [Zheng et al., 2017]. In the training process, the former only requires image category labels while the latter demands additional location information, such as the location of the bounding boxes or key-points. Location annotation brings about more expensive human labeling cost, which makes it harder to be implemented. As a consequence, researchers pay more attention to classify finegrained categories only by image-level annotation. In finegrained classification task, image-level based methods first predict the location of object's parts by taking full advantage of the image category, and then extract corresponding local features. Our work also follows this stream.

However, existing image-level based methods for finegrained classification usually suffer from two issues: (1) They usually predict locations of a small number (1 to 8) of object's parts, such as bird's head, beak and wings, which limits the accuracy. For the reason that once some of these parts are invisible or occluded, part features will be incorrectly extracted and the classification result is very likely to be wrong; (2) Many methods trained only by softmax cross entropy loss tend to pay major attention to the most discriminative parts(*e.g.* bird's head) and ignore the less discriminative parts(*e.g.* bird's belly), which results in inaccurate object localization and feature representation. The problem is also illustrated in [Fu *et al.*, 2017].

In this work, inspired by bilinear pooling [Lin *et al.*, 2015], we propose Weakly Supervised Bilinear Attention Network (WS-BAN) to deal with the above issues, which jointly learns the location of a large number of discriminative object's parts and their feature representation to improve the accuracy. As mentioned in [Zhang *et al.*, 2016b], convolutional layer usually matches with a potential type of geometric distribution or visual pattern. Our object's parts are represented by attention maps instead of bounding boxes, and the part features are extracted by Bilinear Attention Pooling (BAP), which makes the model feasible to be trained end-to-end.

We expect that i_{th} attention map to represent i_{th} object's part. Nevertheless, if there is no constraint, attention maps tend to be sparse and random, as illustrated in Fig. 5a. In our method, we avoid the problem by introducing weakly supervising attention learning. For attented part features that belong to the same category, we proposed attention regularization to make sure that each part feature will get close to a its part center, as illustrated in Fig. 3. To prevent attention maps from mainly focusing on the most significant object's parts and ignoring other less discriminative parts, we propose attention maps during training so as to provide the possible situations that any object's parts.

Since our attention maps represent the visual parts' distribution of objects, we can use them to locate objects in images. A simple strategy is averaged the attention maps along the channel direction to obtain the object mask and set a threshold to calculate the bounding box. The benefit of object localization is that we can enlarge the object and inference its category to further refine the classification probability.

Our contributions can be summarized as follows:

- 1. We propose Bilinear Attention Pooling to jointly pay attention to a set of object's parts and pool discriminative local features. Based on BAP, we construct a network called Weakly Supervised Bilinear Attention Network to solve the challenging fine-grained visual classification problem.
- 2. We weakly supervise attention maps learning process by attention regularization and attention dropout. Attention regularization supervises k_{th} attention map to represent the same k_{th} object's part, and attention dropout encourages the model to pay attention to more discriminative object's parts.
- 3. The number of attention maps can be easily increased and we can utilize them to accurately locate object and further improve the classification accuracy. We conduct comprehensive experiments on polular fine-grained visual classification datasets and achieve the state-of-the-

art performance. Experiments about attention regularization, attention dropout and number of attention maps also demonstrate the effectiveness of WS-BAN.

The rest of the paper is organized as follows. Firstly, we review related work of WS-BAN in Section 2. Secondly, we describe the proposed WS-BAN in detail in Section 3, including bilinear attention pooling and weakly supervised attention learning. Thirdly, comprehensive experiments are performed to demonstrate the effectiveness of WS-BAN in Section 4. Finally, conclusion is drawn in Section 5.

2 Related Work

In this section, we review the related work about fine-grained visual classification, object localization, bilinear pooling and visual attention.

Fine-grained Visual Classification A variety of methods have been proposed to distinguish different fine-grained categories.

Convolutional Neural Networks, such as VGGNet [Simonyan and Zisserman, 2014], ResNet [He *et al.*, 2016] and Inception [Szegedy *et al.*, 2016], were proposed to solve the large scale image classification problem. While according to the experiments results in Table 3, these basic models can only achieve the moderate performance, because without special design, it is difficult for them to focus on the subtle differences of object's parts.

To focus on the local features and reduce the human labeling cost, many methods that only require image-level annotation has been proposed in recent years. Spatial Transformer Network (ST-CNN) [Jaderberg et al., 2015] aims to achieve more accurate classification performance by first learning a proper geometric transformation and align the image before classifying. The method can also locate several object's parts at the same time. Similar with ST-CNN, Fu et al. proposed Recurrent Attention CNN (RA-CNN) [Fu et al., 2017] to recurrently predict the location of one attention area and extract the corresponding feature, while the method only focuses on one local part at a time, and they combine three scale features to predict the final category. To generate multiple attention locations in the same time, Zheng et al. proposed Multi-Attention CNN (MA-CNN) [Zheng et al., 2017], which simultaneously locates several body parts. And they proposed channel grouping loss to generate multiple parts by clustering. However, the number of object's parts is still limited (2 or 4), which might constrain their accuracy. In Section 4 Table 7, we demonstrate that classification accuracy can be improved by introducing more object's parts.

Weakly Supervised Object Localization Weakly supervised learning is an umbrella term that covers a variety of studies that attempt to construct predictive models by learning with weak supervision [Zhou, 2018], which mainly consists of incomplete, inexact and inaccurate supervision. Localizing object or its parts only by image-level annotation belongs to the inexact supervision.

Accurately Locating the object or its parts only by imagelevel supervision is very challenging. Early works [Zhou *et al.*, 2016; Zhang *et al.*, 2016a] usually generate class-specific

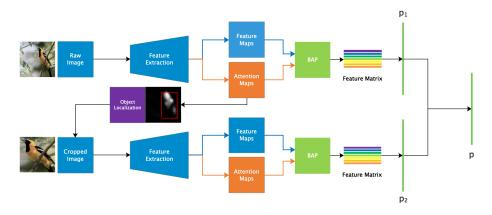


Figure 2: Overview of the proposed Weakly Supervised Bilinear Attention Network (WS-BAN). Part feature matrix is generated by Bilinear Attention Pooling (BAP) as illustrated in Fig. 1. Attention regularization and attention dropout are proposed for the attention map learning process, which supervises each attention map to focus on one of the object's parts. For fine-grained classification task, part feature matrix is normalized and vectorized before outputting the category probability p_1 . In particular, the mean attention maps can be utilized to segment the foreground from the background and then predict the location of the object. The region of object can enlarge to further refine the probability p_2 in the next stage. These two stages share all parameters and the final result is the mean value of their category probabilities.

localization maps by Global Average Pooling. The activation area can reflect the location of an object. However, training by softmax cross entropy can only output bounding box just covers part of the object. To locate the whole object. Zhang *et al.* proposed Adversarial Complementary Learning (ACoL) [Zhang *et al.*, 2018] approach to discover entire objects by training two adversary complementary classifiers, which can locate different object's parts and discover the complementary regions that belong to the same object.

Bilinear Pooling Bilinear pooling (BP) [Lin *et al.*, 2015] aggregates the location-wise outer-product of two features by global averaging, as represented in Equ. 1

$$B = \frac{1}{L} \sum_{i=1}^{L} f_A^i f_B^{i T}$$
(1)

where L is the number of feature locations and f_A^i , f_B^i are two feature representations in i_{th} location.

Our Bilinear Attention Pooling is inspired by BP, which also extracts feature representation by combining features from two streams. However, we treat one stream as feature maps, and supervise another stream as attention maps to indicate parts' distribution of object. The final feature is concatenated by these attention features.

Visual Attention Visual attention module [Wang *et al.*, 2017; Wang *et al.*, 2018] has been proposed to pay more attention to target region by assigning different weights to spatial locations. Previous works usually insert single visual attention module between adjacent layers, which might limits the performance. Our proposed method also belongs to visual attention while the number of our visual attention module are easily to be extended, which is proved to be beneficial to improve the accuracy, as shown in Table 7.

3 Approach

In this section, we describe the proposed WS-BAN in detail, which consists of BAP, weakly supervised attention learning and post-processing for classification and object localization. The overall network structure is illustrated in Figure 2.

3.1 Bilinear Attention Pooling

We generate feature maps $F \in R^{H \times W \times N}$ and attention maps $A \in R^{H \times W \times M}$ by one or several convolutional operations from the convolutional neural network backbone, note that both F and A have the same map size $H \times W$. Attention maps are then split into M maps $A = \{a_1, a_2, ..., a_M\}$. We expect that a_k to reflect the region of k_{th} object's part.

After that, we element-wise multiply feature maps F by each attention map a_k in order to generate M part feature maps F_k , as shown in Equ 2,

$$F_k = a_k \odot F \quad (k = 1, 2, \dots, M) \tag{2}$$

where \odot indicates element-wise multiplication for two tensors.

Similar with Landmarks-Attention Network [Hu *et al.*, 2018], we further extract discriminative local feature by additional local feature extraction function $g(\cdot)$, such as Global Average Pooling (GAP), Global Maximum Pooling (GMP) or convolutional operation, in order to obtain k_{th} part feature representation $f_k \in R^{1 \times N}$,

$$f_k = g(F_k) \tag{3}$$

The final part feature matrix $P \in \mathbb{R}^{M \times N}$ is concatenated by these local features. In summary, let $\Gamma(A, F)$ indicates the Bilinear Attention Pooling between attention maps A and feature maps F. P can be represented by Equ 4,

$$P = \Gamma(A, F) = \begin{pmatrix} g(a_1 \odot F) \\ g(a_2 \odot F) \\ \dots \\ g(a_M \odot F) \end{pmatrix} = \begin{pmatrix} f_1 \\ f_2 \\ \dots \\ f_M \end{pmatrix}$$
(4)

Algorithm 1 Bilinear Attention Pooling

Require: Feature Maps $F \in \mathbb{R}^{H \times W \times N}$ **Require:** Attention Maps $A \in \mathbb{R}^{H \times W \times M}$ 1: $P \leftarrow \emptyset$ 2: **for** a_k in A **do** 3: Part feature maps pooling: $F_k \leftarrow a_k \odot F$ 4: Local feature extracting: $f_k \leftarrow g(F_k)$ 5: Append part feature: $P \leftarrow P \bigcup f_k$ 6: **end for** 7: **return** P

3.2 Weakly Supervised Attention Learning

Learning attention maps is one of the most important process in achieving high accuracy, since only image-level annotations are available. We propose attention regularization and attention dropout to weakly supervise the process.

Attention Regularization

We expect that k_{th} attention map represents k_{th} object's part. However, in practice, training only by softmax cross entropy loss cannot gurantee that. Inspired by center loss [Wen *et al.*, 2016] proposed to solve face recognition problem, we propose attention regularization. Attention maps learning process is weakly supervised by penalizing the variance of features that belong to the same object's part, which means that part feature will get close to the a feature center as illustrated in Fig 3. The regularization loss can be represented by L_A in Equ 5,

$$L_A = \sum_{k=1}^{M} \|f_k - c_k\|_2^2$$
(5)

where c_k is k_{th} feature center for each category. c_k is initialized from zero and updated by moving average,

$$c_k \leftarrow c_k + \beta (f_k - c_k) \tag{6}$$

where β controls the update rate of part center $c_k \in \mathbb{R}^{1 \times N}$.

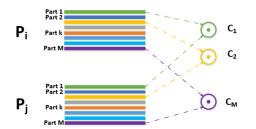


Figure 3: The extract part feature matrix P_i , P_j belong to the same fine-grained category. They consist of M part feature vectors. We weakly supervise its part features f_k that belong to the same part to get close to a part feature center c_k .

Attention Dropout

Attention maps tend to be significantly activated in the most discriminative parts, which results in over-fitting problem. In this paper, inspired by dropout [Srivastava *et al.*, 2014] which randomly drops neurons in order to provide an effective way to combine exponentially different neural networks, we propose attention dropout to disperse attention. Attention maps

are randomly dropped with a fixed probability (1 - p) (p is the keep probability) during training. When the most discriminative parts are dropped and ignored, the network is forced to enhance the activated value of less discriminative parts, which increase the robustness of classification and accuracy of object localization. Attention dropout can be represented by Equ 7,

$$a_k \leftarrow (m \cdot a_k)/p \tag{7}$$

where $m \sim Bernoulli(p)$.

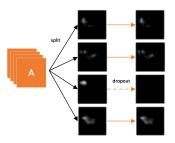


Figure 4: Attention Dropout during training. Each attention map is randomly dropped in the training process, which provides the all the possible situations that any object's part is invisible and prevent the model from only focusing on the most significant object's parts.

3.3 Object Classification and Localization

Based on the discriminative part feature matrix P and attention maps A, we can solve the fine-grained visual classification and object localization problems.

Fine-grained Visual Classification

For classification task, we first normalize P by [Perronnin et al., 2010], i.e. sign-sqrt normalization $(y = sign(x) \cdot \sqrt{|x|})$ followed by l_2 normalization $(z = y/||y||_2)$. Then additional feature vectorizing, fully convolution and softmax operation are employed to predict the probability of each category.

Object Localization

Attention maps represent different parts of object. To predict the location of the whole object, we first average attention maps along channel direction to obtain object mask $S \in R^{H \times W}$,

$$S = \frac{1}{M} \sum_{i=1}^{M} a_k \tag{8}$$

Then, we apply the same strategy detailed in [Zhou *et al.*, 2016] to predict the object bounding box based on the localization (attention) maps and then segment the foreground from the background by a fixed threshold θ . Finally, we find a bounding boxes which can cover the foreground pixels.

Two-stage Refinement

To further improve the accuracy of classification. After calculating the location of object. We crop and resize the region of object as the input for the second stage, then it is inferenced to refine the prediction, as illustrated in Figure 2. These two stages share the same parameters and the final result is mean value of their category probabilities. The final loss function consists of softmax cross entropy loss and attention regularization loss, as represented in Equ 9.

$$L = L_1 + L_2 + \lambda L_A \tag{9}$$

where L_1 and L_2 are softmax cross entropy loss in two stages respectively, L_A is attention regularization loss (Equ 5) and λ controls the ratios of them.

4 Experiments

In this section, we show comprehensive experiments to verify the effectiveness of WS-BAN. Firstly, we show the contributions of our proposed components. Then, we compare our method with the state-of-the-art methods on three publicly available fine-grained visual classification datasets. Following this, we explore the effect of attention maps's number. Finally, we visualize attention maps intuitively.

4.1 Datasets

Datasets We compare our method with the state-of-theart methods on three FGVC datasets, including CUB-200-2011 [Wah *et al.*, 2011], Stanford Cars [Krause *et al.*, 2013], and FGVC-Aircraft [Maji *et al.*, 2013]. Specific information of each dataset is shown in Table 1.

Dataset	Object	#Category	#Training	#Testing
CUB-200-2011	Bird	200	5994	5794
FGVC-Aircraft	Aircraft	100	6667	3333
Stanford Cars	Car	196	8144	8041

Table 1: Introduction to three common fine-grained visual classification datasets.

4.2 Implement Details

In the following experiments, we adopt Inception-V3 [Szegedy *et al.*, 2016] as the backbone network and choose *Mix6e* as feature maps. Attention maps are obtained by 1×1 convolutional operation from feature maps. The weight of attention regularization λ is set to 1.0 and attention dropout factor *p* is set to 0.8, i.e. we randomly drop 20% attention maps. The update rate of each part center β is 0.05.

During training, raw images are first resized into 512×512 then randomly cropped into size 448×448 . We train the models using Stochastic Gradient Descent (SGD) with momentum of 0.9, epoch number of 80, weight decay of 0.00001, and a mini-batch size of 16 on one P100 GPU. The initial learning rate is set to 0.001, with exponential decay of 0.9 after every 2 epochs.

4.3 **Performance Contribution**

As described above, Our WS-BAN mainly consists of bilinear attention pooling, attention regularization, attention dropout, and two-stage refinement. We perform an experiment in CUB-200-2011 dataset and explore how much contribution each component can make, as shown in Table 2. The accuracy of object localization is represented by mIoU (intersection-over-union) of the bounding box with the ground truth object bounding boxes. We can see that they all improve the accuracy of classification and localization a lot.

Attention Pooling	Attention Regularization	Attention Dropout	Refinement	Accuracy(%)	mIOU(%)
				83.7	47.8
\checkmark				84.7	53.5
\checkmark	\checkmark			87.0	55.2
\checkmark	\checkmark	\checkmark		87.5	58.2
✓	✓	√	✓	88.8	58.2

Table 2: Contribution of proposed components in CUB-200-2011 bird dataset. The backbone network is Inception-V3.

4.4 Comparison with State-of-the-art Methods

Classification Results We compare our method with stateof-the-art baselines on above mentioned fine-grained classification datasets. The results are respectively shown in Table 3, Table 4 and Table 5. Our WS-BAN achieves the state-of-art performance on all these fine-grained datasets. In particular, we significantly improve the accuracy compared with the backbone Inception-V3.

Methods	Accuracy(%)
VGG-19 [Simonyan and Zisserman, 2014]	77.8
ResNet-101 [He et al., 2016]	83.5
Inception-V3 [Szegedy et al., 2016]	83.7
PA-CNN [Krause et al., 2015]	82.8
B-CNN [Lin et al., 2015]	84.1
ST-CNN [Jaderberg et al., 2015]	84.1
RA-CNN [Fu et al., 2017]	85.4
MA-CNN [Zheng et al., 2017]	86.5
MAMC [Sun et al., 2018]	86.5
PC [Dubey et al., 2018]	86.9
MPN-COV [Li et al., 2018]	88.7
WS-BAN	88.8

Table 3: Comparison with state-of-the-art methods on CUB-200-2011 testing dataset.

Methods	Accuracy(%)
VGG-19 [Simonyan and Zisserman, 2014]	80.5
ResNet-101 [He et al., 2016]	87.2
Inception-V3 [Szegedy et al., 2016]	87.4
B-CNN [Lin et al., 2015]	84.1
RA-CNN [Fu et al., 2017]	88.4
PC [Dubey et al., 2018]	89.2
MA-CNN [Zheng et al., 2017]	89.9
MPN-COV [Li et al., 2018]	91.4
WS-BAN	92.3

Table 4: Comparison with state-of-the-art methods on FGVC-Aircraft testing dataset.

Object Localization Results The recent method ACoL [Zhang *et al.*, 2018] provided the performances of image-based object localization on CUB-200-2011 bird dataset. To compare with them, we evaluate our method on the same dataset with the same metric, *i.e.* calculating the localization error (failure percentage) of the images whose bounding boxes have less 50% IoU with the ground truth.

The experimental results are shown in Table 6. With the contribution of BAP and attention learning, our method surpasses the state-of-the-art methods by a large margin, which shows that our method can pay attention to object's parts correctly.

Methods	Accuracy(%)
VGG-19 [Simonyan and Zisserman, 2014]	85.7
ResNet-101 [He et al., 2016]	91.2
Inception-V3 [Szegedy et al., 2016]	90.8
RA-CNN [Fu et al., 2017]	92.5
MA-CNN [Zheng et al., 2017]	92.8
PC [Dubey et al., 2018]	92.9
MAMC [Sun et al., 2018]	93.0
MPN-COV [Li et al., 2018]	93.3
WS-BAN	93.6

Table 5: Comparison with state-of-the-art methods on Stanford Cars testing dataset.

Method	Localization Error(%)
GoogLeNet-GAP	59.0
VGGnet-ACoL [Zhang et al., 2018]	54.1
WS-BAN	28.2

Table 6: Object localization error on CUB-200-2011 testing set.

4.5 Effect of Number of Attention Maps

More object's parts usually contribute to better performance. Similar conclusion was made in MA-CNN [Zheng *et al.*, 2017] and ST-CNN [Jaderberg *et al.*, 2015]. We performed experiments on how the number of attention maps affects the final accuracy. Table 7 shows the relation between the number of object's parts, classification accuracy, and mIOU on CUB-200-2011 datasets. We can see, with the increasing of number of object's parts, the object classification accuracy and object localization mIOU also rise. When the number of object's parts reaches to around 64, the performance gradually becomes stable, and the final accuracy reaches to 88.8% and mIOU reaches to 58.2%. Our end-to-end feature pooling model makes it easily to set arbitrary number of object's parts, we can achieve a more accurate result by increasing the number of attention maps.

# Parts	Accuracy(%)	mIoU(%)
4	85.9	53.4
8	87.2	56.1
16	87.6	57.3
32	88.3	57.8
64	88.7	58.1
128	88.8	58.2

Table 7: The effect of number of object's parts evaluated on CUB-200-2011 testing dataset.

4.6 Visualization of Attention Maps

In Fig 5, we compare the attention maps of WS-BAN without and with attention regularization and attention dropout to intuitively observe the effectiveness of weakly supervised attention learning. We set the number of attention maps to 8. a_k indicates k_{th} attention map and S represents the mean attention maps. WS-BAN with attention learning is more accurate in localizing the whole object, and each of their attention maps is activated in the same location of object's parts.

5 Conclusion

In this paper, we propose a novel discriminative part localization and local feature extraction method to solve the fine-

image	S	a1	a ₂	a ₃	a 4	a_5	a_6	a7	a ₈
		-	1. m. 1. 1. m. 1.					#	·
		₩° .		-				2	•
		٣				- 90 1		۴.	• 1 ¹²
X		· S			•				3.

(a) Attention maps generated only by Bilinear Attention Pooling. Without attention regularization and attention dropout, attention maps are sparse and most of then focus on limited object's parts.

image	S	a1	a ₂	a ₃	a_4	a_5	a ₆	a7	a ₈
				ð.,	*			ð.,	đ.,
	0	. Nac.		Ψ.,	ŧ.,		Чед 1	λ.	٠.
	0	* 		*.	•	i Setti		٩.,	¢
	$\mathcal{A}^{(2)}_{\mathcal{A}}$	66 ₁₀ 41)		ŧ.,.,	•	:		¢.	₹ ₆₅

(b) Attention maps generated by WS-BAN. More object's parts are activated and each attention map represents one of the object's parts, such as the head a_4 , upper part a_7 and lower part a_8 of the body.

Figure 5: Visualization of attention maps of bird *Gray Catbird* to demonstrate the effectiveness of weakly supervised attention learning. Blue and green bounding box indicates ground truth and predicted location of object respectively.

grained visual classification problem. By bilinear attention pooling, we represent object by discriminative part feature matrix. Followed by weakly supervised attention learning, including attention regularization and attention dropout, we guide each attention map to focus on one of the object's parts and encourage multiple attention. We finally achieve the state-of-the-art performance in fine-grained visual classification datasets. In the future, we will extend the bilinear attention pooling method to other tasks, such as object detection and object segmentation.

References

- [Dubey *et al.*, 2018] Abhimanyu Dubey, Otkrist Gupta, Pei Guo, Ramesh Raskar, Ryan Farrell, and Nikhil Naik. Pairwise confusion for fine-grained visual classification. In *The European Conference on Computer Vision (ECCV)*, September 2018.
- [Fu et al., 2017] Jianlong Fu, Heliang Zheng, and Tao Mei. Look closer to see better: Recurrent attention convolutional neural network for fine-grained image recognition. In CVPR, pages 4476–4484, 2017.
- [He and Peng, 2017] Xiangteng He and Yuxin Peng. Weakly supervised learning of part selection model with spatial constraints for fine-grained image classification. In *Proceedings of the Thirty-First AAAI Conference on Artificial*

Intelligence, February 4-9, 2017, San Francisco, California, USA., pages 4075–4081, 2017.

- [He *et al.*, 2016] Kaiming He, Xiangyu Zhang, Shaoqing Ren, and Jian Sun. Deep residual learning for image recognition. In *CVPR*, pages 770–778. IEEE Computer Society, 2016.
- [Hu et al., 2018] Tao Hu, Honggang Qi, Jizheng Xu, and Qingming Huang. Facial landmarks detection by selfiterative regression based landmarks-attention network. In AAAI. AAAI Press, 2018.
- [Jaderberg *et al.*, 2015] Max Jaderberg, Karen Simonyan, Andrew Zisserman, and Koray Kavukcuoglu. Spatial transformer networks. In *NIPS*, pages 2017–2025, 2015.
- [Krause et al., 2013] Jonathan Krause, Michael Stark, Jia Deng, and Li Fei-Fei. 3d object representations for finegrained categorization. *ICCVW*, pages 554–561, 2013.
- [Krause et al., 2015] Jonathan Krause, Hailin Jin, Jianchao Yang, and Fei-Fei Li. Fine-grained recognition without part annotations. In *IEEE Conference on Computer Vision* and Pattern Recognition, CVPR 2015, Boston, MA, USA, June 7-12, 2015, pages 5546–5555, 2015.
- [Li et al., 2018] Peihua Li, Jiangtao Xie, Qilong Wang, and Zilin Gao. Towards faster training of global covariance pooling networks by iterative matrix square root normalization. In 2018 IEEE Conference on Computer Vision and Pattern Recognition, CVPR 2018, Salt Lake City, UT, USA, June 18-22, 2018, pages 947–955, 2018.
- [Lin et al., 2015] Tsung-Yu Lin, Aruni RoyChowdhury, and Subhransu Maji. Bilinear cnn models for fine-grained visual recognition. *ICCV*, pages 1449–1457, 2015.
- [Maji *et al.*, 2013] S. Maji, J. Kannala, E. Rahtu, M. Blaschko, and A. Vedaldi. Fine-grained visual classification of aircraft. Technical report, 2013.
- [Perronnin *et al.*, 2010] Florent Perronnin, Jorge Sánchez, and Thomas Mensink. Improving the fisher kernel for large-scale image classification. In *ECCV (4)*, volume 6314 of *Lecture Notes in Computer Science*, pages 143– 156. Springer, 2010.
- [Russakovsky et al., 2015] Olga Russakovsky, Jia Deng, Hao Su, Jonathan Krause, Sanjeev Satheesh, Sean Ma, Zhiheng Huang, Andrej Karpathy, Aditya Khosla, Michael S. Bernstein, Alexander C. Berg, and Li Fei-Fei. Imagenet large scale visual recognition challenge. *IJCV*, 115:211–252, 2015.
- [Simonyan and Zisserman, 2014] Karen Simonyan and Andrew Zisserman. Very deep convolutional networks for large-scale image recognition. *CoRR*, abs/1409.1556, 2014.
- [Srivastava *et al.*, 2014] Nitish Srivastava, Geoffrey E. Hinton, Alex Krizhevsky, Ilya Sutskever, and Ruslan Salakhutdinov. Dropout: a simple way to prevent neural networks from overfitting. *Journal of Machine Learning Research*, 15(1):1929–1958, 2014.

- [Sun et al., 2018] Ming Sun, Yuchen Yuan, Feng Zhou, and Errui Ding. Multi-attention multi-class constraint for finegrained image recognition. In ECCV, pages 834–850, 2018.
- [Szegedy et al., 2016] Christian Szegedy, Vincent Vanhoucke, Sergey Ioffe, Jonathon Shlens, and Zbigniew Wojna. Rethinking the inception architecture for computer vision. CVPR, pages 2818–2826, 2016.
- [Wah et al., 2011] C. Wah, S. Branson, P. Welinder, P. Perona, and S. Belongie. The Caltech-UCSD Birds-200-2011 Dataset. Technical Report CNS-TR-2011-001, California Institute of Technology, 2011.
- [Wang et al., 2017] Fei Wang, Mengqing Jiang, Chen Qian, Shuo Yang, Cheng Li, Honggang Zhang, Xiaogang Wang, and Xiaoou Tang. Residual attention network for image classification. In CVPR, pages 6450–6458. IEEE Computer Society, 2017.
- [Wang et al., 2018] Qiang Wang, Zhu Teng, Junliang Xing, Jin Gao, Weiming Hu, and Stephen J. Maybank. Learning attentions: Residual attentional siamese network for high performance online visual tracking. In 2018 IEEE Conference on Computer Vision and Pattern Recognition, CVPR 2018, Salt Lake City, UT, USA, June 18-22, 2018, pages 4854–4863, 2018.
- [Wen *et al.*, 2016] Yandong Wen, Kaipeng Zhang, Zhifeng Li, and Yu Qiao. A discriminative feature learning approach for deep face recognition. In *ECCV* (7), volume 9911 of *Lecture Notes in Computer Science*, pages 499–515. Springer, 2016.
- [Zhang et al., 2016a] Jianming Zhang, Zhe L. Lin, Jonathan Brandt, Xiaohui Shen, and Stan Sclaroff. Top-down neural attention by excitation backprop. *IJCV*, pages 1–19, 2016.
- [Zhang et al., 2016b] Xiaopeng Zhang, Hongkai Xiong, Wengang Zhou, Weiyao Lin, and Qi Tian. Picking deep filter responses for fine-grained image recognition. CVPR, pages 1134–1142, 2016.
- [Zhang *et al.*, 2018] Xiaolin Zhang, Yunchao Wei, Jiashi Feng, Yi Yang, and Thomas S. Huang. Adversarial complementary learning for weakly supervised object localization. In *The IEEE Conference on Computer Vision and Pattern Recognition (CVPR)*, June 2018.
- [Zheng *et al.*, 2017] Heliang Zheng, Jianlong Fu, Tao Mei, and Jiebo Luo. Learning multi-attention convolutional neural network for fine-grained image recognition. In *ICCV*, pages 5219–5227, 2017.
- [Zhou et al., 2016] Bolei Zhou, Aditya Khosla, Àgata Lapedriza, Aude Oliva, and Antonio Torralba. Learning deep features for discriminative localization. In CVPR, pages 2921–2929. IEEE Computer Society, 2016.
- [Zhou, 2018] Zhi-Hua Zhou. A brief introduction to weakly supervised learning. *National Science Review*, 5(1):44–53, 2018.