# Dynamic phase transition properties of kinetic Ising model in the presence of additive white noise

Yusuf Yüksel\*

Department of Physics, Dokuz Eylül University, Kaynaklar Campus, TR-35160 Izmir, Turkey

(Dated: March 4, 2022)

# Abstract

Using Monte Carlo simulations based on the Metropolis algorithm, we investigate the dynamic phase transition properties of kinetic Ising model driven by a sinusoidally oscillating magnetic field in the presence of additive white noise. We calculate equilibrium and dynamic properties such as the temperature dependence of average magnetization and magnetic specific heat, as well as the period dependence of dynamic order parameter and scaled variance. After determining the critical period at which order-disorder transition takes place, we perform finite size scaling analysis to extract the exponent ratios, and discuss the variation of these properties in the presence of noisy magnetic field. As a general result, we show that for a noisy system, DPT does not fall into a universality class of the conventional dynamic (and also equilibrium) universality class of the Ising model.

PACS numbers: 05.10.Ln, 75.30.Kz, 75.40.-s

Keywords: Dynmaic phase transition, Ising model, Monte Carlo, white noise

<sup>\*</sup>Electronic address: yusuf.yuksel@deu.edu.tr

## I. INTRODUCTION

Dynamic phase transition (DPT) properties of kinetic Ising model have been investigated in detail during the past three decades [1-3]. Up to now, comprehensive theoretical efforts clarified several aspects of DPT. For instance, fluctuations of dynamic order parameter and energy in kinetic Ising model have been found to exhibit a singularity behavior at the transition temperature in the presence of oscillating magnetic fields [4–6]. For large field amplitude and small lattice size, the system may exhibit a stochastic resonance behavior [7, 8] accompanied with a discontinuous transition observed in the thermal variation of the order parameter [9]. Besides, the studies regarding the dynamic hysteresis process of kinetic Ising model [3, 10] revealed that a dynamic symmetry breaking originates as a consequence of a competition between two time scales namely, the period of the dynamic order parameter and the relaxation time of the system resulting in a DPT between dynamically ordered and dynamically disordered phases. For a given field period P, the relaxation time depends on the several system parameters such as the temperature T, the magnetic field amplitude  $h_0$ , and the exchange interactions acting in the system. In several works, modified versions of the problem such as the kinetic Ising model with next-nearest neighbor interactions [11], kinetic Blume-Capel (BC) model [12], as well as site and bond diluted systems [13, 14] have been handled.

On the other hand, for a Co(4Å)/Pt(7Å) multilayer system with strong perpendicular anisotropy, an example of DPT has been observed by Robb et al. [15]. Besides, very recently, DPT has also been experimentally observed for uniaxial ferromagnetic films by Berger et al. [16] and Riego et al. [17]. The experimental results reported in Ref. [17] have also been verified by Ref.[18] using numerical and theoretical tools. Moreover, regarding the universality class of the DPT observed in kinetic Ising model, two (2D) [19–25] and three (3D) [26, 27] dimensional models have been widely investigated, and it has been concluded that the critical exponents of the kinetic Ising system belongs to the same universality class of the equilibrium model.

Although the kinetic Ising model has been widely investigated in the literature, very few works have paid attention on the effect of randomness on the DPT properties of the model. Among them, Acharyya [28] studied the kinetic Ising model in the presence of a randomly varying (in time but uniform in space) magnetic field. For this system, ordered phase disappears with increasing randomness whereas for small random fields, the system remains in a dynamic asymmetric (ordered) phase. In the presence of a rectangular random field distribution, the same author reported the existence of a tricritical point at T = 0[29]. Haussman and Ruján [30] investigated a kinetic Ising ferromagnet in the presence of a fast switching, random external field which was realized according to a bimodal type of random field distribution. They found a novel type of first order phase transition in their system which was related to dynamic freezing. The fourth order cumulant (i.e. the Binder cumulant) and dynamic magnetization-reversal transition analysis of kinetic Ising system in the presence of pulsed magnetic fields have been studied by Chatterjee and Chakrabarti [31] where they found that the transition to fall in a mean-field-like universality class. Meanwhile, Crokidakis [32, 33] studied the random field kinetic Ising model where the local magnetic fields change sign randomly with time where the type of the random field is selected to be a double Gaussian type. According to his results, 2D system exhibits continuous (discontinuous) phase transition for a bimodal (double Gaussian) random field whereas the transition for the 3D system becomes discontinuous for a bimodal field distribution with large field values.

Apart from these, very recently Akinci [34] modeled a kinetic Ising system in the presence of both periodic and randomly fluctuating magnetic fields. As a source of randomness, the author considered the Gaussian white noise. Effect of the white noise on the DPT properties of the system has been investigated, and it has been shown that there exists a white noise induced DPT in the system. Indeed, we encounter the noise (such as paper crumpling) in our every day life, mostly as an unwanted effect. It can also be observed in several ubiquitous systems including rotary motion of biological bacteria populations [35–37], voltage fluctuations across the resistance of electrical circuits [38], seismic activity during earthquakes [39], and magnetization flips [40], as well as random motion of magnetic domain walls [41] of magnetic systems. Depending on the nature of the noise (additive or multiplicative), effect of the noise on a particular property of a system may not always be of destructive kind but it may also play a constructive role. Such behavior manifests itself as noise induced ordering and disordering transitions and reentrant phenomena in stochastic systems [42-50]. To the best of our knowledge, there does not exist any work regarding the DPT properties of kinetic Ising model in the presence of noise. Therefore, it would be interesting to pursuit the answer for the question if there is any dynamic phase transition in the kinetic Ising system in the presence of both periodic and noisy magnetic fields. For this aim, in addition to the conventional time dependent periodic part of the external magnetic field, we also consider the additive white noise acting on the lattice sites of the system. For this aim the paper is organized as follows: In Sec. II, we present out model. The results and related discussions are given in Sec. III. Finally, Sec. IV is devoted to our concluding remarks.

## **II. MODEL AND SIMULATION DETAILS**

In this work, we consider a kinetic Ising model defined on a square lattice with lattice coordination number q = 4. The following Hamiltonian defines the dynamic behavior of the system

$$\mathcal{H} = -J \sum_{\langle i,j \rangle} S_i S_j - h(t) \sum_i S_i, \tag{1}$$

where the first term denotes the ferromagnetic (J > 0) exchange between nearest neighbor spins and the last summation which stands for the Zeeman energy contribution is carried over all the lattice sites. Within the framework of the Monte Carlo simulation method, the system defined by Eq. (1) can be handled by several local spin update schemes such as

$$W(S_i \to -S_i) = \frac{\exp(-\beta \Delta E_T)}{1 + \exp(-\beta \Delta E_T)}, \quad \text{(Glauber)}$$
$$W(S_i \to -S_i) = \frac{1}{1 + \exp(\beta \Delta E_J)} \frac{1}{1 + \exp(\beta \Delta E_H)}, \quad \text{(Soft Glauber)}$$
$$W(S_i \to -S_i) = \text{Min} \left[1, \exp(-\beta \Delta E_T)\right]. \quad \text{(Metropolis)} \tag{2}$$

where  $\Delta E_T = \Delta E_J + \Delta E_H$  is the local energy variation after flipping the spin  $S_i$  at the site *i*. In the present work, Eq. (1) has been treated by Metropolis Monte Carlo scheme [51] with periodic boundary conditions on a  $L \times L$  square lattice. The time dependent magnetic field acting on the site *i* is given by

$$h(t) = h_0 \cos(\omega t) + h_r, \tag{3}$$

where  $h_0$  and  $\omega$  respectively correspond to the amplitude and the angular frequency of the periodic magnetic field, and  $h_r$  is a random magnetic field which can be called as the additive Gaussian white noise. At each time step of the simulation, a random value  $h_r$  is drawn from the following normal probability distribution

$$P(h_r) = \frac{1}{\sqrt{2\pi\sigma^2}} \exp(-h_r^2/2\sigma^2), \qquad (4)$$

where  $\sigma$  is the width of the random field distribution. The simulation procedure can be outlined as follows: At first, we start by a random configuration of spins, and randomly visit the lattice sites (random sweeping) in one Monte Carlo step per spin (MCSS). The period  $P = 2\pi/\omega$  of the periodic part of the external field is defined in terms of MCSS. For the thermal variation of magnetic properties, the simulations run over 2000 periods of the external field cycle where 50% of them were discarded for thermalization. On the other hand, for the calculations performed at constant temperature, our simulations have been carried out over  $2 \times 10^5$  field periods where 10% of them have been discarded to allow the system to reach equilibrium. Once the value of  $h_r$  is assigned at a given simulation time, each spin on the lattice interacts with this noisy magnetic field during one complete sweep of the lattice sites in one MCSS. During the simulation for a particular process, we have monitored a variety of quantities such as

• the time series of the magnetization

$$m(t) = \frac{1}{L^2} \sum_{i=1}^{L^2} S_i,$$
(5)

• the averaged magnetization M(T) and specific heat C(T),

$$M(T) = \langle m(t) \rangle, \quad C(T) = \frac{\partial \langle \mathcal{H} \rangle}{\partial T},$$
 (6)

• dynamic order parameter which can be defined as time averaged magnetization over the  $k^{th}$  cycle of the periodic magnetic field,

$$Q_k = \frac{1}{P} \int_{(k-1)P}^{kP} m(t)dt,$$
(7)

• period average of the dynamic order parameter

$$\langle |Q|\rangle_L = \frac{1}{N_k} \sum_{k=1}^{N_k} |Q_k|,\tag{8}$$

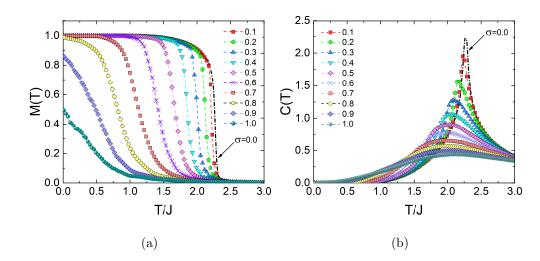
where  $N_k$  is the number of the complete cycles of the periodic field.

• We have also calculated the scaled variance, and the fourth order cumulant (i.e. Binder cumulant) corresponding to the dynamic order parameter Q which are respectively defined as

$$\chi_L^Q = L^2 [\langle Q^2 \rangle_L - \langle |Q| \rangle_L^2], \tag{9}$$

$$U_L = 1 - \frac{\langle Q^4 \rangle_L}{3 \langle Q^2 \rangle_L^2}.$$
(10)

We have calculated the relations given between Eqs. (3)-(10) for several lattice sites ranging from L = 64 to L = 256. The fixed temperature simulations have been performed at a temperature  $T = 0.8T_c$  where  $T_c \approx 2.269$  is the transition temperature of the equilibrium 2D Ising model on a square lattice. In order to investigate the DPT properties, we have also fixed the field amplitude as  $h_0 = 0.3J$  for convention [7]. We also set  $k_B = 1$  throughout the work.



#### III. RESULTS AND DISCUSSION

FIG. 1: (Color online) Thermal dependence of (a) magnetization per spin (b) magnetic specific heat of a square lattice with linear lattice size L = 128 as a function of white noise distribution width  $\sigma$  in the absence of external magnetic field. The dashed dotted data correspond to  $\sigma = 0.0$ case

Let us start our discussion by investigating the effect of noisy magnetic field on the thermal and magnetic properties of the equilibrium version of the present system ( $h_0 = 0.0$ ). In Fig. 1, we plot the temperature dependence of magnetization M(T) and specific heat C(T) for a square lattice with L = 128, corresponding to a variety of values of the randomness parameter  $\sigma$ . Here,  $\sigma = 0.0$  case (the dashed curve) corresponds to equilibrium 2D Ising model where the magnetization reduces to zero in the vicinity of the transition temperature  $T_c$ , and the magnetic specific heat exhibits a sharp cusp. It is well known that this model undergoes a continuous phase transition [52]. However, as the randomness takes place with increasing  $\sigma$ , the magnetization decreases from its saturation value to zero at gradually lower temperature region. Indeed, for moderate  $\sigma$  values, it is clear from Fig.1 that the system does not exhibit critical behavior since the C(T) peak becomes rounded for large  $\sigma$ . Hence, we can conclude from this figure that the equilibrium Ising model in the presence of additive white noise does not exhibit conventional order-disorder transitions with increasing randomness.

Next, we discuss the DPT properties in the presence of additive white noise. For this aim, defining the half-period parameter  $t_{1/2} = 0.5P$  is a convenient selection in the literature. To out knowledge, DPT properties of kinetic Ising system in the presence of sinusoidally oscillating magnetic field have not been investigated using Metropolis scheme. Hence, in Fig. 2, we present our results for a square lattice in the absence of white noise. In Fig. 2a, we present the dynamic order parameter defined by Eq. (7) as a function of several successive cycles of the external field. The behavior of the order parameter Q as a function of magnetic field period is qualitatively the same as that observed in the time series of magnetization m(t) plotted at different temperature values for equilibrium system. From Fig. 2a, we see that for high frequency  $(t_{1/2} = 10)$ , the magnetization weakly oscillates around the saturation magnetization whereas for low frequency  $(t_{1/2} = 200)$ , it fluctuates around zero. For a critical frequency value, large fluctuations with highly stochastic nature originate. From this, one can see that the system exhibits a frequency (or period) induced dynamic phase transition. In order to obtain further information about this DPT behavior, we present the dependence of the order parameter  $\langle |Q| \rangle_L$ , and the scaled variance  $\chi^Q_L$  as a function of the half period  $t_{1/2}$  in Fig. 2b and 2c, respectively. By keeping in mind the pronounced finite size effects, it is apparent that  $\langle |Q| \rangle_L$  evolves from saturation value to zero with increasing  $t_{1/2}$ . In addition to this,  $\chi_L^Q$  plotted for large system sizes such as L = 256exhibits a prominent peak around the critical value  $t_{1/2}^c$ .

In order to precisely measure the critical value  $t_{1/2}^c$ , we have calculated the Binder cumulant  $U_L$  within a narrow region of the half period such as  $80 \le t_{1/2} \le 100$ . The results

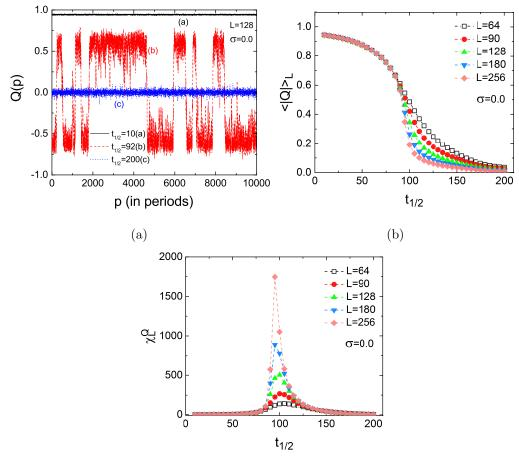




FIG. 2: (Color online) (a) Time series of the order parameter Q for L = 128 and  $\sigma = 0.0$ . In (b) and (c), we present  $\langle |Q| \rangle_L$  and  $\chi_L^Q$  as a function of half period  $t_{1/2}$  for  $\sigma = 0.0$  for various system sizes. Each figure has been plotted for  $h_0 = 0.3J$  and  $T = 0.8T_c$ .

are displayed in Fig. 3a from which we observe a perfect intersection of  $U_L$  curves corresponding to different values of linear lattice size L. Our numerical data yield  $U_L^* = 0.61$  and  $t_{1/2}^c = 92$ . Note that the value  $t_{1/2} = 95$  at which  $\chi_L^Q$  diverges does not coincide with the value obtained from Binder cumulant analysis. We also underline that our estimated value  $U_L^* = 0.61$  for the kinetic Ising model can be compared to that obtained for the equilibrium model  $U_L^c = 0.61069$  [53]. The critical period value  $P_c = 2t_{1/2} = 184$  is a new value in the literature. Using the scaling relations for the dynamic order parameter and scaled variance [20],

$$\langle |Q| \rangle_L \propto L^{-\beta/\nu},$$
 (11)

$$\chi_L^Q \propto L^{\gamma/\nu},\tag{12}$$

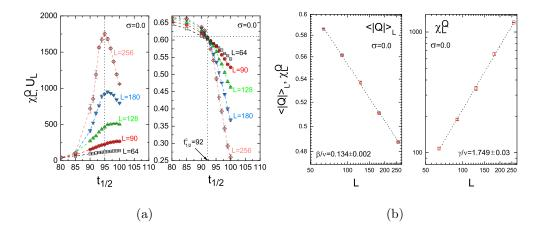


FIG. 3: (Color online) (a) Half period  $t_{1/2}$  dependence of scaled variance  $\chi_L^Q$  and Binder cumulant  $U_L$  for  $\sigma = 0.0$ .  $\chi_L^Q$  is maximized at  $t_{1/2} = 95$ . Binder cumulant curves intersect each other at  $t_{1/2}^c = 92$ . The horizontal dotted line corresponds to  $U_L^c = 0.61069$  [53] for Ising model. (b) Log-log plots regarding the estimated critical exponents of dynamic order parameter  $\langle |Q| \rangle_L$  and scaled variance  $\chi_L^Q$  as functions of L at  $t_{1/2} = 92$ . The dotted lines denote the fitting result. Note that the error bars are smaller than the data symbols.

we have also extracted the critical exponent ratios  $\beta/\nu$  and  $\gamma/\nu$  at  $P_c = 2t_{1/2} = 184$ . The obtained results have been shown in Fig. 3b. Our estimate for the exponent ratios  $\beta/\nu = 0.134$ , and  $\gamma/\nu = 1.749$  are clearly very close to those obtained for the equilibrium counterpart of the 2D Ising model [52]. Combining our results in the following scaling [25] relation we get

$$2(\beta/\nu) + \gamma/\nu = 2.018 \approx d. \tag{13}$$

Based on the above discussions, we can clearly say that DPT observed in the present system in the absence of white noise falls into the same universality class with its equilibrium counterpart. The critical values obtained in the present analysis have been presented in the Table I along with the results of the previous works.

In order to investigate the influence of the additive white noise on the DPT properties of the kinetic Ising model, we have plotted in Fig. 4 the variation of dynamic order parameter  $\langle |Q| \rangle_L$ , and the scaled variance  $\chi_L^Q$  as functions of the noise parameter  $\sigma$  for a square lattice with L = 256, and half period value  $t_{1/2} = 50$ . The simulated random field distributions within  $0.0 \leq \sigma \leq 0.3$  are also depicted in this figure. One can clearly deduce from Fig. 4b that the order parameter  $\langle |Q| \rangle_L$  evolves from unity to zero with increasing randomness.

TABLE I: Comparison of critical properties of kinetic Ising model obtained by a variety of works and those obtained in the present work. The abbreviated algorithm names respectively denote soft Glauber (SGL.), Glauber (GL.), and Metropolis (MPL.)

Reference	[15]	[19]	[20]	[21]	[22]	[23]	[24]	[26]	Present Work
h(t)	sawtooth	sine	square	square	square	square	sine	square	sine
lattice $(q)$	4	4	4	6 (tria.)	4	4	4	6 (SC)	4
algorithm	GL	GL.	SGL.	MPL.	GL.	GL.	GL.	-	MPL.
$P_c$ (MCSS)	493	256	290	284	137	140	-	121	184
eta/ u	-	0.11	0.144	0.143	0.126	0.126	0.11	0.51	0.134
$\gamma/\nu~(t^c_{1/2})$	-	1.84	1.77	1.77	-	1.74	-	-	-
$\gamma/\nu~(\chi^{peak})$	-	1.84	1.79	1.75	1.74	1.78	1.84	1.96	1.75

Besides, the variance  $\chi_L^Q$  passes through a sharp maximum at a critical randomness  $\sigma_c$ . Evolution of Q as a function of field period P also supports the possible presence of disorder induced phase transition in the system. However, there is a distinction which shows itself for large randomness such as  $\sigma = 0.3$  where Q(p) randomly oscillates between states  $\pm 1$ . The snapshots of the system corresponding to  $\sigma$  values given in Fig. 4c have been presented in Fig. 5. Fig. 5a shows that in the presence of weak randomness such as  $\sigma = 0.1$ , the system exhibits a long range order where the great majority of the spins pointing in the spin- $\uparrow$ direction. Form Fig. 5b, we see that large domains of the same oriented spins are formed for moderate values of  $\sigma$ . According Fig. 5c, although the dynamic order parameter tends to zero for large randomness, instead of nucleated droplets, we observe large domains of spins, hence a short range order originates in the system. Due to these large fluctuations and strong stochastic behavior for large randomness, we will restrict our subsequent investigations to weak noise case.

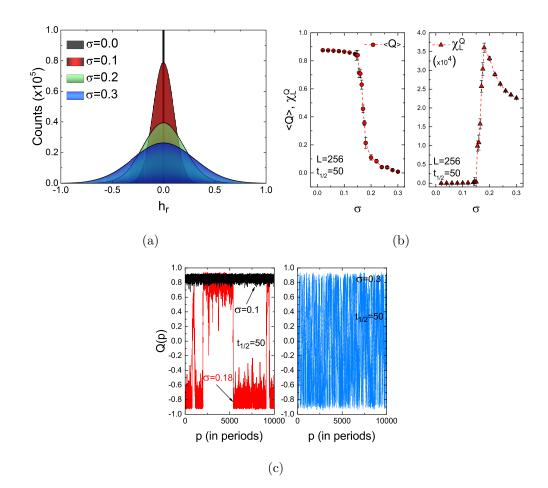


FIG. 4: (Color online) (a) Simulated distribution of Gaussian white noise corresponding to various  $\sigma$  values. (b) Variation of  $\langle Q \rangle$  and  $\chi_L^Q$  as functions of distribution width  $\sigma$  for L = 256 and  $t_{1/2} = 50$ . (c) Time series of the order parameter Q for L = 256 and  $t_{1/2} = 50$  with  $\sigma = 0.1$ , 0.18, and 0.3.

In Figs.(6)-(8), we investigate the variation of DPT properties of the kinetic Ising model in the presence of a weak white noise such as  $\sigma = 0.1$ . In Fig. 6, in order to compare the dynamics of the system, we plot the time series of the magnetization m(t) as a function of time (in terms of MCSS) for  $\sigma = 0.0$  (without-noise) and  $\sigma = 0.1$  (without-noise) cases, respectively. It is clear from Fig. 6 that the noisy input (h(t)) causes a noisy response (m(t))in the system.

In Fig. 7, we further analyze the influence of  $\sigma$  on the time series of the order parameter Q (Eq. 7), as well as on the half-period  $t_{1/2}$  dependence of dynamic quantities  $\langle |Q| \rangle_L$  and  $\chi_L^Q$ . From Fig. 7a, it seems that a DPT in the presence of noisy input field ( $\sigma = 0.1$ ) may take place between dynamically ordered and dynamically disordered phases. According to

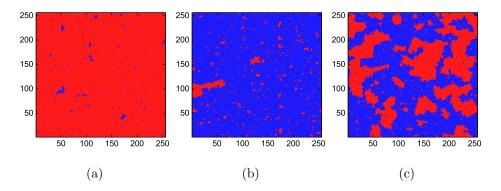


FIG. 5: (Color online) Snapshots of the kinetic Ising model with L = 256 and  $t_{1/2} = 50$  in the presence of additive white noise. The amount of randomness is determined by the Gaussian width  $\sigma$ : (a)  $\sigma = 0.1$ , (b)  $\sigma = 0.18$ , (c)  $\sigma = 0.3$ . Red and blue regions respectively denote spin- $\uparrow$  (+1), and spin- $\downarrow$  (-1) states.

Figs. 7b and 7c,  $\langle |Q| \rangle_L$  evolves from saturation value to zero with increasing  $t_{1/2}$  whereas  $\chi_L^Q$  exhibits a divergent behavior around the critical half period value.

In order to clarify whether the results presented in Fig. 7 indicate a true dynamic phase transition or not, we have performed finite size scaling analysis given by Eqs. (11) and (12) when the noise parameter is selected as  $\sigma = 0.1$ . The results are given in Fig. 8. From this figure, we can observe that  $\chi_L^Q$  curves exhibit size dependent maximum, i.e. a divergent behavior around  $t_{1/2}^c$ . Regarding the Binder cumulant analysis, as a consequence of possible correction-to-scaling effects [19], and the large fluctuations due to the presence of noisy magnetic field, we can not identify a distinct intersection point  $U_L^*$  for different L. Hence, we have estimated the location of the intersection by examining and crossing the successive couples of  $U_L$  curves with different L values such as  $U_{256}$  with  $U_{180}$ , and  $U_{180}$  with  $U_{128}$ , and so on. Averaging over the obtained values, we roughly estimate the location of critical half period as  $t_{1/2}^c = 73$ . Using this value, as well as the value obtained from the peak value of  $\chi_L^Q$ , we estimate the critical exponents as  $\beta/\nu = 0.047$ ,  $\gamma/\nu(t_{1/2}^c) = 2.201$ , and  $\gamma/\nu(peak) = 2.196$  for the kinetic Ising model in the presence of white noise with  $\sigma = 0.1$ . These results are displayed in Fig. 8. Since the obtained critical exponent values are definitely different from those obtained for clean system (i.e. in the absence of noise), we can conclude that even in the presence of weak randomness, DPT observed in the system does not fall into a universality class of the conventional kinetic (and also equilibrium) Ising model.

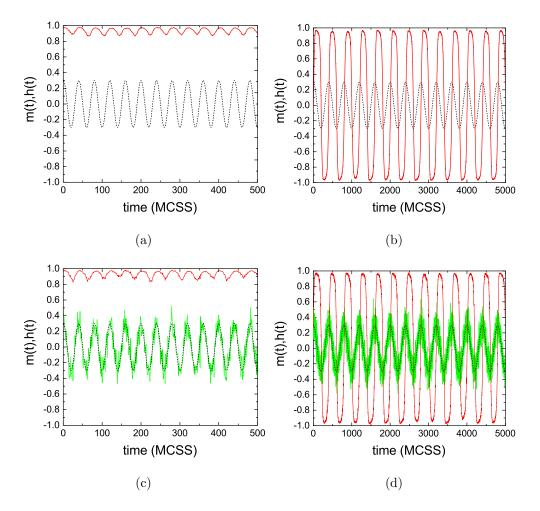


FIG. 6: (Color online) Time series of instantaneous magnetization m(t), and magnetic field h(t) for  $h_0 = 0.3J$  and L = 128 where the time is defined in units of MCSS. Simulation parameters are as follows: (a)  $t_{1/2} = 20$ ,  $\sigma = 0.0$ ; (b)  $t_{1/2} = 200$ ,  $\sigma = 0.0$ ; (c)  $t_{1/2} = 20$ ,  $\sigma = 0.1$ ; (a)  $t_{1/2} = 200$ ,  $\sigma = 0.1$ . Green signal is the noisy magnetic field with  $\sigma = 0.1$ .

# IV. CONCLUSIONS

In conclusion, we have performed Monte Carlo simulations for the investigation of dynamic phase transition properties of 2D kinetic Ising model in the presence of additive white noise. As a starting point of our discussions, we have investigated the equilibrium properties ( $h_0 = 0.0$ ) in the presence of noisy magnetic field, and we found that equilibrium Ising model in the presence of additive white noise does not exhibit conventional order-disorder transitions with increasing randomness. Regarding the dynamic phase transition behavior, we performed finite size scaling analysis in the absence of noise, and we obtained the critical period  $P_c = 184$ , and critical exponents  $\beta/\nu = 0.134$ , and  $\gamma/\nu = 1.749$ . These results mean

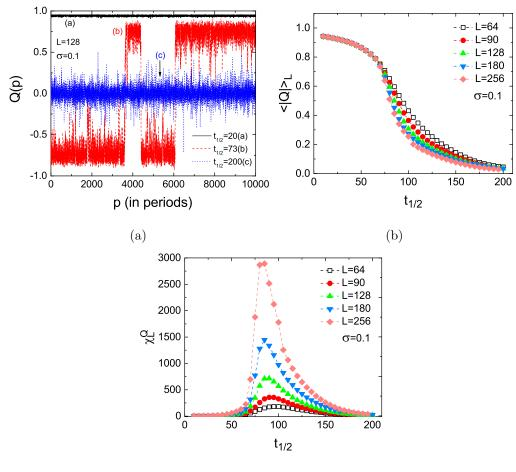




FIG. 7: (Color online) (a) Time series of the order parameter Q for L = 128 and  $\sigma = 0.1$ . In (b) and (c), we present  $\langle |Q| \rangle$  and  $\chi_L^Q$  as a function of half period  $t_{1/2}$  for  $\sigma = 0.1$  for various system sizes. Each figure has been plotted for  $h_0 = 0.3J$  and  $T = 0.8T_c$ .

that the DPT of kinetic Ising model driven by a sinusoidally oscillating magnetic field in the absence of white noise is in the same universality class with its equilibrium counterpart

On the other hand, in the presence of a weak noise such as  $\sigma = 0.1$ , the obtained critical exponents  $\beta/\nu = 0.047$ ,  $\gamma/\nu(t_{1/2}^c) = 2.201$ , and  $\gamma/\nu(peak) = 2.196$  indicate that the DPT observed in the system does not fall into a universality class of the conventional dynamic (and also equilibrium) universality class of the Ising model.

We hope that the results presented in this work stimulates further interest in research of the DPT in stochastic systems.

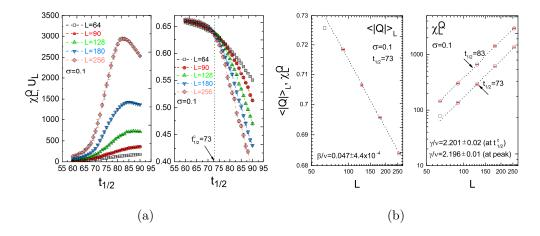


FIG. 8: (Color online) (a) Half period  $t_{1/2}$  dependence of scaled variance  $\chi_L^Q$  and Binder cumulant  $U_L$  for  $\sigma = 0.1$ .  $\chi_L^Q$  is maximized at  $t_{1/2} = 83$ . Binder cumulant curves intersect each other at  $t_{1/2}^c = 73$ . The horizontal dotted line corresponds to  $U_L^c = 0.61069$  [53] for Ising model with  $\sigma = 0.0$ . (b) Log-log plots regarding the estimated critical exponents of dynamic order parameter  $\langle |Q| \rangle$  and scaled variance  $\chi_L^Q$  as functions of L at  $t_{1/2} = 83$  (peak of the variance) and  $t_{1/2} = 73$  (Binder cumulant intersection). The dotted lines denote the fitting result. Note that the error bars are smaller than the data symbols.

## Acknowledgements

The numerical calculations reported in this paper were performed at TUBITAK ULAK-BIM High Performance and Grid Computing Center (TR-Grid e-Infrastructure).

- T. Tomé and M. J. de Oliveira, Dynamic phase transition in the kinetic Ising model under a time-dependent oscillating field, Phys. Rev. A 41, 4251 (1990).
- [2] W. S. Lo and Robert A. Pelcovits, Ising model in a time-dependent magnetic field, Phys. Rev. A 42, 7471 (1990).
- [3] B. K. Chakrabarti and M. Acharyya, Dynamic transitions and hysteresis, 71, 847 (1999).
- [4] M. Acharyya, Nonequilibrium-phase transition and specific-heat singularity in the kinetic Ising model: a Monte Carlo study, Physica A 235, 469 (1997).
- [5] M. Acharyya, Nonequilibrium phase transition in the kinetic Ising model: Divergences of fluctuations and responses near the transition point, Phys. Rev. E 56, 1234 (1997).

- [6] M. Acharyya, Nonequilibrium phase transition in the kinetic Ising model: Critical slowing down and the specific-heat singularity, Phys. Rev. E 56, 2407 (1997).
- [7] S. W. Sides and P. A. Rikvold, Hysteresis loop areas in kinetic Ising models: Effects of the switching mechanism, J. Appl. Phys. 83, 6494 (1998).
- [8] S. W. Sides, P. A. Rikvold, and M. A. Novotny, Stochastic hysteresis and resonance in a kinetic Ising system, Phys. Rev. E 57, 6512 (1998).
- [9] M. Acharyya, Nonequilibrium phase transition in the kinetic Ising model: Existence of a tricritical point and stochastic resonance, Phys. Rev. E 59, 218 (1999).
- [10] M. Acharyya, Comparison of mean-field and Monte Carlo approaches to dynamic hysteresis in Ising ferromagnets, Physica A 253, 199 (1998).
- [11] W. D.Baez and T. Datta, Effect of next-nearest neighbor interactions on the dynamic order parameter of the Kinetic Ising model in an oscillating field, Phys. Proc. 4, 15 (2010).
- [12] E. Vatansever and N. G. Fytas, Dynamic phase transition of the Blume-Capel model in an oscillating magnetic field, Phys. Rev. E 97, 012122 (2018).
- [13] S. Chattopadhyay and S. B. Santra, Disorder induced hysteresis in diluted kinetic Ising model, J. Phys. Conf. Ser. 759, 012011 (2016).
- [14] E. Vatansever and N. G. Fytas, Dynamic phase transitions in the presence of quenched randomness, Phys. Rev. E 97, 062146 (2018).
- [15] D. T. Robb, Y. H. Xu, O. Hellwig, J. McCord, and A. Berger, Evidence for a dynamic phase transition in [Co/Pt]<sub>3</sub> magnetic multilayers, M. A. Novotny, and P. A. Rikvold, Phys. Rev. B 78, 134422 (2008).
- [16] A. Berger, O. Idigoras and P. Vavassori, Transient Behavior of the Dynamically Ordered Phase in Uniaxial Cobalt Films, Phys. Rev. Lett. 111, 190602 (2013).
- [17] P. Riego, P. Vavassori, and A. Berger, Metamagnetic Anomalies near Dynamic Phase Transitions, Phys. Rev. Lett. 118, 117202 (2017).
- [18] Gloria M. Buendía and P. A. Rikvold, Fluctuations in a model ferromagnetic film driven by a slowly oscillating field with a constant bias, Phys. Rev. B 96, 134306 (2017).
- [19] S. W. Sides, P. A. Rikvold, and M. A. Novotny, Kinetic Ising Model in an Oscillating Field: Finite-Size Scaling at the Dynamic Phase Transition, Phys. Rev. Lett. 81, 834 (1998).
- [20] G. M. Buendía and P. A. Rikvold, Dynamic phase transition in the two-dimensional kinetic Ising model in an oscillating field: Universality with respect to the stochastic dynamics, Phys.

Rev. E 78, 051108 (2008).

- [21] E. Vatansever, Dynamically order-disorder transition in triangular lattice driven by a time dependent magnetic field, arXiv:1706.03351.
- [22] D. T. Robb, P. A. Rikvold, A. Berger, and M. A. Novotny, Conjugate field and fluctuationdissipation relation for the dynamic phase transition in the two-dimensional kinetic Ising model, Phys. Rev. E 76, 021124 (2007).
- [23] G. Korniss, C. J. White, P. A. Rikvold, and M. A. Novotny, Dynamic phase transition, universality, and finite-size scaling in the two-dimensional kinetic Ising model in an oscillating field, Phys. Rev. E 63, 016120 (2000).
- [24] S. W. Sides, P. A. Rikvold, and M. A. Novotny, Kinetic Ising Model in an Oscillating Field: Finite-Size Scaling at the Dynamic Phase Transition, Phys. Rev. Lett. 81, 834 (1998).
- [25] S. W. Sides, P. A. Rikvold, and M. A. Novotny, Kinetic Ising model in an oscillating field: Avrami theory for the hysteretic response and finite-size scaling for the dynamic phase transition, Phys. Rev. E 59, 2710 (1999).
- [26] H. Park and M. Pleimling, Dynamic phase transition in the three-dimensional kinetic Ising model in an oscillating field, Phys. Rev. E 87, 032145 (2013).
- [27] K. Tauscher and Michel Pleimling, Surface phase diagram of the three-dimensional kinetic Ising model in an oscillating magnetic field, Phys. Rev. E 89, 022121 (2014).
- [28] M. Acharyya, Nonequilibrium phase transition in the kinetic Ising model: Dynamical symmetry breaking by randomly varying magnetic field, Phys. Rev. E 58, 174 (1998).
- [29] M. Acharyya, Zero-temperature dynamic transition in the random field Ising model: a Monte Carlo study, Physica A 252, 151 (1998).
- [30] J. Haussman and P. Ruján, Stationary Properties of a Randomly Driven Ising Ferromagnet, Phys. Rev. Lett. 79, 3339 (1997).
- [31] A. Chatterjee and B. K. Chakrabarti, Fluctuation cumulant behavior for the field-pulseinduced magnetization-reversal transition in Ising models, Phys. Rev. E 67, 046113 (2003).
- [32] N. Crokidakis, First-order phase transition in a 2D random-field Ising model with conflicting dynamics, J. Stat. Mech. P02058 (2009).
- [33] N. Crokidakis, Nonequilibrium phase transitions and tricriticality in a three-dimensional lattice system with random-field competing kinetics, Phys. Rev. E 81, 041138 (2010).
- [34] U. Akinci, Dynamical response of the Ising model to the time dependent magnetic field with

white noise, Physica A 494, 242 (2018).

- [35] E. Korobkova, T. Emonet, J. M. G. Vilar, T. S. Shimizu, P. Cluzel, From molecular noise to behavioural variability in a single bacterium, Nature London 428, 574 (2004).
- [36] Y. Tu and G. Grinstein, How White Noise Generates Power-Law Switching in Bacterial Flagellar Motors, Phys. Rev. Lett. 94, 208101 (2005).
- [37] E. A. Korobkova, T. Emonet, H. Park, and P. Cluzel, Hidden Stochastic Nature of a Single Bacterial Motor, Phys. Rev. Lett. 96, 058105 (2006).
- [38] M. B. Weissman, 1/f noise and other slow, nonexponential kinetics in condensed matter, Rev. Mod. Phys. 60, 537 (1988).
- [39] H. Houston, H. M. Benz, and J. E. Vidale, Time functions of deep earthquakes from broadband and shortperiod stacks, J. Geophys. Res. 103, 29895 (1998).
- [40] Z. Chen and C. C. Yu, Noise spectra of stochastic pulse sequences: Application to large-scale magnetization flips in the finite size two-dimensional Ising model, Phys. Rev. B 79, 144420 (2009).
- [41] J. A. Pérez-Benitez, J.Capó-Sánchez, and L. R. Padovese, Simulation of the Barkhausen Noise using random field Ising model with long-range interaction, Comput. Mater. Sci. 44, 850 (2009).
- [42] W. Genovese, M. A. Muñoz, and P. L. Garrido, Mesoscopic description of the annealed Ising model, and multiplicative noise, Phys. Rev. E 58, 6828 (1998).
- [43] S. Kim, S. H. Park, and C. S. Ryu, Noise-induced phase transition in soft Ising spins with a fluctuating interaction, Phys. Rev. E 56, 3850 (1997).
- [44] C. Anteneodo and C. Tsallis, Multiplicative noise: A mechanism leading to nonextensive statistical mechanics, J. Math. Phys. 44, 5194 (2003).
- [45] B. Xi, Y.-F Guo, Y. J. Shen, J. G. Tan and M. Liu, Multiplicative non-Gaussian noise and additive Gaussian white noise induced transition in a piecewise nonlinear model, Chin. J. Phys. 55, 1 (2017).
- [46] C. Van den Broeck, J. M. R. Parrondo, and R. Toral, Noise-Induced Nonequilibrium Phase Transition, Phys. Rev. Lett. 73, 3395 (1994).
- [47] D. O. Kharchenko and I. A. Knyaz, Fluctuation induced reconstruction of phase transition, Eur. Phys. J. B 32, 375 (2003).
- [48] J. García-Ojalvo, A. Hernández-Machado, and J. M. Sancho, Effects of External Noise on the

Swift-Hohenberg Equation, Phys. Rev. Lett. 71, 1542 (1993).

- [49] J. García-Ojalvo, J. M. R. Parrondo, J. M. Sancho, and C. Van den Broeck, Reentrant transition induced by multiplicative noise in the time-dependent Ginzburg-Landau model, Phys. Rev. E 54, 6918 (1996).
- [50] J.-H. Li and Z.-Q Huang, Nonequilibrium phase transition in the case of correlated noises, Phys. Rev. E 53, 3315 (1996).
- [51] N. Metropolis, A. W. Rosenbluth, M. N. Rosenbluth, A. H. Teller, and E. Teller, Equation of State Calculations by Fast Computing Machines, J. Chem. Phys. 21, 1087 (1953).
- [52] H. E. Staney, Introduction to Phase Transitions and Critical Phenomena, Oxford University Press, 1987.
- [53] G. Kamieniarz and H. W. Blöte, Universal ratio of magnetization moments in two-dimensional Ising models, J. Phys. A 26, 201 (1993).