PortraitGAN for Simultaneous Emotion and Modality Manipulation

Jiali Duan¹ Xiaoyuan Guo² Yuhang Song¹ Chao Yang¹ C.C-Jay Kuo¹

¹ University of Southern California ² Emory University

Abstract

Modern mobile apps have made possible the transfer of style and discrete facial-attributes, but it's more desirable if we can continuously manipulate our face however we want and convert across modalities at the same time. In this paper, we propose the first model that supports continuous edits and multi-modality portrait manipulation in a single framework using adversarial learning. Specifically, we adapt cycleconsistency into the conditional setting by leveraging additional facial landmarks information. This has two effects: first cycle mapping induces bidirectional manipulation and identity preserving; second pairing samples from different modalities can thus be utilized. To ensure high-quality synthesis, we adopt texture-loss that enforces modality consistency and multi-level adversarial supervision that facilitates gradient flow. Quantitative and qualitative experiments show the effectiveness of our framework in performing flexible and multi-modality portrait manipulation with photo-realistic effects.

Portrait manipulation has exerted an universal appeal, manifested by the abundance of filtered selfies and photos with varing effects such as expression editing (smiling, crying, angry, making eyes bigger etc) or style transfers (silhouette, photo sketch, skin whitening, haze removal etc). The former is facial manipulation at the discrete level while the latter can be generalized as conversion among modalities. Here we define modality \mathcal{X}_1 and \mathcal{X}_2 as pictures having figures of the same emotion but with different styles, textures or artistic expressions (Photo⇔Stylized, Photo⇔Cartoonized, Original \leftrightarrow Beautified). It would be more preferable if users can incorporate multiple manipulations into a single operation. Therefore, our goal in this paper is to extend discrete facial manipulation into continuous domain and to simultaneously perform modality transformation using a single framework. At least three advantages would emerge from this design: (1) Repetitive operations eliminated once target modality is fixed; (2) Its bidirectional transformation could facilitate face detection algorithm when user's portrait is in an artistic domain; (3) Our design is bidirectional, which allows for inverse conversion $\mathcal{X}_2 \to \mathcal{X}_1$. In other words, our model is capable of continuing manipulation at any given

domain without the need to start from scratch (at a particular domain).

Cycle-consistency is not a new idea (Zhu et al. 2017a; Yi et al. 2017) and it was first proposed for unpaired image translation between two domains. In this paper, we extend the idea into a conditional setting by leveraging additional facial landmark information, which is capable of capturing intricate expression changes. Advantages that arise with this simple yet straight-forward modifications include: First, cycle mapping can effectively prevent many-to-one mapping (Zhu et al. 2017a; Zhu et al. 2017b) also known as mode-collapse (Salimans et al. 2016). In the context of face/pose manipulation, cycle-consistency also induces identity preserving and bidirectional manipulation, whereas previous method (Averbuch-Elor et al. 2017) assumes neutral face to begin with or is unidirectional (Ma et al. 2017; Pumarola et al. 2018b) which manipulate in the same domain. Second, face images of different styles or artistic forms (Liao et al. 2017) are considered different modalities and current landmark detector will not work on those stylized images. With our design, we can pair samples from multiple domains and translate between each pair of them, thus enabling landmark extraction indirectly on portraits of different modalities. Our framework can also be extended to any desired target domains such as makeups/de-makeups, photo/caricature, aging manipulation etc, once corresponding data pairs are collected.

To synthesize 512x512 images of photo-realistic quality, we propose multi-level adversarial supervision where synthesized images at different resolution are propagated and combined before being fed into multi-level discriminators. Second, to avoid texture inconsistency and artifacts during translation between different domains, we integrate Gram matrix (Gatys, Ecker, and Bethge 2016) as a measure of texture discrepancy into our model as it is differentiable and can be trained end-to-end using back propagation. We carefully evaluate the role of each component of our approach by conducting ablation study.

Extensive evaluations have shown both quantitatively and qualitatively that our method is comparable or superior to state-of-the-art generative models in performing highquality portrait manipulation. Our model is bidirectional, which circumvents the need to start from a neutral face or a fixed domain. This feature also ensures stable training,

Copyright © 2019, Association for the Advancement of Artificial Intelligence (www.aaai.org). All rights reserved.

identity preservation and is easily scalable to other desired domain manipulations. In the following section, we review related works to ours and point out the differences.

Related Work

Face editing Face editing or manipulation is a widely studied area in the field of computer vision and graphics, including face morphing (Blanz and Vetter 1999), expression edits (Sucontphunt et al. 2008; Lau et al. 2009), age progression (Kemelmacher-Shlizerman, Suwajanakorn, and Seitz 2014), facial reenactment (Blanz et al. 2003; Thies et al. 2016; Averbuch-Elor et al. 2017). However, these models are designed for a particular task and rely heavily on domain knowledge and certain assumptions. For example, (Averbuch-Elor et al. 2017) assumes neutral and frontal faces to begin with while (Thies et al. 2016) employs 3D model and assumes the availability of target videos with variation in both poses and expressions. Our model differs from them as it is a data-driven approach that does not require domain knowledge, designed to handle general face manipulations.

Image translation Our work can be categorized into image translation with generative adversarial networks (Isola et al. 2017; Chen and Koltun 2017; Hoffman et al. 2017; Liu, Breuel, and Kautz 2017; Yi et al. 2017; Wang et al. 2017), whose goal is to learn a mapping $G : \mathcal{X} \to \mathcal{Y}$ that induces an indistinguishable distribution to target domain \mathcal{Y} , through adversarial training. For example, Isola et al. (Isola et al. 2017) takes image as a condition for general image-to-image translation trained on paired samples. Later, Zhu et.al (Zhu et al. 2017a) builds upon (Isola et al. 2017) by introducing cycle-consistency loss to obviate the need of matched training pairs. In addition, it alleviates manyto-one mapping during training generative adversarial networks also known as mode collapse. Inspired by this, we integrate this loss into our model for identity preservation between different domains.

Another seminal work that inspired our design is Star-GAN (Choi et al. 2017), where target facial attributes are encoded into a one-hot vector. In StarGAN, each attribute is treated as a different domain and an auxiliary classifier used to distinguish these attributes is essential for supervising the training process. Different from StarGAN, our goal is to perform continuous edits in the pixel space that cannot be enumerated with discrete labels. This implicitly implies a smooth and continuous latent space where each point in this space encodes meaningful axis of variation in the data. We treat different style modalities as domains in this paper and use two words interchangeably. In this sense, applications like beautification/de-beautification, aging/younger, with beard/without beard can also be included into our general framework. We compare our approach against Cycle-GAN (Zhu et al. 2017a) and StarGAN (Choi et al. 2017) during experiments and illustrate in more details about our design in the next section.

Pose image generation There are works that use pose as condition in the task of person re-identification for per-

son image generation (Walker et al. 2017; Lassner, Pons-Moll, and Gehler 2017; Siarohin et al. 2017; Pumarola et al. 2018b). For example (Ma et al. 2017) concatenates one-hot pose feature maps in a channel-wise fashion to control pose generation similar to (Reed et al. 2016), where keypoints and segmentation mask of birds are used to manipulate locations and poses of birds. To synthesize more plausible human poses, Siarohin et.al (Siarohin et al. 2017) develop deformable skip connections and compute a set of affine transformations to approximate joint deformations. These works share some similarity with ours as both facial landmark and human skeleton can be seen as a form of pose representation. However, the above works deal with manipulation in the original domain and does not preserve identity.

Style transfer Neural style transfer was first proposed by Gatys et al. (Gatys, Ecker, and Bethge 2016). The idea is to preserve content from the original image and mimic "style" from the reference image. We adopt Gram matrix in our model to enforce pattern consistency and replace L-BFGS iteration with back propagation for end-to-end training. Also, considering the lack of groundtruth data of many face manipulation tasks, we apply a fast neural style transfer algorithm (Johnson, Alahi, and Fei-Fei 2016) to generate pseudo targets for multi-modality manipulations. Note that our model is easily extensible to any desired target domains with current design unchanged.

We also notice two concurrent works similar to ours during preparation of this paper (Pumarola et al. 2018a; Chan et al. 2018), where GANimation (Pumarola et al. 2018a) proposes to address continuous animation conditioning on Action Units and TS (Chan et al. 2018) performs video retargeting conditioning on pose estimation.

Proposed Method

Problem formulation Given domains $\mathcal{X}_1, \mathcal{X}_2, \mathcal{X}_3, ... \mathcal{X}_n$ of different modalities, our goal is to learn a *single* general mapping function

$$G: \mathcal{X}_i \to \mathcal{X}_j, \forall i, j \in \{1, 2, 3, \dots n\}$$
(1)

that transforms \mathcal{I}_A from domain A to \mathcal{I}_B from domain B in a continuous manner (See Figure 7). Eqn 1 implicitly implies that G is bidirectional given desired conditions. We use facial landmark $\mathcal{L}_j \in \mathbb{R}^{1 \times H \times W}$ to denote facial expression in domain j. Facial expressions are represented as a vector of 2D keypoints with N = 68, where each point $u_i = (x_i, y_i)$ is the *i*th pixel location in \mathcal{L}_j . We use attribute vector $\overline{c} = [c_1, c_2, c_3, ... c_n]$ to represent the target domain. Formally, our input/output are tuples of the form $(\mathcal{I}_A, \mathcal{L}_B, c_B)/(\mathcal{I}_B, \mathcal{L}_A, c_A) \in \mathbb{R}^{(3+1+n) \times H \times W}$.

Model architecture The overall pipeline of our approach is straightforward, shown in Figure 1 consisting of three main components: (1) A generator $G(\mathcal{I}|\mathcal{L}, \overline{c})$, which renders an input face in domain $\overline{c_1}$ to the same person in another domain $\overline{c_2}$ given conditional facial landmarks. G is bidirectional and reused in both forward as well as backward cycle. First mapping $\mathcal{I}_A \to \widehat{\mathcal{I}}_B \to \widehat{\mathcal{I}}_A$ and then mapping back

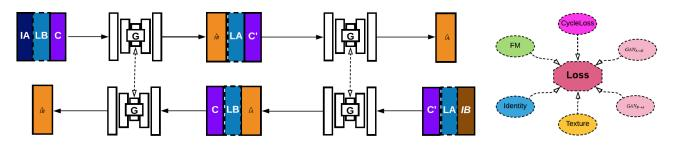


Figure 1: Overview of training pipeline: In the forward cycle, original image IA is first translated to \widehat{IB} given target emotion LB and modality C and then mapped back to \widehat{IA} given condition pair (LA,C') encoding the original image. The backward cycle follows similar manner starting from IB but with opposite condition encodings using the same generator G. Identity preservation and modality constraints are explicitly modeled in our loss design.

 $\mathcal{I}_B \to \widehat{\mathcal{I}_A} \to \widehat{\mathcal{I}_B}$ given conditional pair $(\mathcal{L}_B, \overline{c_B})/(\mathcal{L}_A, \overline{c_A})$. (2) A set of discriminators D_i at different levels of resolution that distinguish generated samples from real ones. Instead of mapping \mathcal{I} to a single scalar which signifies "real" or "fake", we adopt PatchGAN (Zhu et al. 2017a) which uses a fully convnet that outputs a matrix where each element $M_{i,j}$ represents the probability of overlapping patch ij to be real. If we trace back to the original image, each output has a 70 \times 70 receptive field. (3)Our loss function that takes into account identity preservation and texture consistency between different domains. In the following sections, we elaborate on each module individually and then combine them together to construct PortraitGAN.

Base Model

To begin with, we consider manipulation of emotions in the same domain, i.e. \mathcal{I}_A and \mathcal{I}_B are of same texture and style, but with different face shapes denoted by facial landmarks \mathcal{L}_A and \mathcal{L}_B . Under this scenario, it's sufficient to incorporate only forward cycle and conditional modality vector is not needed. The adversarial loss conditioned on facial landmarks follows Eqn 2.

$$\mathcal{L}_{\text{GAN}}(G, D) = E_{\mathcal{I}_B \sim p(\mathcal{I}_B)} [\log(D(\mathcal{I}_B)] + E_{(\mathcal{I}_A, \mathcal{I}_B) \sim p(\mathcal{I}_A, \mathcal{I}_B)} [\log(1 - D(G(\mathcal{I}_A, \mathcal{L}_B)))]$$
(2)

A face verification loss is desired to preserve identity between \mathcal{I}_B and $\widehat{\mathcal{I}_B}$. However in our experiments, we find ℓ_1 loss to be enough and it's better than ℓ_2 loss as it alleviates blurry output and acts as an additional regularization (Isola et al. 2017).

$$\mathcal{L}_{1}^{\text{identity}}(G) = E_{(\mathcal{I}_{A}, \mathcal{I}_{B}) \sim p(\mathcal{I}_{A}, \mathcal{I}_{B})} ||\mathcal{I}_{B} - G(\mathcal{I}_{A}, \mathcal{L}_{B})||_{1}$$
(3)

The overall loss is a combination of adversarial loss and ℓ_1 loss, weighted by λ . We will later extend this model to Eqn 10.

$$G^* = \arg\min_{G} \max_{D} \quad \mathcal{L}_{\text{GAN}}(G, D) + \lambda \mathcal{L}_1^{\text{identity}}(G) \quad (4)$$

Multi-level Adversarial Supervision

Manipulation at a landmark level requires high-resolution synthesis, which is notoriously challenging for generative adversarial networks (Goodfellow 2016). This is because training the whole system consists of optimizing two individual networks, where each update in either component could change the entire equilibrium.

Here we use two major strategies for improving generation quality and training stability. First is to provide additional constraints on the training process. On the one hand, our conditional facial landmark acts as a constraint for generation. On the other hand, we adopt multi-level feature matching loss (Gatys, Ecker, and Bethge 2016; Salimans et al. 2016) to explicitly require G to match statistics of real data that D finds most discriminative,

$$\mathcal{L}_{FM}(G, D_k) = \|\mathbb{E}_{\mathcal{I}_{\mathbf{B}}} D_k(\mathcal{I}_{\mathbf{B}}) - \mathbb{E}_{\mathcal{I}_{\mathbf{A}}, \mathcal{I}_{\mathbf{B}}} D_k(G(\mathcal{I}_{\mathbf{A}}, \mathcal{L}_{\mathbf{B}}))\|_1$$
(5)

where D acts like a feature extraction function that "passes" its strong feature representation to relatively weak generator G. \mathcal{I}_B is a real face randomly chosen from pool that queues authentic samples for reducing sample variance, similar in spirit to experience replay buffer in DQN training (Mnih et al. 2015).

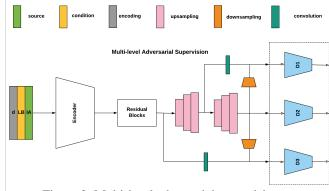


Figure 2: Multi-level adversarial supervision

Our second strategy is to provide fine-grained guidance by propagating multi-level features for adversarial supervision. Cascaded upsampling layers in G are connected with auxiliary convolutional branches to provide images at different scales $(\widehat{\mathcal{I}_{B1}}, \widehat{\mathcal{I}_{B2}}, \widehat{\mathcal{I}_{B3}}, ... \widehat{\mathcal{I}_{Bm}})$, where *m* is the number of upsampling blocks. Images generated at the intermediate stage *i*, together with corresponding downsampled images from the last stage, are fed into discriminator D_i , which is trained to classify real samples from generated ones through minimizing the following loss,

$$\mathcal{L}_{D_i} = -\frac{1}{2} \mathbb{E}_{x_i}[\log D_i(x_i)] - \frac{1}{2} \mathbb{E}_{g_i}[\log(1 - D_i(g_i))]$$
(6)

$$G^* = \min_{G} \max_{D_{k,k \in I(k)}} \sum_{k} \mathcal{L}_{\text{GAN}}(G, D_k) + \lambda \mathcal{L}_1^{\text{identity}}(G) \quad (7)$$

where x_i is sampled from real distribution p_{data_i} and g_i from model distribution at scale *i*. I(k) indicates all possible values of *k*. The auxiliary branches at different stages of generation provide more gradient signals for training the whole network, hence multi-level adversarial supervision. Compared to (Zhang et al. 2017), our discriminators responsible for different levels are optimized as a whole rather than individually for each level. The increased discriminative ability from *D* in turn provides further guidance when training *G* and the two are alternatively optimized until convergence (Eqn 7).

Texture consistency

When translating between different modalities in highresolution, texture differences become easy to observe. Inspired by (Gatys, Ecker, and Bethge 2016), we let $\psi_{\mathcal{I},L}^k$ be the vectorized *k*th extracted feature map of image \mathcal{I} from neural network ψ at layer L. $\mathcal{G}_{\mathcal{I},L} \in \mathbb{R}^{\kappa \times \kappa}$ is defined as,

$$\mathcal{G}_{\mathcal{I},L}(k,l) = \langle \psi^k_{\mathcal{I},L}, \psi^l_{\mathcal{I},L} \rangle = \sum_i \psi^k_{\mathcal{I},L}(i) \cdot \psi^l_{\mathcal{I},L}(i) \quad (8)$$

where κ is the number of feature maps at layer L and $\psi_{\mathcal{I},L}^k(i)$ is *i*th element in the feature vector. Eqn 8 also known as Gram matrix can be seen as a measure of the correlation between feature maps k and l, which only depends on the number of feature maps, not the size of \mathcal{I} . For image \mathcal{I}_A and \mathcal{I}_B , the texture loss at layer L is,

$$\mathcal{L}_{texture}^{L}(\mathcal{I}_{A}, \mathcal{I}_{B}) = ||\mathcal{G}_{\mathcal{I}_{A}, L} - \mathcal{G}_{\mathcal{I}_{B}, L}||^{2}$$
$$= \sum_{k, l} (\psi_{\mathcal{I}_{A}, L}(k, l) - \psi_{\mathcal{I}_{B}, L}(k, l))^{2}$$
(9)

We obtain obvious improvement in quality of texture in cross-modality manipulation during evaluation and we use pretrained VGG19 in our experiments with its parameters frozen during updates.

Going Beyond: Bidirectional Transfer

Bringing all pieces together, we are now ready to extend our Base Model (Eqn 2) to PortraitGAN by incorporating bidirectional mapping and conditional vector \overline{c} , which represents the target domain. Eqn 2 now becomes,

$$\mathcal{L}_{\text{GAN}_{A \to B}}(G, D) = E_{\mathcal{I}_{B} \sim p(\mathcal{I}_{B})}[\log(D(\mathcal{I}_{B}))] + E_{(\mathcal{I}_{A}, \mathcal{I}_{B}) \sim p(\mathcal{I}_{A}, \mathcal{I}_{B}), \overline{c} \in I(\overline{c})}[\log(1 - D(G(\mathcal{I}_{A}, \mathcal{L}_{B}, \overline{c})))]$$
(10)

Forward cycle and backward cycle encourages one-to-one mapping from different modalities and thus helps preserve identity,

$$\mathcal{L}_{cyc}(G) = E_{\mathcal{I}_A, \mathcal{L}_B, \overline{c}, \overline{c}'}[||G(G(\mathcal{I}_A, \mathcal{L}_B, \overline{c}), \mathcal{L}_A, \overline{c}') - \mathcal{I}_A||]_1 + E_{\mathcal{I}_B, \mathcal{L}_A, \overline{c}, \overline{c}'}[||G(G(\mathcal{I}_B, \mathcal{L}_A, \overline{c}'), \mathcal{L}_B, \overline{c}) - \mathcal{I}_B||]_1$$
(11)

where \overline{c} and $\overline{c'}$ encodes different modalities. Therefore, only one set of generator/discriminator is used for bidirectional manipulation. We find that both forward and backward cycle are essential for translation between domains, which is consistent with observation in (Zhu et al. 2017a). $\mathcal{L}_{\text{GAN}_{B\to A}}$ can be written in a similar fashion and below is our full objective,

$$\mathcal{L}_{\text{PortraitGAN}} = \sum \mathcal{L}_{\text{GAN}_{A \to B}} + \sum \mathcal{L}_{\text{GAN}_{B \to A}} + \alpha * \mathcal{L}_{\text{cyc}} + \beta * \sum \mathcal{L}_{\text{FM}} + \gamma * \mathcal{L}_{\text{identity}} + \eta * \mathcal{L}_{\text{texture}}$$
(12)

where α , β , γ , η controls the weight of cycle-consistency loss, feature matching loss, identity loss and texture loss respectively.

Experimental Evaluation

This section provides a thorough evaluation of our framework. We test our model's two main components: continuous editing and multi-modality transformation and compare our model with competing techniques in terms of flexibility and perceptual quality by performing both qualitative and quantitative studies. Note that considering the lack of groundtruth data for many face manipulation tasks, we leverage the result of (Johnson, Alahi, and Fei-Fei 2016) to generate pseudo-targets for multi-modality manipulation, but our framework can be extended to any desired domains.

Implementation Details Each training step takes as input a tuple of four images $(\mathcal{I}_A, \mathcal{I}_B, \mathcal{L}_A, \mathcal{L}_B)$ randomly chosen from possible modalities of the same identity. Attribute conditional vector, represented as a one-hot vector, is replicated spatially before channel-wise concatenation with corresponding image and facial landmarks. Our generator uses 4 stride-2 convolution layers, followed by 9 residual blocks and 4 stride-2 transpose convolutions while auxiliary branch uses one-channel convolution for fusion of channels. We use two 3-layer PatchGAN (Zhu et al. 2017a) discriminators for multi-level adversarial supervision and Least Square loss (Mao et al. 2017) for stable training. Layer conv1_1conv5_1 of VGG19 (Simonyan and Zisserman 2014) are used for computing texture loss. We set α , β , γ , η as 2, 10, 5, 10 for evaluation. The training time for PortraitGAN takes about 50 hours on a single Nvidia 1080 GPU.

Dataset *Training and validation:* The Radboud Faces Database (Langner et al. 2010) contains 4,824 images with 67 participants, each performing 8 canonical emotional expressions: anger, disgust, fear, happiness, sadness, surprise, contempt, and neutral. iCV Multi-Emotion Facial Expression Dataset (Lüsi et al. 2017) is designed for micro-emotion recognition (5184x3456 resolution), which includes 31,250 facial expressions performing 50 different emotions. *Testing:* We collect 20 videos of high-resolution from Youtube (abbreviated as HRY Dataset) containing people giving speech or address for testing. For the above datasets, we use dlib (King 2009) for facial landmark extraction and (Johnson, Alahi, and Fei-Fei 2016) for generating portraits of multiple styles. Note that during testing, groundtruths are used only for evaluation purposes.

Quantitative Evaluation

In this section, we first compare our framework against two state-of-the-art in the task of modality transformation.

Method	MSE↓	SSIM↑	inference time(s) \downarrow
CycleGAN	0.028	0.473	0.365
StarGAN	0.029	0.483	0.277
Ours	0.025	0.517	0.290

Table 1: Quantitative evaluation on modality manipulation task. For MSE, the lower the better, SSIM the higher the better. Ours achieve the best score while maintaining fast inference speed.

Evaluation metrics CycleGAN (Zhu et al. 2017a) first proposes cycle-consistency to improve sample-efficiency of pix2pix (Isola et al. 2017) and is one of the best models in two-domain translation. StarGAN (Choi et al. 2017) adopts a classifier for supervision and is capable of translation across domains. For fair comparison, we retrain 512x512 version of CycleGAN and StarGAN with domain dimension set as two and randomly choose 368 images from HRY dataset with different identities and expressions for natural to single stylized modality evaluation. We fix extracted landmarks unchanged during evaluation for PortraitGAN.

Method (%)	1st round	2nd round	Average
StarGAN	31.2	32.3	31.75
CycleGAN	32.0	32.5	32.25
Ours	36.8	35.2	36.0

Table 2: Subjective ranking for different models based on perceptual evaluation of modality manipulation performance.

Subjective user study We also conduct human subjective study as in (Isola et al. 2017; Zhu et al. 2017a; Wang et al. 2017; Choi et al. 2017) on performance of natural to single stylized modality manipulation. We collect responses from 10 users (5 experts, 5 non-experts) based on their preferences about images displayed at each group in terms of perceptual realism and identity preservation. Each group con-

sists of one photo input and three randomly shuffled manipulated images generated by cycleGAN (Zhu et al. 2017a), StarGAN (Choi et al. 2017) and our proposed approach with landmarks unchanged. We conducted two rounds of user study where the 1st round has a time limit of 5 seconds while 2nd round is unlimited. There are in total 100 images and each user is asked to rank three methods on each image twice. Our model gets the best score among three methods as shown in Table 2.

Qualitative Evaluation

In this section, we conduct ablation study and validate the effectiveness of our design in continuous editing. We also compare against state-of-the-art generative models on tasks of continuous shape editing and simultaneous shape and modality manipulations. Finally, we show some manipulation cases using our developed interactive interface.



Figure 3: Effect of multi-level adversarial supervision. Left/Right: wo/w multi-level adversarial supervision.

Ablation study Each component is crucial for the proper performance of the system. \mathcal{L}_{cyc} and $\mathcal{L}_{identity}$ for identity preservation between modalities, \mathcal{L}_{FM} and \mathcal{L}_{GAN} for high-resolution generation, $\mathcal{L}_{texture}$ for modality transformation. Removing any of these elements would damage our network. For example, Figure 3 shows the effect of multilevel adversarial supervision. As can be seen, generated result with our component displays better perceptual quality with more high-frequency details. Texture quality would be compromised without texture loss (Figure 6). Last but not least, bidirectional cycle-consistency eliminates the need of classifier used in (Choi et al. 2017) for multi-domain manipulation.

Continuous shape editing Figure 4 shows interpolated expression of our model on Rafd, which is beyond its original 8 canonical expressions. Note that CycleGAN can't transfer in the same domain. On iCV dataset, we train Star-GAN on 50 discrete micro emotions, but it collapsed. Perhaps it's because StarGAN requires strong classification loss for supervision, which is hard to obtain on iCV dataset. On the other hand, our model successfully operates in the continuous space that captures subtle variations of face shapes (Figure 5). Another intriguing fact we observed is that boundary width of landmark doesn't have obvious influence on output. More results are available in Figure 9 (column 1-3).

Simultaneous shape and modality manipulation Simultaneous shape and modality manipulations on HRY dataset




Figure 4: Our model is able to interpolate expressions that are beyond canonical discrete expressions in the training set.




Figure 5: Comparison with StarGAN in the task of continuous shape editing. Our model outperforms StarGAN for manipulations among subtle motion variations on iCV dataset (2nd row vs 3rd row).

is shown in Figure 9 (column 4-8). If look closely, our model is capable of hallucinating teeth (1st row) and capturing details such as ear rings (5th row), If landmark is fixed, our model then acts like a modality transfer model except that it can achieve bidirectional modality transfer with a minor change of attribute conditional vector \overline{c} .

To compare our approach with CycleGAN (Zhu et al. 2017a) and StarGAN (Choi et al. 2017), we use the following pipeline: Given image pair $\{\mathcal{I}_A, \mathcal{I}_B\}$, which are from domain A and B, CycleGAN translates \mathcal{I}_A to \mathcal{T}_A , which has content from \mathcal{I}_A and modality from \mathcal{I}_B . This can be achieved with our approach but with landmark \mathcal{L}_A unchanged. Similarly, we treat modalities as visual attributes and train StarGAN accordingly. Figure 6 shows the result of four models. As can be seen, ours is much sharper and perceptually coherent.

Interactive manipulation in the wild Compared to discrete conditional labels, facial landmark gives full freedom



Figure 6: Perceptual quality comparison against StarGAN and CycleGAN in terms of modality transformation.

for continuous shape editing. To test the limit of our model, we develop an online interactive editing interface, where users can manipulate facial landmarks manually and evaluate the model directly. This proves to be more challenging than landmark interpolation, as these edits go far beyond normal expressions in the training set. Figure 7 shows some interesting results. As can be seen, our model can successfully perform simultaneous face-slimming and modality manipulation from input of the original modality. Figure 8 shows a failure case when generated result doesn't conform to groundtruth.



Figure 7: Interactive manipulation without constraints. Column 1st-3rd: Modality conversion given input and autodetected landmarks; 3rd-5th: Simultaneous inverse-modality and attribute conversion; 4th-6th: Modality conversion. 1st row conducts face-slimming while 2nd row closes both eyes and mouth, demonstrating that our model is able to generalize to emotions not present in training set.




Figure 8: Failure cases: The reason could be that facial landmarks don't capture well enough details of micro-emotions.

Conclusion

To our best knowledge, this is the first work that explores the possibility of combining emotion manipulation and modality transfer in a single framework. It advances current research, which so far, had only considered discrete manipulation in a single domain. We exhaustively validate our approach both qualitatively and quantitatively on




Figure 9: More results for continuous shape edits and simultaneous shape and modality manipulation results by PortraitGAN.

iCV (Langner et al. 2010), RaFD (Lüsi et al. 2017) as well as HRY datasets and conducted ablation study for each of the components proposed in our model. The results show the promise of extending our framework to embrace transformations beyond emotion and style, however given those data are limited, we leave it as future work.

References

- [Averbuch-Elor et al. 2017] Averbuch-Elor, H.; Cohen-Or, D.; Kopf, J.; and Cohen, M. F. 2017. Bringing portraits to life. *ACM Transactions on Graphics (TOG)* 36(6):196.
- [Blanz and Vetter 1999] Blanz, V., and Vetter, T. 1999. A morphable model for the synthesis of 3d faces. In *Proceedings of the 26th annual conference on Computer graphics and interactive techniques*, 187–194. ACM Press/Addison-Wesley Publishing Co.
- [Blanz et al. 2003] Blanz, V.; Basso, C.; Poggio, T.; and Vetter, T. 2003. Reanimating faces in images and video. In *Computer graphics forum*, volume 22, 641–650. Wiley Online Library.
- [Chan et al. 2018] Chan, C.; Ginosar, S.; Zhou, T.; and Efros, A. A. 2018. Everybody dance now. *arXiv preprint arXiv:1808.07371*.
- [Chen and Koltun 2017] Chen, Q., and Koltun, V. 2017. Photographic image synthesis with cascaded refinement networks. In *The IEEE International Conference on Computer Vision (ICCV)*, volume 1.
- [Choi et al. 2017] Choi, Y.; Choi, M.; Kim, M.; Ha, J.-W.; Kim, S.; and Choo, J. 2017. Stargan: Unified generative adversarial networks for multi-domain image-to-image translation. *arXiv preprint arXiv:1711.09020*.
- [Gatys, Ecker, and Bethge 2016] Gatys, L. A.; Ecker, A. S.; and Bethge, M. 2016. Image style transfer using convolutional neural networks. In *Computer Vision and Pattern Recognition (CVPR),* 2016 IEEE Conference on, 2414–2423. IEEE.
- [Goodfellow 2016] Goodfellow, I. 2016. Nips 2016 tutorial: Generative adversarial networks. *arXiv preprint arXiv:1701.00160*.
- [Hoffman et al. 2017] Hoffman, J.; Tzeng, E.; Park, T.; Zhu, J.-Y.; Isola, P.; Saenko, K.; Efros, A. A.; and Darrell, T. 2017. Cycada: Cycle-consistent adversarial domain adaptation. *arXiv preprint arXiv:1711.03213*.
- [Isola et al. 2017] Isola, P.; Zhu, J.-Y.; Zhou, T.; and Efros, A. A. 2017. Image-to-image translation with conditional adversarial networks. *arXiv preprint*.
- [Johnson, Alahi, and Fei-Fei 2016] Johnson, J.; Alahi, A.; and Fei-Fei, L. 2016. Perceptual losses for real-time style transfer and super-resolution. In *European Conference on Computer Vision*, 694–711. Springer.
- [Kemelmacher-Shlizerman, Suwajanakorn, and Seitz 2014] Kemelmacher-Shlizerman, I.; Suwajanakorn, S.; and Seitz, S. M. 2014. Illumination-aware age progression. In *Proceedings of the IEEE Conference on Computer Vision and Pattern Recognition*, 3334–3341.
- [King 2009] King, D. E. 2009. Dlib-ml: A machine learning toolkit. *Journal of Machine Learning Research* 10:1755–1758.
- [Langner et al. 2010] Langner, O.; Dotsch, R.; Bijlstra, G.; Wigboldus, D. H.; Hawk, S. T.; and Van Knippenberg, A. 2010. Presentation and validation of the radboud faces database. *Cognition and emotion* 24(8):1377–1388.
- [Lassner, Pons-Moll, and Gehler 2017] Lassner, C.; Pons-Moll, G.; and Gehler, P. V. 2017. A generative model of people in clothing. *arXiv preprint arXiv:1705.04098*.
- [Lau et al. 2009] Lau, M.; Chai, J.; Xu, Y.-Q.; and Shum, H.-Y. 2009. Face poser: Interactive modeling of 3d facial expressions using facial priors. ACM Transactions on Graphics (TOG) 29(1):3.
- [Liao et al. 2017] Liao, J.; Yao, Y.; Yuan, L.; Hua, G.; and Kang, S. B. 2017. Visual attribute transfer through deep image analogy. *arXiv preprint arXiv:1705.01088*.

- [Liu, Breuel, and Kautz 2017] Liu, M.-Y.; Breuel, T.; and Kautz, J. 2017. Unsupervised image-to-image translation networks. In *Advances in Neural Information Processing Systems*, 700–708.
- [Lüsi et al. 2017] Lüsi, I.; Junior, J. C. J.; Gorbova, J.; Baró, X.; Escalera, S.; Demirel, H.; Allik, J.; Ozcinar, C.; and Anbarjafari, G. 2017. Joint challenge on dominant and complementary emotion recognition using micro emotion features and head-pose estimation: Databases. In *Automatic Face & Gesture Recognition* (FG 2017), 2017 12th IEEE International Conference on, 809–813. IEEE.
- [Ma et al. 2017] Ma, L.; Jia, X.; Sun, Q.; Schiele, B.; Tuytelaars, T.; and Van Gool, L. 2017. Pose guided person image generation. In *Advances in Neural Information Processing Systems*, 405–415.
- [Mao et al. 2017] Mao, X.; Li, Q.; Xie, H.; Lau, R. Y.; Wang, Z.; and Smolley, S. P. 2017. Least squares generative adversarial networks. In 2017 IEEE International Conference on Computer Vision (ICCV), 2813–2821. IEEE.
- [Mnih et al. 2015] Mnih, V.; Kavukcuoglu, K.; Silver, D.; Rusu, A. A.; Veness, J.; Bellemare, M. G.; Graves, A.; Riedmiller, M.; Fidjeland, A. K.; Ostrovski, G.; et al. 2015. Human-level control through deep reinforcement learning. *Nature* 518(7540):529.
- [Pumarola et al. 2018a] Pumarola, A.; Agudo, A.; Martinez, A. M.; Sanfeliu, A.; and Moreno-Noguer, F. 2018a. Ganimation: Anatomically-aware facial animation from a single image. *arXiv* preprint arXiv:1807.09251.
- [Pumarola et al. 2018b] Pumarola, A.; Agudo, A.; Sanfeliu, A.; and Moreno-Noguer, F. 2018b. Unsupervised person image synthesis in arbitrary poses. In *Proceedings of the IEEE Conference on Computer Vision and Pattern Recognition*, 8620–8628.
- [Reed et al. 2016] Reed, S. E.; Akata, Z.; Mohan, S.; Tenka, S.; Schiele, B.; and Lee, H. 2016. Learning what and where to draw. In *Advances in Neural Information Processing Systems*, 217–225.
- [Salimans et al. 2016] Salimans, T.; Goodfellow, I.; Zaremba, W.; Cheung, V.; Radford, A.; and Chen, X. 2016. Improved techniques for training gans. In *Advances in Neural Information Processing Systems*, 2234–2242.
- [Siarohin et al. 2017] Siarohin, A.; Sangineto, E.; Lathuiliere, S.; and Sebe, N. 2017. Deformable gans for pose-based human image generation. *arXiv preprint arXiv:1801.00055*.
- [Simonyan and Zisserman 2014] Simonyan, K., and Zisserman, A. 2014. Very deep convolutional networks for large-scale image recognition. *arXiv preprint arXiv:1409.1556*.
- [Sucontphunt et al. 2008] Sucontphunt, T.; Mo, Z.; Neumann, U.; and Deng, Z. 2008. Interactive 3d facial expression posing through 2d portrait manipulation. In *Proceedings of graphics interface* 2008, 177–184. Canadian Information Processing Society.
- [Thies et al. 2016] Thies, J.; Zollhofer, M.; Stamminger, M.; Theobalt, C.; and Nießner, M. 2016. Face2face: Real-time face capture and reenactment of rgb videos. In *Proceedings of the IEEE Conference on Computer Vision and Pattern Recognition*, 2387– 2395.
- [Walker et al. 2017] Walker, J.; Marino, K.; Gupta, A.; and Hebert, M. 2017. The pose knows: Video forecasting by generating pose futures. In 2017 IEEE International Conference on Computer Vision (ICCV), 3352–3361. IEEE.
- [Wang et al. 2017] Wang, T.-C.; Liu, M.-Y.; Zhu, J.-Y.; Tao, A.; Kautz, J.; and Catanzaro, B. 2017. High-resolution image synthesis and semantic manipulation with conditional gans. *arXiv preprint arXiv:1711.11585*.
- [Yi et al. 2017] Yi, Z.; Zhang, H.; Tan, P.; and Gong, M. 2017. Du-

algan: Unsupervised dual learning for image-to-image translation. *arXiv preprint*.

- [Zhang et al. 2017] Zhang, H.; Xu, T.; Li, H.; Zhang, S.; Wang, X.; Huang, X.; and Metaxas, D. 2017. Stackgan++: Realistic image synthesis with stacked generative adversarial networks. *arXiv*: *1710.10916*.
- [Zhu et al. 2017a] Zhu, J.-Y.; Park, T.; Isola, P.; and Efros, A. A. 2017a. Unpaired image-to-image translation using cycle-consistent adversarial networks. *arXiv preprint arXiv:1703.10593*.
- [Zhu et al. 2017b] Zhu, J.-Y.; Zhang, R.; Pathak, D.; Darrell, T.; Efros, A. A.; Wang, O.; and Shechtman, E. 2017b. Toward multimodal image-to-image translation. In *Advances in Neural Information Processing Systems*, 465–476.