Fractal basins of convergence of libration points in the planar Copenhagen problem with a repulsive quasi-homogeneous Manev-type potential

Md Sanam Suraj^{a,*}, Euaggelos E. Zotos^b, Charanpreet Kaur^c, Rajiv Aggarwal^a, Amit Mittal^d

^aDepartment of Mathematics, Sri Aurobindo College, University of Delhi, Delhi, India ^bDepartment of Physics, School of Science, Aristotle University of Thessaloniki, GR-541 24, Thessaloniki, Greece ^cDepartment of Mathematics, SGTB Khalsa College, University of Delhi, North Campus, New Delhi, India ^dDepartment of Mathematics, ARSD College, University of Delhi, Delhi, India

Abstract

The Newton-Raphson basins of convergence, corresponding to the coplanar libration points (which act as attractors), are unveiled in the Copenhagen problem, where instead of the Newtonian potential and forces, a quasi-homogeneous potential created by two primaries is considered. The multivariate version of the Newton-Raphson iterative scheme is used to reveal the attracting domain associated with the libration points on various type of two-dimensional configuration planes. The correlations between the basins of convergence and the corresponding required number of iterations are also presented and discussed in detail. The present numerical analysis reveals that the evolution of the attracting domains in this dynamical system is very complicated, however, it is a worth studying issue.

Keywords: Restricted three-body problem – Copenhagen problem – Quasi-homogeneous potential – Fractal basins of convergence – Libration points – Newton-Raphson Basins of attraction

1. Introduction

The few-body problem, especially the restricted three-body problem, is the most celebrated problem in Celestial Mechanics. The history of this problem starts since the epoch of Lagrange and Euler. The restricted problem of three bodies describes the motion of a body with infinitesimal mass under the Newtonian gravitational attraction of two bodies, known as primaries, which move around their common center of mass in circular orbits under their mutual Newtonian attraction. In the special case of the so-called Copenhagen problem, the masses of the primaries are equal ([17]).

Recently, various extrasolar planetary systems have been discovered which consist of two major bodies that in some cases can be presumed to have almost equal masses. Therefore, the basic configuration of the Copenhagen problem can have a real application in which the third body may be considered as a "Trojan" asteroid, moving in the vicinity of two main bodies. There are two versions of the Copenhagen problem: (i) the original version of the Newtonian gravitational attraction (e.g., [1]; [14]; [2]; [12, 13]; [16]; [22]) and (ii) the modified version in which the effective potential have been modified by introducing other perturbing parameters. More precisely, the pseudo-Newtonian planar restricted three-body problem deals with the modified version, where additional general relativistic corrections have

been included to the effective potential ([24]).

Newton in his famous work Philosophiae Naturalis Principia Mathematica considered the quasi-homogeneous potential of the form $-\left(\frac{a}{r}+\frac{e}{r^2}\right)$, where a,e are real constants, while the distances between the particles are denoted by r. In the framework of an inverse-square force law, the impossibility to explain the Moon's apsidal was the main reason to add the term $\frac{e}{r^2}$. An improvement in the universal law of gravity, by adding the corrective term of the form $\frac{e}{r^2}$ so as the gravitational potential to fall into a more general class of potential, always referred as the quasi-homogeneous potential ([7]).

In a recent paper [9], the numerical aspects of the dynamics of the test particle under the action of a Maxwell-type N-body problem, by considering the central body as a spheroidal, were revealed. In the presented system, the non-sphericity is modeled by taking a corrective term that coincides with a Maney type potential. Moreover, in [11] they studied the restricted three-body problem by taking primaries with equal masses and a quasi-homogeneous potential. The locations of the equilibrium points, the zerovelocity curves and the evolution of the regions where the motion of the test particle is allowed, were investigated. In the present paper, we use the quasi-homogeneous potential to reveal the fractal basins of convergence by using the multivariate version of the Newton-Raphson iterative scheme in the Copenhagen problem. By taking the correction term into consideration, the effective potential becomes mono-parametric.

The structure of the present article is as follows: The most

^{*}Corresponding author

Email address: mdsanamsuraj@gmail.com (Md Sanam Suraj)

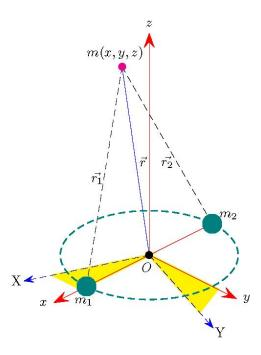


Figure 1: The Copenhagen problem: the configuration of the problem with the synodic coordinate system Oxyz and the inertial frame Oxyz.

important properties of the dynamical model are discussed in Section 2. The following section contains the parametric evolution of the libration points and their stability. The evolution of the Newton-Raphson basins of convergence, associated with the libration points, are discussed in Section 3. The conclusions and all the main results of this work are presented in Section 4.

2. Description of mathematical model

According to the theory of the classical circular restricted three-body problem ([17]), two bodies P_1 and P_2 , with masses m_1 and m_2 respectively, called primaries, move on circular orbits around their common center of mass. The third body, also known as test particle, with mass m moves under the gravitational influence of the two primaries and does not disturb, in any manner, their circular motion. It is further assumed that the mass of the third body is significantly smaller in comparison to the masses of the primaries ($m \ll m_1, m_2$). Furthermore, we consider an inertial coordinate system OXYZ, where the plane OXY coincides with the plane of the motion of the primaries $P_{1,2}$ (see Fig.1).

According to [11], the expression of the time-independent effective potential in a synodic coordinates system Oxyz is

$$\Omega(x, y, z) = \frac{1}{\Delta} \left[\sum_{i=1}^{2} \left(\frac{1}{r_i} + \frac{e}{r_i^2} \right) \right] + \frac{1}{2} (x^2 + y^2), \quad (1)$$

where (x, y, z) are the coordinates of the test particle, while r_i , i = 1, 2 are the distances of the test particle from the primaries P_i , respectively,

$$r_1 = \sqrt{\left(x - \frac{1}{2}\right)^2 + y^2 + z^2}, \quad r_2 = \sqrt{\left(x + \frac{1}{2}\right)^2 + y^2 + z^2}.$$

Moreover, the quantity Δ is a proper number which depends on all the parameters and the geometrical characteristics of the configuration. In this study, the Copenhagen case is considered as a special case where $\Delta = M(\Lambda + 2e\Lambda_1)$, with $M = 2, \Lambda = 1$, and $\Lambda_1 = 1$. Since Δ must be positive, the parameter e must satisfy the condition e > -0.5 (more details on the involved parameters and their meaning can be found in [11]).

Using the transformation from the inertial to the synodic coordinate system and scaling the physical quantities, where we have considered the constant angular velocity of the primaries equal to unity, the equations of motion of the test particle m in the rotating frame of reference are

$$\ddot{x} - 2\dot{y} = \Omega_x, \tag{2a}$$

$$\ddot{y} + 2\dot{x} = \Omega_y, \tag{2b}$$

$$\ddot{z} = \Omega_z, \tag{2c}$$

where

$$\Omega_x = x - \frac{1}{\Delta} \left(\sum_{i=1}^2 \frac{x - x_i}{r_i^3} + 2e \sum_{i=1}^2 \frac{x - x_i}{r_i^4} \right), (3a)$$

$$\Omega_y = y - \frac{y}{\Delta} \left(\sum_{i=1}^2 \frac{1}{r_i^3} + 2e \sum_{i=1}^2 \frac{1}{r_i^4} \right),$$
(3b)

$$\Omega_z = -\frac{z}{\Delta} \left(\sum_{i=1}^2 \frac{1}{r_i^3} + 2e \sum_{i=1}^2 \frac{1}{r_i^4} \right),$$
(3c)

while, $x_1 = -x_2 = \frac{1}{2}$.

Moreover, the partial derivatives of the second order, which will be used later for the basins of convergence associated with the libration points, read as

$$\Omega_{xx} = 1 - \frac{1}{\Delta} \left(\sum_{i=1}^{2} \frac{1}{r_i^3} + \sum_{i=1}^{2} \frac{2e}{r_i^4} - \sum_{i=1}^{2} \frac{3(x - x_i)^2}{r_i^5} - 8e \sum_{i=1}^{2} \frac{(x - x_i)^2}{r_i^6} \right),$$
(4a)

$$\Omega_{yy} = 1 - \frac{1}{\Delta} \Big(\sum_{i=1}^{2} \frac{1}{r_i^3} + \sum_{i=1}^{2} \frac{2e}{r_i^4} - \sum_{i=1}^{2} \frac{3y^2}{r_i^5} - 8e \sum_{i=1}^{2} \frac{y_i^2}{r_i^6} \Big) \Big)$$

$$\Omega_{zz} = -\frac{1}{\Delta} \left(\sum_{i=1}^{2} \frac{1}{r_i^3} + \sum_{i=1}^{2} \frac{2e}{r_i^4} - \sum_{i=1}^{2} \frac{3z^2}{r_i^5} - 8e \sum_{i=1}^{2} \frac{z^2}{r_i^6} \right) (4c)$$

$$\Omega_{xy} = \Omega_{yx} = \frac{1}{\Delta} \left(\sum_{i=1}^{2} \frac{3(x - x_i)y}{r_i^5} + \sum_{i=1}^{2} \frac{8e(x - x_i)y}{r_i^6} \right) 4d$$

$$\Omega_{yz} = \Omega_{zy} = \frac{1}{\Delta} \left(\sum_{i=1}^{2} \frac{3yz}{r_i^5} + \sum_{i=1}^{2} \frac{8eyz}{r_i^6} \right),$$
(4e)

$$\Omega_{zx} = \Omega_{zx} = \frac{1}{\Delta} \Big(\sum_{i=1}^{2} \frac{3(x-x_i)z}{r_i^5} + \sum_{i=1}^{2} \frac{8e(x-x_i)z}{r_i^6} \Big) (4f)$$

The system of the equations (2a,...,2c) admits the well known Jacobian-type integral of motion which corresponds to the total orbital energy

$$J(x, y, z, \dot{x}, \dot{y}, \dot{z}) = 2\Omega(x, y, z) - (\dot{x}^2 + \dot{y}^2 + \dot{z}^2) = C, (5)$$

where \dot{x}, \dot{y} , and \dot{z} represent the velocities, while the numerical value of the Jacobi constant is represented by C. This Jacobian constant is conserved and, in the canonical coordinates, the value of Hamiltonian corresponding to the Jacobian integral is known as the total orbital energy h, which is related to Jacobian constant by C = -2h.

The coplanar libration points on the configuration (x, y)plane exist when z = 0, while the out-of-plane libration points are those points which are located either on the (x,z) plane (obtained by taking $y=0, x\neq 0$) or on the z-axis. However, we restrict our analysis only to the coplanar libration points. The position of the libration points is defined through the intersection of the equations $\Omega_x = 0, \Omega_y = 0.$

The location as well as the existence of the libration points strongly depend on the parameter e in the Copenhagen restricted three-body problem with a quasi-homogeneous potential. More precisely:

- when $e \in (-0.23334, -0.19526)$ there are seven libration points: one collinear and six non-collinear libration points.
- when $e \in (-0.5, -0.46671)$ and $e \in (-0.457853, -0.23334)$ there are nine libration points: one or five collinear and eight or four non-collinear libration points respectively.
- when $e \in (-0.19526, -0.173395)$ there are eleven libration points: five collinear and six non-collinear libration points.
- when $e \in (-0.46671, -0.457853)$ and (-0.173395, 0) there are thirteen libration points: five or seven collinear and eight or six non-collinear libration points respectively.
- when e > 0 there are five libration points: three collinear and two non-collinear libration points.

It is worth studying the exact evolution of the positions of the libration points as a function of the parameter e, when $e \in (-0.5, 0)$. Figure 2(a) illustrates the parametric evolution of the libration points, on the configuration (x,y)plane. We observe that as the parameter e decreases (just below the zero), eight libration points, in two sets of four, come forth from the centers of the primaries $P_{1,2}$ (see Fig. 2a, olive colour). The interesting phenomenon occurs for the parameter e, when two sets of four libration points existing on (x,y) plane shrink to two single points on the y-axis (see $L_{8.9}$ in Fig. 2a) for $e \approx -0.377$ and for further decreasing value of the parameter e, they start expanding again (see Fig. 2a, teal colour). Therefore, we may argue

that these sets of the libration points first collide to libration points L_8 and L_9 for the critical value of parameter $e \approx -0.377$ and then, again for decreasing values of e they start originating from L_8 and L_9 and expand.

In panel: b of Fig. 2 we have depicted the evolution of stability of all the libration points, when the parameter $e \in (-0.5, 0)$. Our numerical computations reveal the following facts:

- The libration points $L_{8.9}$ are stable when $e \in (-0.5, -0.445)$.
- When $e \in (-0.444, -0.23334)$, two more libration points $L_{3,5}$ are also stable along with the libration points $L_{8.9}$.
- The central libration point L_4 along with $L_{8,9}$ are stable if $e \in (-0.23334, -0.23)$, while only the central libration point L_4 remains stable if $e \in (-0.23, -0.19526)$.
- The libration points $L_{1,7}$ are stable if $e \in (-0.19526,$ -0.173395), while the libration points $L_{3.5}$ also become stable when $e \in (-0.173395, 0)$. It is further observed that the libration points $L_{3,5}$ originating from the vicinity of the origin, move towards the primaries $P_{1,2}$ from left and right to the respective primary, while the libration points $L_{1,7}$ also approach from right and left to the primaries $P_{1,2}$, respectively.

It may be concluded that the stable libration points are those which lie on either x-axis or y-axis while the rest of the coplanar libration points (i.e. $x \neq 0$, $y \neq 0$) are always unstable for all values of the parameter e.

3. Newton-Raphson basins of convergence

To solve the system of non-linear equations numerically, various iterative methods are available. Over the years, the Newton-Raphson method has become one of the most captivated as well as accurate iterative schemes to solve these type of equations. The associated multivariate iterative scheme is

$$\mathbf{x}_{n+1} = \mathbf{x}_n - J^{-1} f(\mathbf{x}_n), \tag{6}$$

where $f(\mathbf{x}_n)$ represents the system of equations, while the J^{-1} represents the corresponding inverse Jacobian matrix. In the present dynamical system, the system of the equations are:

$$\Omega_x(x,y) = 0, (7a)$$

$$\Omega_y(x,y) = 0. (7b)$$

The multivariate version of the iterative scheme (6) for each coordinate (x, y), can be decomposed into two formulae as:

$$x_{n+1} = x_n - \left(\frac{\Omega_x \Omega_{yy} - \Omega_y \Omega_{xy}}{\Omega_{yy} \Omega_{xx} - \Omega_{xy}^2}\right)_{(x,y) = (x_n, y_n)}, \tag{8a}$$

$$x_{n+1} = x_n - \left(\frac{\Omega_x \Omega_{yy} - \Omega_y \Omega_{xy}}{\Omega_{yy} \Omega_{xx} - \Omega_{xy}^2}\right)_{(x,y)=(x_n,y_n)},$$
(8a)
$$y_{n+1} = y_n + \left(\frac{\Omega_x \Omega_{yx} - \Omega_y \Omega_{xx}}{\Omega_{yy} \Omega_{xx} - \Omega_{xy}^2}\right)_{(x,y)=(x_n,y_n)},$$
(8b)

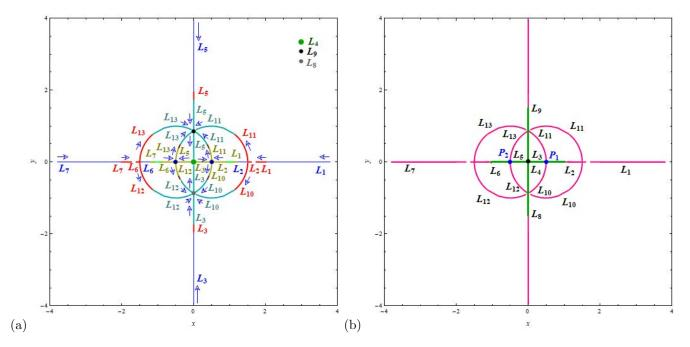


Figure 2: The parametric evolution of (a-left): the positions and (b-right): the linear stability (green) or instability (rubine red) of the libration points, L_i , i=1,...,13, in the Copenhagen restricted three-body problem with quasi-homogeneous potential, when $e \in (-0.5,0)$. The arrows indicate the movement direction of the libration points as the value of the parameter e decreases. The big blue dots pinpoint the fixed positions of the primaries, while the colour code is as follows: olive for $e \in (-0.173395,0)$, green for $e \in (-0.19526,-0.173395)$, crimson for $e \in (-0.23334,-0.19526)$, teal for $e \in (-0.457853,-0.23334)$, red for $e \in (-0.46671,-0.457853)$, blue for $e \in (-0.5,-0.46671)$. The libration points are depicted in the corresponding colour code. (Colour figure online).

where x_n and y_n are the values of x and y at the n-th step of the iterative process of the Newton-Raphson method. Here, the subscripts of $\Omega(x,y)$ represent the corresponding partial derivatives of the potential function.

The Newton-Raphson iterative scheme works on the following philosophy: the numerical code is activated with the given initial condition (x_0, y_0) , on the configuration plane, while the iterative procedure continues until a libration point is reached, with the predefined coveted accuracy. The iterative scheme converges for the particular initial condition, if this initial condition leads to one of the libration points, no matter what its state of stability is. The sets of all the initial conditions which converge to the same attractor, compile the attracting domains, also known as Newton-Raphson basins of convergence.

In dynamical system knowing the exact positions of the equilibrium points is an issue of paramount importance. Unfortunately, in many systems, such as those of the N-body problem (with $N \geq 3$), there are no explicit formulae for the positions of the libration points. Therefore, the locations of the equilibrium points can be obtained only by means of numerical methods. In other words, we need a multivariate iterative scheme for solving the system of the first order derivatives. It is well known that the results of any numerical method strongly depend on the initial conditions (staring points of the iterative procedure). Indeed, for some initial conditions the iterative formulae converge quickly, while for other starting points a consid-

erable amount of iterations is required for reaching to a root (equilibrium point). Fast converging points usually belong to basins of convergence, while on the other hand slow converging points are located in fractal regions. On this basis, the knowledge of the basins of convergence of a dynamical system is very important because these basins reveal the optimal (regarding fast convergence) starting points for which the iterative formulae require the lowest amount of iterations, for leading to an equilibrium point. In addition, being aware of the fractal regions we know exactly which points should be avoided as initial conditions of the iterative formulae.

Over the years, many researchers and scientists have devoted their efforts to study the Newton-Raphson basins of convergence in various dynamical models, such as the restricted three-body problem (e.g., [4], [8], [23], [24], [26], [20]), the restricted four-body problem (e.g., [25], [18], [19], [21]), the restricted five-body problem (e.g., [27]), the ring-type N-body problem (e.g., [3], [5]), or even the 2+2 body problem (e.g., [6]).

The Newton-Raphson basins of convergence is determined by using the following algorithm: a double scan of the configuration (x,y) plane is performed after classifying dense uniform grids of 1024×1024 initial conditions (x_0,y_0) . In the present computation, the predefined accuracy is set to 10^{-15} regarding the coordinates of the libration points, whereas the maximum number of iterations allowed is $N_{max} = 500$.

The following subsections deal with the influence of the parameter e on the topology of the Newton-Raphson basins of convergence, associated with the libration points, in the Copenhagen problem with a quasi-homogeneous potential. We will consider four cases, corresponding to the total number of the libration points which act as attractors.

3.1. Case I: when seven libration points exist

Our analysis starts with the first case, that is the case when $e \in (-0.23334, -0.19526)$, where seven libration points exist: L_4 at the center, four on the (x,y) plane and two on the y-axis. In Fig. 3(a, d, g, j), we present the evolution of the topology of the Newton-Raphson basins of convergence for four different values the parameter e. It is observed that the configuration (x, y) plane is covered by a profusion of well-formed basins of convergence in which the domain of the basins of convergence associated with the central libration point L_4 extent to infinity while for all other libration points the domains of convergence are finite. Moreover, the various local areas such as the vicinity of the basin boundaries composed by a highly fractal mixture of initial conditions. It is worth mentioning that the word "fractal" simply refers to the particular local region which displays a fractal-like geometry. This fact can be justified by the following philosophy: for an initial condition (x_0, y_0) on the configuration plane it is observed that its final state is highly sensitive. More precisely, even a very small change in the initial conditions could result to a completely different attractor or final state. Therefore, it is almost impossible to predict from which of the libration points (attractors) each initial condition will be attracted by.

We can observe that the extent of the domain of the basins of the convergence associated with the libration points are almost unperturbed except their size (see panels: a, d). We may conclude that there is no significant change in the geometry of the Newton-Raphson basins of convergence as value of the parameter e decreases. However, as the value of e decreases, the topology of the attracting domain changes (see panels: g, j). The most notable change is the appearance of figure-eight shaped tendrils at the outer parts of the colour coded diagrams. Moreover, these tendrils increase in size, mainly along the horizontal direction, while on the other hand, the other basins of convergence are being restricted to the central region of the colour coded diagram.

In Fig. 3 (b, e, h, k), the distribution of the corresponding number N of iterations requires to obtain the predefined accuracy are illustrated, using tones of blue. It is observed that the initial conditions located in the fractal regions are the slowest converging nodes, while the converging rate is relatively fast for all the initial conditions inside the attracting domains. The following Fig. 3 (c, f, i, l) depicts the corresponding probability distribution of the iterations. In all the panels: (c, f, i, l), the histograms include almost 95% of the corresponding distributions. The probability P works according to the following philosophy:

if N_0 initial conditions (x_0, y_0) on the configuration plane converge, after N iterations, to one of the libration points, then $P = \frac{N_0}{N_t}$, where N_t correspond to total number of initial conditions in every colour coded diagram. Moreover, the most probable number of iterations is not constant throughout and it is equal to 6 for panels: (c, f) while for panels: (i, l) it is 7.

3.2. Case II: when nine libration points exist

We continue our exploration with the case when nine libration points exist, that is in subcase-(i) when $e \in (-0.5, -0.46671)$ there exist one central libration point L_4 and two sets of four libration points, one each on x-axis $(L_{1,2,6,7})$ and y-axis $(L_{3,5,8,9})$, respectively. Moreover, in subcase-(ii) when $e \in (-0.457853, -0.23334)$, there exist one central libration point L_4 , four non-collinear libration points $(L_{10,\dots,13})$ on (x,y) plane and four libration points $(L_{3,5,8,9})$ on y-axis. The Newton-Raphson basins of attraction for six values of the parameter e are presented in Fig. 4(a-f), in which the first three panels correspond to the subcase-(i), while the last three panels depict the subcase-(ii).

In Fig. 4(a-c), we observe that the topology of the basins of convergence regions, on the configuration (x, y) plane, is composed by three patterns: (i) the central circular region, which is mainly occupied by well-defined basins of convergence associated with the libration points L_1 (in yellow), L_7 (in cyan), L_3 (in teal) and L_5 (in magenta), (ii) the middle region, where most of the convergence areas is covered by the shape of wings as well as by the exotic bugs shaped area and (iii) the exterior region, which corresponds to the central libration point L_4 with infinite extent of the basins of convergence.

It is observed that the basin boundaries of the middle region are highly chaotic (more accurately highly fractal) which leads to the finding that the final state of the associated initial points is highly sensitive. Therefore, we may contend that for the majority of initial conditions in the middle region, it can not be predicted from which libration point these initial conditions they attracted by. The topology of the configuration (x,y) plane changes drastically with the increase in the value of parameter e.

The most notable changes are as follows:

- The area corresponding to libration points $L_{1,7}$ on x-axis and $L_{3,5}$ on y-axis decreases.
- The extent of the basins of convergence, associated with the libration points $L_{2,6}$, which look like exotic bugs with many legs and antennas, decreases.
- The basins of convergence, associated with the libration points $L_{2,6}$ on x-axis and $L_{8,9}$ on y-axis, in the central region increase.

In panel-d, it is seen that a strip shaped region in the vicinity of the x-axis is composed by a highly chaotic mixture of initial condition. Therefore, it is impossible to predict from which libration point, the initial conditions falling

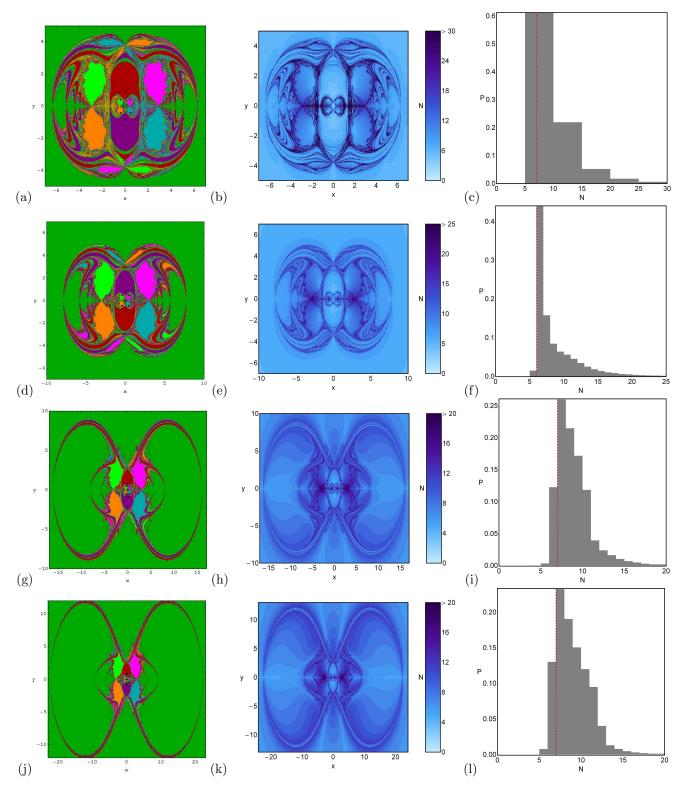


Figure 3: The Newton-Raphson basins of attraction on the (x,y) plane for the case when seven libration points exist for: (a) e = -0.1956; (d) e = -0.2129; (g) e = -0.2318; (j) e = -0.2329. The color code denoting the attractors is as follows: L_4 (green); L_8 (purple); L_9 (crimson); L_{10} (teal); L_{11} (magenta); L_{12} (orange); L_{13} (light green) and non-converging points (white). (b, e, h, k: the middle panels) the corresponding distribution of the number N of required iterations for obtaining the attracting regions, (c, f, i, l: the right panels) the corresponding probability distributions of required number of iterations for obtaining the Newton-Raphson basins of convergence, shown in panels-(a, d, g, j) respectively. The vertical, dashed, red line indicates, in each case, the most probable number N^* of iterations. The black dots show the position of the libration points. (Color figure online).

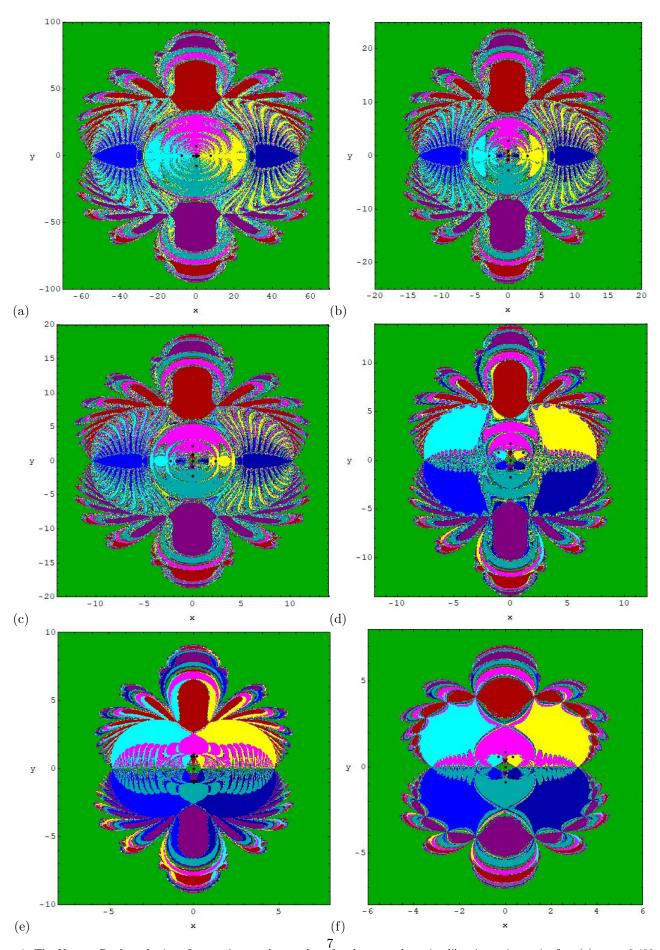


Figure 4: The Newton-Raphson basins of attraction on the xy-plane for the case when nine libration points exist for: (a) e=-0.499; (b) e=-0.485; (c) e=-0.4757; (d) e=-0.457; (e) e=-0.457; (e) e=-0.275. The color code denoting the attractors is as follows: L_1 (yellow); L_2 ($Darker\ blue$); L_4 (green); L_6 (blue); L_7 (cyan); L_8 (purple); L_9 (crimson); $L_{10}(teal)$; $L_{11}(magenta)$ and non-converging points (white). The black dots show the position of the libration points.

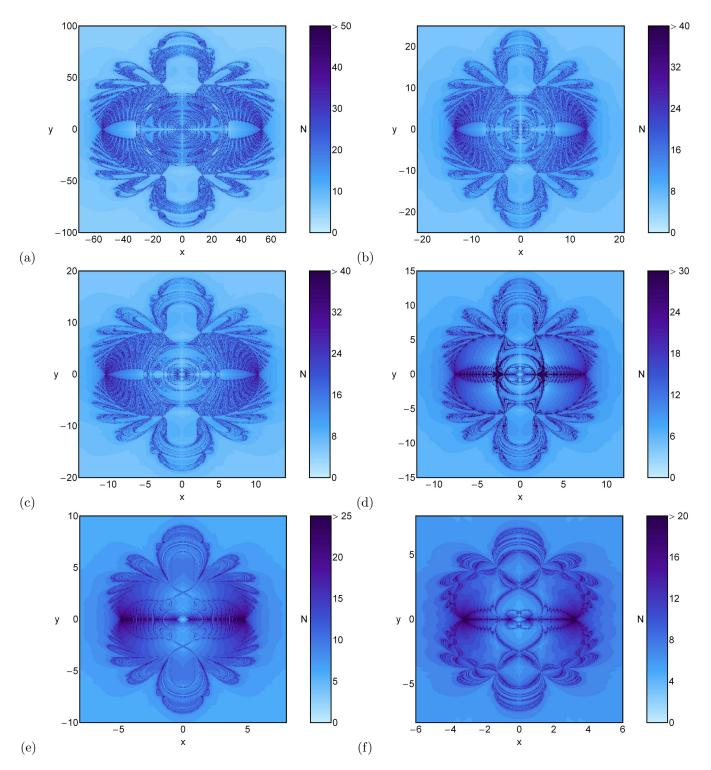


Figure 5: The corresponding distributions of the number N of the required iterations for obtaining the Newton-Raphson basins of convergence, shown in Fig. 4(a-f). (Color figure online).

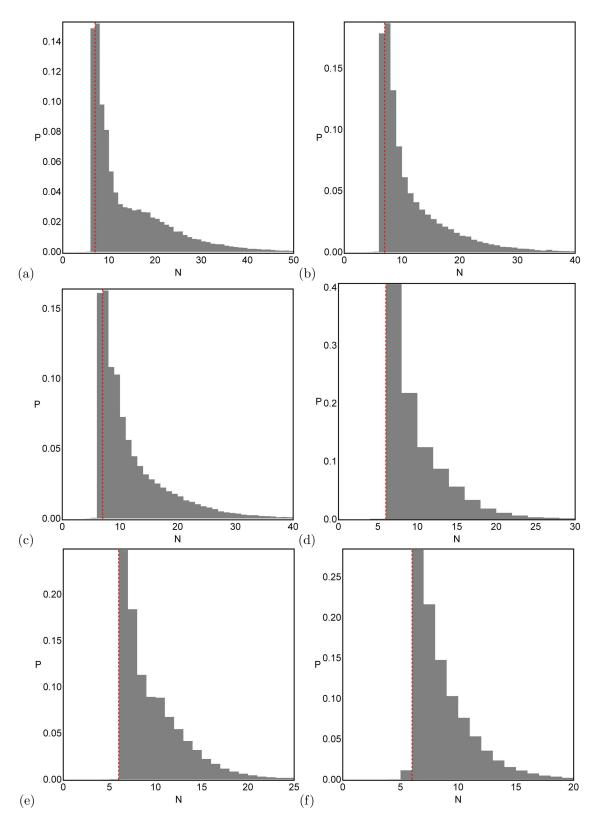


Figure 6: The corresponding probability distributions of required number of iterations for obtaining the Newton-Raphson basins of convergence, shown in Fig. 4(a-f). The vertical, dashed, red line indicates, in each case, the most probable number N^* of iterations. (Color figure online).

inside this strip are attracted by. This chaotic strip is converted into a well shaped domain of basins of convergence, as the value of the parameter e grows.

The corresponding distributions of the number N of the required iterations to obtain the predefined accuracy is given in Fig. 5(a-f). It can be observed that the initial conditions inside the attracting domains converge relatively fast (N < 25), whereas the initial conditions located in the fractal regions are the slowest converging nodes. In Fig. 6(a-f), the corresponding probability distributions are illustrated. It is observed that with increasing value of the parameter e, the most probable number N of iterations decreases from 8 (in panel: a-c) to 6 (in panel: d-f).

3.3. Case III: when eleven libration points exist

This subsection is devoted to the case when $e \in (-0.19526, -0.173395)$, where eleven libration points exist: five on the x-axis $(L_{1,2,4,6,7})$ in which L_4 is the central libration point, two on y-axis $(L_{8,9})$ and four on (x,y) plane $(L_{10,11,12,13})$. The evolution of the basins of convergence, using Newton-Raphson iterative scheme, for three values of parameter e are illustrated in Fig. 7(a, d, g).

The following observations are made for increasing value of the parameter e on the configuration (x, y) plane:

- Four lobes corresponding to the libration points on configuration (x, y) plane are present in central as well as in middle region, which look symmetrical with respect to both axes.
- Two hourglass shaped regions, associated with the libration points $L_{1,7}$ (grey and cyan colour respectively), emerge and shrink with increasing value of parameter e.
- Two thin figure-eight shaped tentacles elongated to the y-axis, originate from zenith and nadir of the middle region and lie at the y-axis with the increase in the value of parameter e. Moreover, these tentacles are composed of a chaotic mixture of initial conditions.
- The extent of the basins of convergence, corresponding to the central libration point, is always infinite
 while for all the other libration points, the domain
 of the basins of convergence is finite.

In Fig. 7 (b, e, h), the corresponding distributions of the number N of required iterations to obtain the predefined accuracy are depicted. One can notice that almost every initial condition on the configuration plane converges for N < 20 except for those points which lie on the boundaries of the basins of convergence, i.e., the rate of convergence is much slower for those points. From Fig. 7 (c, f, i), we may argue that the most probable number N^* is not constant for each panel and it increases with increasing value of the parameter e.

3.4. Case IV: when thirteen libration points exist

The following subsection deals with the case where thirteen libration points exist for $e \in (-0.46671, -0.457853)$ (case-i): L_4 central libration point, $L_{1,2,6,7}$ on x-axis, $L_{3,5,8,9}$ on y-axis and $L_{10,11,12,13}$ on (x,y) plane while for $e \in (-0.173395, 0)$ (case-ii): L_4 central libration point, $L_{1,2,3,5,6,7}$ on x-axis, $L_{8,9}$ on y-axis and $L_{10,11,12,13}$ on (x,y) plane. In Fig. 8(a-f), the Newton-Raphson basins of convergence are illustrated for six values of the parameter e. The topology of the configuration (x,y) plane changes in a drastic manner, as the value of the parameter e decreases.

When the parameter e is very close to 0, there exist eight libration points in two sets of four originating in the vicinity of each of the primaries. The basins of convergence associated with the libration points shown in panela, resemble with that of the classical restricted three-body problem. Two exotic bugs, with many legs and antennas, shown in yellow and cyan color correspond to libration points $L_{1,7}$ respectively. Moreover, the butterfly wing shaped domains of convergence associated with the libration points $L_{8,9}$ shown in purple and crimson color exist. The most notable change due to existence of eight extra libration points in the presence of a negative value of the parameter is the following four lobe appear, corresponding to non collinear libration points $(L_{10,11,12,13})$ in the vicinity of the primaries as well as at the back of both the exotic bugs. Let us denote the region at the back of exotic bugs corresponding to the libration points L_1 (yellow) and L_7 (cyan) by R_1 and R_7 respectively.

As the value of parameter e decreases, the legs and antennas of the exotic bugs shaped region decrease continuously and they are converted to a chaotic region composed of a mixture of initial conditions. This is why, the regions R_1 and R_7 increase. In these regions, the lobes corresponding to $L_{10,11}$ (in R_1) and $L_{12,13}$ (in R_7) also increase. Moreover, the basins of convergence corresponding to the libration points L_3 (gray colour in R_1) and L_5 (red colour in R_7) increase rapidly with the decrease in e. Finally, most of the regions of the basins of convergence are covered by finite domains of convergence corresponding to the libration points $L_{3,5}$ (see panel-f). The basins boundaries inside these regions are highly fractal.

The most important changes for decreasing value of parameter e can be listed as follows:

- The domain of the basins of convergence corresponding to libration points $L_{1,7,8,9}$ decrease.
- The domain of the basins of convergence corresponding to libration points $L_{3,5,10,...,13}$ increase.
- The extent of the basins of convergence associated with the central libration point L₄ is infinite whereas for other libration points, it is finite in all the cases. Moreover, the area of the basins of convergence corresponding to L₄ inside central region decreases continuously.

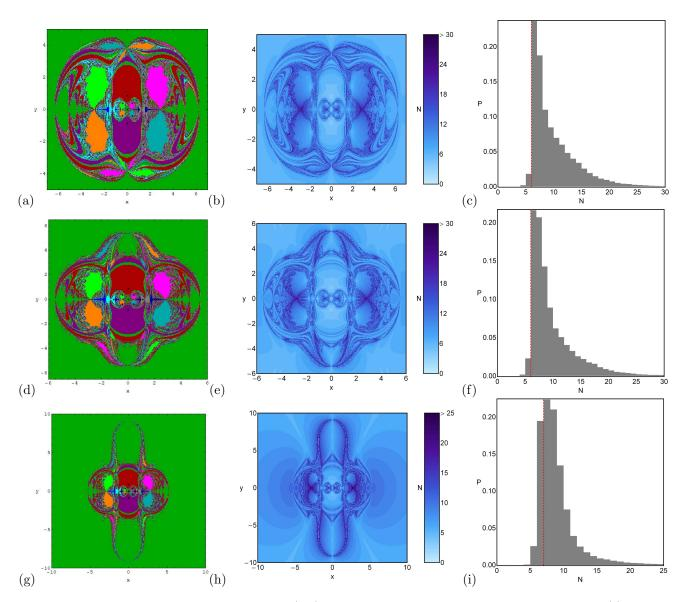


Figure 7: The Newton-Raphson basins of attraction on the (x,y) plane for the case when eleven libration points exist for: (a) e = -0.1947; (d) e = -0.1795; (g) e = -0.1743. The color code denoting the attractors is as follows: L_4 (green); L_8 (purple); L_9 (crimson); L_{10} (teal); L_{11} (magenta); L_{12} (orange); L_{13} (light green) and non-converging points (white). (b, e, h: the middle panels) The corresponding distribution of the number N of required iterations for obtaining the attracting regions, (c, f, i: the right panels) the corresponding probability distributions of required number of iterations for obtaining the Newton-Raphson basins of convergence, shown in panels-(a, d, g) respectively. The vertical, dashed, red line indicates, in each case, the most probable number N^* of iterations. The black dots show the position of the libration points. (Color figure online).

• The majority of the area of the regions $R_{1,7}$ is covered by a domain of convergence associated to the libration points $L_{1,7}$ and a prominent part of these regions is also covered by four lobes and the rest of the area is composed of highly chaotic mixtures of the initial conditions.

In Fig. 9(a-f), the distribution of the corresponding number N of iterations required for the predefined accuracy is illustrated, using tones of blue. It is seen that initial conditions falling inside the attracting regions converge relatively fast (N < 10), where as the slowest converging points (N > 30) are those which lie in the vicinity of the basin boundaries. Figure 10(a-f) deals with the corresponding probability distributions of the iterations. The red dashed line is corresponding to the most probable number N^* of iterations, which remains unchanged and equal to 7 throughout this region of values of parameter e.

to 7 throughout this region of values of parameter e. Figure 11(a,d) corresponds to the case-(ii), and we observe drastic changes in the domain of the basins of convergence for decreasing value of parameter e. In this case also the basin of convergence corresponding to central libration point L_4 has infinite extent, whereas the extent of all the other basins of attraction are finite. Observing carefully at the color coded diagram, we realize that the domain of the basins of convergence corresponding to libration points L_1 and L_7 looks like exotic bugs with many legs and many antennas, whereas the shape of the domain of convergence associated with the remaining libration points, except the central libration point L_4 , seems like butterfly wings which remain unperturbed. The most notable changes corresponding to regions R_1 and R_7 are: most of the area of the regions $R_{1,7}$ occupied by well formed finite tadpole shaped region (panel-a) corresponding to libration points $L_{10,...,13}$, which is converted to exotic bugs shaped region (combination of three well shaped region) with many legs and antennas. Moreover, these regions are filled with highly chaotic mixture of initial conditions, except those bugs shaped region, therefore it is next to impossible for an initial condition (x_0, y_0) falling inside the chaotic fractal area, its final state (attractor) is highly sensitive. In panels-(b, e), the distribution of the corresponding number N of iterations, required to obtain the predefined accuracy in our computations is illustrated. We may observe that the distribution of required iterations, corresponding to libration points in the regions $R_{1,7}$ is very abuzz. Moreover, it is almost impossible to estimate the required number of iterations for all initial conditions falling inside the regions $R_{1,7}$ to converge to any of the attractor. This phenomenon is evident from the panel-(f), where the corresponding probability distribution of iterations is illustrated. It is clear that the corresponding probability distribution extends slightly i.e. up to N=40 whereas in panel-(c) it was N=30. The most probable number N^* of iteration remains six in both the panels.

3.5. Case V: when five libration points exist

This subsection corresponds to the case e > 0, where five libration points exist in two different classes of the equilibria. These two classes are same as in the classical case i.e. the pure gravitational one where the collinear (L_1, L_4, L_7) and the triangular (L_8, L_9) libration points occur. In Fig. 12 (a), the basins of convergence associated with the libration points are presented for e = 0.4. It is observed that the basin for central libration point L_4 has infinite extent while all the remaining libration points have well formed and finite domains of convergence. In addition, the two exotic bugs with many legs and antennas still exist, corresponding to libration points $L_{1,7}$ and for other libration points the butterfly wings shaped region occur. It is observed that the geometry of the basins of convergence in the present case highly resembles to that of the classical case (see [22]).

4. Discussion and conclusions

The present study has aspired to reveal the most intrinsic properties of the Copenhagen problem with a quasi-homogeneous potential by exploring the basins of convergence associated with the coplanar libration points of this system. Using the multivariate version of the Newton-Raphson iterative scheme, we unveiled the structure of the basins of convergence on the configuration plane. In addition, the relations among the basins of convergence, the corresponding distributions of the number of required iterations, and the probability distributions are illustrated.

The most important results of our study can be recapitulated as follows:

- The parameter e has a significant influence on the dynamical properties of the present system. When e varies in the interval (-0.5,0), it is observed that the total number of the libration points changes in a drastic manner as various points originated, while several points collide with each other and disappear.
- The libration points on the (x, y) plane except on the y-axis are unstable throughout the interval (-0.5, 0). Only the libration points which lie on either x-axis or y- axis are stable for specific intervals.
- The two-dimensional planes are covered by a complicated mixture of attracting domains composed of initial conditions with highly fractal basins boundaries. In the neighbourhood of the basins boundaries, it is next to impossible to predict the final state of an initial condition since the degree of fractality is very eminent.
- In all the examined cases, the domain of convergence corresponding to the central libration point L₄ has infinite extent. In addition, the areas of the basins of convergence corresponding to the remaining libration points are finite.

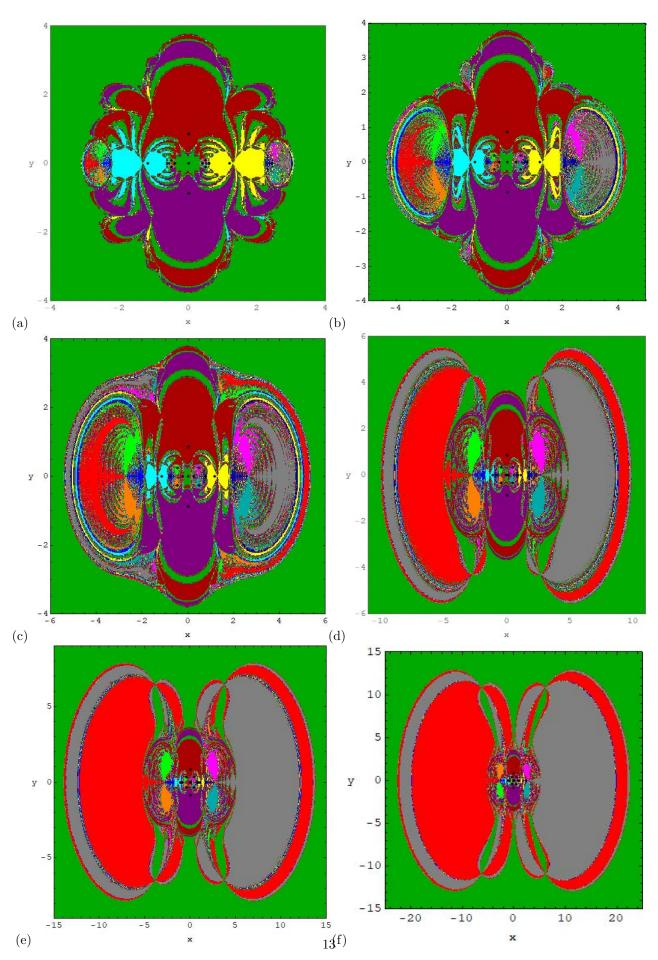


Figure 8: The Newton-Raphson basins of attraction on the xy-plane for the case when thirteen libration points exist for: (a) e=-0.05; (b) e=-0.1; (c) e=-0.125; (d) e=-0.165; (e) e=-0.171; (f) e=-0.1731. The color code denoting the attractors is as follows: L_1 (yellow); L_2 ($Darker\ blue$); L_3 (gray); L_4 (green); L_5 (red); L_6 (blue); L_7 (cyan); L_8 (purple); L_9 (crimson); L_{10} (teal); L_{11} (magenta); L_{12} (orange); L_{13} ($light\ green$) and non-converging points (white). The black dots show the position of the libration points.

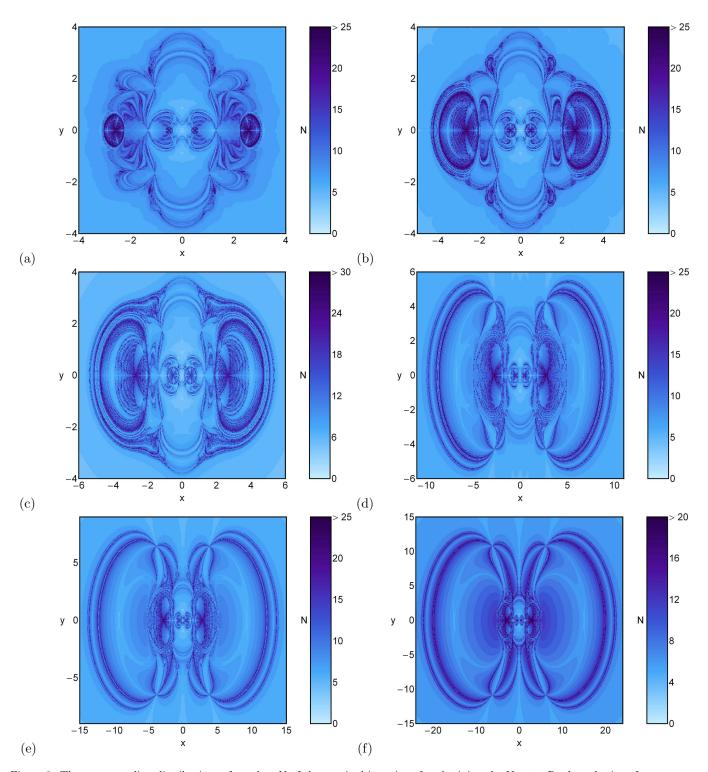


Figure 9: The corresponding distributions of number N of the required iterations for obtaining the Newton-Raphson basins of convergence, shown in Fig. 8(a-f). (Color figure online).

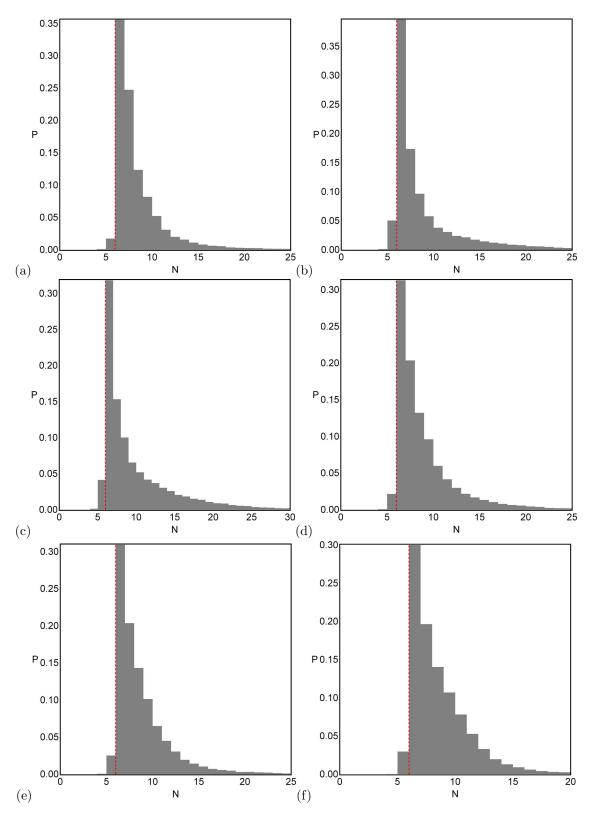


Figure 10: The corresponding probability distributions of required number of iterations for obtaining the Newton-Raphson basins of convergence, shown in Fig. 8(a-f). The vertical, dashed, red line indicates, in each case, the most probable number N^* of iterations. (Color figure online).

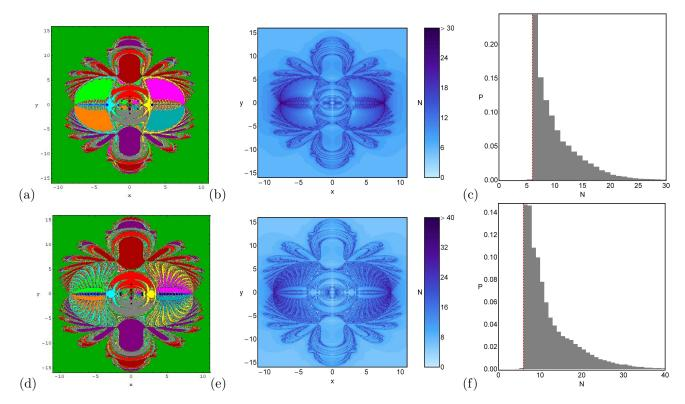


Figure 11: The Newton-Raphson basins of attraction on the xy-plane for the case when thirteen libration points exist for: (a) e = -0.457853; (d) e = -0.466. The color code denoting the attractors is as follows: L_1 (yellow); L_2 ($Darker\ blue$); L_3 (gray); L_4 (green); L_5 (red); L_6 (blue); L_7 (red); L_8 (purple); L_9 (red); L_9 (red); L_{11} (red); L_{11} (red); L_{12} (red); L_{13} (red) and non-converging points (red). (b, e: the middle panels) The corresponding distribution of the number red0 of required iterations for obtaining the attracting regions, (c, f: the right panels) the corresponding probability distributions of required number of iterations for obtaining the Newton-Raphson basins of convergence, shown in panels (a, d) respectively. The vertical, dashed, red line indicates, in each case, the most probable number red0 iterations. The black dots show the position of the libration points. (colour figure online).

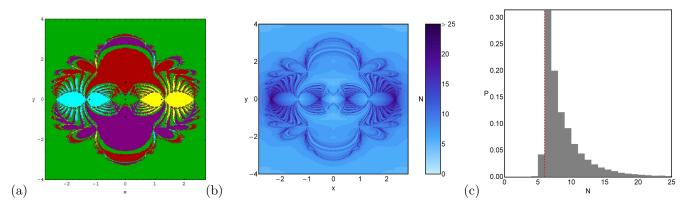


Figure 12: The Newton-Raphson basins of attraction on the (x,y) plane for the case when five libration points exist for: (a) e=0.4. The color code denoting the attractors is as in previous figures. (b: the middle panel) The corresponding distribution of the number N of required iterations for obtaining the attracting regions, (c: the right panel) the corresponding probability distributions of required number of iterations for obtaining the Newton-Raphson basins of convergence, shown in panel (a). The vertical, dashed, red line indicates the most probable number N^* of iterations.

 When e > 0 the number of the libration points as well as the basins of convergence, associated with them, almost resemble with those of the classical case where the classical Newtonian gravitation is considered.

For all the calculation and the graphical illustration presented in the paper we used the latest version 11 of Mathem We believe that the present study and the obtained results may be useful in the field of basins of convergence in dynamical systems. In future, it is worth studying some different types of iterative formulae other than the Newton-Raphson iterative scheme in order to reveal the similarities as well as the differences, regarding the domains of the basin of convergence in the Copenhagen problem with a quasi homogeneous potential.

Acknowledgments

The authors are thankful to Center for Fundamental Research in Space dynamics and Celestial mechanics (CFRSC), New Delhi, India for providing research facilities. We would also like to express our warmest thanks to the two anonymous referees for the careful reading of the manuscript and for all the apt suggestions and comments which allowed us to improve both the quality and the clarity of the paper.

Compliance with Ethical Standards

- Funding: The authors state that they have not received any research grants.
- Conflict of interest: The authors declare that they have no conflict of interest.

References

- Benet, L., Trautman, D., Seligman, T.: Chaotic scattering in the restricted three-body problem. I. The Copenhagen problem. Celest. Mech. Dvn. Astron. 66, 203-228 (1996)
- [2] Broucke, R.: Stable orbits of planets of a binary star system in the three-dimensional restricted problem. Celest. Mech. Dyn. Astron. 81, 321-341 (2001)
- [3] Croustalloudi, M., Kalvouridis, T.J.: On the structure and evolution of the basins of attraction in ring-type N-body formations. In: G. Byrd, K. Kholshevnikov, A. Myllari, I. Nikiforov, and V. Orlov (eds), "Order and Chaos in Stellar and Planetary Systems", ASP Conference Series, vol. 316, 2004, pp. 93-96, (International Conference, August 17-24/2003, Sobolev Astronomical Institute, St. Petersburg, Russia)
- [4] Croustalloudi, M. Kalvouridis, T.J.: Structure and parametric evolution of the basins of attraction in the restricted three-body problem. In: Proceedings of the 7th National Congress on Mechanics (S, June 24-26, 2004, Technical Univ. of Crete, Chania, Greece), vol. II, pp. 144-150, A. Kounadis, C. Providakis, G. Exadaktylos (eds.).
- [5] Croustalloudi, M.N., Kalvouridis, T.J.: Attracting domains in ring-type N-body formations. Planet. Space Science 55, 53-69 (2007)
- [6] Croustalloudi, M.N., Kalvouridis, T.J.: The Restricted 2+2 body problem: Parametric variation of the equilibrium states of the minor bodies and their attracting regions. ISRN Astronomy and Astrophysics Article ID 281849 (2013)
- [7] Diacu, F.N.: Near-collision dynamics for particle systems with quasi-homogeneous potentials. J. Differ. Equ. 128, 58-77 (1996)
- [8] Douskos, C.N.: Collinear equilibrium points of Hills problem with radiation and oblateness and their fractal basins of attraction. Astrophys. Space Sci. **326**, 263–271 (2010)

- [9] Fakis, D.Gn., Kalvouridis, T.J.: Dynamics of a small body in a Maxwell ring-type N-body system with a spheroid central body. Celest. Mech. Dyn. Astron. 116(3), 229–240 (2013)
- [10] Fakis, D.Gn., Kalvouridis, T.J.: On a property of the zero-velocity curves in the regular polygon problem of N+1 bodies with a quasi-homogeneous potential. Rom. Astron. J. $\bf 24(1)$, 7–26 (2014)
- For all the calculation and the graphical illustration pre- [11] Fakis, D., Kalvouridis, T.: The Copenhagen problem with sented in the paper we used the latest version 11 of Mathematica a quasi-homogeneous potential. Astrophys. Space Sci. 348, 41 (2017).
 - [12] Kalvouridis, T.J.: On some new aspects of the photogravitational Copenhagen problem. Astrophys. Space Sci. 317, 107-117 (2008)
 - [13] Kalvouridis, T.J., Gousidou-Koutita, M.Ch.: Basins of attraction in the Copenhagen problem where the primaries are magnetic dipoles. Applied Mathematics 3, 541-548 (2012)
 - [14] Perdios, E.A.: Asymptotic orbits and terminations of families in the Copenhagen problem. Astrophys. Space Sci. 240, 141152 (1996)
 - [15] Perdios, E.A.: Asymptotic orbits and terminations of families in the Copenhagen problem. II. Astrophys. Space Sci. 254, 61–66 (1997)
 - [16] Papadakis, K., Ragos, O., Lintzerinos, C.: Asymmetric periodic orbits in the photogravitational Copenhagen problem. J. Comput. Appl. Math. 227(1), 102–114 (2009)
 - [17] Szebehely, V.: Theory of orbits. Academic Press, New York (1967)
 - [18] Suraj, M.S., Aggarwal, R., Arora, M.: On the restricted four-body problem with the effect of small perturbations in the Coriolis and centrifugal forces. Astrophys. Space Sci. 362, 159(2017a)
 - [19] Suraj, M.S., Asique, M.C., Prasad, U. et al.: Fractal basins of attraction in the restricted four-body problem when the primaries are triaxial rigid bodies. Astrophys. Space Sci. 362, 211(2017b)
 - [20] Suraj, M.S., Aggarwal, R., Shalini, K. et al.: Out-of-Plane Equilibrium Points and Regions of Motion in Photogravitational R3BP when the Primaries are Heterogeneous Spheroid with Three Layers. New Astronomy, https://doi.org/10.1016/j.newast.2018.02.005 (2018a)
 - [21] Suraj, M.S., Mittal, A., Arora, M. et al.: Exploring the fractal basins of convergence in the restricted four-body problem with oblateness. International Journal of Non-Linear Mechanics 102, 62-71 (2018b)
 - [22] Zotos. E.E.: How does the oblateness coefficient influence thenature of orbits in the restricted three-body problem? Astrophys. Space Sci. 358, 1–18 (2015)
 - [23] Zotos, E.E.: Fractal basins of attraction in the planar circular restricted three-body problem with oblateness and radiation pressure. Astrophys. Space Sci. 361, 181 (2016)
 - [24] Zotos, E.E.: Basins of convergence of equilibrium points in the pseudo-Newtonian planar circular restricted three-body problem. Astrophys. Space Sci. 362, 195 (2017a)
 - [25] Zotos, E.E.: Revealing the basin of convergence in the planar equilateral restricted four-body problem. Astrophys. Space Sci. 362, 2 (2017b)
 - [26] Zotos, E.E.: Determining the Newton-Raphson basins of attraction in the electromagnetic Copenhagen problem. International Journal of Non-Linear Mechanics 90, 111-123 (2017)
 - [27] Zotos, E.E., Suraj, S.M.: Basins of attraction of equilibrium points in the planar circular restricted five-body problem. Astrophys. Space Sci. 363, 20 (2018)