Optimal LQG Control under Delay-dependent Costly Information

Dipankar Maity¹, Mohammad H. Mamduhi^{2,3}, Sandra Hirche³, Karl Henrik Johansson², and John S. Baras¹

Abstract-In the design of closed-loop networked control systems (NCSs), induced transmission delay between sensors and the control station is an often-present issue which compromises control performance and may even cause instability. A very relevant scenario in which network-induced delay needs to be investigated is costly usage of communication resources. More precisely, advanced communication technologies, e.g. 5G, are capable of offering latency-varying information exchange for different prices. Therefore, induced delay becomes a decision variable. It is then the matter of decision maker's willingness to either pay the required cost to have low-latency access to the communication resource, or delay the access at a reduced price. In this article, we consider optimal price-based bi-variable decision making problem for single-loop NCS with a stochastic linear time-invariant system. Assuming that communication incurs cost such that transmission with shorter delay is more costly, a decision maker determines the switching strategy between communication links of different delays such that an optimal balance between the control performance and the communication cost is maintained. In this article, we show that, under mild assumptions on the available information for decision makers, the separation property holds between the optimal link selecting and control policies. As the cost function is decomposable, the optimal policies are efficiently computed.

I. INTRODUCTION

In the design of closed-loop NCSs where information is exchanged between sensors, controller and actuator over a limited-resource communication network, induced transmission delay plays a key role in characterizing control performance and stability properties [1], [2]. Day-by-day increase of data volume that needs to be exchanged urges access to fast and low-error communication infrastructure to support the stringent real-time requirements of such systems. This, however, imposes higher communication and computation costs, resulting in reconsideration of employing timebased sampling techniques with equidistant fixed temporal durations. Various approaches are developed to coordinate data exchange in NCSs with the aim of reducing the total

³M. H. Mamduhi, and S. Hirche are with the Chair of Information-Oriented Control, Technical University of Munich, Arcisstraße 21, D-80290 München, Germany, {mh.mamduhi, hirche}@tum.de

This work is jointly supported by DARPA through ARO grant W911NF1410384, and by ONR grant N00014-17-1-2622, the German Research Foundation (DFG) within the Priority Program SPP 1914 "Cyber-Physical Networking", and the Knut and Alice Wallenberg Foundation, the Swedish Strategic Research Foundation, and the Swedish Research Council.

sampling and communication rate. Effective techniques such as event-based sampling, scheduling, and network pricing are introduced leading to the reduction of communication and computational costs by restricting unnecessary data sampling. Having intermittent sampling, delay is induced in various parts of the networked system which may degrade control performance. Hence, such decision makers need to be carefully designed in order to preserve stability as well as providing required quality-of-control (QoC) guarantees.

Event-based control introduced as a beneficial design framework to coordinate sampling of signals based on some urgency metrics, e.g. an action is executed only when some pre-defined events are triggered [3]. This idea received substantial attention and is further developed as a technique capable of significantly reducing sampling rate while preserving the required QoC [4]–[8]. The mentioned works, among many more, consider sporadic data sampling governed by real-time conditions of the control systems or the communication medium. Synthesis of optimal eventbased strategies in NCSs is also addressed [9]–[11]

Data scheduling is employed by communication theorists for decades as an effective resource management technique [12], [13]. By emerging NCSs as integration of multiple control systems supported by communication networks, crosslayer scheduling attracted more attentions. The reason is scheduling induces delay and affects NCS stability and QoC, hence, scheduling approaches that take into account real-time conditions of control systems become popular [8], [14], [15].

Designing price mechanisms for multi-user networks, to guarantee quality-of-service (QoS) is popular in communication [16], [17]. In these works the goal is often set to maximize the QoS, which is a network-dependent utility expressed often in form of effective bandwidth requirements. In NCSs, however, QoC is of interest which additionally takes into account users' dynamics. Optimal communication pricing aiming at maximizing the QoC in NCSs has received less attention with a few exceptions, e.g. [18], [19].

In those mentioned works, delay is considered an inevitable network-induced phenomena resulting from the employed sporadic sampling mechanisms. Novel communication technologies, e.g. 5G, offer not only "bandwidth" as the resource to pay for, but also real-time "latency". Users can decide to pay a higher price for lower latency or to delay data exchange at a reduced price. In such scenarios, the resulting induced delay plays as an explicit decision variable, i.e., users can optimize their utilities versus the communication price. In this article, we take the first steps in this direction by addressing the problem of joint optimal control and

¹D. Maity, and J. S. Baras are with the Department of Electrical & Computer Engineering, Institute for Systems Research, University of Maryland, USA, {dmaity,baras}@umd.edu

²M. H. Mamduhi, and K. H. Johansson are with the Department of Automatic Control, The Royal Institute of Technology, SE-100 44 Stockholm, Sweden, {mamduhi, kallej}@kth.se

delay-dependent switching policies for a single-loop NCS with costly communication. The switching law determines the length of delay associated with the data sent over the network. We assume that every transmission incurs a cost determined by the associated delay, such that shorter delay Z^{-d} incurs higher cost. Aggregating the LQG cost and delay-dependent communication cost over a finite horizon, we derive the optimal control and switching laws assuming that communication prices are known *apriori*. It is then shown that the optimal control and switching laws are separable in expectation, and thus can be computed offline. It guarantees switch the computational feasibility of our proposed approach.

II. PROBLEM FORMULATION

Consider an LTI controlled system, consisting of a physical plant \mathcal{P} and a controller \mathcal{C} . The plant \mathcal{P} is described by

$$x_{k+1} = Ax_k + Bu_k + w_k \tag{1}$$

where $x_k \in \mathbb{R}^n$ is the system state, $u_k \in \mathbb{R}^m$ is the control signal executed at time k, and $w_k \in \mathbb{R}^n$ is the exogenous disturbance. The constant matrices $A \in \mathbb{R}^{n \times n}$, and $B \in \mathbb{R}^{n \times m}$ describe drift matrix, and input matrix, with the pair (A, B)assumed to be controllable. The disturbance w_k and the initial state x_0 are i.i.d. random variables with realizations $w_k \sim \mathcal{N}(0, W)$, and $x_0 \sim \mathcal{N}(0, \Sigma_0)$, where $W \succeq 0$ and $\Sigma_0 \succeq 0$ denoting the variances of the respective Gaussian distributions. For the purpose of simplicity, we assume that the sensor measurements are perfect copies of state values.

In this article we address a delay-dependent LQG problem. As shown in Fig. 1, there are D number of links, each associated with a delay time $\{1, \ldots, D\}$. Selection of transmission link decides the arrival time instance of data at the controller, i.e. controller update may be delayed. Each link has a known cost of operation that increases as delay decreases. Note that, in the NCS scenario illustrated in Fig. 1, the control unit which determines the switching policy of transmission links is a separate decision making unit with specific information structure, and must be distinguished from the plant controller.

Recall that the optimal LQG control is a certainty equivalent control that uses state estimation based on regularlysampled measurements. In this work, however, the arrival of measurements and consequently the estimation quality depends on the selected delay link. Thus, unlike standard optimal LQG where there is one controller that generates the control signal, here another control unit with an appropriate information structure exists and determines the optimal strategy to select the delay links. To take this into account, we first define the binary decision variable θ_k^i as follows:

$$\theta_k^i = \begin{cases} 1, & \text{at time } k \text{ link with } i \text{ step delay is selected} \\ 0, & \text{at time } k \text{ link with } i \text{ step delay is not selected} \end{cases}$$

Based on the above definition, if $\theta_k^i = 1$, the controller has access to system state x_k at time-step k + i. We assume the possibility of selecting more than one links at each time, i.e.

$$\sum_{i=1}^{D} \theta_k^i \ge 1, \quad \forall \ k \in \{1, 2, \ldots\}$$
 (2)

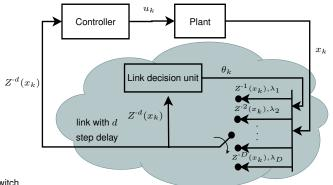


Fig. 1: Schematic of a closed-loop system with communication delay, where $Z^{-d}(x_k)$ means x_k will be received by control unit d time-steps later, at the expense of λ_d .

where, the finite variable $D \in \mathbb{N}$ denotes the maximum allowable delay. Each link with associated delay *i* is assigned a price, denoted by $\lambda_i \in \mathbb{R}^+$, to be paid if it is selected for transmission. Hence, at each time *k*, the switching decision θ_k , can be represented by a binary-valued vector as follows

$$\theta_k \triangleq [\theta_k^1, \dots, \theta_k^D]^\mathsf{T}.$$
 (3)

The prices for each communication link $i \in \{1, ..., D\}$ are denoted by λ_i , and are fixed *apriori* with the following order:

$$\lambda_1 > \lambda_2 > \ldots > \lambda_D > 0.$$

Remark 1: In this framework, a link with very large delay $D_{ol} \gg 1$ and cost $\lambda_{ol} = 0$ can be added such that a transmission becomes very unlikely. Theoretically, $D_{ol} \rightarrow \infty$, the system opts to be open-loop. In our scenario, however, system is forced to select at least one link, according to (2).

According to (3), the received state information at the controller at time-step k, denoted by \mathcal{Y}_k , is expressed as

$$\mathcal{Y}_{k} = \{\theta_{k-1}^{1} x_{k-1}, \theta_{k-2}^{2} x_{k-2}, \dots, \theta_{k-D}^{D} x_{k-D}\}$$
(4)

where, $\theta_{-1}^i = \ldots = \theta_{-D}^i = 1$, for all *i* to represent equations compactly. The system possesses two decision makers; one decides the delay link via θ_k , and one computes control signal u_k . To define the information set and the associated σ algebra available to each decision maker, we first introduce two sets $Y_k \triangleq \{\mathcal{Y}_0, \ldots, \mathcal{Y}_k\}$, and $U_k \triangleq \{u_0, \ldots, u_k\}$, containing the received state information, and control signals, up to and including time k, respectively. We now define the information sets \mathcal{I}_k and $\overline{\mathcal{I}}_k$ at time k, respectively accessible for the switching and the plant controllers, as follows:

$$\mathcal{I}_k \triangleq \{Y_{k-1}, U_{k-1}, \cup_{t=1}^{k-1} \{\theta_t\}\}, \quad \bar{\mathcal{I}}_k \triangleq \{\mathcal{I}_k, \mathcal{Y}_k, \theta_k\}.$$

At every time k, the control and delay switching strategies are measurable functions of the σ -algebras generated by $\overline{\mathcal{I}}_k$, and \mathcal{I}_k , respectively, i.e., $u_k = g_k(\overline{\mathcal{I}}_k)$, and $\theta_k = s_k(\mathcal{I}_k)$. The order of decision making in one cycle of sampling is as follows: $\cdots \rightarrow \mathcal{I}_k \rightarrow \theta_k \rightarrow \overline{\mathcal{I}}_k \rightarrow u_k \rightarrow \mathcal{I}_{k+1} \rightarrow \cdots$. In general, the computation of the optimal control u_k^* requires the knowledge of the optimal θ_k^* . However, we show later that, under the introduced information structures, θ_k^* can be computed offline, and hence computation u_k^* will not require on-line update about θ_k^* . A possible implementation of this protocol is to send the preference of selecting the delay link to a network manager (it is the communication service provider that offers different QoS (delay)) that, upon receiving the sensor data x_k , selects the preferred transmission link.

The cost function, that is jointly minimized by the two decision variables $g_k(\overline{\mathcal{I}}_k)$, and $s_k(\mathcal{I}_k)$, consists of an LQG part and communication cost. Within the finite horizon, the average cost function is stated by the following expectation

$$J(u, \theta) = \mathsf{E}\left[\sum_{t=0}^{T-1} \left[x_t^{\top} Q_1 x_t + u_t^{\top} R u_t + \theta_t^{\top} \Lambda\right] + x_T^{\top} Q_2 x_T\right],$$

where, $\Lambda \triangleq [\lambda_1, \dots, \lambda_D]^{\top}, Q_1 \succeq 0, Q_2 \succeq 0$, and $R \succ 0$.

III. OPTIMAL STRATEGIES FOR CONTROL & SWITCHING

The optimal control and switching strategies are the minimizing arguments of the latter average cost function, i.e.

$$(u^*, \theta^*) = \arg\min_{u, \theta} J(u, \theta), \tag{5}$$

where the average cost optimal value equals $J^* = J(u^*, \theta^*)$. In the sequel, we show that the problem (5) is separable in its arguments u, and θ and can be disjointly optimized offline. In fact, we show that the optimal control policy is linear, and independent from the sequence of link switching decisions θ , while the state estimation is a nonlinear function of θ , which can be found offline.

Proposition 1: An optimal strategy u^*, θ^* always exists if the Riccati equation P_k has a well defined solution for the whole horizon [0, T].

$$P_{k} = (6)$$

$$Q_{1} + A^{\mathsf{T}} \left(P_{k+1} - P_{k+1} B \left(R + B^{\mathsf{T}} P_{k+1} B \right)^{-1} B^{\mathsf{T}} P_{k+1} \right) A,$$

$$P_{\mathsf{T}} = Q_{2}$$
(7)

Remark 2: The existential condition of an optimal strategy is no different than the condition for a classical LQG optimal control problem.

A. Optimal control strategy

Knowing that $\mathcal{I}_k \subseteq \overline{\mathcal{I}}_k$, we can re-write $J(u, \theta)$ as:

$$J(u,\theta) =$$

$$\mathsf{E}\left[\mathsf{E}\left[\mathsf{E}\left[\sum_{t=0}^{T-1} [x_t^{\top} Q_1 x_t + u_t^{\top} R u_t + \theta_t^{\top} \Lambda] + x_T^{\top} Q_2 x_T | \bar{\mathcal{I}}_0\right] | \mathcal{I}_0\right]\right]$$
(8)

Thus, using the fact that u_k and θ_k are $\overline{\mathcal{I}}_k$ and \mathcal{I}_k measurable:

$$\min_{\substack{u_{[0,T-1]}\\\theta_{[0,T-1]}}} J(u,\theta) = \mathsf{E}\left[\min_{\theta_{[0,T-1]}} \mathsf{E}\left[\min_{u_{[0,T-1]}} \mathsf{E}\left[C_0(u,\theta)|\bar{\mathcal{I}}_0\right]|\mathcal{I}_0\right]\right]$$

where, $C_k(u, \theta) = \sum_{t=k}^{T-1} [x_t^\top Q_1 x_t + u_t^\top R u_t + \sum_{i=1}^{D} \theta_t^i \lambda_i] + x_T^\top Q_2 x_T$. Moreover, we define the cost-to-go J_k^* as follows:

$$J_k^* = \min_{\theta_{[k,T-1]}} \mathsf{E}\left[\min_{u_{[k,T-1]}} \mathsf{E}\left[C_k(u,\theta)|\bar{\mathcal{I}}_0\right]|\mathcal{I}_0\right],$$

which reduces the optimization problem to the compact form

$$\min_{u_{[0,T-1]},\;\theta_{[0,T-1]}}J(u,\theta)=\mathsf{E}\left[J_0^*\right].$$

It then follows that $C_k(u, \theta) = V_k(u) + \sum_{t=k}^{T-1} \sum_{i=1}^{D} \theta_t^i \lambda_i$, where $V_k(u) = \sum_{t=k}^{T-1} \left[x_t^\top Q_1 x_t + u_t^\top R u_t \right] + x_T^\top Q_2 x_T$. It is easy to verify that $V_k^* = \min_{u_{[k,T-1]}} \mathsf{E} \left[V_k(u) | \bar{\mathcal{I}}_k \right]$ is a standard LQG cost-to-go. Having this, we state Theorem 1.

Theorem 1: Given the information set \overline{I}_k , the optimal control policy $u_k^* = g_k^*(\bar{\mathcal{I}}_k), k \in \{0, \ldots, T-1\}$, which minimizes $\mathsf{E}[V_k(u)|\bar{\mathcal{I}}_k]$, is a linear feedback law of the form

$$u_k^* = -(R + B^{\mathsf{T}} P_{k+1} B)^{-1} B^{\mathsf{T}} P_{k+1} A \mathsf{E}[x_k | \bar{\mathcal{I}}_k], \quad (9)$$

where, P_k is the solution of the following Riccati equation:

$$\begin{split} P_k = & Q_1 + A^\top (P_{k+1} - P_{k+1} B \left(R + B^\top P_{k+1} B \right)^{-1} \!\! B^\top P_{k+1} \right) A, \\ P_T = & Q_2. \end{split}$$

Moreover, the optimal cost is $V_k^* = \mathsf{E}[x_k | \bar{\mathcal{I}}_k]^\mathsf{T} P_k \mathsf{E}[x_k | \bar{\mathcal{I}}_k] +$ π_k , where for all $T > t \ge k$, π_k is expressed as

$$\pi_k = \mathsf{E}\left[e_k^\mathsf{T} P_k e_k + \sum_{t=k}^{T-1} e_t^\mathsf{T} \tilde{P}_t e_t | \bar{\mathcal{I}}_k\right] + \sum_{t=k+1}^T tr(P_t W)$$

with, $e_k = x_k - \mathsf{E}[x_k | \bar{\mathcal{I}}_k], \ \tilde{P}_t = Q_1 + A^{\mathsf{T}} P_{t+1} A - P_t.$ *Proof:* The proof is presented in Appendix VII-A.

From Theorem 1, $g_k^*(\bar{\mathcal{I}}_k) = L_k \mathsf{E}[x_k | \bar{\mathcal{I}}_k]$, with L_k independent of θ . This allows us to design the control law offline, while the estimator is θ -dependent (*Proposition* 2). This is intuitive as λ_i 's are assumed to be state and time-independent. State and time dependency in prices is the subject of future work. For example when $\lambda_i = x_k^{\mathsf{T}} \mu_i^1 x_k + \mu_i^{2\mathsf{T}} x_k + \mu_i^3$, the Riccati equation of P_k in (6) will depend on the parameters $\mu_i^1, \mu_i^2, \mu_i^3$. In this work, we restrict ourselves to stateindependent, time-independent costs for the links.

B. Optimal Switching Strategy

Here we first show that the estimation at the controller is θ -dependent. It results in e_k being also θ -dependent, $\forall k > 0$.

Proposition 2: The estimator dynamics is θ -dependent s.t.

$$\hat{x}_{k} = \mathsf{E}[x_{k}|\bar{\mathcal{I}}_{k}] = \sum_{i=1}^{\min\{D,k+1\}} b_{i,k} \, \mathsf{E}[x_{k}|x_{k-i}, U_{k-1}],$$
(10)

where, $\forall k \geq 0, i \in \{1, \dots, D\}$, $b_{i,k} \in \{0, 1\}$. Moreover, $\sum_{i=1}^{\min\{D,k+1\}} b_{i,k} = 1$, and if D > k, then $\sum_{i=k+2}^{D} b_{i,k} = 0$. *Proof:* Proof is presented in the Appendix VII-B

Defining $\tau_k \triangleq \min\{D, k+1\}$, and initial condition $e_0 =$

 $x_0 - \mathsf{E}[x_0]$, and $w_{-1} = e_0$ for notational convenience; and knowing the noise realizations $\{w_{-1}, w_0, \cdots, w_{T-1}\}$ are mutually independent, it concludes from Proposition 2, that

$$e_k = x_k - \mathsf{E}[x_k | \bar{\mathcal{I}}_k] = \sum_{j=1}^{\tau_k} \sum_{i=j}^{\tau_k} b_{i,k} A^{j-1} w_{k-j}, \quad (11)$$

Defining $M_k = \mathsf{E}[e_k e_k^{\mathsf{T}} \mid \bar{\mathcal{I}}_k]$, it is straightforward to show

$$M_k = \sum_{i=1}^{\tau_k} c_{i,k} A^{i-1^{\mathsf{T}}} W_{k-i} A^{i-1},$$

where $W_{-1} = \mathsf{E}[e_0 e_0^{\mathsf{T}}] = \Sigma_0, W_0 = W_1 = \cdots = W$, and $c_{i,k} = \sum_{j=i}^{\tau_k} b_{j,k}$. Having this, one can show

$$V_k^* = \hat{x}_k^{\mathsf{T}} P_k \hat{x}_k + tr(P_k M_k) + \sum_{t=k}^{T-1} tr(\tilde{P}_t M_t) + \sum_{t=k+1}^{T} tr(P_t W).$$

Consequently, we can express J_0^* as follows:

$$J_{0}^{*} = \min_{\theta_{[0,T-1]}} \sum_{t=0}^{T-1} \left[\sum_{i=1}^{\tau_{t}} c_{i,t} tr(\tilde{P}_{t} A^{i-1} W_{t-1} A^{i-1}) + \theta_{t}^{\mathsf{T}} \Lambda \right] \\ + \hat{x}_{0}^{\mathsf{T}} P_{0} \hat{x}_{0} + \sum_{t=1}^{T} tr(P_{t} W) + tr(M_{0} P_{0}),$$
(12)

Let us define two vectors γ_t and r_t , as in the following:

$$\gamma_t \triangleq [c_{1,t}, c_{2,t}, \cdots, c_{D,t}]^\mathsf{T}, r_t \triangleq [tr(\tilde{P}_t W), tr(\tilde{P}_t A^\mathsf{T} W A), \cdots, tr(\tilde{P}_t A^{D-1} W A^{D-1})]^\mathsf{T}$$

Since the term $\hat{x}_0^{\mathsf{T}} P_0 \hat{x}_0 + \sum_{t=1}^T tr(P_t W) + tr(M_0 P_0)$ in (12), is independent of $\theta_{[0,T-1]}$, minimizing (12) is equivalent to

$$\tilde{J}_0^* = \min_{\theta_{[0,T-1]}} \sum_{t=0}^{T-1} \left[\gamma_t^{\mathsf{T}} r_t + \theta_t^{\mathsf{T}} \Lambda \right].$$
(13)

After defining $(\gamma_k)_i$ to be the *i*-th component of the vector γ_k , the optimal strategy $\theta^*_{[0,T-1]}$ is the solution of the following mixed integer nonlinear programming (MINP):

$$\min_{\theta_{[0,T-1]}} \sum_{k=0}^{T-1} \left[\theta_{k}^{\mathsf{T}} \Lambda + \gamma_{k}^{\mathsf{T}} r_{k} \right]$$
(14)
subject to
$$(\gamma_{k})_{i} = \sum_{j=i}^{D} b_{j,k}, \sum_{i=1}^{D} \theta_{k}^{i} \ge 1$$

$$b_{i,k} = \prod_{d=1}^{i-1} \prod_{j=1}^{d} (1 - \theta_{k-d}^{j}) (\vee_{l=1}^{i} \theta_{k-i}^{l})$$

$$\sum_{i=1}^{\tau_{k}} b_{i,k} = 1, \sum_{i=k+2}^{D} b_{i,k} = 0$$

$$b_{i,k} \in \{0,1\}, \theta_{k}^{i} \in \{0,1\}, \forall k \in [0,T-1], i \in [1,D],$$

Remark 3: The optimal switching strategy $\theta^*_{[0,T-1]}$ is independent of the noise realizations and can be solved offline. This result is analogous to the conclusions of [20], wherein the optimal sensor schedule for a delay-free openloop control system with linear Gaussian-disturbed sensors is shown to be independent of the Gaussian noise realizations.

To significantly reduce the computational complexity of the MINP (14), we show that the derived MINP can be equivalently re-casted as a mixed integer linear program¹ (MILP), by exploiting certain structure of the specific network setting. This will significantly reduce the computational burden as well as might provide a way to further relaxed it to a linear programming (LP) problem. For this, by replacing $\sum_{i=1}^{D} \theta_k^i \ge 1$ with $\sum_{l=1}^{D} \theta_k^i = 1$ enables us to replace $\bigvee_{l=1}^{i} \theta_{k-i}^l$ in (14) by $\sum_{l=1}^{i} \theta_{k-i}^l$. Thus, $\min_{\theta_{[0,T-1]}} \sum_{t=0}^{T-1} \left[\theta_t^T \Lambda + \gamma_t^T r_t \right]$ (15)

subject to $(\gamma_t)_i = \sum_{j=i}^{D} b_{j,t}, \quad \sum_{i=1}^{D} \theta_t^i = 1$ $b_{i,t} = \prod_{d=1}^{i-1} \prod_{j=1}^{d} (1 - \theta_{t-d}^j) (\sum_{l=1}^{i} \theta_{t-i}^l)$ $\sum_{i=1}^{\tau_k} b_{i,t} = 1, \quad \sum_{i=t+2}^{D} b_{i,t} = 0$

 $b_{i,t}\!\in\!\{0,1\}, \theta_t^i\!\in\!\{0,1\}, \; \forall t\!\in\![0,T\!-\!1], i\!\in\![1,D].$

¹There are efficient algorithms and solvers for MILPs, whereas often the LP relaxation of the MILP results in a solution close to the optimal.

Clearly, due to the conversion of an inequality constraint to an equality constraint, every feasible solution of (15) is a feasible solution for (14), and moreover the optimal value for (15) is no less than that of (14). Therefore, we only need to show that an optimal solution for (14) is a feasible solution for (15). To show this, we first claim that every θ which is feasible for (14) but not for (15) (i.e. $\sum_{i=1}^{D} \theta_k^i > 1$ for some k), there exists a $\tilde{\theta}$ which achieves a strictly lesser cost than θ . Let $1 \le i_1 < i_2 < \cdots < i_m \le D$ be the indices such that $\theta_k^{i_n} = 1$. Now we construct a new $\tilde{\theta}_k$ such that $\tilde{\theta}_k^{i_1} = 1$, and $\tilde{\theta}_k^j = 0$, for all $j \ne i_1$. Thus, $\sum_{i=1}^{D} \tilde{\theta}_k^i = 1$, whereas, $\sum_{i=1}^{D} \theta_k^i > 1$. This is done for each k such that $\sum_{i=1}^{D} \theta_k^i > 1$. It can be verified that the cost $\sum_{t=0}^{T-1} \gamma_t^T r_t$ remains the same while using $\theta_{[0,T-1]}$ or $\tilde{\theta}_{[0,T-1]}$; whereas $\sum_{t=0}^{T-1} \theta_t^T \Lambda > \sum_{t=0}^{T-1} \tilde{\theta}_t^T \Lambda$. Thus the optimal solution of (14) must be the optimal solution of (15). Relaxing the equality constraint of $b_{i,t}$ as $b_{i,t} \le (\sum_{l=1}^{i} \theta_{l-i}^l)$ results in the following MILP which is equivalent to (14):

$$\min_{\theta_{[0,T-1]}} \sum_{t=0}^{T-1} \left[\theta_t^{\mathsf{T}} \Lambda + \gamma_t^{\mathsf{T}} r_t \right]$$
(16)

subject to
$$(\gamma_t)_i = \sum_{j=i}^{D} b_{j,t}, \quad b_{i,t} \le \sum_{l=1}^{i} \theta_{t-i}^l$$

 $\sum_{i=1}^{D} \theta_t^i = 1, \quad \sum_{i=1}^{\tau_k} b_{i,t} = 1, \quad \sum_{i=t+2}^{D} b_{i,t} = 0$
 $b_{i,t} \in \{0,1\}, \quad \forall t \in [0, T-1], \quad i \in [1, D].$

Problem (16) is a relaxed version of (15), therefore, any optimal solution of (16) is also an optimal solution of (15) if it is a feasible solution for (15). At this point, it is trivial to verify that the optimal solution of (16) is a feasible (and hence optimal) solution for (15), and hence optimal for (14).

C. Communication Cost as a Constraint

So far, we have considered the cost function of the form

$$J = \min_{u,\theta} \mathsf{E}[J_{LQG} + J_{Comm}],$$

where, J_{Comm} is the communication cost. There are equivalent formulations of the this problem depending on the specific NCSs setup, e.g., constraint optimization problem:

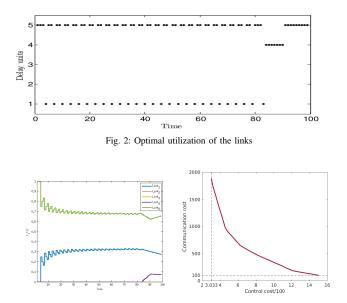
$$\min_{\substack{u_{[k,T-1]}, \ \theta_{[0,T-1]}}} \mathsf{E}\left[\sum_{t=0}^{T-1} x_t^\mathsf{T} Q_1 x_t + u_t^\mathsf{T} R u_t + x_T^\mathsf{T} Q_2 x_T \big| \mathcal{I}_k\right],$$

s.t. $\mathsf{E}\left[\sum_{t=0}^{T-1} \theta_t^\mathsf{T} \Lambda\right] \le b,$

where $b \in \mathbb{R}^+$ is the budget; or, a bi-objective problem:

$$\min_{[k,T-1], \theta_{[0,T-1]}} \left\{ f_1(u,\theta), f_2(u,\theta) \right\},$$
(17)

with $f_1 = \mathsf{E}\left[\sum_{t=0}^{T-1} x_t^\mathsf{T} Q_1 x_t + u_t^\mathsf{T} R u_t + x_T^\mathsf{T} Q_2 x_T\right]$, and $f_2 = \mathsf{E}\left[\sum_{t=0}^{T-1} \theta_t^\mathsf{T} \Lambda\right]$. The solution of the bi-objective problem is characterized by Pareto frontier. Looking at Pareto curve for the section $f_2 \leq b$, one obtains the solution of the constrained budget problem. Moreover, solving the constrained budget problem for all $b \geq 0$, the Pareto frontier for the bi-objective problem is obtained.



(a) Utilizations of different links over time: (b) Pareto front of the bi-objective problem $\rho_i(t)$ with $\Lambda = [20 \ 13 \ 8 \ 2 \ 1].$

Lemma 1: Consider the multi-objective problem

$$\min\{f_1(s), f_2(s), \cdots, f_m(s)\},$$
(18)

and the equivalent weighted cost problem:

$$\min_{s} \sum_{i=1}^{m} \alpha_{i} f_{i}(s), \quad \text{s.t. } \sum_{i=1}^{m} \alpha_{i} = 1; \quad \alpha_{i} \ge 0, \quad (19)$$

then s^* is a Pareto point for (18) if and only if s^* is the solution of (19) for some $\{\alpha_i\}$.

The Pareto frontier for (17) can be constructed by optimizing the single objective function

$$\mathsf{E}\left[\sum_{t=0}^{T-1} \alpha \left[x_t^{\mathsf{T}} Q_1 x_t + u_t^{\mathsf{T}} R u_t + x_T^{\mathsf{T}} Q_2 x_T \right] + (1-\alpha) \theta_t^{\mathsf{T}} \Lambda \right],$$
(20)

for all $\alpha \in [0, 1]$. Note that (20) is equivalent to (8) which can be solved following the discussion presented here.

IV. SIMULATION RESULTS

A. Example 1: Unstable Dynamics

Consider an NCS with unstable dynamics as:

$$x_{t+1} = \begin{bmatrix} 1.01 & 0\\ 0 & 1 \end{bmatrix} x_t + \begin{bmatrix} 0.1 & 0\\ 0 & 0.15 \end{bmatrix} u_t + \sqrt{1.5}w_t$$

where, $w_t, x_0 \sim \mathcal{N}(0, \mathbb{I}_2)$. The horizon *T* is set to be 100. There are 5 links with delays ranging from 1 to 5 time-steps and the corresponding prices are [20, 13, 8, 2, 1]. The optimal utilization of the links is shown in Fig. 2. For this choice of the parameters the network mainly uses the fastest (link 1) and the slowest (link 5) links. Only for few instances, the system utilizes the link 4 and the rest of the links are not used. Thus, we note that the measurements sent by the Link 5 is never used in estimation except towards the end. Thus, the system can remain open-loop for most of the time.

To assure our simulation setup accuracy, we set $\lambda_i = 0$ for all links, and we observe that only the fastest link is selected.

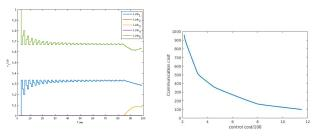


Fig. 4: First: network utilizatin over time t, Second: Pareto curve of the bi-objective problem

Similarly, setting $\lambda_i \gg 1$, the system selects the slowest link, as the communication cost is exorbitantly high compared to the LQG cost. Similar profile is observed for all Λ , when disturbance is removed, and system becomes deterministic, so the only observation required is the initial state, and no need to send any measurement at all. However, the constraint $\sum_{i=1}^{D} \theta_k^i \ge 1$, forces the system to select the slowest link. Let $\rho_i(t)$ be defined as

$$p_i(t) = \frac{\text{total utilization number of link } i}{t}$$

In Fig. 3a, we observe that mostly two of the links (fastest and slowest) are utilized, while the rest are hardly used. This behavior is linked with the structure of the MILP (16), and studying it is beyond the scope of this article. However, this raises an interesting question for multiple systems scenario: How could the links be distributed among sub-systems so that the link utilization is fair? Also, we observe that $\rho_i(t)$ is very sensitive to the variations of λ_i . The design of prices Λ , as a time-varying or state-dependent variable, to achieve a desired utilization profile, is the subject of our future study.

In Fig. 3b we show the Pareto frontier of the bi-objective problem defined in (17). We notice that the minimum LQG cost (with fastest link being always selected) achievable for this set of parameters is 303.3 and the maximum LQG cost (with cheapest link being always selected) is 1503. The minimum communication cost is 100 (since cheapest link cost =1) which is associated with the maximum LQG cost.

B. Example 2: Stable dynamics

$$\dot{x} = \begin{bmatrix} 0.5 & 0.05\\ 0.5 & 0.9 \end{bmatrix} x + \begin{bmatrix} 0.1 & 0.01\\ 0.05 & 0.15 \end{bmatrix} u + \sqrt{1.5}w_t$$

In this setting, we similarly choose a network with 5 possible delay links (delays are 1,2,3,4,5 time steps.) with the costs: [10, 8, 2.5, 1.5, 1], such that lower delays are assigned with higher costs. The network utilization is shown in Figure 4 for this system, which follows the similar pattern as in the previous example.

V. CONCLUSION

In this article we address the problem of joint optimal LQG control and delay switching strategy in an NCS with a single stochastic LTI system. Assuming that the network utilization incurs cost, i.e. transmission with shorter delay is

more costly, we derive the optimal delay switching profile. The overall cost function consisting of the LQG cost plus communication cost, is shown to be decomposable in expectation assuming *apriori* known prices. Having the separation property, the optimal laws can be computed offline as the solutions of an algebraic Riccati equation for the optimal control law, and a MILP, for the optimal switching profile.

VI. DISCUSSION

A. Stability Analysis

First, it is worth mentioning that in this work we study the finite horizon optimal design of control and transmission policies, and due to the linearity of the system dynamics, it is ensured that the state of the system remains bounded in expectation over any finite horizon time duration, if the cost of communication is finite. Therefore, talking about stability, which is an asymptotic system property, we look into the infinite time horizon. To do this, as we will discuss in the following (see Lemma 2), we consider the designed strategies in their limit ($k \to \infty$) and show that under finite prices for communication, the system is asymptotically stable in meansquare sense.

We study stability of the described control system in infinite horizon under the steady-state optimal control and transmission policies, i.e. the limit of the strategies (u_k^*, θ_k^*) , derived in the manuscript. It is straightforward to express the evolution of the system state x_k , as follows:

$$x_{k+1} = (A - BL_k)x_k + BL_k e_k + w_k,$$
 (21)

where, the estimation error e_k is defined in section III-A, and $L_k = (R + B^{\mathsf{T}}P_{k+1}B)^{-1} B^{\mathsf{T}}P_{k+1}A$. Due to the existence of exogenous stochastic disturbance, we employ the concept of Lyapunov mean-square stability (LMSS), to investigate stability properties of the closed-loop system (21). Let us first define the notion of LMSS, as follows.

Definition 1 ([21]): An LTI system with state vector X_k is said to be Lyapunov mean-square stable (LMSS) if given $\varepsilon > 0$, there exists $\rho(\varepsilon)$ such that $||X_0||_2 < \rho$ implies

$$\sup_{k>0} \mathsf{E}\left[\|X_k\|_2^2\right] \le \varepsilon.$$
(22)

From (9), one can see that the evolution of e_k is independent of the system state x_k , and is only dependent on the noise realizations, the system matrix A, and the transmission policy $\theta_{[k-D,k-1]}$. Therefore, if it is shown that the optimal control gain L_k ensures asymptotic stability of the closed-loop system $x_{k+1}^c = (A - BL_k)x_k^c$, where x_k^c is the state of the system (21) in ideal case, i.e. assuming that no transmission delay exists, then LMSS is reduced to showing that the quadratic norm of the error state e_k is, in the limit, bounded in expectation. Before stating the main stability result, we revisit the following definition and Lemma:

Definition 2 ([22]): A dynamical system $x_{k+1} = f(x_k, k), x_0 = x(0)$, is said to be uniformly asymptotically stable in large (UASL) with respect to x^* if the followings hold

- given ε > 0, there exists δ > 0 such that ||x* x₀|| ≤ δ implies that ||x_k x*|| ≤ ε, for any k > 0,
- ii. given δ > 0, there exists ε > 0 such that ||x* x₀|| ≤ δ implies that ||x_k x*|| ≤ ε, for any k > 0.

Lemma 2 ([22]): Let P_k be the solution of the following discrete Riccati operator equation

$$P_{k} = Q_{1} + A^{\mathsf{T}} \left(P_{k+1} - P_{k+1} B \left(R + B^{\mathsf{T}} P_{k+1} B \right)^{-1} B^{\mathsf{T}} P_{k+1} \right) A$$

where, $Q_1 = Q_1^{\frac{1}{2}^T} Q_1^{\frac{1}{2}}$. If (A, B) is stabilizable, and $(A, Q_1^{\frac{1}{2}})$ detectable, then P_k converges, in the operator norm, as $k \to \infty$, to a positive operator P that is the unique positive solution to the associated algebraic Riccati equation

$$P = Q_1 + A^{\mathsf{T}} \left(P - PB \left(R + B^{\mathsf{T}} PB \right)^{-1} B^{\mathsf{T}} P \right) A.$$

In addition, the control and state generated by

$$x_{k+1} = Ax_k + Bu_k, \quad x_0 = x(0),$$
$$u_k = -\left(R + B^{\mathsf{T}}PB\right)^{-1}B^{\mathsf{T}}PAx_k$$

is uniformly asymptotically stable in large (UASL) with respect to the origin $x^* = 0$.

Theorem 2: Consider an LTI system described by the discrete time dynamics (1) under the optimal state-feedback control u_k^* , and the optimal transmission control θ_k^* derived according to (5). Under the controllability and stabilizability assumptions, and also assuming that the constraint (2) holds at every time-step $k \in \{1, 2, \ldots\}$, the closed-loop system $x_{k+1} = (A - BL_k)x_k + BL_ke_k + w_k$ is Lyapunov mean-square stable.

Proof: Since the pairs (A, B) and $(A, Q_1^{\frac{1}{2}})$ are controllable and detectable, respectively, the closed-loop system $x_{k+1}^c = (A - BL_k)x_k^c$ is ensured to be UASL, assuming that no transmission delay exists, i.e. $e_k = 0$. This conclusion follows from Lemma 2. Therefore, the closed-loop matrix $(A - BL_k)$ is stable as $k \to \infty$ and $\lim_{k\to\infty} |x_k^c| \to 0$. Moreover, due to linearity of the system, it is ensured that there exists $\varepsilon_c > 0$ such that $\mathsf{E}\left[\|x_k^{c^{\mathsf{T}}} x_k^c\|_2^2\right] \leq \varepsilon_c$ at any time k. Considering the transmission delays, the term e_k appears in the dynamics. However, as e_k is independent of x_k , it is sufficient to show the quadratic norm of error state e_k is bounded in expectation for any $k \leq 0$. Hence, according to the Definition 1, it must be ensured that, given $0 < \overline{\varepsilon} < \varepsilon$, there exists $\overline{\rho}(\overline{\varepsilon})$ such that $||e_0||_2 < \overline{\rho}$ implies

$$\sup_{k\geq 0}\mathsf{E}\left[\|e_k\|_2^2\right]\leq \bar{\varepsilon}.$$

We consider the worst case evolution of error state over time, which happens when the transmission is always performed with the maximum delay, i.e. D, and consequently, the system is not updated for maximum of D-1 time-steps. We then evaluate the dynamics of error over any interval of length D-1 over which no state information has been received. Assume that at a time-step k the controller has received one state information, and then the next update happens at time k + D. Therefore, over the interval (k, k + D - 1], the controller receives no state information. From (9), we know

$$e_{k+D-1} = \sum_{j=1}^{D} A^{j-1} w_{k+D-1-j}.$$

It then follows that

$$\mathsf{E}\left[\|e_{k+D-1}\|_{2}^{2}\right] = \mathsf{E}\left[\|\sum_{j=1}^{D} A^{j-1}w_{k+D-1-j}\|_{2}^{2}\right]$$
$$= \sum_{j=1}^{D} \mathsf{E}\left[\|A^{j-1}w_{k+D-1-j}\|_{2}^{2}\right]$$
$$\leq \sum_{j=1}^{D} \|A^{j-1}\|_{2}^{2} \operatorname{tr}(W),$$

where, the second equality follows due to statistical independence of the noise realizations, and the inequality follows from the multiplicativity property of matrix norms. Note that, as the time interval (k, k + D - 1] is generic, this is the possible maximum error norm the system is expected to have at any time-step, due to not having an update for the last D-1 time-steps. This ensures that the inequality is valid for any other transmission sequence θ_k for $k \in \{1, 2, \ldots\}$, optimal or non-optimal. Finally, boundedness of the error state e_k and system state x_k^c in expectation ensures that x_k is also bounded in expectation at any time $k \in \{1, 2, \ldots\}$, which satisfies LMSS condition in *Definition* 1, and the proof is then complete.

VII. APPENDIX

A. Proof of Theorem 1

The LQG optimal value function at time k + 1 is

$$V_{k+1}^* = \min_{u_{[k+1,T-1]}} \mathsf{E} \left[\sum_{t=k+1}^{T-1} x_t^{\mathsf{T}} Q_1 x_t + u_t^{\mathsf{T}} R u_t + x_T^{\mathsf{T}} Q_2 x_T | \bar{\mathcal{I}}_{k+1} \right]$$

Knowing that $\overline{\mathcal{I}}_k \subset \overline{\mathcal{I}}_{k+1}$, the law of total expectation yields

$$\mathsf{E}[V_{k+1}^*|\bar{\mathcal{I}}_k] = \min_{u_{[k+1,T-1]}} \mathsf{E}\left[\sum_{t=k+1}^{T-1} x_t^{\mathsf{T}} Q_1 x_t + u_t^{\mathsf{T}} R u_t + x_T^{\mathsf{T}} Q_2 x_T |\bar{\mathcal{I}}_k\right]$$

Therefore, it is straightforward to re-write V_k^* as follows:

$$V_k^* = \min_{u_{[k,T-1]}} \mathsf{E}[x_k^{\mathsf{T}} Q_1 x_k + u_k^{\mathsf{T}} R u_k + V_{k+1}^* | \bar{\mathcal{I}}_k].$$
(23)

Assume that V_k^* can be expressed as follows:

$$V_k^* = \mathsf{E}[x_k | \bar{\mathcal{I}}_k]^\mathsf{T} P_k \mathsf{E}[x_k | \bar{\mathcal{I}}_k] + \pi_k \triangleq \hat{x}_k^\mathsf{T} P_k \hat{x}_k + \pi_k, \quad (24)$$

where, π_k will be derived later as a term independent of the control u_k . Having (24) assumed, (23) can be re-written as

$$V_{k}^{*} = (25)$$

$$\min_{u_{k}} \mathsf{E} \Big[x_{k}^{\mathsf{T}} Q_{1} x_{k} + u_{k}^{\mathsf{T}} R u_{k} + \hat{x}_{k+1}^{\mathsf{T}} P_{k+1} \hat{x}_{k+1} + \pi_{k+1} | \bar{\mathcal{I}}_{k} \Big].$$

We define the apriori state estimate $\hat{x}_k^- \triangleq \mathsf{E}\left[x_k | \bar{\mathcal{I}}_{k-1}\right] = A\hat{x}_k + Bu_k$. Due to the fact that

$$\mathsf{E}\left[\hat{x}_{k+1}^{\mathsf{T}}P_{k+1}\hat{x}_{k+1}^{-}|\bar{\mathcal{I}}_{k}\right] = \mathsf{E}\left[\hat{x}_{k+1}^{-\mathsf{T}}P_{k+1}\hat{x}_{k+1}|\bar{\mathcal{I}}_{k}\right] = \hat{x}_{k+1}^{-\mathsf{T}}P_{k+1}\hat{x}_{k+1}^{-}$$

then, (25) can be written as in the following:

$$V_{k}^{*} = \min_{u_{k}} \mathsf{E}[x_{k}^{\mathsf{T}}Q_{1}x_{k} + u_{k}^{\mathsf{T}}Ru_{k}|\bar{\mathcal{I}}_{k}] + \min_{u_{k}} \mathsf{E}[(A\hat{x}_{k} + Bu_{k})^{\mathsf{T}}P_{k+1}(A\hat{x}_{k} + Bu_{k})|\bar{\mathcal{I}}_{k}] + \xi_{k+1}^{\mathsf{T}}P_{k+1}\xi_{k+1} + \pi_{k+1},$$
(26)

where, $\xi_{k+1} \triangleq \hat{x}_{k+1} - \hat{x}_{k+1}^-$. It is then simple to derive the optimal control u_k^* , minimizing (26), which is of the form

$$u_k^* = -(R + B^{\mathsf{T}} P_{k+1} B)^{-1} B^{\mathsf{T}} P_{k+1} A \hat{x}_k.$$

Plugging the optimal control u_k^* in (26), together with replacing x_k with its equivalent expression $e_k + \hat{x}_k$, result in

$$V_{k}^{*} = \mathsf{E}[\hat{x}_{k}^{\mathsf{T}}(\tilde{B}^{\mathsf{T}}R\tilde{B} + \tilde{A}^{\mathsf{T}}P_{k+1}\tilde{A} + Q_{1})\hat{x}_{k}|\bar{\mathcal{I}}_{k}] + \mathsf{E}[e_{k}^{\mathsf{T}}Q_{1}e_{k} + \xi_{k+1}^{\mathsf{T}}P_{k+1}\xi_{k+1} + \pi_{k+1}|\bar{\mathcal{I}}_{k}],$$
(27)

where, $\tilde{B}_k = (R + B^{\mathsf{T}} P_{k+1} B)^{-1} B^{\mathsf{T}} P_{k+1} A$, and $\tilde{A}_k = A - B\tilde{B}_k$. The equality (27) is ensured since

$$\begin{split} \mathsf{E}[e_k^{\mathsf{T}}Q_1\hat{x}_k|\bar{\mathcal{I}}_k] &= \mathsf{E}[\hat{x}_k^{\mathsf{T}}Q_1e_k|\bar{\mathcal{I}}_k] = \\ \mathsf{E}[x_k^{\mathsf{T}}Q_1\,\mathsf{E}[x_k|\bar{\mathcal{I}}_k]|\bar{\mathcal{I}}_k] - \mathsf{E}[(\mathsf{E}[x_k|\bar{\mathcal{I}}_k])^{\mathsf{T}}Q_1(\mathsf{E}[x_k|\bar{\mathcal{I}}_k])|\bar{\mathcal{I}}_k] = 0. \end{split}$$

Comparing (27) with (24), the followings are concluded

$$\pi_{k} = \mathsf{E} \Big[e_{k}^{\mathsf{T}} Q_{1} e_{k} + \xi_{k+1}^{\mathsf{T}} P_{k+1} \xi_{k+1} + \pi_{k+1} | \bar{\mathcal{I}}_{k} \Big] \\ = \mathsf{E} \Big[\sum_{t=k}^{T-1} e_{t}^{\mathsf{T}} Q_{1} e_{t} + e_{T}^{\mathsf{T}} Q_{2} e_{T} + \sum_{t=k+1}^{T} \xi_{t}^{\mathsf{T}} P_{t} \xi_{t} | \bar{\mathcal{I}}_{k} \Big].$$
(28)

From definitions of ξ_k and e_k , it concludes for all $k \ge 1$, that

$$\xi_k + e_k = x_k - \hat{x}_k^- = Ae_{k-1} + w_{k-1}.$$

Knowing that $\mathsf{E}[\xi_k^{\mathsf{T}} P_k e_k | \bar{\mathcal{I}}_k] = \xi_k^{\mathsf{T}} P_k \mathsf{E}[e_k | \bar{\mathcal{I}}_k] = 0$, we obtain

$$\begin{split} \mathsf{E}[\xi_{k}^{\mathsf{T}}P_{k}\xi_{k}|\mathcal{I}_{k}] + \mathsf{E}[e_{k}^{\mathsf{T}}P_{k}e_{k}|\mathcal{I}_{k}] &= \mathsf{E}[(\xi_{k}+e_{k})^{\mathsf{T}}P_{k}(\xi_{k}+e_{k})|\mathcal{I}_{k}] \\ &= \mathsf{E}[(Ae_{k-1}+w_{k-1})^{\mathsf{T}}P_{k}(Ae_{k-1}+w_{k-1})|\bar{\mathcal{I}}_{k}] \\ &= \mathsf{E}[e_{k-1}^{\mathsf{T}}A^{\mathsf{T}}P_{k}Ae_{k-1}|\bar{\mathcal{I}}_{k}] + tr(P_{k}W). \end{split}$$

Then it follows that

$$\begin{split} &\mathsf{E}\left[\sum_{t=k+1}^{T} \boldsymbol{\xi}_{t}^{\mathsf{T}} \boldsymbol{P}_{t} \boldsymbol{\xi}_{t} | \bar{\mathcal{I}}_{k}\right] \!=\! \sum_{t=k+1}^{T} tr(\boldsymbol{P}_{t} \boldsymbol{W}) \\ &- \mathsf{E}\left[\sum_{t=k+1}^{T} \! \boldsymbol{e}_{t}^{\mathsf{T}} \boldsymbol{P}_{t} \boldsymbol{e}_{t} | \bar{\mathcal{I}}_{k}\right] \!+\! \mathsf{E}\left[\sum_{t=k+1}^{T} \! \boldsymbol{e}_{t-1}^{\mathsf{T}} \boldsymbol{A}^{\mathsf{T}} \boldsymbol{P}_{t} \boldsymbol{A} \boldsymbol{e}_{t-1} | \bar{\mathcal{I}}_{k}\right] \end{split}$$

Finally, defining $\tilde{P}_t = Q_1 + A^{\mathsf{T}} P_{t+1} A - P_t$, for all $T > t \ge k$, the expression (28) for π_k can be re-written as

$$\begin{aligned} \pi_{k} &= \mathsf{E}\left[\sum_{t=k}^{T-1} e_{t}^{\mathsf{T}}(Q_{1} + A^{\mathsf{T}}P_{t+1}A)e_{t} + e_{T}^{\mathsf{T}}Q_{2}e_{T}|\bar{\mathcal{I}}_{k}\right] \\ &- \mathsf{E}\left[\sum_{t=k+1}^{T} e_{t}^{\mathsf{T}}P_{t}e_{t}|\bar{\mathcal{I}}_{k}\right] + \sum_{t=k+1}^{T} tr(P_{t}W) \\ &= \mathsf{E}\left[e_{k}^{\mathsf{T}}P_{k}e_{k} + \sum_{t=k}^{T-1} e_{t}^{\mathsf{T}}\tilde{P}_{t}e_{t}|\bar{\mathcal{I}}_{k}\right] + \sum_{t=k+1}^{T} tr(P_{t}W). \end{aligned}$$

B. Proof of Proposition 2

Consider two cases; $k \ge D$, and k < D. At any time $k \ge D$, the latest information the controller can have is x_{k-1} , only if $\theta_{k-1}^1 = 1$. If $\theta_{k-1}^1 = 0$, the latest information available is x_{k-2} , only if $\theta_{k-2}^1 \lor \theta_{k-2}^2 = 1$ (' \lor ' is the logical OR operator). The algebraic representation of the logical constraint $\theta_{k-2}^1 \lor \theta_{k-2}^2 = 1$ is $\theta_{k-2}^1 + \theta_{k-2}^2 - \theta_{k-2}^1 \cdot \theta_{k-2}^2 = 1$. Similarly, we reach

$$E[x_{k}|\bar{\mathcal{I}}_{k}] = \underbrace{\theta_{k-1}^{1}}_{b_{1,k}} E[x_{k}|x_{k-1}, U_{k-1}] +$$

$$\underbrace{(1 - \theta_{k-1}^{1})(\theta_{k-2}^{1} \vee \theta_{k-2}^{2})}_{b_{2,k}} E[x_{k}|x_{k-2}, U_{k-1}] +$$

$$\underbrace{(1 - \theta_{k-1}^{1})(1 - \theta_{k-1}^{1})(1 - \theta_{k-2}^{2})(y_{k-1}^{3} - \theta_{k-1}^{i})}_{b_{2,k}} E[x_{k}|x_{k-2}, U_{k-1}] +$$

$$\underbrace{(1 - \theta_{k-1}^{1})(1 - \theta_{k-1}^{1})(1 - \theta_{k-2}^{2})(y_{k-1}^{3} - \theta_{k-1}^{i})}_{b_{2,k}} E[x_{k}|x_{k-2}, U_{k-1}] +$$

$$\underbrace{(1 - \theta_{k-1}^{1})(1 - \theta_{k-1}^{1})(1 - \theta_{k-2}^{2})(y_{k-1}^{3} - \theta_{k-1}^{i})}_{b_{2,k}} E[x_{k}|x_{k-2}, U_{k-1}] +$$

$$\underbrace{(1 - \theta_{k-1}^{1})(1 - \theta_{k-1}^{1})(1 - \theta_{k-2}^{2})(y_{k-1}^{3} - \theta_{k-1}^{i})}_{b_{2,k}} E[x_{k}|x_{k-2}, U_{k-1}] +$$

$$\underbrace{(1-\sigma_{k-1})(1-\sigma_{k-2})(1-\sigma_{k-2})(\vee_{i=1}\sigma_{k-3})}_{b_{3,k}} \mathsf{E}[x_k|x_{k-3}, O_{k-1}]$$

$$+ \cdots +$$

$$\underbrace{\prod_{d=1}^{D-1} \prod_{j=1}^{d} \left(1-\theta_{k-d}^{j}\right) \left(\vee_{i=1}^{D} \theta_{k-D}^{i}\right)}_{b_{D,k}} \mathsf{E}[x_{k}|x_{k-D}, U_{k-1}]$$

For k < D, the oldest information the controller can have is x_0 , only if $\bigvee_{i=1}^k \theta_0^i = 1$. Otherwise, if at time 0, the used link(s) had delay(s) greater than k, then x_0 is not available at time k, hence statistics of x_0 are used. Thus for k < D,

$$\begin{split} \mathsf{E}[x_{k}|\bar{x}_{k}] &= \theta_{k-1}^{1} \, \mathsf{E}[x_{k}|x_{k-1}, U_{k-1}] + \\ \left(1 - \theta_{k-1}^{1}\right) \left(\theta_{k-2}^{1} \lor \theta_{k-2}^{2}\right) \, \mathsf{E}[x_{k}|x_{k-2}, U_{k-1}] + \\ &+ \cdots + \\ \prod_{d=1}^{k-1} \prod_{j=1}^{d} \left(1 - \theta_{k-d}^{j}\right) \left(\lor_{i=1}^{k} \theta_{0}^{i}\right) \, \mathsf{E}[x_{k}|x_{0}, U_{k-1}] + \\ \prod_{d=1}^{k} \prod_{j=1}^{d} \left(1 - \theta_{k-d}^{j}\right) \, \mathsf{E}[x_{k}|\bar{x}_{0}, U_{k-1}] \end{split}$$

For k < D, the same definition of $b_{1,k}, b_{2,k}, \dots, b_{k,k}$ under-braced in (29) is used, while in addition, we define $b_{k+1,k} = \prod_{d=1}^{k} \prod_{j=1}^{d} (1 - \theta_{k-d}^{j})$ and $b_{k+2,k} = b_{k+3,k} =$ $\dots = b_{D,k} = 0$. Finally, employing $\mathbb{E}[x_k|x_{-1}, U_{k-1}] \triangleq$ $\mathbb{E}[x_k|\bar{\mathcal{I}}_0, U_{k-1}]$, the proof then readily follows.

REFERENCES

- W. P. M. H. Heemels, D. Nei, A. R. Teel, and N. van de Wouw, "Networked and quantized control systems with communication delays," in *Proceedings of the 48h IEEE Conf. on Decision and Control held jointly with 28th Chinese Control Conf.*, pp. 7929–7935, 2009.
- [2] M. S. Branicky, S. M. Phillips, and W. Zhang, "Stability of networked control systems: explicit analysis of delay," in *Proceedings of the 2000 American Control Conference.*, vol. 4, pp. 2352–2357, 2000.
- [3] B. Bernhardsson and K. J. Åström, "Comparison of periodic and event based sampling for first-order stochastic systems," in *Preprints of the* 14th IFAC World Congress, 1999.
- [4] M. H. Mamduhi, A. Molin, and S. Hirche, "On the stability of prioritized error-based scheduling for resource-constrained networked control systems," *IFAC Proceedings Volumes, 4th Workshop on Distributed Estimation and Control in Networked Systems*, vol. 46, no. 27, pp. 356 – 362, 2013.
- [5] X. Wang and M. D. Lemmon, "Event-triggering in distributed networked control systems," *IEEE Transactions on Automatic Control*, vol. 56, pp. 586–601, March 2011.
- [6] D. V. Dimarogonas, E. Frazzoli, and K. H. Johansson, "Distributed event-triggered control for multi-agent systems," *IEEE Transactions* on Automatic Control, vol. 57, pp. 1291–1297, May 2012.

- [7] D. Maity and J. S. Baras, "Event based control of stochastic linear systems," in *International Conference on Event-based Control, Communication, and Signal Processing (EBCCSP)*, pp. 1–8, 2015.
- [8] M. H. Mamduhi, A. Molin, D. Tolic, and S. Hirche, "Error-dependent data scheduling in resource-aware multi-loop networked control systems," *Automatica*, vol. 81, pp. 209 – 216, 2017.
- [9] M. Rabi, G. V. Moustakides, and J. S. Baras, "Multiple sampling for estimation on a finite horizon," in *Proceedings of the 45th IEEE Conference on Decision and Control*, pp. 1351–1357, 2006.
- [10] A. Cervin, M. Velasco, P. Marti, and A. Camacho, "Optimal online sampling period assignment: Theory and experiments," *IEEE Trans.* on Control Systems Tech., vol. 19, no. 4, pp. 902–910, 2011.
- [11] A. Molin and S. Hirche, "On the optimality of certainty equivalence for event-triggered control systems," *IEEE Transactions on Automatic Control*, vol. 58, no. 2, pp. 470–474, 2013.
- [12] L. Bao and J. J. Garcia-Luna-Aceves, "A new approach to channel access scheduling for ad hoc networks," in *Proceedings of the 7th Intl. Conf. on Mobile Computing and Networking*, pp. 210–221, 2001.
- [13] Y. Cao and V. O. K. Li, "Scheduling algorithms in broadband wireless networks," *Proceedings of the IEEE*, vol. 89, no. 1, pp. 76–87, 2001.
- [14] G. C. Walsh and H. Ye, "Scheduling of networked control systems," *IEEE Control Systems*, vol. 21, no. 1, pp. 57–65, 2001.
- [15] J. Wu, Q. S. Jia, K. H. Johansson, and L. Shi, "Event-based sensor data scheduling: Trade-off between communication rate and estimation quality," *IEEE Trans. on Automatic Control*, vol. 58, no. 4, pp. 1041– 1046, 2013.
- [16] T. Basar and R. Srikant, "Revenue-maximizing pricing and capacity expansion in a many-users regime," in *Proc. of 21st IEEE Joint Conf.* of Computer and Communication Societies, vol. 1, pp. 294–301, 2002.
- [17] J. Shu and P. Varaiya, "Pricing network services," in 22nd Joint Conf. of the IEEE Computer and Communications Societies, vol. 2, pp. 1221–1230, 2003.
- [18] A. Molin and S. Hirche, "Price-based adaptive scheduling in multiloop control systems with resource constraints," *IEEE Transactions on Automatic Control*, vol. 59, no. 12, pp. 3282–3295, 2014.
- [19] D. P. Palomar and M. Chiang, "A tutorial on decomposition methods for network utility maximization," *IEEE Journal on Selected Areas in Communications*, vol. 24, no. 8, pp. 1439–1451, 2006.
- [20] A. Logothetis and A. Isaksson, "On sensor scheduling via information theoretic criteria," in *Proceedings of the American Control Conference*, vol. 4, pp. 2402–2406, IEEE, 1999.
- [21] F. Kozin, "A survey of stability of stochastic systems," Automatica, vol. 5, no. 1, pp. 95–112, 1969.
- [22] W. W. Hager and L. L. Horowitz, "Convergence and stability properties of the discrete riccati operator equation and the associated optimal control and filtering problems," *SIAM Journal on Control and Optimization*, vol. 14, no. 2, pp. 295–312, 1976.