

The attractive behaviour of ultra-slow-roll inflation

Chris Pattison,^a Vincent Vennin,^{b,a} Hooshyar Assadullahi,^{a,c} and David Wands^a

^aInstitute of Cosmology & Gravitation, University of Portsmouth, Dennis Sciamia Building, Burnaby Road, Portsmouth, PO1 3FX, United Kingdom

^bLaboratoire Astroparticule et Cosmologie, Université Denis Diderot Paris 7, 75013 Paris, France

^cSchool of Mathematics and Physics, University of Portsmouth, Lion Gate Building, Lion Terrace, Portsmouth, PO1 3HF, United Kingdom

E-mail: christopher.pattison@port.ac.uk, vincent.vennin@port.ac.uk, hooshyar.assadullahi@port.ac.uk, david.wands@port.ac.uk

Abstract. It is often claimed that the ultra-slow-roll regime of inflation, where the dynamics of the inflaton field are friction dominated, is a non-attractor and/or transient. In this work we carry out a phase-space analysis of ultra-slow roll in an arbitrary potential, $V(\phi)$. We show that while standard slow roll is always a dynamical attractor whenever it is a self-consistent approximation, ultra-slow roll is stable for an inflaton field rolling down a convex potential with $M_{\text{Pl}}V'' > |V'|$ (or for a field rolling up a concave potential with $M_{\text{Pl}}V'' < -|V'|$). In particular, when approaching a flat inflection point, ultra-slow roll is always stable and a large number of e -folds may be realised in this regime. However, in ultra-slow roll, $\dot{\phi}$ is not a unique function of ϕ as it is in slow roll and dependence on initial conditions is retained. We confirm our analytical results with numerical examples.

Keywords: physics of the early universe, inflation

Contents

1	Introduction	1
2	Inflaton dynamics and definitions	3
2.1	Hubble-flow parameters	3
2.2	Field acceleration parameter	3
2.3	Slow-roll inflation	4
2.4	Ultra-slow roll inflation	5
3	Stability analysis	6
3.1	Dynamical equation for the relative field acceleration	6
3.2	Slow-roll limit	7
3.3	Ultra-slow-roll limit	8
4	Examples	10
4.1	Starobinsky inflation	10
4.2	Cubic inflection point potential	12
5	Conclusions	20

1 Introduction

Cosmological inflation [1–6] is the leading paradigm of very early Universe physics, and describes a period of accelerated expansion immediately after the Big Bang. It successfully solves many problems of standard hot big bang cosmology, and also provides seeds (in the form of quantum fluctuations) that are amplified to become the large-scale structure we see today [7–12].

The simplest realisation of inflation is when the accelerated expansion is driven by a single scalar field ϕ , called the inflaton. Its classical equation of motion in a Friedmann-Lemaître-Robertson-Walker (FLRW) cosmology is given by the Klein-Gordon equation

$$\ddot{\phi} + 3H\dot{\phi} + V'(\phi) = 0, \quad (1.1)$$

where a dot denotes a derivative with respect to cosmic time t , V' is the derivative of the potential with respect to the inflaton field value, and $H = \dot{a}/a$ is the Hubble expansion rate (a being the scale factor), that satisfies the Friedmann equation

$$H^2 = \frac{1}{3M_{\text{Pl}}^2} \left(V + \frac{\dot{\phi}^2}{2} \right), \quad (1.2)$$

where $M_{\text{Pl}} = (8\pi G_{\text{N}})^{-1/2}$ is the reduced Planck mass. It is generically not possible to solve this system of equations analytically, and so approximations are often made to simplify the dynamics.

The most common approximation is that of slow-roll (SR) inflation. In this regime, one takes $\dot{\phi}^2 \ll V(\phi)$, so the energy budget of the inflaton is potential dominated and Eq. (1.2) reads $H^2 \simeq V/(3M_{\text{Pl}}^2)$. Under this approximation, one also neglects the acceleration term $\ddot{\phi}$ in the Klein-Gordon equation (1.1), and hence the equation of motion becomes first order,

$$\dot{\phi}_{\text{SR}} \simeq -\frac{V'}{3H}. \quad (1.3)$$

However, there are regimes in which this approximation is not a valid one. For instance, one can imagine cases where the potential of the inflaton becomes very flat, so $V'(\phi) \rightarrow 0$, and SR begins to break down. A simple example of this is a potential with a flat inflection point at which $V' = V'' = 0$. Under the SR approximation, Eq. (1.3) would give us $\dot{\phi} = 0$ at the inflection point, and so the inflaton rolling down this potential would come to a complete stop at the flat point of the potential. In practice, we may expect the residual (although small) kinetic energy to carry the field through the inflection point, contrary to the SR prediction. This motivates us to study these very flat regions in the potential, when SR is violated and a phase of so-called “ultra-slow-roll” (USR) [13, 14], or “friction dominated”, inflation takes place.

Let us take a moment at this point to clear up the nomenclature surrounding “ultra-slow-roll” inflation and similar scenarios, as this can sometimes be unclear in the literature. “Ultra-slow roll” is the name we use to describe the situation when the potential of the inflaton is very flat, so that $V' \simeq 0$, and hence from the Klein-Gordon equation (1.1)

$$\ddot{\phi}_{\text{USR}} \simeq -3H\dot{\phi}_{\text{USR}}. \quad (1.4)$$

“Constant-roll” inflation [15–19] is intended to be a generalisation of ultra-slow-roll inflation, and is simply defined as a regime where $-\ddot{\phi}/(3H\dot{\phi}) = \text{constant}$, and this constant is not necessarily equal to 1. However, often when constant-roll inflation is considered, ultra-slow roll is actually a singular point of the equations studied, and so the analysis does not include ultra-slow roll. One must thus be careful when calling constant-roll inflation a generalisation of ultra-slow roll. Another situation where SR is violated is “fast-roll” inflation [20], where the effective mass of the inflaton is of the same order as H and all three terms in the Klein-Gordon equation (1.1) are of comparable magnitude (in the “ultra-fast roll” limit, the friction term is subdominant).

In this work, we are interested in the stability properties of USR inflation. While SR inflation is known to be a dynamical attractor [21–24], it is often claimed in the literature that USR is always non-attractive [19, 25–28]. However, this conclusion is obtained from investigating constant-roll inflation, which is supported only by a very specific class of potentials and which, as already pointed out, only reduces to USR in a (singular) limit. This is why we carry out a generic analysis of USR that does not assume a specific potential. We will derive a simple criterion on the potential for when it is stable.

This paper is arranged as follows. In Sec. 2 we introduce our notations and discuss the SR and USR regimes of the inflaton dynamics. In Sec. 3 we discuss the possibility of a stable USR period and derive a necessary and sufficient condition for stability in

USR. We then demonstrate how this condition can be applied to some simple examples in Sec. 4, and conclude in Sec. 5.

2 Inflaton dynamics and definitions

We begin by discussing the formalism and language we will use to construct and define USR, and explain how it differs from SR.

2.1 Hubble-flow parameters

Before making any approximations, let us first introduce the set of Hubble-flow parameters. Starting from $\epsilon_0 \equiv H_{\text{in}}/H$, one can define

$$\epsilon_{n+1} \equiv \frac{d \ln(\epsilon_n)}{dN}, \quad (2.1)$$

where $N \equiv \ln a = \int H dt$ is the number of e -folds. Inserting the Klein-Gordon equation (1.1) in the time derivative of the Friedmann equation (1.2), one obtains the first dimensionless Hubble-flow parameter

$$\epsilon_1 \equiv -\frac{\dot{H}}{H^2} = 3 \frac{\dot{\phi}^2/2}{V + \dot{\phi}^2/2}. \quad (2.2)$$

The condition for inflation, $\ddot{a} > 0$, corresponds to $\epsilon_1 < 1$ since $\epsilon_1 = 1 - a\ddot{a}/\dot{a}^2$. Inserting the Klein-Gordon equation (1.1) in the time derivative of Eq. (2.2), one obtains the second dimensionless Hubble-flow parameter

$$\epsilon_2 \equiv \frac{\dot{\epsilon}_1}{H\epsilon_1} = 6 \left(\frac{\epsilon_1}{3} - \frac{V'}{3H\dot{\phi}} - 1 \right). \quad (2.3)$$

In general, there is no requirement that ϵ_2 is small during inflation, in contrast to ϵ_1 .

2.2 Field acceleration parameter

We now introduce the field acceleration parameter f , that quantifies the relative importance of the acceleration term compared with the friction term in the Klein-Gordon equation (1.1),

$$f \equiv -\frac{\ddot{\phi}}{3H\dot{\phi}} = 1 + \frac{V'}{3H\dot{\phi}}. \quad (2.4)$$

In the second equality of the above expression, we have used the Klein-Gordon equation (1.1). The field acceleration parameter can be expressed in terms of the first two Hubble-flow parameters, as can be seen from combining Eqs. (2.2) and (2.3) with Eq. (2.4),

$$f = \frac{2\epsilon_1 - \epsilon_2}{6}. \quad (2.5)$$

Since f is a function of ϕ and $\dot{\phi}$, phase space (which is usually parametrised by ϕ and $\dot{\phi}$) can also be parametrised by ϕ and f . This will prove useful in the following. To

this end, let us express $\dot{\phi}$ in terms of ϕ and f , which can be done by combining Eqs. (1.2) and (2.5),

$$\dot{\phi}^2 = V \left[\sqrt{1 + \frac{2M_{\text{Pl}}^2}{3(f-1)^2} \left(\frac{V'}{V} \right)^2} - 1 \right]. \quad (2.6)$$

Thus by combining Eqs. (2.2) and (2.6), one can write the first Hubble flow parameter as

$$\epsilon_1 = 3 \frac{\sqrt{1 + \frac{2M_{\text{Pl}}^2}{3(1-f)^2} \left(\frac{V'}{V} \right)^2} - 1}{\sqrt{1 + \frac{2M_{\text{Pl}}^2}{3(1-f)^2} \left(\frac{V'}{V} \right)^2} + 1}. \quad (2.7)$$

The condition for inflation to take place, $\epsilon_1 < 1$, then reads

$$\frac{M_{\text{Pl}}}{|1-f|} \left| \frac{V'}{V} \right| < \frac{3}{\sqrt{2}}. \quad (2.8)$$

We will often work in the quasi-de Sitter (quasi-constant-Hubble) approximation which corresponds to $\epsilon_1 \ll 1$, and hence $[M_{\text{Pl}}/|1-f|]|V'/V| \ll 1$.

2.3 Slow-roll inflation

Slow-roll inflation corresponds to the regime where all Hubble flow parameters are much smaller than one, i.e. $|\epsilon_n| \ll 1$ for $n \geq 1$. From Eq. (2.2), this means that the kinetic energy of the inflaton field is much smaller than its potential energy, and from Eq. (2.4), it implies that the acceleration of the inflaton field can be neglected¹ compared with its friction, so the dynamical system boils down to

$$H_{\text{SR}}^2 \simeq \frac{V}{3M_{\text{Pl}}^2} \quad \text{and} \quad 3H\dot{\phi}_{\text{SR}} \simeq -V', \quad (2.9)$$

and hence $|f| \ll 1$. In this limit, $\dot{\phi}$ is determined completely by the gradient of the potential and a single trajectory is selected out in phase space since $\dot{\phi}_{\text{SR}}$ has no dependence on initial conditions. One notices that while SR is usually defined as $|\epsilon_n| \ll 1$ for all $n \geq 1$, the above system only relies on $\epsilon_1 \ll 1$ and $|\epsilon_2| \ll 1$.

Since $\dot{\phi}$ is an explicit function of ϕ through Eq. (2.9), any phase space function can be written as a function of ϕ only. For the first Hubble-flow parameter and the field acceleration parameter, substituting Eq. (2.9) into Eqs. (2.2) and (2.4), one obtains

$$\epsilon_{1\text{SR}} \simeq \frac{M_{\text{Pl}}^2}{2} \left(\frac{V'}{V} \right)^2, \quad (2.10)$$

$$f_{\text{SR}} \simeq \frac{M_{\text{Pl}}^2}{3} \left[\frac{V''}{V} - \frac{1}{2} \left(\frac{V'}{V} \right)^2 \right]. \quad (2.11)$$

¹In this sense SR corresponds to quasi-equilibrium, i.e. zero net force with frictional force equal and opposite to the force from the potential gradient.

For a given inflationary potential $V(\phi)$, the existence of a regime of SR inflation can thus be checked by verifying that the potential slow-roll parameters ϵ_V and η_V , defined as

$$\epsilon_V \equiv \frac{M_{\text{Pl}}^2}{2} \left(\frac{V'}{V} \right)^2 \quad \text{and} \quad \eta_V \equiv M_{\text{Pl}}^2 \frac{V''}{V}, \quad (2.12)$$

remain small,

$$\epsilon_V \ll 1 \quad \text{and} \quad |\eta_V| \ll 1. \quad (2.13)$$

2.4 Ultra-slow roll inflation

In the ultra-slow roll regime it is the driving term, corresponding to the gradient of the potential, that is neglected in the Klein-Gordon equation (1.1), rather than the field acceleration. This corresponds to the relative field acceleration $f \approx 1$ in Eq. (2.4), leading to Eq. (1.4). Note that if ϕ follows the gradient of its potential, then $\dot{\phi}V' = \dot{V} < 0$ and conversely $\dot{\phi}V' > 0$ if the field evolves in the opposite direction. From Eq. (2.4), one can thus see that $f < 1$ corresponds to situations where the inflaton rolls down its potential and $f > 1$ to cases where the field climbs up its potential.

Integrating Eq. (1.4) leads to the USR solution

$$\dot{\phi}_{\text{USR}} \propto e^{-3N}. \quad (2.14)$$

This is the USR limit in which one takes $V' = 0$, but we shall see later that other solutions exist approaching USR when V' does not exactly vanish. Instead of being driven by V' as in the SR case (1.3), here the time derivative $\dot{\phi}_{\text{USR}}$ is exponentially decreasing with the number of e -folds. If we also assume quasi-de Sitter ($\epsilon_1 \ll 1$), the above can be integrated as

$$\phi_{\text{USR}} - \phi_{\text{USR},*} \simeq \frac{1}{3} \frac{\dot{\phi}_{\text{USR},*}}{H_*} \left[1 - e^{-3(N-N_*)} \right], \quad (2.15)$$

where the star denotes some reference time. Thus the USR solution may be thought of as the free or transient response of the scalar field in an expanding FRLW cosmology. It is independent of the shape of the potential, but depends instead on the initial value of the field and its time derivative, ϕ_* and $\dot{\phi}_*$.

Despite the different background evolution, linear fluctuations of a massless field about ultra-slow-roll inflation have the same scale-invariant form as during slow-roll inflation [14, 29, 30]. This is a striking example of the invariance of field perturbations under “duality” transformations [28, 31].

The condition under which USR takes place reads $|f - 1| \ll 1$, which implies that $3H|\dot{\phi}| \gg |V'|$. Clearly this is possible for any finite potential gradient so long as we have a sufficiently large field kinetic energy. However, in order to have inflation we also need to have $\epsilon_1 < 1$, which from Eq. (2.8) corresponds to

$$\epsilon_V < \frac{9}{4} (1 - f)^2, \quad (2.16)$$

where ϵ_V is the first potential slow-roll parameter given in Eq. (2.12). The quasi-de Sitter approximation $\epsilon_1 \ll 1$ simply corresponds to $\epsilon_V \ll (1 - f)^2$. Comparing this

relation with Eq. (2.13), one can see that USR inflation requires a potential that is even flatter than what SR imposes at the level of ϵ_V (hence the name “ultra”-slow roll, which is otherwise not so apt since SR and USR are disjoint regimes), but that no constraint is required on η_V , i.e. on the second derivative of the potential.

In the following, we thus distinguish two regimes: USR, that corresponds to $|f - 1| \ll 1$, and USR *inflation*, that corresponds to $\sqrt{\epsilon_V} \ll |f - 1| \ll 1$.

3 Stability analysis

USR is often referred to as a transient or non-attractor solution during inflation [19, 25–28]. This is because of results in constant-roll models [15–19], where the field acceleration parameter f defined in Eq. (2.4) is taken to be a constant. In the Hamilton-Jacobi formalism, this corresponds to taking $H(\phi) \propto \exp(\pm\sqrt{3f/2}\phi/M_{\text{Pl}})$, and the potentials that support such a phase of constant roll can be obtained from $V = 3M_{\text{Pl}}^2 H^2 - 2M_{\text{Pl}}^4 H'^2$. In these potentials, the constant-roll solution is only one possible trajectory in phase space and one can study its stability. One finds that the constant-roll solution is an attractor if $f < 1/2$ [16]. This excludes the USR limit $f \simeq 1$, which could lead to the incorrect conclusion that USR is always unstable. However this result only applies to the family of potentials mentioned above. Moreover, it is singular in the limit $f \rightarrow 1$ since combining the equations above, one finds $V \equiv \text{constant}$ in that case, for which $f = 1$ is the only solution so nothing can be concluded about its attractive or non-attractive behaviour.

This motivates us to go beyond these considerations and to study the phase-space stability of USR in a generic potential.

3.1 Dynamical equation for the relative field acceleration

Since the field acceleration parameter, f , quantifies the importance of the acceleration term in the Klein-Gordon equation (1.1), it essentially parameterises whether we are in SR ($|f| \ll 1$) or USR ($|f - 1| \ll 1$). As such, knowing the evolution of f tells us which regime we are in and when we transition from one to the other, and will allow us to study the stability of the two regimes. As such, we seek a dynamical equation for f .

We begin by recasting Eq. (1.1) with ϕ as the “time” variable, which reduces the equation to a first-order differential equation, namely

$$\frac{d\dot{\phi}}{d\phi} + 3H + \frac{V'}{\dot{\phi}} = 0, \quad (3.1)$$

which can also be written as

$$\frac{d}{d\phi} (\dot{\phi}^2) = -2V' \frac{f}{f-1}. \quad (3.2)$$

Combined with Eq. (2.6) this leads to an equation for the evolution of f ,

$$\frac{df}{d\phi} = \frac{3}{2M_{\text{Pl}}^2} \frac{V}{V'} (f-1)^2 (f+1) \left[\sqrt{1 + \frac{2M_{\text{Pl}}^2}{3(f-1)^2} \left(\frac{V'}{V} \right)^2} - \frac{1-f}{1+f} \right] - (1-f) \frac{V''}{V'}. \quad (3.3)$$

This can be written in terms of the potential slow-roll parameters (2.12) as

$$\frac{df}{d\phi} = \frac{3}{2M_{\text{Pl}}} \frac{(f-1)^2(f+1)}{\sqrt{2\epsilon_V}} \left[\sqrt{1 + \frac{4\epsilon_V}{3(f-1)^2}} - \frac{1-f}{1+f} \right] - \frac{(1-f)\eta_V}{2M_{\text{Pl}}\sqrt{2\epsilon_V}}. \quad (3.4)$$

Note that this equation is exact and does not make any assumption about the smallness or otherwise of the slow-roll parameters.

3.2 Slow-roll limit

We shall begin our stability analysis by considering the slow-roll case. If we expand the right-hand side of Eq. (3.4) to first order in the potential slow-roll parameters (2.12) and take f to be of first order in the slow-roll parameters as suggested by Eq. (2.11), one obtains

$$\frac{V'}{V} \frac{df}{d\phi} \simeq \frac{1}{2} \left(\frac{V'}{V} \right)^2 - \frac{V''}{V} + \frac{3}{M_{\text{Pl}}^2} f. \quad (3.5)$$

We see that the right-hand side of Eq. (3.5) vanishes for the slow-roll solution (2.11), which is consistent with the fact that f is first order in the slow-roll parameters and $V'/V df/d\phi \simeq df/dN$ is second order in slow roll.

The stability of the slow-roll solution can then be studied by considering a deviation from Eq. (2.11) parametrised by

$$f \simeq f_{\text{SR}} + \Delta. \quad (3.6)$$

In this expression, f_{SR} is given by Eq. (2.11) plus corrections that are second order in slow roll and Δ describes deviations from slow roll that are nonetheless first order in slow-roll parameters or higher. For instance, we imagine that initially, one displaces f from the standard slow-roll expression given in Eq. (2.11) (e.g. by adding another linear combination of some slow-roll parameters) and study how this displacement evolves in time. By substituting Eq. (3.6) into Eq. (3.5), one obtains

$$\frac{V'}{V} \frac{d\Delta}{d\phi} \simeq \frac{3}{M_{\text{Pl}}^2} \Delta, \quad (3.7)$$

which at leading order in slow roll, using Eq. (2.9), can easily be solved to give

$$\Delta \simeq \Delta_{\text{in}} \exp[-3(N - N_{\text{in}})], \quad (3.8)$$

which is always decreasing as inflation continues. This shows that SR is a stable attractor solution whenever the consistency conditions (2.13) are satisfied. This is of course a well-known result [21, 22] but it is interesting to see how it can be formally proven in the formalism employed in this work.

3.3 Ultra-slow-roll limit

In the ultra-slow-roll limit we have $f = 1$, which we can readily see is a fixed point of Eq. (3.3) for any potential. We can therefore carry out a generic stability analysis of this fixed point that is valid for any potential. The results will be illustrated with two specific models in Sec. 4.

The strategy is to linearise Eq. (3.3) around $f = 1$ by parameterising

$$f = 1 - \delta, \quad (3.9)$$

where we assume $|\delta| \ll 1$ in order to study small deviations from USR. The only ambiguity is in the argument of the square root in Eq. (3.3), that reads $1 + \epsilon_V/(6\delta^2)$, since both ϵ_V and δ are small numbers. However, from Eq. (2.16) and the discussion below it, one recalls that inflation requires $\epsilon_V < 9\delta^2/4$, and $\epsilon_V \ll \delta^2$ ensures quasi de-Sitter inflation $\epsilon_1 \ll 1$. This is why Eq. (3.3) should be expanded in the USR *inflation* limit $\sqrt{\epsilon_V} \ll |\delta| \ll 1$,² which gives rise to

$$\frac{d\delta}{d\phi} \simeq -\frac{3}{M_{\text{Pl}}^2} \frac{V}{V'} \delta^2 + \frac{V''}{V'} \delta. \quad (3.13)$$

The right-hand side of this expression is proportional to $\delta - \eta_V/3$, so which term dominates depends on the magnitude $|\delta|$ with respect to $|\eta_V|$. Since δ must be larger than $\sqrt{\epsilon_V}$, two possibilities have to be distinguished.

3.3.1 Case $\eta_V^2 < \epsilon_V$

In this case the condition for USR inflation, $\sqrt{\epsilon_V} \ll |\delta|$, guarantees that $|\delta| \gg \eta_V$ and the first term on the right-hand side of Eq. (3.13) dominates,

$$\frac{d\delta}{d\phi} \simeq -\frac{3}{M_{\text{Pl}}^2} \frac{V}{V'} \delta^2. \quad (3.14)$$

²An expansion in the USR *non-inflating* limit, $|\delta| \ll \sqrt{\epsilon_V}$ and $|\delta| \ll 1$, can also be performed along similar lines. At linear order in δ , Eq. (3.3) gives rise to

$$\frac{d\delta}{d\phi} \simeq \left[-\frac{\sqrt{6}}{M_{\text{Pl}}} \text{sign}(V'\delta) + \frac{V''}{V'} \right] \delta. \quad (3.10)$$

If the field follows the gradient of its potential, one obtains the stability condition

$$\frac{V''}{|V'|} > \frac{\sqrt{6}}{M_{\text{Pl}}}, \quad (3.11)$$

and conversely, if the field climbs up the potential, one gets $V''/|V'| < -\sqrt{6}/M_{\text{Pl}}$. The solution to Eq. (3.10) reads

$$\delta \simeq \delta_{\text{in}} \frac{V'(\phi)}{V'(\phi_{\text{in}})} \exp\left(\sqrt{6} \frac{|\phi - \phi_{\text{in}}|}{M_{\text{Pl}}}\right). \quad (3.12)$$

To determine how ϵ_1 varies, one can plug Eq. (3.12) into Eq. (2.7). One finds that if the field follows the gradient of its potential, then ϵ_1 decreases if $\epsilon_V < 3$ and increases otherwise, and it always decreases if the field climbs up its potential. When ϵ_1 decreases, it may become smaller than one at some point, and a phase of USR *inflation* starts, whose stability properties are discussed in the main text.

As explained at the beginning of Sec. 2.4, if the field follows the gradient of its potential, $f < 1$ and $\delta > 0$. If $V' > 0$ and ϕ decreases with time, then from Eq. (3.14) δ increases with time and USR is unstable. If $V' < 0$ and ϕ increases with time, then again δ increases with time and USR is still unstable. Conversely, if we have $f > 1$ and $\delta < 0$, so that the field climbs up the potential, if $V' > 0$ then ϕ increases with time and so does δ , so USR is unstable, and if $V' < 0$ then ϕ decreases with time and USR is still unstable.

We conclude that USR inflation is always unstable in that case. The example discussed in Sec. 4.1 corresponds to this situation.

3.3.2 Case $\epsilon_V < \eta_V^2$

In this case, which term dominates in Eq. (3.13) depends on the magnitude of δ . However, strictly speaking, a stability analysis of the fixed point $\delta \sim 0$ should only deal with its immediate neighbourhood, i.e. with the smallest possible values of $|\delta|$ which in this case are smaller than $|\eta_V|$ (notice that if $|\eta_V| \gtrsim 1$ this becomes true for all $\sqrt{\epsilon_V} \ll |\delta| \ll 1$). The second term in Eq. (3.13) then dominates and one has

$$\frac{d\delta}{d\phi} \simeq \frac{V''}{V'} \delta. \quad (3.15)$$

A similar discussion as in the previous case can be carried out, by first considering the situation where the field follows the gradient of its potential, so $f < 1$ and $\delta > 0$. If $V' > 0$ and ϕ decreases with time then $|\delta|$ decreases if $V'' > 0$. If $V' < 0$ and ϕ increases with time then $|\delta|$ decreases under the same condition

$$V'' > 0. \quad (3.16)$$

Thus we conclude that USR is stable for a scalar field rolling down a convex potential. Conversely, we find that USR is stable for a scalar field rolling up a concave potential, $V'' < 0$.

The fact that $|\delta|$ decreases with time is a necessary condition for USR inflation stability but not a sufficient one, since one also has to check that $|\delta|$ remains much larger than $\sqrt{\epsilon_V}$, i.e. that the system remains inflating. To this end, let us notice that Eq. (3.15) can be integrated and gives

$$\delta \simeq \delta_{\text{in}} \frac{V'(\phi)}{V'(\phi_{\text{in}})}. \quad (3.17)$$

This confirms that $|\delta|$ decreases with time when $|V'|$ decreases. Note that, given $\delta = -V'/3H\dot{\phi}$, this solution corresponds to $H\dot{\phi} = \text{constant}$, which differs from the ultra-slow-roll limit Eq. (2.14). Substituting Eq. (3.17) into Eq. (2.7) (expanded in the $\sqrt{\epsilon_V} \ll |\delta| \ll 1$ limit), one obtains

$$\epsilon_1 \simeq \epsilon_{1,\text{in}} \left(\frac{V_{\text{in}}}{V} \right)^2. \quad (3.18)$$

Therefore, ϵ_1 increases if the field follows the gradient of its potential and decreases otherwise. Whether or not this increase can stop inflation in the former case depends

on the potential. If the relative variations of the potential are bounded this may never happen if ϵ_1 has a sufficiently small value initially.

One can also use Eq. (3.17) to compute the number of e -folds spent in the USR regime. Since $dN/d\phi = H/\dot{\phi} = -3H^2\delta/V'$ where we have used the definition (2.4), in the quasi de-Sitter limit where $H^2 \simeq V/(3M_{\text{Pl}}^2)$, one obtains $dN/d\phi = -V\delta/(V'M_{\text{Pl}}^2)$. Making use of Eq. (3.17), this gives rise to $dN/d\phi = -V\delta_{\text{in}}/(V'_{\text{in}}M_{\text{Pl}}^2)$, and hence

$$\Delta N_{\text{USR}} = -\frac{\delta_{\text{in}}}{M_{\text{Pl}}^2 V'_{\text{in}}} \int_{\phi_{\text{in}}}^{\phi} V(\tilde{\phi}) d\tilde{\phi}. \quad (3.19)$$

This should be compared with the slow-roll formula $\Delta N_{\text{SR}} = -1/M_{\text{Pl}}^2 \int_{\phi_{\text{in}}}^{\phi} V(\tilde{\phi})/V'(\tilde{\phi}) d\tilde{\phi}$, which shows that in general fewer e -folds are realised between two given field values in the USR regime than in standard slow roll. From this slow-roll formula it is even clear that ΔN_{SR} can become infinite if there is a flat point in the potential such that V/V' is not integrable as $V' \rightarrow 0$. However, the USR formula (3.19) is always integrable and finite, even when one crosses a flat inflection point of the potential.

Note that when we find USR to be a local attractor ($|\delta|$ decreases), it is so for sufficiently small values of $|\delta| < |\eta_V|$ only. If $|\delta| > |\eta_V|$ initially, then the first term on the right-hand side of Eq. (3.13) dominates even if $\epsilon_V < \eta_V^2$ and the analysis of section Sec. 3.3.1 shows that USR becomes unstable. In this case trajectories diverge from USR ($f \sim 1$) to approach the standard slow roll ($f \ll 1$) for $\epsilon_V \ll 1$ and $|\eta_V| \ll 1$. This shows that, if $\epsilon_V < \eta_V^2 \ll 1$, the boundary between the SR and the USR basins of attraction is located around the line $|\delta| \sim |\eta_V|$. This will be checked explicitly in the example presented in Sec. 4.2. This is similar to bifurcation behaviour that has previously been discussed for inflection point quintessence [32].

In summary, we find that if the inflaton rolls down its potential, USR inflation is stable if $V'' > 0$ and $\eta_V^2 > \epsilon_V$, which can be combined into the condition

$$\eta_V > \sqrt{\epsilon_V}, \quad (3.20)$$

and continues to inflate provided V/V_{in} remains larger than $\sqrt{\epsilon_{1,\text{in}}}$.

4 Examples

Let us now illustrate the stability analysis performed in the previous section with two examples. In the first one, the potential has a discontinuity in its slope which produces a transient regime of USR inflation. In the second one, the potential has a flat inflection point around which the inflaton field evolves in the USR regime.

4.1 Starobinsky inflation

Let us first analyse the Starobinsky model [33], where the potential is made up of two linear segments with different gradients,

$$V(\phi) = \begin{cases} V_0 + \alpha(\phi - \phi_0) & \text{for } \phi < \phi_0 \\ V_0 + \beta(\phi - \phi_0) & \text{for } \phi > \phi_0 \end{cases}, \quad (4.1)$$

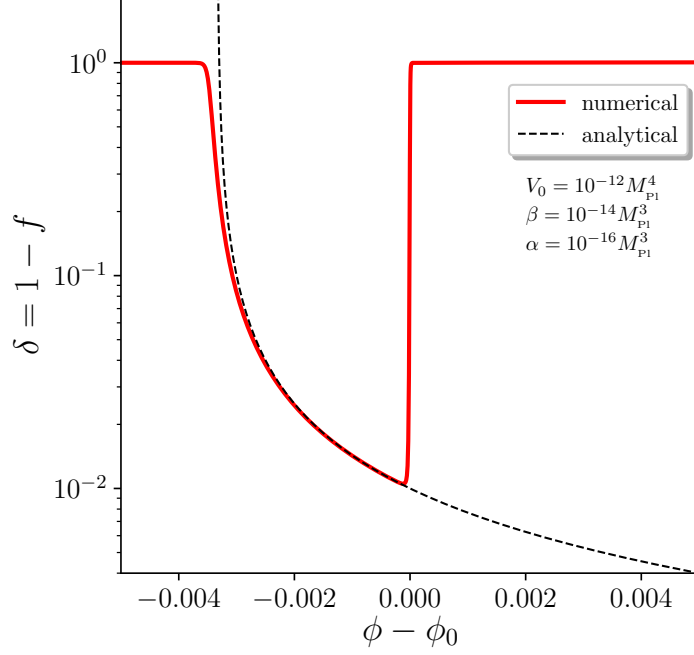


Figure 1. Field acceleration parameter $\delta = 1 - f$ in the Starobinsky model (4.1) as a function of the field value. Before crossing the discontinuity point, a regime of SR inflation takes place where $\delta \simeq 1$. Right after crossing $\phi = \phi_0$, δ drops to small values which signals the onset of a USR phase of inflation, that quickly transitions towards a new SR phase. The solid red curve is obtained from numerically solving Eqs. (1.1) and (1.2) and making use of Eq. (2.4), while the black dashed curve corresponds to the analytical approximation (4.3). One can check that it provides a good fit to the numerical result when $|\delta| \ll 1$.

where $\beta > \alpha > 0$.

Starting with $\phi > \phi_0$, the inflaton quickly relaxes to the slow-roll attractor for $V_0 \gg \beta M_{\text{Pl}}$ (corresponding to $\epsilon_V \ll 1$), where, according to Eq. (2.9), $3H\dot{\phi} \simeq -\beta$. Right after crossing $\phi = \phi_0$ where the gradient of the potential is discontinuous, $\dot{\phi}$ is still given by the same value (since the equation of motion (1.1) for ϕ is second order, $\dot{\phi}$ is continuous through the discontinuity point) but the value of V' is now different, such that f given by Eq. (2.4) reads

$$f_- = 1 + \frac{V'_-}{3(H\dot{\phi})_-} = 1 + \frac{V'_-}{3(H\dot{\phi})_+} \simeq 1 - \frac{V'_-}{V'_+} = 1 - \frac{\alpha}{\beta}. \quad (4.2)$$

In this expression, a subscript “−” (or “+”) means that the quantity is evaluated at $\phi \rightarrow \phi_0$ with $\phi < \phi_0$ (or $\phi > \phi_0$, respectively). If $\alpha \ll \beta$, $f_- \simeq 1$ and a phase of USR is triggered.

The analysis of Sec. 3.3 revealed that the stability of USR inflation depends on whether ϵ_V is smaller or larger than η_V^2 . In the present model, since η_V exactly vanishes,

one necessarily falls in the later case, i.e. the case discussed in Sec. 3.3.1 where it was shown that USR inflation is always unstable. Let us also notice that in the Starobinsky model, Eq. (3.14) can be integrated analytically, and making use of Eq. (4.2) for the initial condition, one finds

$$\delta \simeq \frac{\alpha}{\beta + \frac{3V_0}{M_{\text{Pl}}^2}(\phi - \phi_0)}. \quad (4.3)$$

Since ϕ decreases as a function of time, δ increases, and this confirms that USR is unstable in the Starobinsky model.

These considerations are numerically checked in Fig. 1. One can see that when the inflaton field crosses the discontinuity point at $\phi = \phi_0$, a phase of USR inflation with small values of δ starts, which Eq. (4.3) accurately describes. This regime is however unstable and when the inflaton field crosses the value

$$\phi_{\text{USR} \rightarrow \text{SR}} = \phi_0 - \frac{M_{\text{Pl}}^2(\beta - \alpha)}{3V_0}, \quad (4.4)$$

$\delta \simeq 1$ and the system relaxes back to SR. Making use of Eq. (2.15), one can also estimate the number of e -folds spent in the USR regime between the field values ϕ_0 and $\phi_{\text{USR} \rightarrow \text{SR}}$, and one finds

$$N_{\text{USR}} \simeq \frac{1}{3} \ln \left(\frac{\beta}{\alpha} \right). \quad (4.5)$$

The number of USR e -folds is therefore of order a few or less in this model.

4.2 Cubic inflection point potential

Let us now consider the case where the potential contains a flat inflection point at $\phi = 0$, around which it can be expanded as

$$V(\phi) = V_0 \left[1 + \left(\frac{\phi}{\phi_0} \right)^3 \right]. \quad (4.6)$$

One could parametrise the potential with a higher odd power of the field, say $V \propto 1 + (\phi/\phi_0)^5$, but this would not change the qualitative conclusions that we draw below. The potential (4.6) has a flat inflection point at $\phi = 0$, where $V' = V'' = 0$. In the slow-roll regime, it takes the inflaton an infinitely long time to reach the inflection point, which it never crosses. However in the USR regime the inflaton can traverse the inflection point in a finite time, which we estimate below.

As explained in Eq. (2.13), SR inflation requires $\epsilon_V \ll 1$ and $|\eta_V| \ll 1$, where the potential slow-roll parameters (2.12) are here given by

$$\begin{aligned} \epsilon_V &= \frac{9}{2} \frac{M_{\text{Pl}}^2}{\phi_0^2} \frac{(\phi/\phi_0)^4}{[1 + (\phi/\phi_0)^3]^2}, \\ \eta_V &= 6 \frac{M_{\text{Pl}}^2}{\phi_0^2} \frac{\phi/\phi_0}{1 + (\phi/\phi_0)^3}. \end{aligned} \quad (4.7)$$

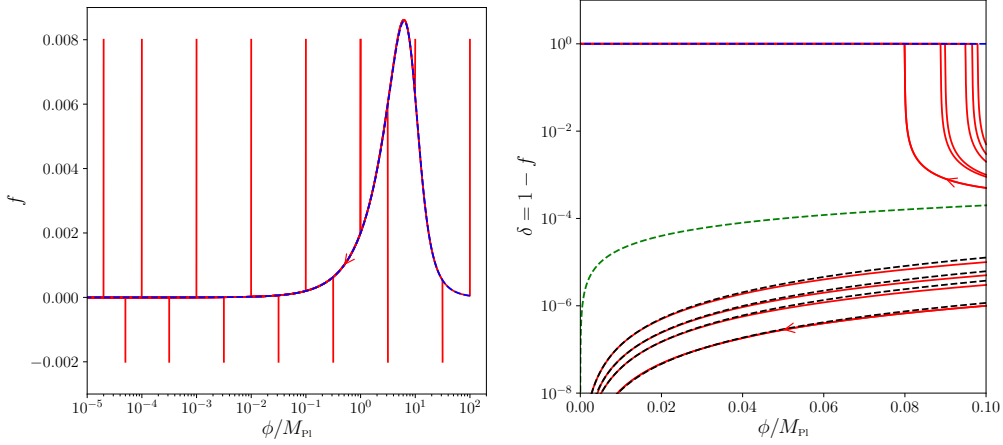


Figure 2. Field acceleration parameter in the cubic inflection point model (4.6) as a function of the field value, for $\phi_0 = 10M_{\text{Pl}}$ and $V_0 = 4.2 \times 10^{-11}$. The red lines correspond to numerical solutions of Eq. (3.3) and the dashed blue line stands for the slow-roll limit (2.11). The left panel zooms in on the region $f \simeq 0$ where one can see that SR is an attractor. The right panel uses a logarithmic scale on $1 - f = \delta$, such that it zooms in on the USR regime $f \simeq 1$. If δ is initially smaller than $|\eta_V|/3$, represented with the dashed green line, the trajectories evolve towards $\delta = 0$, otherwise they evolve to reach the SR attractor. The black dotted lines correspond to the analytical USR approximation (3.17).

Let us first focus on the part of the potential located before the inflection point, i.e. at $\phi > 0$. The parameter ϵ_V vanishes at $\phi = 0$ and at $\phi \rightarrow \infty$, and in between it reaches a maximum at $\phi = 2^{1/3}\phi_0$ where its value is $\epsilon_{V,\text{max}} = 2^{1/3}M_{\text{Pl}}^2/\phi_0^2$. The parameter η_V has a similar behaviour, with a maximum at $\phi = 2^{-1/3}\phi_0$ where its value is $\eta_{V,\text{max}} = 2^{5/3}M_{\text{Pl}}^2/\phi_0^2$.

Two regimes need therefore to be distinguished: (i) if $\phi_0 \gg M_{\text{Pl}}$, SR inflation can be realised for all $\phi > 0$, while (ii) if $\phi_0 \ll M_{\text{Pl}}$, SR inflation only takes place at sufficiently large ($\phi \gg M_{\text{Pl}}$) or sufficiently small ($\phi \ll \phi_0^3/M_{\text{Pl}}^2$) field values. After crossing the inflection point at $\phi = 0$, the potential decreases towards zero and the potential slow-roll parameter, ϵ_V , diverges, signalling the end of inflation, so we restrict our analysis to the field values $\phi > -\phi_0$.

USR inflation can be studied making use of the results of Sec. 3.3, where it was shown that USR inflation is stable if $\eta_V > \sqrt{\epsilon_V}$, see Eq. (3.20). Together with Eq. (4.7), this gives rise to the USR stability condition

$$0 < \phi < 2\sqrt{2}M_{\text{Pl}}. \quad (4.8)$$

We shall now study the two regimes $\phi_0 \gg M_{\text{Pl}}$ and $\phi_0 \ll M_{\text{Pl}}$ separately.

4.2.1 Case $\phi_0 \gg M_{\text{Pl}}$

In this case, as already mentioned, SR inflation is an attractor over the entire range $\phi > 0$ (until inflation stops when ϕ approaches $-\phi_0$). This implies that if one starts from an initial field value that is larger than the USR stability upper bound given in Eq. (4.8), $\phi = 2\sqrt{2}M_{\text{Pl}}$, the system relaxes towards the SR attractor (SR is the only stable attractor at $\phi > 2\sqrt{2}M_{\text{Pl}}$) and stays in SR until the end of inflation. In this scenario, even though USR inflation is also a local attractor at $\phi < 2\sqrt{2}M_{\text{Pl}}$, the inflaton field never drives a phase of USR inflation.

The only way to get a period of USR inflation is therefore to start with $\phi < 2\sqrt{2}M_{\text{Pl}}$. There, as explained in Sec. 3.3, USR inflation is stable and its basin of attraction is bounded by the condition $\sqrt{\epsilon_V} < |\delta| < \eta_V$.

These considerations are numerically verified in Fig. 2. In the left panel, the SR region $|f| \ll 1$ is displayed, where one can check that the numerical solutions of Eq. (3.3) (red curves) all converge towards the SR attractor (2.11) (dashed blue curve). In the right panel, a logarithmic scale is used on $1 - f$, which allows one to zoom in on the USR region $f \simeq 1$. Since the initial values for ϕ satisfy Eq. (4.8), one can check that the trajectories with $\delta < \eta_V$ converge towards USR, while the ones for which $\delta > \eta_V$ approach the SR attractor. This confirms that the boundary between the two basins of attraction is located around the line $|\delta| = |\eta_V|$. The analytical approximation (3.17) is displayed with the black dotted lines and one can check that it provides a good fit to the numerical result in the USR regime.

Let us finally estimate the number of e -folds that is typically realised in the USR inflating regime. In the stability range (4.8) of USR inflation, the potential is dominated by its constant piece since $\phi_0 \gg M_{\text{Pl}}$. The first Hubble-flow parameter is therefore roughly constant during the USR epoch, see Eq. (3.18). Starting USR inflation at $\phi_{\text{in}} \sim M_{\text{Pl}}$ with $\delta = \delta_{\text{in}}$, Eq. (3.17) implies that δ goes back to its initial value δ_{in} at around $\phi \sim -M_{\text{Pl}}$. Plugging these values into Eq. (3.19), one obtains

$$\Delta N_{\text{USR}} \simeq \frac{2\delta_{\text{in}}}{3} \left(\frac{\phi_0}{M_{\text{Pl}}} \right)^3. \quad (4.9)$$

This shows that, in the regime $\phi_0 \gg M_{\text{Pl}}$, a large number of USR e -folds can be realised. However, we should note that this number remains finite, contrary to what happens in the slow-roll regime where it takes an infinite time to cross the inflection point, as already mentioned.

4.2.2 Stochastic diffusion

This large number of USR inflationary e -folds is however derived under the assumption that the field behaves classically all the way down to the inflection point, while stochastic diffusion is expected to play a role when the potential becomes very flat. Let us estimate how this changes the above result.

Starting from $\phi_{\text{in}} = M_{\text{Pl}}$ and $\delta = \delta_{\text{in}}$ as explained above, Eq. (3.17) leads to $\delta(\phi) \simeq \delta_{\text{in}}(\phi/M_{\text{Pl}})^2$ (where we assume $\phi < M_{\text{Pl}}$). Then, making use of Eq. (3.19), if the

field behaved in a purely classical manner, the number of e -folds realised between ϕ and $-\phi$ would be given by $\Delta N_{\text{USR}}(\phi) \simeq 2\delta_{\text{in}}/3(\phi_0/M_{\text{Pl}})^3(\phi/M_{\text{Pl}})$.

On the other hand, if the field was only driven by stochastic noise, its equation of motion would be given by [34] $d\phi/dN = H/(2\pi)\xi$, where ξ is a white Gaussian noise with vanishing mean and unit variance, such that $\langle \xi(N)\xi(N') \rangle = \delta(N - N')$. Assuming that H is roughly constant, this leads to $\langle \phi^2 \rangle = H^2/(2\pi)^2 N$, hence the typical number of e -folds required for the inflaton field value to go from ϕ to $-\phi$ is given by $\Delta N_{\text{sto}} = 48\pi^2 \phi^2 M_{\text{Pl}}^2/V_0$. Notice that this can also be obtained using the “first-passage-time techniques” developed in Ref. [35]. Setting a reflective boundary condition at ϕ and an absorbing one at $-\phi$, one finds that the mean number of e -folds required to reach $-\phi$ starting from ϕ exactly coincides with the expression we just wrote for ΔN_{sto} .

Since ΔN_{USR} scales as ϕ and ΔN_{sto} as ϕ^2 , two regimes need to be distinguished. When $\phi > \phi_{\text{sto}}$, where

$$\frac{\phi_{\text{sto}}}{\phi_0} = \frac{\delta_{\text{in}}}{72\pi^2} \left(\frac{\phi_0}{M_{\text{Pl}}} \right)^2 \frac{V_0}{M_{\text{Pl}}^4} \quad (4.10)$$

is the solution of $\Delta N_{\text{USR}}(\phi_{\text{sto}}) = \Delta N_{\text{sto}}(\phi_{\text{sto}})$, one has $\Delta N_{\text{USR}} < \Delta N_{\text{sto}}$, which means that classical USR is more efficient at driving the field than stochastic diffusion, hence the dynamics of the field are essentially classical. When $\phi < \phi_{\text{sto}}$ on the other hand, stochastic diffusion takes over, which means that the part of the potential where $-\phi_{\text{sto}} < \phi < \phi_{\text{sto}}$ is dominated by quantum diffusion.

This is why, for classical USR to take place, one needs to impose $\phi_{\text{sto}} < M_{\text{Pl}}$, which means that the potential energy cannot be too large,

$$\frac{V_0}{M_{\text{Pl}}^4} \ll 72\pi^2 \left(\frac{M_{\text{Pl}}}{\phi_0} \right)^3 \quad (4.11)$$

(recall that $\phi_0 \gg M_{\text{Pl}}$ so this is not necessarily guaranteed). When this is the case, the number of *classical* USR inflationary e -folds is given by $\Delta N_{\text{USR,class}} = \Delta N_{\text{USR}}(M_{\text{Pl}}) - \Delta N_{\text{USR}}(\phi_{\text{sto}})$, where $\Delta N_{\text{USR}}(M_{\text{Pl}})$ was given in Eq. (4.9), and one obtains

$$\Delta N_{\text{USR,class}} = \frac{2\delta_{\text{in}}}{3} \left(\frac{\phi_0}{M_{\text{Pl}}} \right)^3 \left[1 - \frac{\delta_{\text{in}}}{72\pi^2} \left(\frac{\phi_0}{M_{\text{Pl}}} \right)^3 \frac{V_0}{M_{\text{Pl}}^4} \right]. \quad (4.12)$$

If the parameter ϕ_0 is chosen such that $1 \ll \phi_0/M_{\text{Pl}} \ll (72\pi^2 V_0/M_{\text{Pl}}^4)^{-1/3}$, this number can still be very large and a sustained phase of classical USR inflation takes place.

4.2.3 Case $\phi_0 \ll M_{\text{Pl}}$

In this case, SR inflation can only occur at $\phi \gg M_{\text{Pl}}$ or $\phi \ll \phi_0^3/M_{\text{Pl}}^2$. One therefore has three regions: if $\phi \gg M_{\text{Pl}}$, SR is the only attractor, if $\phi_0^3/M_{\text{Pl}}^2 \ll \phi \ll M_{\text{Pl}}$, USR is the only attractor, and if $\phi \ll \phi_0^3/M_{\text{Pl}}^2$, both SR and USR are local attractors. These three regimes can be clearly seen in the left panel of Fig. 3, where the same colour code as in Fig. 2 is employed. In the right panel of Fig. 3, the first Hubble-flow parameter is displayed for the same trajectories. The solid curves have $f < 1$ for which ϕ decreases

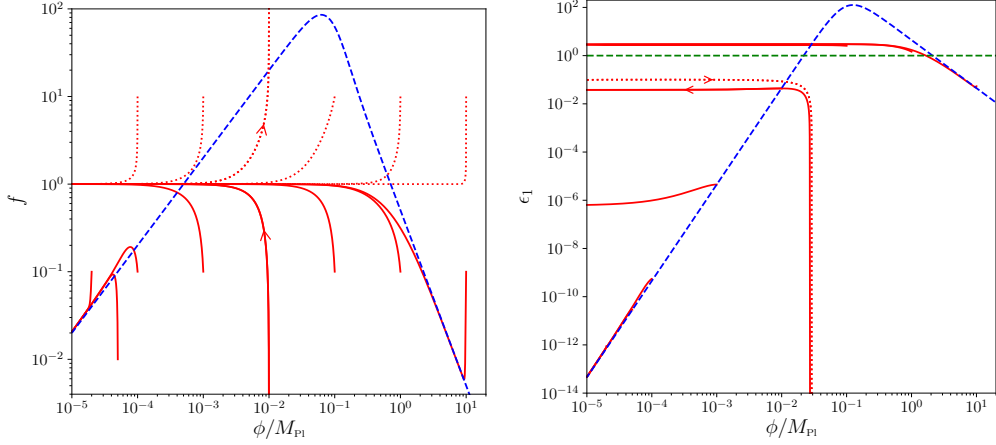


Figure 3. Left panel: Field acceleration parameter in the cubic inflection point model (4.6) as a function of the field value, for $\phi_0 = 0.1M_{\text{Pl}}$ and $V_0 = 4.2 \times 10^{-11}$, with the same conventions as in Fig. 2. The solid part of the red curves correspond to when $f < 1$ and ϕ decreases with time, while the dotted parts are for $f > 1$ and ϕ increases (as indicated by the arrows). Right panel: first Hubble-flow parameter ϵ_1 as a function of the field value for the same solid trajectories and the dotted trajectory with an arrow in the left panel. The dashed green line stands for $\epsilon_1 = 1$ below which inflation proceeds. The trajectories that have both $\epsilon_1 \ll 1$ and $f \rightarrow 1$ drive a phase of USR inflation.

with time and the dotted curves have $f > 1$ for which ϕ increases with time. We shall now discuss each of these three regimes in more detail.

Firstly, if one starts with an initial value of ϕ that is super Planckian, one quickly reaches the SR attractor. Then when ϕ becomes of order M_{Pl} , f_{SR} becomes of order one which signals the breakdown of SR and one leaves the SR line to settle down to $f \simeq 1$, i.e. in the USR regime. However, as can be seen on the right panel of Fig. 3, the first Hubble-flow parameter converges towards $\epsilon_1 \simeq 3$, so inflation stops around $\phi \simeq M_{\text{Pl}}$ and does not resume afterwards. In this case, for $\phi < M_{\text{Pl}}$, we have USR but not USR inflation, and this non-inflating USR regime is stable due to the considerations of footnote 2.

Secondly, if one starts with an initial field value between ϕ_0^3/M_{Pl}^2 and M_{Pl} and with $\dot{\phi} < 0$ (rolling down the potential), the field converges towards USR, since it is the only stable solution. This is the case for the trajectory with $f < 1$ on which an arrow has been added in Fig. 3. Let us recall that the dotted part of the trajectory corresponds to $f > 1$ and the inflaton climbs up its potential ($\dot{\phi} > 0$), until its velocity changes vanishes at which point f diverges and $\dot{\phi}$ changes sign. The inflaton then rolls down its potential starting from very negative values for f (solid part of the curve) and quickly reaches USR. On the right panel of Fig. 3 one can see that ϵ_1 is roughly constant in the rolling down phase, which is consistent with Eq. (3.18) since the potential is dominated by its constant piece $V \simeq V_0$ when $\phi \ll \phi_0$.

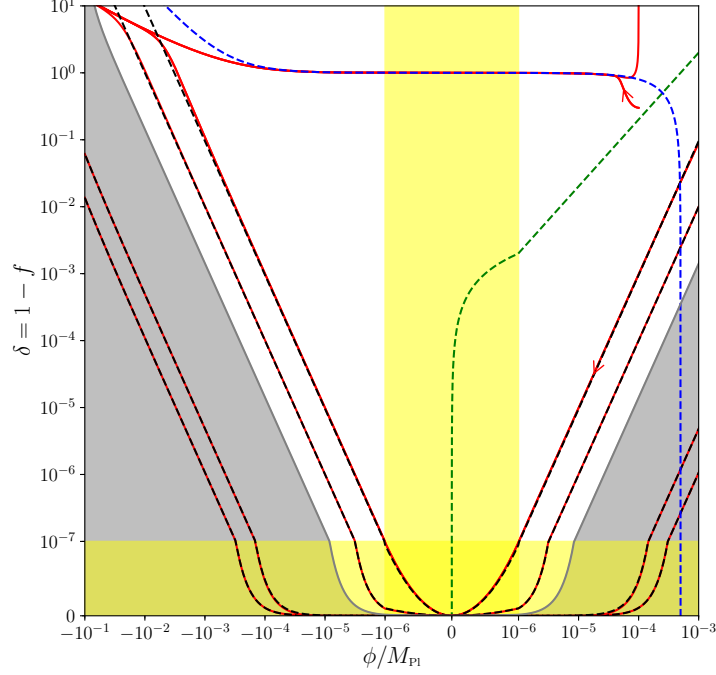


Figure 4. Same as in the left panel of Fig. 3 for the region $-\phi_0 < \phi < \phi_0^3/M_{\text{Pl}}^2$. Yellow shading denotes regions when the axis scale is linear rather than logarithmic, and the grey shaded region is where inflation is not happening $\epsilon_1 > 1$, as given by (2.8). The black dashed lines stand for the analytical USR inflation approximation (3.17) in the inflating part, and to the USR *non*-inflation approximation (3.12) in the non-inflating part (the field excursion being sub Planckian, the two behaviours are very much similar). The dashed green line stands for $\delta = |\eta_V|/3$, which in the $\phi > 0$ region corresponds to the boundary between the SR and the USR basins of attraction. For $\phi < 0$, only SR is an attractor which explains why those trajectories that reach the USR attractor in the $\phi > 0$ region have δ increasing with time in the $\phi < 0$ region where USR is unstable.

Lastly, if one starts with $\phi \ll \phi_0^3/M_{\text{Pl}}^2$, one either reaches the SR attractor if $|\delta| > |\eta_V|$ or the USR attractor if $|\delta| < |\eta_V|$. This can be more clearly seen in Fig. 4, where the whole region $-\phi_0 < \phi < \phi_0^3/M_{\text{Pl}}^2$ is displayed. One can check that the inflating USR approximation (3.17) provides a good approximation to the numerical solutions of Eq. (3.3) in the inflating part of phase space for those trajectories that reach the USR attractor, while the *non*-inflating USR approximation (3.12) correctly describes the non-inflating trajectories (in the grey shaded region of the plot). Here, because the field excursion is sub-Planckian (since $\phi_0 \ll M_{\text{Pl}}$), these two behaviours are almost identical. As in the right panel of Fig. 2, one can also check that the line $|\delta| \sim |\eta_V|$ correctly delimitates the boundary between the two basins of attraction when $\phi > 0$. If $\phi < 0$, USR becomes unstable and only SR remains as an attractor, which explains why δ increases with time for those trajectories that reached the USR attractor before

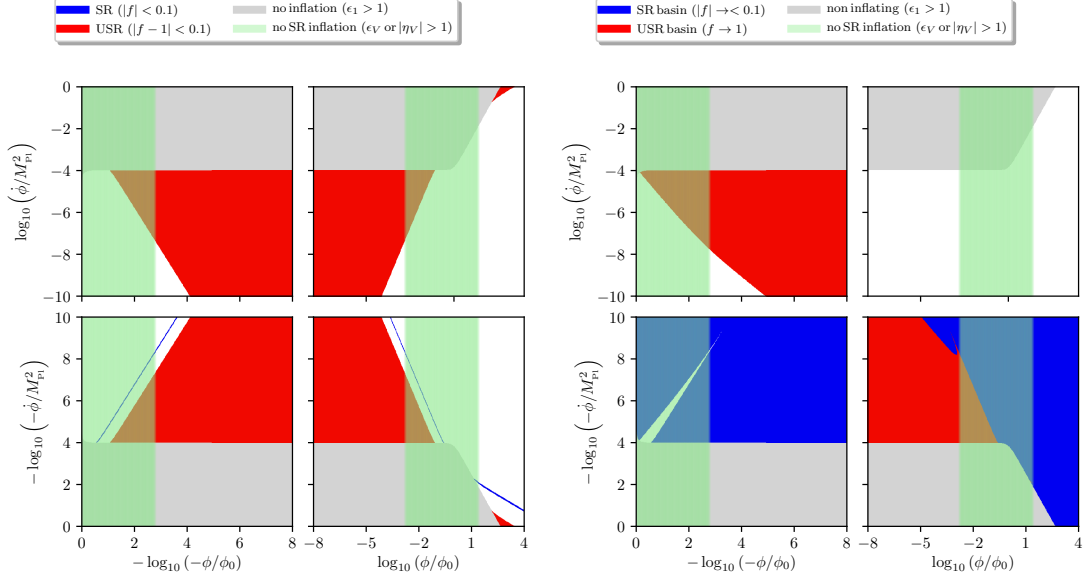


Figure 5. Regions in phase space for the cubic inflection point model (4.6) with $V_0 = 4.2 \times 10^{-11}$ and $\phi_0 = 0.1 M_{\text{Pl}}$ where SR and USR solutions exist (left panel), and (right panel) basins of attraction for SR ($f < 1$ and $|f|$ decreasing) and USR ($|1 - f|$ decreasing).

crossing the flat inflection point. However, one should note that those trajectories do not have time to reach the SR attractor before the potential becomes too steep and SR is violated. Similarly, for $\phi > \phi_0^3/M_{\text{Pl}}^2$ the potential is too steep and SR is not a valid approximation.

Let us also estimate the number of e -folds that is typically realised in the USR inflating regime. USR is stable in the range (4.8). However, for $\phi > \phi_0$, the potential is not dominated by its constant piece so ϵ_1 can substantially increase because of Eq. (3.18). Whether or not USR *inflation* is maintained depends on the initial value of ϵ_1 (see the right panel of Fig. 3) and to avoid this initial condition dependence, let us consider the case where we start USR inflation around $\phi \sim \phi_0$. Starting with $\delta = \delta_{\text{in}}$, Eq. (3.17) implies that δ goes back to its initial value δ_{in} at around $\phi \sim -\phi_0$. Making use of Eq. (3.19), this gives rise to

$$\Delta N_{\text{USR}} \simeq \frac{2\delta_{\text{in}}}{3} \left(\frac{\phi_0}{M_{\text{Pl}}} \right)^2. \quad (4.13)$$

This shows that, in the regime $\phi_0 \ll M_{\text{Pl}}$, the number of e -folds realised in the USR regime is necessarily small, contrary to the case $\phi_0 \gg M_{\text{Pl}}$, see Eq. (4.9).

Finally we plot in Figs. 5 and 6 the phase space $(\phi, \dot{\phi})$ for the cubic inflection point model (4.6), for $\phi_0 = 0.1 M_{\text{Pl}}$ and $\phi_0 = 10 M_{\text{Pl}}$ respectively. In the left panels, the blue region corresponds to SR solutions (defined as $|f| < 0.1$) and the red region to USR

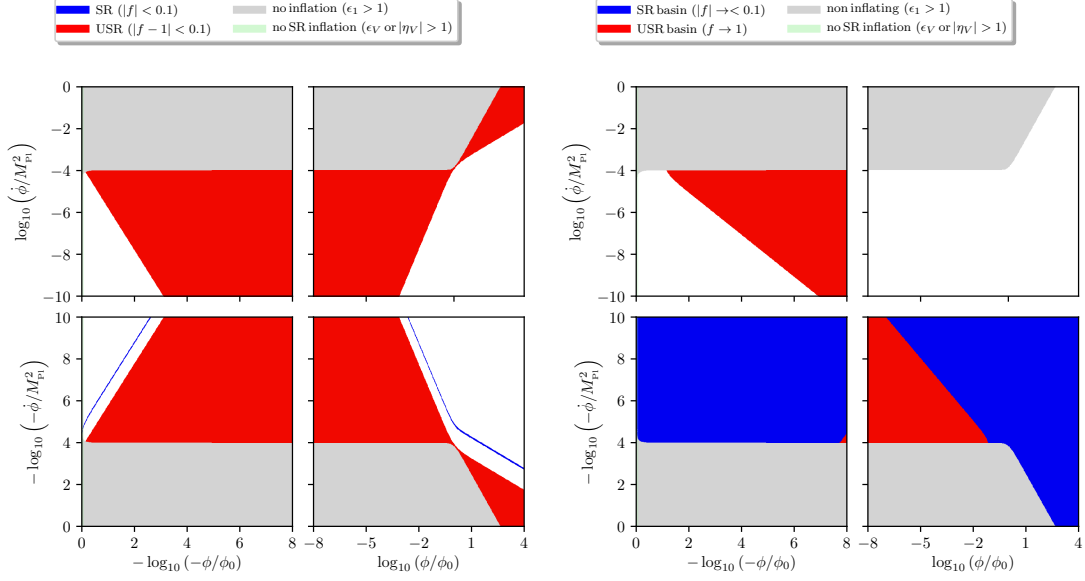


Figure 6. Regions in phase space for the cubic inflection point model (4.6) with $V_0 = 4.2 \times 10^{-11}$ and $\phi_0 = 10M_{\text{Pl}}$ where SR and USR solutions exist (left panel), and regions of stability for SR and USR (right panel).

(defined as $|1 - f| < 0.1$). In the right panels we show the basins of attraction of SR and USR, defined by the behaviour of f .

One can see that SR corresponds to a thin line in phase space while USR spans a larger region. This is due to the fact that in USR inflation, there is no unique USR trajectory in phase space and solutions retain a dependence on initial conditions as can be seen e.g. in Eq. (3.17). This is not the case for SR that singles out a unique phase-space trajectory, see Eq. (2.11). Note also that SR solutions only exist in the quadrants where the field velocity is aligned with the potential gradient while USR exists in every quadrant.

The right-hand plots show the basins of attraction of SR (i.e. where $f < 1$ and $|f|$ decreases) and USR (where $|1 - f|$ decreases). When $\phi > 0$, if the field goes up the potential ($\dot{\phi} > 0$) then USR is unstable, and there is no SR regime and hence no SR basin of attraction either. If the field rolls down the potential ($\dot{\phi} < 0$), when $\phi \gg M_{\text{Pl}}$ or $\phi < 0$ we see that only SR is an attractor as discussed above, and when $0 < \phi \ll M_{\text{Pl}}$ both SR and USR can be attractors. When $\phi < 0$ and the field goes up the potential, USR is an attractor in some region of the phase space. This corresponds to initial conditions where the field arrives at the inflection point with an almost vanishing velocity and inflates in the USR regime.

5 Conclusions

In this paper we have shown that ultra-slow-roll inflation can be a stable attractor in phase space.

We have performed a stability analysis in terms of the dimensionless field acceleration parameter, $f = 1 - \delta$ in Eq. (2.4), that quantifies the acceleration of the inflaton field relative to the Hubble friction term in the Klein-Gordon equation. We show that ultra-slow-roll inflation ($|\delta| \ll 1$) is stable ($d|\delta|/dt < 0$) for a scalar field rolling down a convex potential ($\dot{V} < 0$ and $V'' > 0$) if the condition (3.20) is fulfilled, which in terms of the potential function $V(\phi)$ reads

$$M_{\text{Pl}} V'' > |V'|. \quad (5.1)$$

Conversely, standard slow roll ($|f| \ll 1$) is always an attractor whenever the slow-roll consistency conditions Eq. (2.13) are satisfied.

We have compared our analytical results against numerical examples. For the Starobinsky model (4.1) where the potential is made of the two linear pieces, the condition (5.1) is never fulfilled, since $V'' = 0$, and ultra-slow-roll inflation is never stable. It lasts for a number of e -folds of order one. We have also analysed the case of a potential (4.6) with a flat inflection point, $V \propto 1 + (\phi/\phi_0)^3$, where we have shown that ultra-slow roll is stable in the range $0 < \phi < M_{\text{Pl}}$, i.e. when approaching the inflection point. When $\phi_0 \ll M_{\text{Pl}}$ the ultra-slow-roll regime is always short lived, but when $\phi_0 \gg M_{\text{Pl}}$ it can last for a large number of e -folds. In fact, if one considers for instance a potential of the form $V \propto 1 + \alpha e^{\beta\phi/M_{\text{Pl}}}$, with $\alpha\beta \ll 1$ and $\beta \gg 1$, there is even an infinite phase of classical ultra-slow roll for $\phi < 0$.

In practice, in models with a long-lived USR epoch, the classical description may eventually break down when quantum fluctuations become more efficient at driving the field than its (decreasing) residual velocity. We have estimated when this happens, and shown that classical USR can still be long lived. It would however be interesting to study how the phase-space dynamics is modified in the presence of large stochastic diffusion in the USR regime and we plan to do so in the future.

When the quantum and classical evolutions become comparable then the resulting primordial density perturbations after inflation become large, which can lead to the formation of primordial black holes [36–38]. In such cases we need a non-perturbative formalism to describe the cosmological evolution on large scales, such as stochastic inflation [28, 34, 35, 39]. Inflation models similar to the inflection point potential discussed in this work have been investigated as models for the origin of primordial black holes [40, 41] and we plan to study the evolution nature of perturbations in such models in future work.

Acknowledgments

We kindly thank Héctor Ramírez and Bob Scherrer for helpful discussions and comments. HA, VV and DW acknowledge support from the UK Science and Technology Facilities

Council grant ST/N000668/1. VV acknowledges funding from the European Union's Horizon 2020 research and innovation programme under the Marie Skłodowska-Curie grant agreement N^o 750491.

References

- [1] A. A. Starobinsky, *A New Type of Isotropic Cosmological Models Without Singularity*, *Phys. Lett.* **B91** (1980) 99–102.
- [2] K. Sato, *First Order Phase Transition of a Vacuum and Expansion of the Universe*, *Mon.Not.Roy.Astron.Soc.* **195** (1981) 467–479.
- [3] A. H. Guth, *The Inflationary Universe: A Possible Solution to the Horizon and Flatness Problems*, *Phys.Rev.* **D23** (1981) 347–356.
- [4] A. D. Linde, *A New Inflationary Universe Scenario: A Possible Solution of the Horizon, Flatness, Homogeneity, Isotropy and Primordial Monopole Problems*, *Phys.Lett.* **B108** (1982) 389–393.
- [5] A. Albrecht and P. J. Steinhardt, *Cosmology for Grand Unified Theories with Radiatively Induced Symmetry Breaking*, *Phys.Rev.Lett.* **48** (1982) 1220–1223.
- [6] A. D. Linde, *Chaotic Inflation*, *Phys.Lett.* **B129** (1983) 177–181.
- [7] V. F. Mukhanov and G. Chibisov, *Quantum Fluctuation and Nonsingular Universe.*, *JETP Lett.* **33** (1981) 532–535.
- [8] V. F. Mukhanov and G. Chibisov, *The Vacuum energy and large scale structure of the universe*, *Sov.Phys.JETP* **56** (1982) 258–265.
- [9] A. A. Starobinsky, *Dynamics of Phase Transition in the New Inflationary Universe Scenario and Generation of Perturbations*, *Phys.Lett.* **B117** (1982) 175–178.
- [10] A. H. Guth and S. Pi, *Fluctuations in the New Inflationary Universe*, *Phys.Rev.Lett.* **49** (1982) 1110–1113.
- [11] S. Hawking, *The Development of Irregularities in a Single Bubble Inflationary Universe*, *Phys.Lett.* **B115** (1982) 295.
- [12] J. M. Bardeen, P. J. Steinhardt and M. S. Turner, *Spontaneous Creation of Almost Scale - Free Density Perturbations in an Inflationary Universe*, *Phys.Rev.* **D28** (1983) 679.
- [13] S. Inoue and J. Yokoyama, *Curvature perturbation at the local extremum of the inflaton's potential*, *Phys. Lett.* **B524** (2002) 15–20, [[hep-ph/0104083](#)].
- [14] W. H. Kinney, *Horizon crossing and inflation with large eta*, *Phys. Rev.* **D72** (2005) 023515, [[gr-qc/0503017](#)].
- [15] J. Martin, H. Motohashi and T. Suyama, *Ultra Slow-Roll Inflation and the non-Gaussianity Consistency Relation*, *Phys.Rev.* **D87** (2013) 023514, [[1211.0083](#)].
- [16] H. Motohashi, A. A. Starobinsky and J. Yokoyama, *Inflation with a constant rate of roll*, *JCAP* **1509** (2015) 018, [[1411.5021](#)].
- [17] A. Karam, L. Marzola, T. Pappas, A. Racioppi and K. Tamvakis, *Constant-Roll (Quasi-)Linear Inflation*, *JCAP* **1805** (2018) 011, [[1711.09861](#)].
- [18] Z. Yi and Y. Gong, *On the constant-roll inflation*, *JCAP* **1803** (2018) 052, [[1712.07478](#)].

- [19] M. J. P. Morse and W. H. Kinney, *Large- η Constant-Roll Inflation Is Never An Attractor*, [1804.01927](#).
- [20] A. D. Linde, *Fast roll inflation*, *JHEP* **11** (2001) 052, [[hep-th/0110195](#)].
- [21] D. S. Salopek and J. R. Bond, *Nonlinear evolution of long wavelength metric fluctuations in inflationary models*, *Phys. Rev.* **D42** (1990) 3936–3962.
- [22] A. R. Liddle, P. Parsons and J. D. Barrow, *Formalizing the slow roll approximation in inflation*, *Phys. Rev.* **D50** (1994) 7222–7232, [[astro-ph/9408015](#)].
- [23] V. Vennin, *Horizon-Flow off-track for Inflation*, *Phys. Rev.* **D89** (2014) 083526, [[1401.2926](#)].
- [24] J. Grain and V. Vennin, *Stochastic inflation in phase space: Is slow roll a stochastic attractor?*, *JCAP* **1705** (2017) 045, [[1703.00447](#)].
- [25] Y.-F. Cai, X. Chen, M. H. Namjoo, M. Sasaki, D.-G. Wang and Z. Wang, *Revisiting non-Gaussianity from non-attractor inflation models*, *JCAP* **1805** (2018) 012, [[1712.09998](#)].
- [26] K. Dimopoulos, *Ultra slow-roll inflation demystified*, *Phys. Lett.* **B775** (2017) 262–265, [[1707.05644](#)].
- [27] L. Anguelova, P. Suranyi and L. C. R. Wijewardhana, *Systematics of Constant Roll Inflation*, *JCAP* **1802** (2018) 004, [[1710.06989](#)].
- [28] M. Biagetti, G. Franciolini, A. Kehagias and A. Riotto, *Primordial Black Holes from Inflation and Quantum Diffusion*, [1804.07124](#).
- [29] O. Seto, J. Yokoyama and H. Kodama, *What happens when the inflaton stops during inflation*, *Phys. Rev.* **D61** (2000) 103504, [[astro-ph/9911119](#)].
- [30] S. M. Leach, M. Sasaki, D. Wands and A. R. Liddle, *Enhancement of superhorizon scale inflationary curvature perturbations*, *Phys. Rev.* **D64** (2001) 023512, [[astro-ph/0101406](#)].
- [31] D. Wands, *Duality invariance of cosmological perturbation spectra*, *Phys. Rev.* **D60** (1999) 023507, [[gr-qc/9809062](#)].
- [32] H.-Y. Chang and R. J. Scherrer, *Inflection Point Quintessence*, *Phys. Rev.* **D88** (2013) 083003, [[1306.4662](#)].
- [33] A. A. Starobinsky, *Spectrum of adiabatic perturbations in the universe when there are singularities in the inflation potential*, *JETP Lett.* **55** (1992) 489–494.
- [34] A. A. Starobinsky, *Stochastic de Sitter (inflationary) stage in the early Universe*, *Lect. Notes Phys.* **246** (1986) 107–126.
- [35] V. Vennin and A. A. Starobinsky, *Correlation Functions in Stochastic Inflation*, *Eur. Phys. J.* **C75** (2015) 413, [[1506.04732](#)].
- [36] S. Hawking, *Gravitationally collapsed objects of very low mass*, *Mon. Not. Roy. Astron. Soc.* **152** (1971) 75.
- [37] B. J. Carr, *The Primordial black hole mass spectrum*, *Astrophys. J.* **201** (1975) 1–19.
- [38] J. Garcia-Bellido, A. D. Linde and D. Wands, *Density perturbations and black hole formation in hybrid inflation*, *Phys. Rev.* **D54** (1996) 6040–6058, [[astro-ph/9605094](#)].
- [39] C. Pattison, V. Vennin, H. Assadullahi and D. Wands, *Quantum diffusion during inflation and primordial black holes*, *JCAP* **1710** (2017) 046, [[1707.00537](#)].

- [40] J. M. Ezquiaga and J. Garca-Bellido, *Quantum diffusion beyond slow-roll: implications for primordial black-hole production*, [1805.06731](#).
- [41] O. Özsoy, S. Parameswaran, G. Tasinato and I. Zavala, *Mechanisms for Primordial Black Hole Production in String Theory*, [1803.07626](#).