Clipping noise approximate analysis and power allocation for photon-detection-based DCO-OFDM and ACO-OFDM

Zhimeng Jiang, Chen Gong, and Zhengyuan Xu

Abstract—The clipping noise of the photon-level detector for both direct current-biased optical OFDM (DCO-OFDM) and asymmetrically clipped optical OFDM (ACO-OFDM) is investigated. Based on Bussgang theorem and central limit theorem (CLT), we obtain the approximate closed-form SNR of each subcarrier, based on which we further formulate the power allocation among the subcarriers. Numerical results show that the SNR obtained from theoretical analysis can well approximate that obtained from simulation results, and uniform power allocation suffices to perform close to the optimized power allocation from Genetic Algorithm (GA) with significantly reduced computational complexity.

Index Terms—Optical wireless communications, clipping noise, power allocation.

I. INTRODUCTION

Current optical wireless communication (OWC) serves as a feasible candidate for medium range data transmission where the radio-frequency (RF) radiation is prohibited [1]. Two typical OFDM approaches are adopted, direct currentbiased optical OFDM (DCO-OFDM) with a DC bias, and asymmetrically clipped optical OFDM (ACO-OFDM) with the negative component clipped [2], [3], [4]. Experimental comparison of different bit and power allocation algorithms for visible light communications (VLC) system using DCbiased optical OFDM is presented in [5]. The power of worstcase residual clipping noise in LACO-OFDM is investigated in [6] for VLC waveform signals. The time-domain signal is clipped from both sides, including downward and upward clipping caused by insufficient DC bias and physical limitation of transmitted optical power, especially for the eye safety [7].

On the other hand, photon-level detector, such as photomultiplier tube (PMT) and single photon avalanche diode (SPAD) [8], can be applied in the scenario of weak light reception power, such as ultraviolet communication [9] and visible light communication under extremely weak transmission signal and ambient light power. The clipping noise and signal shaping for OFDM is investigated in [10], which shows that non-linear LED I-V characteristic can be compensated by pre-distortion and a linear characteristic can be obtained over a limited range. Poisson channel, couped with signal-dependent noise, is typical for photon-level receiver in optical wireless communication. The photon-level signal characterization without top clipping for DCO-OFDM has been investigated in [11], but it is still not clear that the effect of clipping noise incorporating the signal-dependent noise on system performance. It would be necessary to characterize the received signal with clipping noise under different top clipping levels for DCO-OFDM and ACO-OFDM with a photon-level detector due to limited linear range of LED, and investigate the performance of DCO-OFDM and ACO-OFDM under photon-level detection. The photon-level signal characterization without top clipping for DCO-OFDM has been investigated in [11], The contribution of this work beyond [11] lies in characterizing the received signals with top clipping and optimizing the power allocation among the subcarriers for both DCO-OFDM and ACO-OFDM.

1

In this letter, we investigate the photon-level signal characterization with clipping for both DCO-OFDM and ACO-OFDM. We provide closed-form SNR for each subcarrier at the receiver and formulate an optimization problem to maximize the system total rate. The closed-form SNR is verified by the numerical results. Moreover, it is observed that uniform power allocation among the subcarriers can perform close to the optimized power allocation obtained by Genetic algorithm, with significantly reduced computational complexity.

II. SYSTEM MODEL

A. LED Transmitter

The DCO-OFDM system model and main notations are shown in Fig.1. Consider the transmission with DCO-OFDM and ACO-OFDM. The signals on each subcarrier, denoted as x_k , are given by $x_k = s_k w_k$ for $k = 0, 1, \dots, N-1$, where w_k is the linear scale coefficient of the k^{th} subcarrier and s_k is the symbol of k^{th} subcarrier after modulation with $\mathbb{E}[s_k^2] = 1$. For DCO-OFDM, symbols x_k for $k = 1, \dots, N/2 - 1$, are mapped to subcarrier k; and for ACO-OFDM symbols, x_k for $k = 1, 3, \dots, N/2 - 1$ are mapped to subcarrier k, whereas the symbols on even subcarriers are set to be zero. ACO-OFDM is energy-saved at the cost of bandwidth compared with DCO-OFDM. Hermitian symmetry is adopted for the rest half subcarriers to guarantee real-valued symbols after the IFFT, given by $y_n = \sum_{k=0}^{N-1} x_k e^{\frac{j2\pi k n}{N}}$ where y_n is the time-domain symbol. For DCO-OFDM, a DC bias is added to make signal unipolar with LED maximum power y_{max} , given by

$$B_{DC} = \epsilon_B \sigma_y, \quad y_{max} = \epsilon_{top} \sigma_y, \tag{1}$$

This work was supported by Key Program of National Natural Science Foundation of China (Grant No. 61631018) and Key Research Program of Frontier Sciences of CAS (Grant No. QYZDY-SSW-JSC003).

The authors are with Key Laboratory of Wireless-Optical Communications, Chinese Academy of Sciences, University of Science and Technology of China, Hefei, Anhui 230027, China. Email: zhimengj@mail.ustc.edu.cn, {cgong821, xuzy}@ustc.edu.cn.

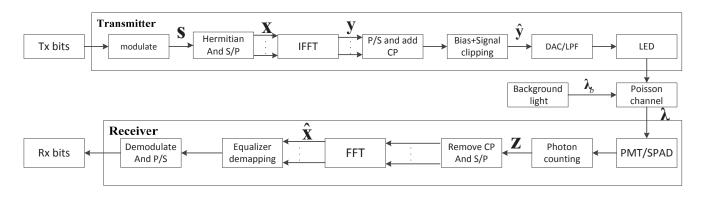


Fig. 1. Block diagram of DCO-OFDM system

where ϵ_B and ϵ_{top} are defined as the bias level and top level and $\sigma_y \triangleq \sqrt{\mathbb{E}[y_n^2]} = \sqrt{\sum_{k=0}^{N-1} w_k^2}$. The signal after adding DC bias is given by $y_n^{bias} = y_n + B_{DC}$.

For ACO-OFDM, only the positive parts are transmitted and can be recovered based on original odd symmetry signal. The definition of ϵ_{top} of ACO-OFDM is similar to that in DCO-OFDM. Thus the clipped signal is given by $\hat{y}_n = C(y_n) =$ $y_n \mathbb{1}\{0 \le y_n \le y_{max}\} + y_{max} \mathbb{1}\{y_n > y_{max}\}$, where $\mathbb{1}$ is a indicator function.

B. Channel Model

Assume low transmission power or large path loss such that continuous waveform cannot be detected and a photoncounting receiver needs to be deployed. The detected signal satisfies a Poisson distribution with mean $\lambda_n = \alpha y_n^r + \lambda_b$, where y_n^r denotes received power, λ_b denotes the mean number of background radiation and dark current, and α denotes the ratio of mean number of photons over the signal power. Note that we have $\alpha = \frac{\tau}{h\nu}$, where τ denotes symbol duration, and h and ν denote the Planck's constant and the frequency of the optical signal, respectively. The number of detected photons, denoted as z_n , is characterized by probability $\mathbb{P}(z_n = k_1) = \frac{\lambda_n^{k_1}}{k_1!} e^{-\lambda_n}$ [11], [12]. Due to the low-pass filtering characteristics of the LED, different OFDM subcarriers may have different link gains, denoted as g_k for $k = 0, 1, \dots, N-1$, which incorporates LED low-pass filtering and the link gain between the transmitter and the receiver. Assume perfect knowledge on the subcarrier gains at the transmitter.

III. CLIPPING NOISE ANALYSIS AND POWER ALLOCATION

A. Performance Analysis with Clipping Noise

Note that symbol x_k can be estimated based on the FFT output of z_n , denoted as \hat{x}_k . According to Bussgang theorem, the clipping function $C(\cdot)$ can be expressed as $\hat{y}_n = K \cdot y_n^{bias} + n_c(n)$, where $n_c(n)$ is the time domain clipping noise, uncorrelated with y_n^{bias} , and $K = \frac{\mathbb{E}[\hat{y}_n y_n^{bias}]}{\mathbb{E}[(y_n^{bias})^2]}$ is the scaling factor. We adopt identically and independently distributed Gaussian clipping noise assumption for both DCO-OFDM and ACO-OFDM [10]. We have the following results on the noise power on each subcarrier.

Theorem 1: For DCO-OFDM, the variance of \hat{x}_k on subcarrier k is given by

$$\mathbb{D}[\hat{x}_k] = \frac{1}{N} [\alpha g_0 (KB_{DC} + \mu) + \lambda_b] + \frac{\alpha^2 \sigma^2}{N} |g_k|^2, \qquad (2)$$

where

$$K = \{\epsilon_B[\phi(\epsilon_B) - \phi(\epsilon_{top} - \epsilon_B)] + (1 + \epsilon_B^2)Q(-\epsilon_B) - (1 + \epsilon_B^2 - \epsilon_{top}\epsilon_B)Q(\epsilon_{top} - \epsilon_B)]\}/(1 + \epsilon_B^2); \quad (3)$$

$$\phi(u) = \frac{1}{\sqrt{2\pi}} \exp(-\frac{u^2}{2}), Q(u) = \int_u^{+\infty} \phi(t)dt;$$

$$\mu = \mathbb{E}[n_c(n)] = \sigma_y[(1 - K)\epsilon_B(1 - \epsilon_B)Q(\epsilon_B) + (\epsilon_{top} - \epsilon_B - 1)Q(\epsilon_{top} - \epsilon_B)];$$

$$\sigma^2 = \sigma_y^2[\epsilon_B\phi(-\epsilon_B) - (\epsilon_B + \epsilon_{top})\phi(\epsilon_{top} - \epsilon_B) + (1 + \epsilon_B^2)Q(-\epsilon_B) + (\epsilon_{top}^2 - \epsilon_B^2 - 1)Q(\epsilon_{top} - \epsilon_B)];$$

On the other hand, for ACO-OFDM, the variance of
$$\hat{x}_k$$
 on subcarrier k is given by

 D^2

$$\mathbb{D}[\hat{x}_k] = \frac{1}{N} \left(\alpha^2 \sigma^2 |g_k|^2 + \alpha g_0 (K \frac{\sigma_y}{\sqrt{2\pi}} + \mu) + \lambda_b \right), \quad (4)$$
where $K = 1 - 2Q(\epsilon_{top}), \ \sigma_y^2 = \sum_{k=1}^{N-1} w_k^2$ and
$$\mu = \sigma_y [-\phi(\epsilon_{top}) + \epsilon_{top} Q(\epsilon_{top}) + \frac{1-K}{\sqrt{2\pi}}];$$

$$\sigma^2 = \sigma_y^2 [\frac{1 - K}{2} + (\epsilon_{top}^2 - 1)Q(\epsilon_{top}) - \epsilon_{top}\phi(\epsilon_{top})] - \mu^2.$$

Proof: Please refer to Appendix A.

Note that $\frac{\hat{x}_k}{\alpha K g_k}$ is an unbiased estimate of x_k given α , K and g_k . Thus, define $SNR_k \stackrel{\triangle}{=} \frac{|\mathbb{E}[x_k]|^2}{\mathbb{E}[|\frac{\hat{x}_k}{\alpha K g_k} - x_k|^2]}$ to evaluate the quality of estimate \hat{x}_k . For DCO-OFDM, we have that

$$\mathbb{E}[y_n^r] = K[g_0 B_{DC} + \sum_{k=1}^{N-1} g_k x_k e^{j\frac{2\pi nk}{N}}] + \mu g_0, \qquad (5)$$

and the expectation

$$\mathbb{E}[z_n] = \mathbb{E}[\alpha y_n^r + \lambda_b]$$

$$= \alpha g_0(KB_{DC} + \mu) + \alpha K \sum_{k=0}^{N-1} g_k x_k e^{j\frac{2\pi nk}{N}} + \lambda_b.$$
(6)

Furthermore, via taking FFT on z_n , we have

$$\mathbb{E}[\hat{x}_k] = \frac{1}{N} \sum_{n=0}^{N-1} \mathbb{E}[z_n] e^{-j\frac{2\pi nk}{N}} = \alpha K g_k x_k, \text{ for } k \neq 0.$$
(7)

Note that estimate \hat{x}_k is a unbiased estimate of x_k given α , K, dependent on transmitter, and g_k , thus, the SNR of subcarrier

k for DCO-OFDM is given by,

$$SNR_{k}^{DCO} = \frac{|\mathbb{E}[\hat{x}_{k}]|^{2}}{\mathbb{D}[\hat{x}_{k}]}$$
$$= \frac{N\alpha^{2}K^{2}w_{k}^{2}|g_{k}|^{2}}{\alpha^{2}\sigma^{2}|g_{k}|^{2} + \alpha g_{0}(KB_{DC} + \mu) + \lambda_{b}}.$$
(8)

For ACO-OFDM, we have

$$\mathbb{E}[y_n^r] = \frac{K}{2} \sum_{k=0}^{N-1} g_k x_k e^{j\frac{2\pi nk}{N}} + K \sum_{k=0}^{N-1} g_k D_k e^{j\frac{2\pi nk}{N}} + \mu g_0, \quad (9)$$

Note that D_k is equivalent to 0 for odd k, we have the expectation of \hat{x}_k

$$\mathbb{E}[\hat{x}_k] = \frac{1}{N} \sum_{n=0}^{N-1} \mathbb{E}[\alpha y_n^r + \lambda_b] e^{-j\frac{2\pi nk}{N}}$$
$$= \frac{\alpha K g_k x_k}{2} \quad \text{for} \quad k = \text{odd.}$$
(10)

Similar, estimate \hat{x}_k is a unbiased estimate of x_k given α , K and g_k . Thus the SNR of odd subcarrier k for ACO-OFDM is given by,

$$SNR_{k}^{ACO} = \frac{N\alpha^{2}K^{2}w_{k}^{2}|g_{k}|^{2}}{4(\alpha^{2}\sigma^{2}|g_{k}|^{2} + \alpha g_{0}(K\frac{\sigma_{y}}{\sqrt{2\pi}} + \mu) + \lambda_{b})}.$$
 (11)

Based on above analysis, the noise power consists of three parts, the clipping noise part, the Poisson noise part and the background radiation part, corresponding to the first item, second item and last item of denominator in Equations (8) and (11).

B. Power Allocation for Subcarriers

For transmission power constraint, the optical power is upper bounded by P_{Tmax} , i.e., $\mathbb{E}[\hat{y}_n] \leq P_{Tmax}$. For DCO-OFDM, the mean transmission power $\mathbb{E}[\hat{y}_n]$ is related to the bias B_{DC} and the clipping, i.e., $\mathbb{E}[\hat{y}_n] = B_{DC} + \beta_{DCO}$, where β_{DCO} is the optical power adjustment due to clipping, given by

$$\beta_{DCO} = \mathbb{E}[y_n^{clip}] = \sigma_y[\phi(\epsilon_B) - \phi(\epsilon_{top} - \epsilon_B) + (\epsilon_{top} - \epsilon_B)\phi(\epsilon_{top} - \epsilon_B) - \epsilon_B Q(\epsilon_B)].$$
(12)

On the other hand, for ACO-OFDM, we have $\mathbb{E}[\hat{y}_n] = \frac{\sigma_y}{\sqrt{2\pi}} + \beta_{ACO}$, where $\beta_{ACO} = \sigma_y [\epsilon_{top} Q(\epsilon_{top}) - \phi(\epsilon_{top})]$.

The system design aims to maximize the sum rate of each valid subcarrier $\log(1 + SNR)$ due to approximate Gaussian noise in each subcarrier, subject to the transmission power constraint. It is justified by that what we concern is channel $\mathbf{x} \rightarrow \hat{\mathbf{x}}$ instead of $\hat{\mathbf{y}} \rightarrow \mathbf{z}$ and the frequency-domain signals on each subcarrier after taking FFT can be well approximated by Gaussian according to CLT while the received time-domain signals cannot be well approximated using Gaussian. Numerical results for 4-QAM modulation validate the approximate capacity formula $\log(1+SNR)$. For DCO-OFDM, it is formulated as follows,

$$\max_{B_{DC},w_i} \sum_{k=0}^{N/2-1} \log(1 + SNR_k^{DCO}),$$
s.t.
$$B_{DC} + \beta_{DCO} \le P_{Tmax};$$

$$0 < B_{DC} < y_{max}.$$
(13)

For ACO-OFDM, it is formulated as follows,

$$\max_{w_i} \sum_{k=1}^{N/4} \log(1 + SNR_{2k-1}^{ACO}),$$
s.t.
$$\frac{\sigma_y}{\sqrt{2\pi}} + \beta_{ACO} \le P_{Tmax}.$$
(14)

Lemma 1: The constraint function for Problems (13) and (14) are non-convex.

Proof: Please refer to Appendix B.

According to lemma 1, Problems (13) and (14) are nonconvex. For non-convex and continuous optimization problem with multiple variables, it cannot be solved via exhaustive search and we resort to standard genetic algorithm (GA) to solve it. It is seen that for both DCO-OFDM and ACO-OFDM, the SNR on subcarrier k is linear with w_k^2 . Given $\sigma_y^2 = \sum_{k=1}^{N-1} w_k^2$, we observe that uniform w_k^2 can perform close to the optimized solution from GA.

IV. NUMERICAL RESULTS

The linear scale w_i and DC bias B_{DC} are optimized for both DCO-OFDM and ACO-OFDM subject to the power constraint. The blue LED frequency response is obtained from experimental measurements, which shows the 3dB bandwidth of 8.5MHz by spectrum analyzer. Assume 64 subcarriers for the OFDM. The subcarrier gains of the subcarriers g_k incorporate the LED frequency gains and path gains, where those of the first 32 subcarriers from the real experimental measurements, as shown in Table I, arranged in row by row from left to right. The gains of the rest 32 subcarriers can be obtained based on Hermitian symmetry. The symbol rate is 20Mbps, and the mean number of background noise photons within each symbol duration $\lambda_b = 0.001$. Assume that $P_{Tmax} = 0.1W$. The SNRs of 4-QAM DCO-OFDM and ACO-OFDM from both theoretical analysis (denoted as theo) and simulations (denoted as simu) with the linear scale $w_k = 0.5$ for all information-carried subcarriers are presented in Fig. 2 and Fig. 3, respectively, for different values of ϵ_B and ϵ_{top} . For DCO-OFDM, the SNR first increases and then decreases with the DC bias level ϵ_B , as the Poisson noise component dominates for a large DC bias level. The gap between the theoretical predictions and the simulation results can reach more than 1dB for small ϵ_B and ϵ_{top} , which can be justified by the larger clipping noise with non-negligible correlation between the samples. For ACO-OFDM, the SNR increases with the top level ϵ_{top} , and the performance gain becomes saturated when the top level raises above a threshold. For both DCO-OFDM and ACO-OFDM, the theoretical SNRs match well with the simulation results, which validates Gaussian approximation.

Moreover, it is shown that residual error $\hat{\mathbf{x}} - \mathbf{x}$ is zero mean cyclic symmetric complex Gaussian noise by numerical validation with two steps, the first step is that the real and imaginary parts of residual error $\hat{\mathbf{x}} - \mathbf{x}$ are both approximate Gaussian distribution and the second step is that the real and imaginary parts on each data-transmitted subcarrier for D/ACO-OFDM is approximately independent. Set $\epsilon_B = 1$ and $\epsilon_{top} = 2$ for DCO-OFDM, $\epsilon_{top} = 2$ for ACO-OFDM and N = 64, $y_{max} = 0.5$, $P_{T_{max}} = 0.1$ and 10^5 symbols for both them. Standard Gaussian kernel density estimation

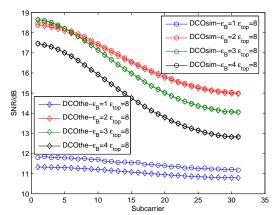


Fig. 2. The SNR results from both theoretical derivations and simulations for each subcarrier for 4-QAM DCO-OFDM.

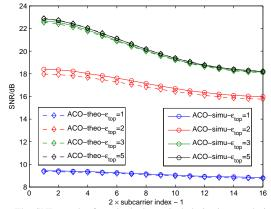


Fig. 3. The SNR results from both theoretical derivations and simulations for each subcarrier in 4-QAM ACO-OFDM.

is adopted to obtain the estimated probability density of real and imaginary parts of residual error $\hat{\mathbf{x}} - \mathbf{x}$ with 10^5 samples. Estimated and moment fitting Gaussian PDF of the real and imaginary parts of residual error $\hat{\mathbf{x}} - \mathbf{x}$ on 1^{th} and 31^{th} subcarrier for D/ACO-OFDM are shown in Figs. 4-7. We can conclude that the PDF of the real and imaginary parts of residual error $\hat{\mathbf{x}} - \mathbf{x}$ are approximate Gaussian with zero mean and of identical distribution. Fig. 8 shows the covariance of the real and imaginary parts on each data-transmitted subcarrier for D/ACO-OFDM with less than 10^{-2} value. Thus, the real and imaginary parts of residual error $\hat{\mathbf{x}} - \mathbf{x}$ are approximate independent identically Gaussian distribution.

Furthermore, Table II and Fig. 9 show the optimized total rate obtained from GA and uniform power allocation for DCO-OFDM and ACO-OFDM. The power constraint $P_{Tmax} =$ 0.1W and peak power varies from 0.05W to 1.20W. We adopt GA due to the nonlinear and nonconvex power allocation problem, and search σ_y and B_{DC} for DCO-OFDM and σ_y for ACO-OFDM with the same linear range. In GA, we adopt the Matlab GA toolbox designed by University of Sheffield, with parameters in Table **??**. The next generation samples are selected by stochastic universal selection with different probabilities according to their objective function value. In addition, discrete recombination and real-value mutation is conducted according to Breeder Genetic Algorithm. It is seen

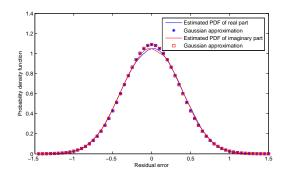


Fig. 4. The Gaussian PDF approximation on the 1^{st} subcarrier for DCO-OFDM.

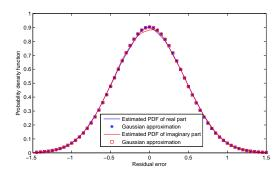


Fig. 5. The Gaussian PDF approximation on the 31^{th} subcarrier for DCO-OFDM.

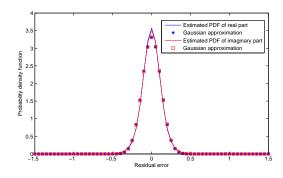


Fig. 6. The Gaussian PDF approximation on the 1^{st} subcarrier for ACO-OFDM.

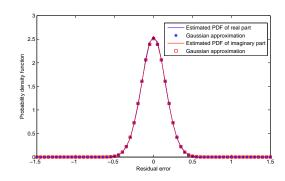


Fig. 7. The Gaussian PDF approximation on the 31^{th} subcarrier for ACO-OFDM.

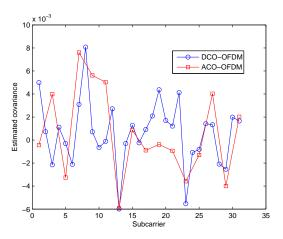


Fig. 8. Estimated covariance of the real and imaginary parts for D/ACO-OFDM

TABLE I The gains of first 32 subcarriers/ 10^{-8}

THE GAINS OF TIKST 52 SUBCARRIERS/10					
1.357+0.000i	1.353-0.047i	1.341-0.093i	1.323-0.135i		
1.298-0.173i	1.269-0.205i	1.237-0.231i	1.203-0.252i		
1.168-0.267i	1.133-0.277i	1.099-0.282i	1.067-0.283i		
1.036-0.280i	1.008-0.275i	0.981-0.267i	0.957-0.257i		
0.935-0.246i	0.915-0.234i	0.897-0.220i	0.881-0.206i		
0.866-0.191i	0.853-0.176i	0.842-0.161i	0.832-0.145i		
0.823-0.129i	0.815-0.113i	0.809-0.097i	0.804-0.081i		
0.799-0.065i	0.796-0.049i	0.794-0.032i	0.792-0.016i		

that uniform power allocation can perform almostly the same as the power allocation from GA, which can be justified by the high SNR on each subcarrier through optimizing ϵ_B and ϵ_{top} and a little gain difference, as well as the Poisson noise that increases with the signal power and makes the subcarrier SNR closer to each other. We have also performed power allocation for DCO-OFDM and ACO-OFDM with 128 subcarriers. It is observed that the total rate for the uniform power allocation is also quite close to that for optimized power allocation from GA. The results are not presented in this four-page letter due to the page limit.

It is also observed from Table II that the peak power for total rate saturation is about 0.25W and 1W for DCO-OFDM and ACO-OFDM, respectively, where uniform power allocation shows negligible total rate loss in the magnitude of 10^{-2} to 10^{-3} . Larger saturation power for ACO-OFDM can be justified by larger dynamic range of ACO-OFDM compared with DCO-OFDM given the same transmission power, which require larger peak power to guarantee no clipping.

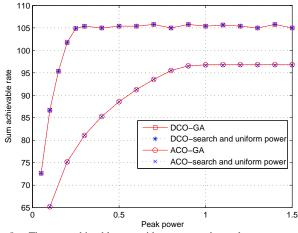
V. CONCLUSIONS

We have investigated the characteristic of clipping noise for DCO-OFDM and ACO-OFDM in Poisson channel. There exists a balance in terms of ϵ_B and ϵ_{top} between the clipping noise and Poisson noise, where smaller ϵ_B and ϵ_{top} may increase the clipping noise and larger ϵ_B and ϵ_{top} may increase the Poisson noise. Moreover, we have formulated the subcarrier power allocation to maximize the total rate. It is observed that uniform power allocation can achieve virtually the same total rate as the optimized power allocation obtained from GA with significantly reduced computational complexity.

 TABLE II

 THE TOTAL RATE OF DCO-OFDM AND ACO-OFDM

Peak power	DCO-GA	DCO-Uniform	ACO-GA	ACO-Uniform
0.05W	79.519	79.439	62.686	62.686
0.10W	94.108	94.108	72.646	72.644
0.15W	103.087	103.075	78.528	78.528
0.20W	109.637	109.624	82.728	82.724
0.25W	113.416	112.760	85.999	85.997
0.30W	113.718	113.129	88.679	88.677
0.40W	113.716	112.640	92.921	92.921
0.50W	113.717	112.997	96.223	96.221
0.60W	113.723	113.131	98.926	98.926
0.70W	113.723	113.417	101.216	101.216
0.80W	113.688	112.640	103.203	103.202
0.90W	113.722	113.417	104.613	104.539
1.00W	113.716	112.997	104.958	104.845
1.10W	113.723	113.416	105.017	104.898
1.20W	113.721	113.131	105.029	104.905





APPENDIX A Proof of theorem 1

Proof: For DCO-OFDM, the time domain signal y_n can be approximated by Gaussian distribution $\mathcal{N}(0, \sigma_y^2)$, defined as $f_{y_n}(\cdot)$. Thus, we have the scaling factor

$$K = \frac{\mathbb{E}[y_n^{bias}, \hat{y}_n]}{\mathbb{E}[(y_n^{bias})^2]}$$

=
$$\frac{\int_{-\infty}^{+\infty} (x + B_{DC})C(x + B_{DC})f_{y_n}(x)dx}{\int_{-\infty}^{+\infty} (x + B_{DC})^2 f_{y_n}(x)dx}$$

=
$$\{\epsilon_B[\phi(\epsilon_B) - \phi(\epsilon_{top} - \epsilon_B)] + (1 + \epsilon_B^2)Q(-\epsilon_B) - (1 + \epsilon_B^2 - \epsilon_{top}\epsilon_B)Q(\epsilon_{top} - \epsilon_B)]\}/(1 + \epsilon_B^2).(15)$$

TABLE III PARAMETERS OF GA FOR DCO-OFDM

Parameters	Value
Number of individuals	1000
Maximum number of generations	70
Precision of variables	20bits
Generation gap	0.9
Lower bound on the $[w_1, \cdots, w_{31}, B_{DC}]$	0
Upper bound on the $[w_1, \cdots, w_{31}, B_{DC}]$	[0.5*ones(1,32)]
Peak power y_{max}	0.5W

where $\phi(u) = \frac{1}{\sqrt{2\pi}} \exp(-\frac{u^2}{2}), Q(u) = \int_u^{+\infty} \phi(t) dt$. Define $y_n^{clip} \triangleq \hat{y}_n - y_n^{bias}$. According to $\hat{y}_n = K \cdot y_n^{bias} + n_c(n)$, we have the following on the clipping noise and its second order moment,

$$n_{c}(n) = (1-K)y_{n}^{bias} + y_{n}^{clip},$$
(16)

$$\mathbb{E}[n_{c}^{2}(n)] = (1-2K+K^{2})\mathbb{E}[(y_{n}^{bias})^{2}] + \mathbb{E}[(y_{n}^{clip})^{2}] + 2(1-K)\mathbb{E}[y_{n}^{bias}(\hat{y}_{n} - y_{n}^{bias})]$$

$$= (1-K^{2})\mathbb{E}[(y_{n}^{bias})^{2}] - \mathbb{E}[(y_{n}^{bias})^{2}] + \mathbb{E}[(\hat{y}_{n})^{2}]$$

$$= \sigma_{y}^{2}[\epsilon_{B}\phi(-\epsilon_{B}) - (\epsilon_{B} + \epsilon_{top})\phi(\epsilon_{top} - \epsilon_{B}) + (1 + \epsilon_{B}^{2})Q(-\epsilon_{B}) + (\epsilon_{top}^{2} - \epsilon_{B}^{2} - 1) \cdot Q(\epsilon_{top} - \epsilon_{B})] - K^{2}(\sigma_{y}^{2} + B_{DC}^{2}).$$
(17)

We analyze the impact of clipping noise $n_c(n)$ to each subcarrier based on the identically and independently distributed assumption. Note that the expectation and variance of $n_c(n)$ are independent on index n, we let that $\mu \stackrel{\triangle}{=} \mathbb{E}[n_c(n)]$ and $\sigma^2 \stackrel{\triangle}{=} \mathbb{D}[n_c(n)]$. Let n_k denote the frequency domain of clipping noise on subcarrier k, given as follow

$$n_{k} = \frac{1}{N} \sum_{n=0}^{N-1} n_{c}(n) e^{-j\frac{2\pi nk}{N}}.$$

$$\mu \stackrel{\triangle}{=} \mathbb{E}[n_{c}(n)] = (1-K)\sigma_{y}\epsilon_{B}$$

$$+ \int_{-\infty}^{+\infty} \left(C(x+B_{DC}) - x - B_{DC}\right) f_{y_{n}}(x) dx$$

$$= \sigma_{y}[(1-K)\epsilon_{B}(1-\epsilon_{B})Q(\epsilon_{B})$$

$$+ (\epsilon_{top} - \epsilon_{B} - 1)Q(\epsilon_{top} - \epsilon_{B})],$$
(18)
(18)
(18)

$$\sigma^{2} \stackrel{\triangle}{=} \mathbb{D}[n_{c}(n)] = \mathbb{E}[n_{c}^{2}(n)] - \mathbb{E}^{2}[n_{c}(n)]$$

$$= \sigma_{y}^{2}[\epsilon_{B}\phi(-\epsilon_{B}) - (\epsilon_{B} + \epsilon_{top})\phi(\epsilon_{top} - \epsilon_{B})$$

$$+ (1 + \epsilon_{B}^{2})Q(-\epsilon_{B}) + (\epsilon_{top}^{2} - \epsilon_{B}^{2} - 1)Q(\epsilon_{top} - \epsilon_{B})]$$

$$-K^{2}(\sigma_{y}^{2} + B_{DC}^{2}) - \mu^{2}, \qquad (20)$$

We have $\mathbb{E}[n_k] = \mu$ for k = 0 and 0 for $k \neq 0$, and its variance $\mathbb{D}[n_k] = \frac{\sigma^2}{N}$. Define y_n^r as output signal that clipping signal goes through the linear time invariant system with kth subcarrier gains g_k . Note that the frequency signal of clipping signal is equivalent to $Kx_k + KB_{DC} \mathbb{1}\{k = 0\} + n_k$, then we have

$$y_{n}^{r} = K \sum_{k=1}^{N-1} g_{k} x_{k} e^{j\frac{2\pi nk}{N}} + K g_{0} B_{DC} + \sum_{k=0}^{N-1} g_{k} n_{k} e^{j\frac{2\pi nk}{N}}$$
$$\stackrel{\triangle}{=} \tilde{y}_{n} + \nu_{n}^{r}, \tag{21}$$

where \tilde{y}_n denotes the summation of the first two signal terms and ν_n^r denotes the third noise term.

Note that received photons number z_n follows the Poisson distribution with parameter $\lambda_n = \alpha y_n^r + \lambda_b$ and The received signal $\mathbb{P}(z_n = \nu) = e^{-\lambda_n} \frac{\lambda_n^\nu}{\nu!}$, via basic calculation we have

$$\mathbb{E}[z_n^2] = \mathbb{E}[(\alpha y_n^r + \lambda_b)^2 + \alpha y_n^r + \lambda_b], \qquad (22)$$

$$\mathbb{E}[z_n z_m] = \mathbb{E}[(\alpha y_n^r + \lambda_b)(\alpha y_m^r + \lambda_b)], \text{ for } m \neq n$$
(23)

$$\mathbb{E}[\nu_n^r] = \sum_{k=0}^{r} g_k \mathbb{E}[n_k] e^{j\frac{2\pi nk}{N}} = \mu g_0, \qquad (24)$$

$$\mathbb{E}[\nu_n^r(\nu_m^r)^*] = \mathbb{E}\left[\sum_{k=0}^{N-1} g_k n_k e^{j\frac{2\pi nk}{N}} \sum_{k'=0}^{N-1} g_{k'}^* n_{k'}^* e^{-j\frac{2\pi nk'}{N}}\right]$$
$$= \frac{\sigma^2}{N} \sum_{k=0}^{N-1} |g_k|^2 e^{j\frac{2\pi k(n-m)}{N}} + |g_0|^2 \mu^2.$$
(25)

Moreover, we have the following on y_n^r and z_n ,

$$\mathbb{D}[y_n^r] = \mathbb{E}[|\tilde{y_n} + \nu_n^r|^2] - |\mathbb{E}[\tilde{y_n} + \nu_n^r]|^2$$

$$= \mathbb{E}[|\nu_n^r|^2] - \mu^2 g_0^2 = \frac{\sigma^2}{N} \sum_{k=0}^{N-1} |g_k|^2, \qquad (26)$$

$$\mathbb{D}[z_n] = \alpha^2 (\mathbb{E}[|y_n^r|^2] - |\mathbb{E}[y_n^r]|^2) + \alpha \mathbb{E}[y_n^r] + \lambda_b$$

$$= \alpha^2 \frac{\sigma^2}{N} \sum_{k=0}^{N-1} |g_k|^2 + \alpha g_0 (KB_{DC} + \mu)$$

$$+ \alpha K \sum_{k=0}^{N-1} g_k x_k e^{j\frac{2\pi kn}{N}} + \lambda_b, \qquad (27)$$

$$\mathbb{E}[z_n z_m] - \mathbb{E}[z_n] \mathbb{E}[z_m] = \alpha^2 (\mathbb{E}[y_n^r(y_m^r)] - \mathbb{E}[y_n^r] \mathbb{E}[y_m^r])$$
$$= \alpha^2 (\mathbb{E}[\nu_n^r \nu_m^r] - \mathbb{E}[\nu_n^r] \mathbb{E}[\nu_m^r])$$
$$= \frac{\sigma^2}{N} \sum_{k=0}^{N-1} |g_k|^2 e^{j\frac{2\pi k (n-m)}{N}}.$$
 (28)

Thus the variance of \hat{x}_k on subcarrier k is given by

$$\mathbb{D}[\hat{x}_{k}] = \frac{1}{N^{2}} \mathbb{E}\left[\sum_{n=0}^{N-1} z_{n}^{2} + \sum_{n \neq m} z_{n} z_{m} e^{-j\frac{2\pi k(n-m)}{N}}\right] - \frac{1}{N^{2}} \left(\sum_{n=0}^{N-1} \mathbb{E}^{2}[z_{n}] + \sum_{n \neq m} \mathbb{E}[z_{n}] \mathbb{E}[z_{m}] e^{-j\frac{2\pi k(n-m)}{N}}\right) = \frac{1}{N^{2}} \sum_{n=0}^{N-1} [\alpha g_{0}(KB_{DC} + \mu) + \alpha K \sum_{k=0}^{N-1} g_{k} x_{k} e^{j\frac{2\pi kn}{N}} + \lambda_{b}] + \frac{1}{N^{2}} \sum_{n=0}^{N-1} \sum_{m=0}^{N-1} \frac{\alpha^{2} \sigma^{2}}{N} \sum_{k'=0}^{N-1} |g_{k'}|^{2} e^{j\frac{2\pi (n-m)(k'-k)}{N}} = \frac{1}{N} [\alpha g_{0}(KB_{DC} + \mu) + \lambda_{b}] + \frac{\alpha^{2} \sigma^{2}}{N} |g_{k}|^{2}.$$
(29)

For ACO-OFDM, the derivations are similar to that for DCO-OFDM. Note that time domain signal y_n is odd symmetric for ACO-OFDM, bottom clipping signal $y_n^b \stackrel{\Delta}{=} y_n \mathbbm{1}\{y_n \ge 0\} = \frac{1}{2}y_n + d_n$, where $d_n = \frac{1}{2}|y_n|$. According to the CLT, the non-distorted time domain signal follows approximated Gaussian distribution for large N and then bottom clipping signal close to the truncated Gaussian distribution $f_{y_n^b}(x) = \frac{1}{\sqrt{2\pi\sigma_y^2}}e^{-\frac{x^2}{2\sigma_y^2}}U(x) + \frac{1}{2}\delta(x)$, where U(x) and $\delta(x)$ are step function and Dirac function. Considering top clipping, double-side clipping signal $\hat{y}_n = C(y_n^b) = Ky_n^b + n_c(n)$ according to Bussgang theorem, where

$$K = \frac{\mathbb{E}[y_n^b, \hat{y}_n]}{\mathbb{E}[(y_n^b)^2]} = \frac{\int_{-\infty}^{+\infty} x C(x) f_{y_n^b}(x) \mathrm{d}x}{\int_{-\infty}^{+\infty} x^2 f_{y_n^b}(x) \mathrm{d}x}$$
$$= 1 - 2Q(\epsilon_{top}), \tag{30}$$

Define $y_n^{clip} = \hat{y}_n - y_n^b$, $\mu \stackrel{\triangle}{=} \mathbb{E}[n_c(n)]$ and $\sigma^2 = \mathbb{D}[n_c(n)]$.

Similarly, we have

$$\mu = (1-K)\mathbb{E}[y_n^b] + \mathbb{E}[y_n^{clip}]$$

$$= \frac{(1-K)\sigma_y}{\sqrt{2\pi}} + \int_{-\infty}^{+\infty} \left(C(x) - x\right) f_{y_n^b}(x) dx$$

$$= \sigma_y[-\phi(\epsilon_{top}) + \epsilon_{top}Q(\epsilon_{top}) + \frac{1-K}{\sqrt{2\pi}}]; \quad (31)$$

$$\sigma^2 = \mathbb{E}[n_c^2(n)] - \mu^2$$

$$= (1 - K^2)\mathbb{E}[(y_n^b)^2] - \mathbb{E}[(y_n^b)^2] + \mathbb{E}[(\hat{y}_n)^2] - \mu^2 \quad (32)$$

$$= \sigma_y^2 [\frac{1 - K^2}{2} + (\epsilon_{top}^2 - 1)Q(\epsilon_{top}) - \epsilon_{top}\phi(\epsilon_{top})] - \mu^2.$$

Thus, we have $\hat{y_n} = \frac{K}{2}y_n + Kd_n + n_c(n)$. Define D_k and n_k as FFT of d_n and $n_c(n)$, respectively. We have the following on the clipping,

$$y_n^r = \frac{K}{2} \sum_{k=0}^{N-1} g_k x_k e^{j\frac{2\pi nk}{N}} + K \sum_{k=0}^{N-1} g_k D_k e^{j\frac{2\pi nk}{N}} + \sum_{k=0}^{N-1} g_k n_k e^{j\frac{2\pi nk}{N}}.$$
(33)

Moreover, we have the following

$$\mathbb{D}[z_n] = \alpha^2 \frac{\sigma^2}{N} \sum_{k=0}^{N-1} |g_k|^2 + \frac{\alpha K}{2} \sum_{k=0}^{N-1} g_k x_k e^{j\frac{2\pi kn}{N}} + K \sum_{k=0}^{N-1} g_k D_k e^{j\frac{2\pi kn}{N}} + \alpha g_0 \mu + \lambda_b, \qquad (34)$$

$$\mathbb{E}[z_n z_m] - \mathbb{E}[z_n] \mathbb{E}[z_m] = \frac{\sigma^2}{N} \sum_{k=0}^{N-1} |g_k|^2 e^{j\frac{2\pi k(n-m)}{N}}.$$
 (35)

Note that $y_n = -y_{n+\frac{N}{2}}$ for $0 < n < \frac{N}{2}$, we have

$$D_k = \frac{1}{N} \sum_{n=0}^{N-1} d_n e^{j\frac{2\pi nk}{N}}$$
$$= \sum_{n=0}^{\frac{N}{2}-1} \frac{|y_n|}{2N} \left(e^{j\frac{2\pi nk}{N}} + e^{j\frac{2\pi (n+\frac{N}{2})k}{N}} \right) = 0, \text{ for odd } k.$$

Similar to Equation (29), we have

$$\mathbb{D}[\hat{x}_k] = \frac{1}{N} \left(\alpha^2 \sigma^2 |g_k|^2 + \alpha g_0 \left(K \frac{\sigma_y}{\sqrt{2\pi}} + \mu \right) + \lambda_b \right).$$
(36)

APPENDIX B Proof of Lemma 1

Proof: Firstly, it is shown that the constraints of optimization problems for DCO-OFDM is non-convex and function $P_{DCO}(\epsilon_B) \stackrel{\triangle}{=} B_{DC} + \beta_{DCO}$ is non-convex with respect to ϵ_B given **w** for any $\mathbf{w} = (w_1, \cdots, w_{N/2-1})$ as follows.

Noting that $Q'(x) = -\phi(x)$, $\phi'(x) = -x\phi(x)$ and $\phi''(x) = (x^2 - 1)\phi(x)$, we have

$$DCO(\epsilon_B) = \sigma_y \{ 1 + \phi(\epsilon_B) + \phi(\epsilon_{top} - \epsilon_B) - [(\epsilon_{top} - \epsilon_B)\phi'(\epsilon_{top} - \epsilon_B) + \phi(\epsilon_{top} - \epsilon_B)] - Q(\epsilon_B) + \epsilon_B\phi(\epsilon_B) \}, \qquad (37)$$

$$P_{DCO}^{''}(\epsilon_B) = \sigma_y \{ \phi^{''}(\epsilon_B) - \phi^{''}(\epsilon_{top} - \epsilon_B) + (\epsilon_{top} - \epsilon_B) \phi^{''}(\epsilon_{top} - \epsilon_B) + 2\phi^{'}(\epsilon_{top} - \epsilon_B) + 2\phi^{'}(\epsilon_{B}) + \epsilon_B \phi^{'}(\epsilon_B) \}$$

$$= \sigma_y \{ \phi(\epsilon_B) + (\epsilon_{top} - \epsilon_B - 1) \phi^{''}(\epsilon_{top} - \epsilon_B) + 2\phi^{'}(\epsilon_{top} - \epsilon_B) \}.$$
(38)

Set $\epsilon_B = \epsilon_{top} - 1$, we have $P_{DCO}^{''}(\epsilon_{top} - 1) = \sigma_y \{\phi(\epsilon_{top} - 1) - 2\phi(1)\} < \sigma_y \{\phi(0) - 2\phi(1)\} < 0$. Thus, function $P_{DCO}(\epsilon_B)$ is non-convex with respect to ϵ_B given w, i.e., the constraint function is non-convex.

Moreover, the constraint of optimization problems for ACO-OFDM is non-convex. Function $P_{ACO}(\mathbf{w}) \stackrel{\triangle}{=} \frac{\sigma_y}{\sqrt{2\pi}} + \beta_{ACO}$ is non-convex with respect to \mathbf{w} .

Noting that $\sigma_y \epsilon_{top} = y_{max}$ (constant for system), we have

$$\frac{\partial P_{ACO}}{\partial \sigma_y} = \frac{1}{\sqrt{2\pi}} + \frac{y_{max}^2}{\sigma_y^2} \phi(\frac{y_{max}}{\sigma_y}) - \phi(\frac{y_{max}}{\sigma_y}) + \frac{y_{max}}{\sigma_y} \phi'(\frac{y_{max}}{\sigma_y}) = \frac{1}{\sqrt{2\pi}} - \phi(\frac{y_{max}}{\sigma_y}),$$
(39)

$$\frac{\partial^2 P_{ACO}}{\partial \sigma_y^2} = \frac{y_{max}}{\sigma_y^2} \phi'(\frac{y_{max}}{\sigma_y}) < 0.$$
(40)

Note that for composite function f(g(x)), we have $\frac{\partial^2 f(g(x))}{\partial x^2} = f''(g(x))g'(x)^2 + f'(g(x))g''(x)$. Since $\sigma_y = \sqrt{\sum w_i^2}$ and $\frac{\partial^2 \sigma_y}{\partial w_j^2} = \frac{\sum_{i \neq j} w_i^2}{(\sum w_i^2)^{\frac{3}{2}}}$, setting $w_i = 0$ for $i \neq j$, we have $\frac{\partial^2 P_{ACO}(\mathbf{w})}{\partial w_j^2} = \frac{\partial^2 P_{ACO}}{\partial \sigma_y^2} (\frac{\partial \sigma_y}{\partial w_j})^2 < 0$. Thus, function $P_{ACO}(\mathbf{w})$ is non-convex with respect to \mathbf{w} , i.e., the constraint function is non-convex.

REFERENCES

- S. Randel, F. Breyer, S. C. Lee, and J. W. Walewski, "Advanced modulation schemes for short-range optical communications," *IEEE Journal of Selected Topics in Quantum Electronics*, vol. 16, no. 5, pp. 1280–1289, May. 2010.
- [2] J. Armstrong and A. Lowery, "Power efficient optical OFDM," IET Electron. Lett., vol. 42, no. 6, pp. 370–372, Feb. 2006.
- [3] J. Armstrong, "OFDM for optical communications," *IEEE J. Lightwave Technol.*, vol. 27, no. 3, pp. 189–204, Mar. 2009.
- [4] D. Dardari, V. Tralli, and A. Vaccari, "A theoretical characterization of nonlinear distortion effects in OFDM systems," *IEEE Trans. Commun*, vol. 48, no. 10, pp. 1755–1764, Oct. 2000.
- [5] D. Bykhovsky and S. Arnon, "An experimental comparison of different bit-and-power-allocation algorithms for dco-ofdm," *Journal of Lightwave Technology*, vol. 32, no. 8, pp. 1559–1564, 2014.
- [6] Z. Zhang, A. Chaaban, C. Shen, H. Elgala, T. K. Ng, B. S. Ooi, and M.-S. Alouini, "Worst-case residual clipping noise power model for bit loading in LACO-OFDM," in 2018 Global LIFI Congress (GLC), pp. 1–6, 2018.
- [7] European Standard 62471, "Photobiological safety of lamps and lamp systems," CENELEC, European Committee for Electrotechnical Standardization, Sept. 2008.
- [8] O. Almer, D. Tsonev, N. A. Dutton, T. Al Abbas, S. Videv, S. Gnecchi, H. Haas, and R. K. Henderson, "A SPAD-based visible light communications receiver employing higher order modulation," in *Proc. IEEE Globecom*, pp. 1–6, 2015.
- [9] H. Ding, G. Chen, A. K. Majumdar, B. M. Sadler, and Z. Xu, "Modeling of non-line-of-sight ultraviolet scattering channels for communication," *IEEE J. Sel. Areas Commun.*, vol. 27, no. 9, pp. 1535–1544, Sept. 2009.
- [10] S. Dimitrov, S. Sinanovic, and H. Haas, "Clipping noise in OFDMbased optical wireless communication systems," *IEEE Trans. Commun*, vol. 60, no. 4, pp. 1072–1081, Apr. 2012.
- [11] Y. Li, M. Safari, R. Henderson, and H. Haas, "Optical OFDM with single-photon avalanche diode," *IEEE Photon. Technol. Lett.*, vol. 27, no. 9, pp. 943–946, Sept. 2015.
- [12] A. D. Wyner, "Capacity and error exponent for the direct detection photon channel-part I-II," *IEEE Transactions on Information Theory*, vol. 34, no. 6, pp. 1449–1471, Jun. 1988.