# Heisenberg-Ising delta-chain with bond alternation.

D. V. Dmitriev and V. Ya. Krivnov<sup>\*</sup>

Institute of Biochemical Physics of RAS, Kosygin str. 4, 119334, Moscow, Russia. (Dated:)

The spin- $\frac{1}{2}$  delta-chain (sawtooth chain) with antiferromagnetic Heisenberg basal chain and Ising apical-basal interactions is studied. The basal-apical interactions involve the bond alternation. The limiting cases of the model include the symmetrical delta-chain and the antiferromagnetic chain in the staggered magnetic field. We study ground state properties of the model by the exact diagonalization and density matrix renormalization group methods. The ground state phase diagram as a function of the bond alternation consists of magnetic and various non-magnetic phases. All phases excluding the ferrimagnetic phase are gapped and an origin of the gaps is cleared.

### I. INTRODUCTION

The low-dimensional quantum magnets on geometrically frustrated lattices attract much interest last years [1]. An important class of such systems includes lattices consisting of triangles. An interesting and a typical example of these systems is the  $s = \frac{1}{2}$  delta-chain consisting of a linear chain of triangles as shown in Fig.1. The interaction  $J_1$  acts between neighboring basal spins,  $J_2$  and  $J_3$  are interactions of the basal ( $\sigma_i$ ) and apical ( $S_i$ ) spins. The antiferromagnetic (AF) Heisenberg delta-chain has been studied extensively and it demonstrates a variety of peculiar properties [2–11]. In contrast to the AF delta-chain the same model with AF basal-basal and ferromagnetic (F) apical-basal interactions (F-AF delta-chain) is less studied, especially as a function of the ratio of the F and AF interactions. An additional motivation of the study of this model is the existence of real compounds, malonate-bridged copper complexes [12], which are described by this model. The F-AF

<sup>\*</sup>Electronic address: krivnov@deom.chph.ras.ru

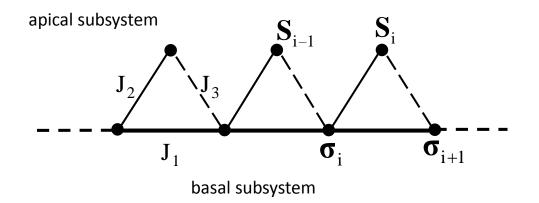


FIG. 1: The delta-chain model.

delta-chain can be extended to a model including bond alternation, when  $J_2 \neq J_3$ . The competition between frustration and bond alternation is of another physical interest.

The Hamiltonian of the model has a form

$$\hat{H} = \sum_{i=1}^{N} \sigma_i \cdot \sigma_{i+1} - g \sum_{i=1}^{N} \sigma_i \cdot (\mathbf{S}_i + \gamma \mathbf{S}_{i-1})$$
(1)

where we use the parametrization  $J_1 = 1$ ,  $J_2 = -g$  and  $J_3 = -g\gamma$  with g > 0 and  $0 \le \gamma \le 1$ .

By now not much is known about the ground state properties of this model. The studies of model (1) without the bond alternation ( $\gamma = 1$ ) [13] show that the ground state is ferromagnic for g > 2. It is supposed [13] that it is ferrimagnetic for g < 2, though there is no analytical proof and numerical calculations do not give reliable prediction due to strong finite size effects. The critical point g = 2 separates two phases and the ground state in this point is macroscopically degenerate [14].

The model with bond alternation on delta chain (1) was not studied before. It can be shown that the ferromagnetic ground state is stable for the model with bond alternation (1) in the region  $g > g_0(\gamma)$  with  $g_0 = 1 + \frac{1}{\gamma}$ . That is the critical point g = 2 extends into the transition line  $g_0(\gamma)$  (with the same total number of degenerate states). The analytical study of the ground state properties of the model (1) for  $0 < \gamma < 1$  and  $g < g_0$ is very complicated problem and numerical calculations meet similar problems as for the symmetric  $\gamma = 1$  case. From this point of view it is useful to consider more simple model preserving main qualitative features of the initial model. The simplification consists in the replacement of some Heisenberg interactions with the Ising terms. We take such replacement for basal-apical interactions. As a result, model (1) reduces to the spin- $\frac{1}{2}$  delta chain with the antiferromagnetic (AF) Heisenberg basal-basal interaction and the ferromagnetic Ising basal-apical interactions (Fig.1) with bond alternation. The Hamiltonian of the model has a form

$$\hat{H} = \sum_{i=1}^{N} \sigma_i \cdot \sigma_{i+1} - g \sum_{i=1}^{N} \sigma_i^z (S_i^z + \gamma S_{i-1}^z)$$
(2)

In this paper, we report results of our numerical calculations of the ground state and the low energy excitations of Hamiltonian (2) using the exact diagonalization (ED) of finite chains and the density matrix renormalization group (DMRG) method.

The paper is organized as follows. In Section II we reduce model (2) to AF chain in non-uniform magnetic field. Two special cases of model (2): symmetric case  $\gamma = 1$  and the case  $\gamma = 0$  are studied in Section III and Section IV, respectively. In Section V the ground state phase diagram of model (2) is constructed. In Section VI we give a summary of our results.

## II. ISING INTERACTION AS MAGNETIC FIELD.

According to Eq.(2) the considered model is the antiferromagnetic (AF) basal spin- $\frac{1}{2}$  chain in an external non-homogenous magnetic field induced by apical spins. The local magnetic field  $h_i$  acting on *i*-th basal spin is  $h_i = g(S_i^z + \gamma S_{i-1}^z)$ . Depending on the configuration of two adjacent apical spins the local magnetic field can be  $h_i = \pm h_{uf}$  or  $h_i = \pm h_{st}$  where

$$h_{uf} = \frac{(1+\gamma)g}{2}$$

$$h_{st} = \frac{(1-\gamma)g}{2}$$
(3)

Generally, in order to find the ground state of model (2) one needs to go through the following three steps: 1) to take definite configuration of the apical spin subsystem, 2) then to calculate the ground state energy of the AF chain in the induced magnetic field and, finally, 3) to choose the spin configuration of the apical spin subsystem which provides the lowest energy. We name such configuration as an optimal one. Obviously, it is impossible to examine all  $2^N$  configurations of the apical spins. Therefore, we need to choose and study the most important classes of the apical spin configurations. Our numerical calculations indicate that the optimal apical configuration depends on both the basal-apical interaction g and the bond-alternation parameter  $\gamma$ . But for any parameters g and  $\gamma$  it is either ferromagnetic one or it belongs to the class of periodic arrangement of the up and down apical spins.

The ferromagnetic apical spin configuration with  $S^z = \frac{N}{2} (S^z = \sum_{i=1}^N S_i^z)$  reduces the model (2) to the AF basal spin chain in the uniform magnetic field  $h_{uf}$ . This model is exactly solvable one and has non-zero magnetization  $\sigma^z = \sum_{i=1}^N \sigma_i^z$  depending on the value of  $h_{uf}$ . So that the magnetization of the total system is  $L^z = \frac{N}{2} + \sigma^z$ .

The periodic apical configurations are obviously non-magnetic ones  $(S^z = 0)$  and can not induce magnetization of the basal subsystem. Therefore, the periodic apical configurations produce non-magnetic states  $L^z = 0$  independent of the period length.

As a function of  $\gamma$  model (2) interpolates between the symmetric delta-chain at  $\gamma = 1$ and the AF chain in a staggered field at  $\gamma = 0$ . The properties of the model are essentially different in these limiting cases. Therefore, we study these special cases separately before the constructing of the ground state phase diagram of model (2) in the general case.

# III. SYMMETRIC DELTA-CHAIN, $\gamma = 1$

When  $\gamma = 1$  the uniform field is  $h_{uf} = g$ , while the staggered field vanishes  $h_{st} = 0$ . At first we consider the ferromagnetic apical spin configuration. As noted above, in this case model (2) reduces to the AF chain in an uniform magnetic field  $h_i = g$ . The energy of the state with the basal spin  $\sigma^z = N\sigma$  and the total spin  $L^z = N(\sigma + \frac{1}{2})$  is

$$E(\sigma) = E_0(\sigma) - Ng\sigma \tag{4}$$

where  $E_0(\sigma)$  is the energy of the ground state of the AF chain in the spin sector  $\sigma^z = N\sigma$ . The lowest energy of the AF chain in the uniform field  $h_{uf} = g$  is reached for  $\sigma = \sigma_0$  and the value  $\sigma_0(g)$  is determined by the condition

$$\frac{dE_0(\sigma_0)}{d\sigma} = Ng \tag{5}$$

and can be found from the solution of the Bethe-ansatz equations. The energy  $E(\sigma)$  of the state in the uniform field  $h_{uf} = g$  with  $\sigma = \sigma_0$  we denote as  $E_{uf}$ . The total spin of this state is  $L_0^z = N(\frac{1}{2} + \sigma_0)$ .

Model (2) with the periodic configurations of the apical spins is the AF chain in a modulated magnetic field h(q)

$$h(q) = \frac{1}{N} \sum_{n=1}^{N} \exp(-iqn)h_n \tag{6}$$

with a period  $l = 2\pi/q$ . The exact solution of the AF Heisenberg chain in a modulated magnetic field is unknown generally and therefore we employ numerical calculations. These calculations show that in the periodical magnetic field with  $S^z = 0$  the spin of the lowest state of (2) is  $L^z = 0$ . Therefore, we wait that the ground state spin of model (2) at given g can be either  $L^z = 0$  or  $L_0^z = N(\frac{1}{2} + \sigma_0(g))$ .

Let us consider the dependence of the energy on the periodicity of the field, E(l). If l = 2 $(q = \pi)$  then  $h_n = (-1)^n h_{st}$  and the modulated field is a staggered one. But for  $\gamma = 1$  $h_{st} = 0$  and the staggered field is not effective in this case. If l = 4  $(q = \frac{\pi}{2})$  the configuration of the apical spins is  $\uparrow \downarrow \downarrow \uparrow \uparrow \ldots$  and  $h_n = g \cos(\frac{\pi n}{2})$ . For  $g \ll 1$  this problem can be solved if a zero-field susceptibility  $\chi(q)$  is known. The energy of AF chain in the magnetic field h(q)is

$$E(l) = E_0(0) - \frac{N\chi(q)h^2(q)}{2}$$
(7)

where  $E_0(0) = -N(\ln 2 - \frac{1}{4})$  and  $q = 2\pi/l$ .

The exact expression for  $\chi(q)$  is unknown and the approximation for  $\chi(q)$  is proposed in [15] which is

$$\chi(q) = \frac{q}{\pi^2 \sin q} \tag{8}$$

Eq.(8) gives qualitatively correct dependence of  $\chi(q)$ . Energy (7) as a function of the periodicity of the modulated field calculated with the use of Eq.(8) at  $g \ll 1$  is shown in Fig.2. Similar dependence for g = 0.5 obtained by numerical calculations is presented in Fig.3. These results show that the energy decreases when the period l increases. The minimal energy is reached for the configuration with  $\frac{N}{2}$  apical spins up and  $\frac{N}{2}$  spins down  $\uparrow\uparrow\uparrow\ldots\uparrow\downarrow\downarrow\downarrow\downarrow\ldots\downarrow$  (two-domain structure). Formally, this configuration corresponds to the period l = N. The magnetic field  $h_i$  induced by this spin configurations in the cyclic basal chain is

$$h_{1} = h_{N/2} = 0$$

$$h_{n} = g, \quad 1 < n < \frac{N}{2}$$

$$h_{n} = -g, \quad \frac{N}{2} < n < N$$

$$(9)$$

There are N such states and their total spin is  $L^z = 0$ .

As it is seen in Fig.3 the energy in the field (9)  $E_{l=N}$  is higher than the energy  $E_{uf}$ . Really the latter is the lowest energy at given g and the ground state spin is  $L_0^z(g) = N(\frac{1}{2} + \sigma_0(g))$ .

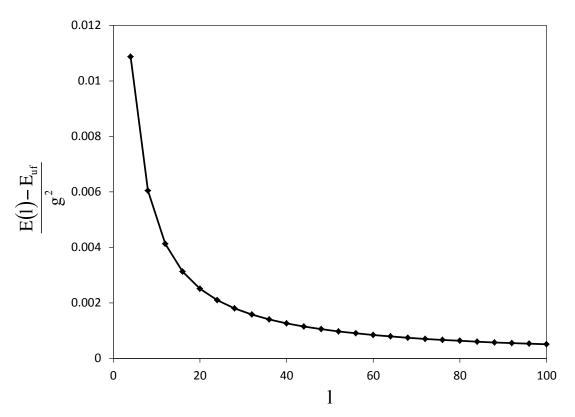


FIG. 2: Energy of AF basal chain in the modulated magnetic field with period l induced by the apical spins.  $E_{uf}$  is the energy in the uniform field  $h_{uf} = g$ .

However, the energy of the state with  $L^z = 0$  in the field (9) approaches to that in the uniform field at  $N \to \infty$ . It is not surprising because the local magnetization  $\langle \sigma_n^z \rangle$  in one half of the basal system is  $\sigma_0$  and in another one is  $(-\sigma_0)$  at  $N \gg 1$ . But the energy of this state is still higher than the ground state energy due to the presence of two domain walls ('kinks'), where the magnetic field (9) is zero. The kink energy  $E_{kink}$  is a half of the difference between the energy  $E_{l=N}$  in the field (9) and the energy  $E_{uf}$  in the uniform field  $h_{uf} = g$ . Therefore,  $E_{l=N} = E_{uf} + 2E_{kink}$ . The dependence of the kink energy  $E_{kink}$  on g obtained by the numerical calculations is shown in Fig.4 for g < 2. As follows from Fig.4 the kink energy tends to zero when  $g \to 0$ , because in this limit model (2) reduces to the gapless AF basal chain.

Similarly, one can construct the two-domain configuration with k apical spins down and (N-k) up. If  $k \gg 1$  then the energy of this state is  $E_k = E_{N/2} + O(N^{-1})$  and the total spin is  $L^z = (1 - 2k/N)L_0^z(g)$ , i.e.  $|L^z| < L_0^z(g)$ . It can be shown [16] that such two-domain configurations are the ground state in the spin sectors  $|L^z| < L_0^z(g)$ . In the spin sector  $|L^z| > L_0^z(g)$  the ground state is reached by the ferromagnetic apical configuration and has

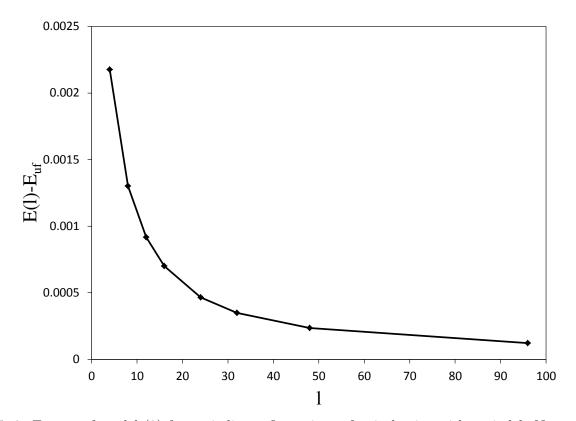


FIG. 3: Energy of model (2) for periodic configurations of apical spins with period l. Numerical data are obtained for g = 0.5 by DMRG calculations for N = 96.

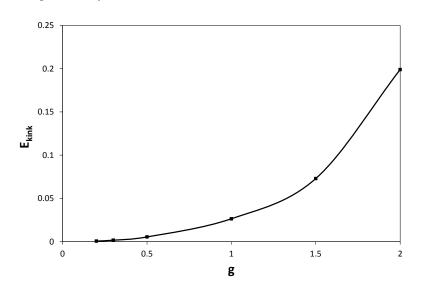


FIG. 4: Kink energy as a function of g for the symmetric case  $\gamma = 1$ .

the energy  $(E_0(\sigma) - Ng\sigma)$ . But the global ground state of model (2) is two-fold degenerate with total spin  $\pm L_0^z(g)$  and energy  $E_{uf}$ . The ground state energy for  $\gamma = 1$  as a function of the total spin  $L^z$  at fixed value g < 2 is shown schematically in Fig.5.

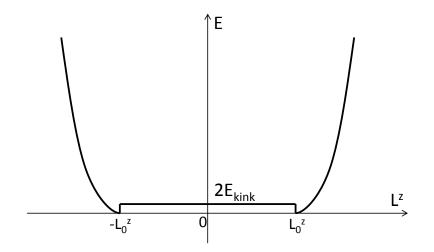


FIG. 5: The schematic spectrum  $E(L^z)$  of the symmetric model ( $\gamma = 1$ ) in the ferrimagnetic phase.

# IV. THE CASE $\gamma = 0$

For  $\gamma = 0$  the fields  $h_{uf}$  and  $h_{st}$  are  $h_{uf} = h_{st} = \frac{1}{2}g$ . In this limiting case the spins are located on a bipartite lattice with equal number of spins on sublattices. According to the Lieb-Mattis theorem [17, 18] the ground state of model (2) is in the  $L^z = 0$  spin sector. Strictly speaking this theorem is applicable to the models in which spin-spin interactions contain transverse components rather than only the Ising ones. However, even an infinitesimal transverse basal-apical interaction  $J_{xy}$  leads to the  $L^z = 0$  ground state. Because this state cannot be destroyed by the infinitesimal perturbation it remains as the ground state in the spin sector  $L^z = 0$  for  $J_{xy} = 0$ . The numerical calculations confirm this statement. The only difference between  $J_{xy} = 0$  and  $J_{xy} \neq 0$  cases is related to the degeneracy of the  $L^z = 0$ ground state. When  $J_{xy} \neq 0$  it is non-degenerate but for  $J_{xy} = 0$  it is two-fold degenerate: the configuration of the apical spins corresponds to the staggered field with  $h_n = \pm \frac{(-1)^n}{2}g$ and such configuration is optimal for all values of g. For example, the ground state energy  $E_{st}$  in the staggered field for  $g \ll 1$  is proportional to  $-g^{4/3}$  rather than to  $-g^2$  as for the model in the uniform or periodic field with l > 2. For  $g \gg 1$  the energy as a function of the periodicity of the field l can be calculated analytically:

$$E(l) = -N\frac{g-1}{4} - \frac{N}{l}\left(1 + \frac{1}{2g}\right)$$
(10)

and it is minimal for the staggered configuration (l = 2).

## V. THE GROUND STATE PHASE DIAGRAM FOR $0 < \gamma < 1$

As follows from the above the optimal apical configuration and corresponding magnetic field acting on the AF chain depends on bond alternation. For  $\gamma = 1$  this field is uniform and the ground state is ferro- or ferrimagnetic depending on whether g > 2 or g < 2 and the total ground state spin  $L^z \neq 0$ . But for  $\gamma = 0$  the optimal magnetic field is staggered and  $L^z = 0$ . Therefore, the transition between magnetic  $(L^z \neq 0)$  and non-magnetic  $(L^z = 0)$ ground state phases occur somewhere in the region  $0 < \gamma < 1$ .

In order to obtain a qualitative representation of the phase diagram in  $(\gamma, g)$  plane at first we consider the XX variant of model (2) with the Hamiltonian

$$\hat{H} = \sum_{i=1}^{N} (\sigma_i^x \sigma_{i+1}^x + \sigma_i^y \sigma_{i+1}^y) - g \sum_{i=1}^{N} \sigma_i^z (S_i^z + \gamma S_{i-1}^z)$$
(11)

The XX model in the periodic magnetic field with period l can be diagonalized through the Jordan-Wigner transformation and by the construction of l reduced Brilluene zones. We omit technical details and represent the ground state phase diagram of Eq.(11) in  $(\gamma, g)$ plane in Fig.6. The ground state phase diagram consists of the ferromagnetic, ferrimagnetic phases and the non-magnetic phase with optimal staggered apical field. The phases are divided by the intermediate regions or boundary lines. For  $0.5 < \gamma < 1$  the ground state is ferromagnetic or ferrimagnetic and the boundary between these magnetic phases lies on  $g = \frac{2}{1+\gamma}$  line. The transitions between the magnetic and non magnetic phases occur at  $0 < \gamma < 0.5$ .

The phase diagram of Eq.(2) (the AF chain in the apical field) is obtained on a base of numerical calculations and it is shown in Fig.7. The phase diagram of this model is qualitatively very similar to that for the XX model. Besides, the main features of both phase diagrams are the same except shifts of the boundary lines and intermediate regions. For example, the region of the existence of the non-magnetic phase for the XX model is shifted from  $0 < \gamma < 1$  to  $0 < \gamma < 0.5$  in comparison with that for the AF model.

Now we discuss the ground state phase diagrams of the AF model shown in Fig.7. For brevity we will refer the ground state phase in the optimal periodical field with period las the *l*-phase. For example, if the optimal field is staggered the ground state phase is the staggered one or the (l = 2) phase. The ground state phases for which the optimal field is uniform are ferromagnetic (fully polarized) or ferrimagnetic (partly polarized) ones. This

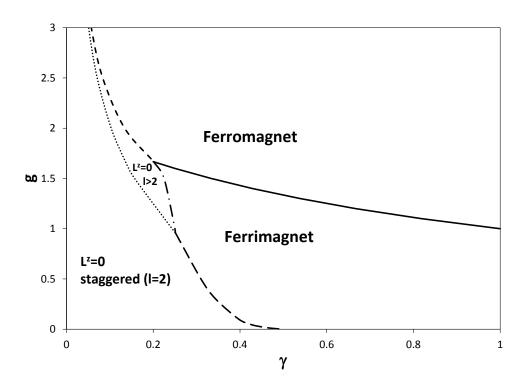


FIG. 6: Phase diagram of the spin  $\Delta$ -chain with XX interaction on basal chain and Ising interaction between basal and apical chains.

phase diagram consists of the ferromagnetic, the ferrimagnetic and the staggered phases as well as the intermediate regions between them. The ferromagnetic and the ferrimagnetic phases are separated by the critical line of the Pokrovsky-Talapov type (PT-line). On this line  $g = \frac{4}{1+\gamma}$  and  $h_{uf} = 2$ . The ferrimagnetic phase is gapless up to the PT line and the ferromagnetic phase is gapped. The first excited state in the F phase is in the total spin sector  $L_z = N-1$  as long as  $2E_{kink} > (h_{uf}-2)$  (the kink in the ferromagnetic phase is defined exactly as for the ferrimagnetic phase) or in the sector  $L_z = 0$  if  $2E_{kink} < (h_{uf} - 2)$ . The gap between the first excited state and the ground state is  $\Delta E = (h_{uf} - 2)$  or  $\Delta E = 2E_{kink}$ , respectively. The line where  $E_{kink} = 0$  (dashed line in Fig.7) intersects the PT line and these two lines form the boundary of the ferromagnetic phase.

The boundaries of the staggered phase are shown by dotted and long dashed lines. The dotted line is the transition between the staggered (l = 2) and (l = 4) phases whereas long dashed line separates the staggered and the ferrimagnetic phases.

The transition from the staggered phase to the ferromagnetic phase occurs through the intermediate region. When  $\gamma$  increases from  $\gamma = 0$  (at fixed g) the staggered phase passes to the (l = 4) phase, then successive transitions occur from the phases (l = 4) to (l = 6),

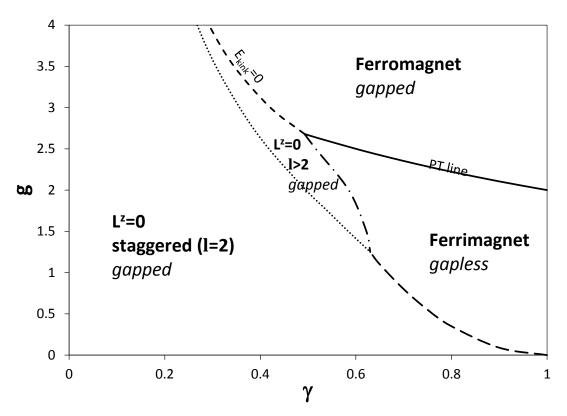


FIG. 7: The phase diagram of the spin  $\Delta$ -chain with AF Heisenberg interactions on basal chain and Ising interaction between basal and apical chains. Dotted line is the boundary between the staggered and l = 4 phases. Dashed line separates ferro- and non-magnetic phases, the kink energy is zero on this line. Long dashed line is the boundary between ferrimagnetic and staggered phases. In the intermediate region the phases with l > 2 exist. The interfacial lines are obtained by extrapolation of numerical data of ED (up to N=24) and DMRG (up to N=96).

then from (l = 6) to (l = 8) and so on up to the ferromagnetic phase. In other words, an infinite series of phases are present in the intermediate region between the staggered and the ferromagnetic phases. In the part of the intermediate region between the staggered and the ferrimagnetic phases the transitions from the (l = 4) phase to other phases occur up to the phase with some  $l = l^*(\gamma)$  and then from the  $l^*$ -phase to the ferrimagnetic phase, i.e. a finite number of phases exist in this region. Below the intermediate region on the long dashed line the direct transition from the staggered to the ferrimagnetic phase takes place. The form of this transition line at  $g \ll 1$  can be estimated as follows. For  $g \ll 1$  the ground state energy  $E_{uf}$  in the ferrimagnetic phase is

$$E_{uf} \simeq E_0(0) - N \frac{g^2 (1+\gamma)^2}{8\pi^2}$$
 (12)

But the ground state energy in the staggered field (l = 2) is proportional to  $[g(1 - \gamma)]^{4/3}$ and the transition between the staggered and the ferrimagnetic phases occurs at  $\gamma$  close to 1. The value of  $\gamma$  at which the ground state energies in the uniform and the staggered fields coincide with each other can be obtained using the known results [19] about the dependence of the ground state energy in the staggered field  $E_{st}$  on  $h_{st}$  at  $h_{st} \ll 1$ . According to [19]  $E_{st} - E_0(0) \simeq -0.29Nh_{st}^{4/3}$ . Therefore, equation  $E_{st} = E_{uf}$  defines the transition line as  $g \simeq 2.7(1 - \gamma)^2$  at  $\gamma \to 1$ .

The ground state of model (2) for any values of g and  $\gamma$  is realized in the periodic or the uniform configurations of the apical spins but the problem relating to the energy gap is more complicated. The gap is a difference between the ground state energy and the energy of the lowest excited state. The configuration of the apical spins for the lowest excitation can be different from that for the ground state. This feature has been noted before for the gap in the ferromagnetic phase. Similar property of the gap holds in the staggered phase. Model (2) in the fixed staggered field is gapped [19] and the first excited state is in the spin sector  $L_z = 1$  ( $\sigma_z = 1, S_z = 0$ ). However, a deviation of the apical spin configuration from the ideal staggered one changes the lowest excited state. For example, for  $\gamma = 0$ such deviations are one apical spin flip  $(\uparrow\downarrow\uparrow\downarrow\uparrow\downarrow\rightarrow\uparrow\downarrow\uparrow\downarrow)$  or a flip-flop of a pair of spins  $(\uparrow\downarrow\uparrow\downarrow\downarrow\uparrow\downarrow\longrightarrow\uparrow\downarrow\uparrow\downarrow\downarrow)$ . An analysis of numerical results shows that the first excited state in this case is lower than that for the ideal staggered configuration. Such change of the first excited state is a precursor of an instability of the staggered ground state with respect to the breakdown of the optimal staggered field leading finally to other ground states with the increase of  $\gamma$ . Besides, the gap decreases with the increase of  $\gamma$  (for fixed q) and it vanishes on the interfacial lines. Similar gap behavior occurs for all *l*- phases in which deviation from the ideal *l*-configuration of the apical subsystem leads to a decrease of the first excited state. Generally, all phases excluding the ferrimagnetic phase are gapped.

#### VI. SUMMARY

We have carried out numerical calculations to study the ground state and the energy gap in the Heisenberg-Ising delta-chain. The replacement of the Heisenberg basal-apical interactions by the Ising ones leads to the spin- $\frac{1}{2}$  AF Heisenberg chain in the external magnetic field depending on the apical spin configuration. We show that the ground state of

this model has been reached in the uniform or periodic apical spin configuration. However, the energy gap can be induced by the apical spin configurations different from those leading to the ground state. We study the bond-alternation effect on the ground state phase diagram. For the symmetric Heisenberg-Ising delta-chain the ground state is ferro- or ferrimagnetic. The bond alternation leads to a cascade of the phase transitions between the uniform and the staggered ground states.

Though we considered the model with the ferromagnetic basal-apical interaction, the properties of the model with the antiferromagnetic interactions are the same because the model is invariant under simultaneous change of sign of the interaction and the substitution  $S_i^z \to -S_i^z$ .

In this paper we studied the delta-chain with alternating basal-apical ferromagnetic interactions, i.e. for  $0 \le \gamma \le 1$ . The consideration can be extended to the case  $\gamma \le 0$ , which corresponds to the alternation of the F and AF interactions. The analysis of this case shows that the ground state is realized in the staggered apical field for all values of  $\gamma$  in the interval  $-1 \le \gamma \le 0$ .

We believe that many peculiar features of the considered model with Ising type of basalapical interaction remains for more complicated model with the Heisenberg basal-apical interactions.

The numerical calculations were carried out with use of the ALPS libraries [20].

- [1] H.T.Diep (ed) 2013 Frustrated Spin Systems (Singapore: World Scientific).
- [2] D. Sen, B.S. Shastry, R.E. Walstedt and R. Cava, Phys. Rev. B 53,6401 (1996).
- [3] T. Nakamura and K. Kubo, Phys. Rev. B 53, 6393 (1996).
- [4] S.A. Blundell and M.D. Nuner-Reguerio, Eur. Phys. J. B **31**, 453 (2003).
- [5] O. Derzhko, J. Richter, M. Maksymenko, Int. J. Modern Phys. 29, 1530007 (2015).
- [6] J. Richter, O. Derzhko and J. Schulenburg, Phys.Rev.Lett. 93, 107206 (2004).
- [7] M. Maksymenko, A. Honecker, R. Moessner, J. Richter, and O. Derzhko, Phys. Rev. Lett. 109, 096404 (2012).
- [8] M. E. Zhitomirsky and H. Tsunetsugu, Phys. Rev. B 70, 100403 (2004).
- [9] J. Schnack, H.-J. Schmidt, J. Richter and J. Schulenberg, Eur. Phys. J. B 24, 475 (2001).

- [10] J. Richter, J. Schulenburg, A. Honecker, J. Schnack, and H.J. Schmidt, J. Phys.: Condens. Matter 16, S779 (2004).
- [11] O. Derzhko and J. Richter, Phys. Rev. B 70, 104415 (2004).
- [12] Y. Inagaki, Y. Narumi, K. Kindo, H. Kikuchi, T. Kamikawa, T. Kunimoto, S. Okubo, H. Ohta, T. Saito, H. Ohta, T. Saito, M. Azuma, H. Nojiri, M. Kaburagi and T. Tonegawa, J. Phys. Soc. Jpn. 74, 2831 (2005).
- [13] T. Tonegawa and M. Kaburagi, J. Magn. Magn. Materials, 272, 898 (2004).
- [14] V. Ya. Krivnov, D. V. Dmitriev, S. Nishimoto, S.-L. Drechsler, and J. Richter, Phys. Rev. B 90, 014441 (2014).
- [15] G.Muller, H.Thomas, H.Beck and J.C.Bonner, Phys.Rev.B24, 1429 (1981).
- [16] D.V.Dmitriev and V.Ya.Krivnov, J.Phys.:Condens.Matter, 28, 506002 (2016).
- [17] E.Lieb and D.Mattis, J.Math.Phys.(N.Y) 3, 749 (1962).
- [18] A.A.Ovchinnikov, Theoret. Chim. Acta, 47, 297 (1978).
- [19] I.Affleck and M.Oshikawa, Phys.Rev.B60, 1038 (1999); B62, 9200(E) (2000).
- [20] B. Bauer et al., J. Stat. Mech. P05001 (2011).