Failure Analysis of the Interval-Passing Algorithm for Compressed Sensing

Yauhen Yakimenka and Eirik Rosnes, Senior Member, IEEE

Abstract—In this work, we perform a complete failure analysis of the interval-passing algorithm (IPA) for compressed sensing. The IPA is an efficient iterative algorithm for reconstructing a k-sparse nonnegative n-dimensional real signal x from a small number of linear measurements y. In particular, we show that the IPA fails to recover x from y if and only if it fails to recover a corresponding binary vector of the same support, and also that only positions of nonzero values in the measurement matrix are of importance to the success of recovery. Based on this observation, we introduce termatiko sets and show that the IPA fails to fully recover x if and only if the support of x contains a nonempty termatiko set, thus giving a complete (graph-theoretic) description of the failing sets of the IPA. Two heuristics to locate small-size termatiko sets are presented. For binary columnregular measurement matrices with no 4-cycles, we provide a lower bound on the termatiko distance, defined as the smallest size of a nonempty termatiko set. For measurement matrices constructed from the parity-check matrices of array low-density parity-check codes, upper bounds on the termatiko distance equal to half the best known upper bound on the minimum distance are provided for column-weight at most 7, while for column-weight 3, the exact termatiko distance and its corresponding multiplicity are provided. Next, we show that adding redundant rows to the measurement matrix does not create new termatiko sets, but rather potentially removes termatiko sets and thus improves performance. An algorithm is provided to efficiently search for such redundant rows. Finally, we present numerical results for different specific measurement matrices and also for protographbased ensembles of measurement matrices, as well as simulation results of IPA performance, showing the influence of small-size termatiko sets.

I. INTRODUCTION

THE reconstruction of a (mathematical) object from a partial set of observations in an efficient and reliable manner is of fundamental importance. Compressed sensing, motivated by the ground-breaking work of Candès and Tao [1], [2], and independently by Donoho [3], is a research area in which the object to be reconstructed is a k-sparse signal vector (there are at most k nonzero entries in the vector) over the real numbers. The partial information provided is a linear transformation of the signal vector, the *measurement vector*, and the objective is to reconstruct the object from a

Y. Yakimenka was with Institute of Computer Science, University of Tartu, Tartu 50409, Estonia. He is now with Simula UiB, N-5020 Bergen, Norway (e-mail: yauhen@simula.no).

E. Rosnes is with Simula UiB, N-5020 Bergen, Norway (e-mail: eirikrosnes@simula.no).

small number of measurements. Compressed sensing provides a mathematical framework which shows that, under some conditions, signals can be recovered from far fewer measurements than with conventional signal acquisition methods. The main idea in compressed sensing is to exploit that most interesting signals have an inherent structure or contain redundancy. The compressed sensing problem is described in more details in Section II-B below.

Iterative reconstruction algorithms for compressed sensing have been considered, for instance, in [4]–[10] and references therein. Among those, the interval-passing algorithm (IPA) [6] is a low-complexity reconstruction algorithm for reconstructing nonnegative sparse signals with binary measurement matrices. The extension to nonnegative real measurement matrices was considered in [5]. In [11], Wu and Yang proposed to use the concept of *verification* [7] to enhance reconstruction performance, and they showed that the enhanced algorithm performs better than the plain IPA and also better than the plain verification algorithm for measurement matrices equal to parity-check matrices of low-density parity-check (LDPC) codes. As a side note, there is a clear connection between the IPA and the iterative message-passing algorithm proposed for counter braids in [12] (see also [13]). A counter braid is a counter architecture introduced by Lu et al. in [12] for perflow measurements on high-speed links. In fact, it can easily be seen that the decoding algorithm for counter braids is a special case of the IPA (see Section II-D below). Thus, the results derived in this work apply immediately also to iterative decoding of counter braids as described in [12].

In this work, we show that the IPA fails for a nonnegative signal $\boldsymbol{x} = (x_1, \ldots, x_n) \in \mathbb{R}^n_{\geq 0}, \mathbb{R}_{\geq 0}$ is the set of nonnegative real numbers, if and only if it fails for a corresponding binary vector z of the same support, and also that only positions of nonzero values in the measurement matrix are of importance to the success of recovery. Thus, failing sets as subsets of $[n] \triangleq \{1, \ldots, n\}$ can be defined. It has previously been shown that traditional stopping sets for belief propagation decoding of LDPC codes are failing sets of the IPA, in the sense that if the support of a signal $x \in \mathbb{R}^n_{\geq 0}$ contains a nonempty stopping set, then the IPA fails to fully recover x [5, Thm. 1]. In this work, we extend the results in [5] and define termatiko sets (which contain stopping sets as a special case) and show that the IPA fails to fully recover a signal $x \in \mathbb{R}^n_{\geq 0}$ if and only if the support of x contains a nonempty termatiko set, thus giving a complete (graph-theoretic) description of the failing sets of the IPA. Analogously to the stopping distance, we define the size of the smallest nonempty termatiko set as the termatiko distance. Also, two heuristics to locate smallsize termatiko sets are presented. For binary column-regular

This work was partially funded by the Norwegian-Estonian Research Cooperation Programme (grant EMP133). The work of E. Rosnes was partially funded by the Research Council of Norway (grant 240985/F20). The calculations were carried out in part in the High Performance Computing Centre of the University of Tartu. This paper was presented in part at the 54th Annual Allerton Conference on Communication, Control, and Computing, Monticello, IL, USA, September 2016.

matrices with no 4-cycles we provide a general lower bound on the termatiko distance, and for matrices equal to parity-check matrices of array LDPC codes [14] we provide an upper bound equal to half the best known upper bound on the minimum distance for column-weight at most 7. In the special case of column-weight 3, the termatiko distance turns out to be exactly 3 and a formula for the corresponding multiplicity is derived. Adding redundant rows to improve performance of iterative message-passing algorithms has been considered previously in various scenarios, and we provide an algorithm to search for redundant rows of the measurement matrix and show that this can only reduce the number of termatiko sets. Finally, we perform an extensive numerical study which includes both specific binary parity-check matrices of LDPC codes and parity-check matrices from LDPC code ensembles as measurement matrices, as well as simulation results.

The remainder of this paper is organized as follows. Notation and background, including a detailed description of the IPA, are introduced in Section II, while the failing sets of the IPA are analyzed in Section III, introducing the concept of termatiko sets and showing that the IPA fails to recover a nonnegative real signal $x \in \mathbb{R}^n_{\geq 0}$ if and only if the support of xcontains a nonempty termatiko set. Two heuristics to identify small-size termatiko sets are also presented. In Section IV, a lower bound on the termatiko distance for column-regular measurement matrices is presented. Next, the exact termatiko distance and a formula for its multiplicity for binary measurement matrices obtained from the parity-check matrices of column-weight 3 array LDPC codes are derived. For columnweights 4 to 7, upper bounds on the termatiko distance of these measurement matrices are presented by splitting minimumweight codewords into two equal parts. Adding redundant rows to the measurement matrix in order to improve the performance of the IPA is considered in Section V. Numerical results for different specific measurement matrices and also for ensembles of measurement matrices, as well as simulation results of IPA performance are presented in Section VI. Conclusions are drawn in Section VII.

II. NOTATION AND BACKGROUND

In this section, we introduce the problem formulation, revise notation from [5], and describe the IPA in detail.

A. Notation

We denote the set difference of two arbitrary sets N and M by $N \setminus M$. We also use $N_1 \setminus N_2 \setminus \cdots \setminus N_t$ as a shorthand for $(\cdots ((N_1 \setminus N_2) \setminus N_3) \setminus \cdots \setminus N_t)$. The *support* of a vector $x \in \mathbb{R}^n$, where \mathbb{R} is the field of real numbers, is the set of its nonzero coordinates, i.e.,

$$\operatorname{supp}(\boldsymbol{x}) = \{i \mid x_i \neq 0\}$$

We also define the ℓ_0 - and ℓ_1 -norms as follows:

$$\|\boldsymbol{x}\|_0 = |\mathrm{supp}(\boldsymbol{x})|$$
 and $\|\boldsymbol{x}\|_1 = \sum_i |x_i|$

Note that the ℓ_0 -norm (as defined here) is not a norm in a strict mathematical sense.

B. Compressed Sensing

Let $x \in \mathbb{R}^n$ be an *n*-dimensional *k*-sparse signal (i.e., it has at most *k* nonzero entries), and let $A = (a_{ji}) \in \mathbb{R}^{m \times n}$ be an $m \times n$ real measurement matrix. We consider the recovery of x from measurements $y = Ax \in \mathbb{R}^m$, where m < n and k < n.

The reconstruction problem of compressed sensing is to find the sparsest x (or the one that minimizes the ℓ_0 -norm) under the constraint y = Ax, which in general is an NPhard problem [15], [16]. Basis pursuit is an algorithm which reconstructs x by minimizing its ℓ_1 -norm under the constraint y = Ax [2]. This is a linear program, and thus it can be solved in polynomial time. The algorithm has a remarkable performance, but its complexity is high, making it impractical for many applications that require fast reconstruction. A fast reconstruction algorithm for nonnegative real signals and measurement matrices is the IPA which is described below in Section II-D.

C. Tanner Graph Representation

We associate with matrix A the bipartite Tanner graph $G = (V \cup C, E)$, where $V = \{v_1, v_2, \ldots, v_n\}$ is a set of variable nodes, $C = \{c_1, c_2, \ldots, c_m\}$ is a set of measurement nodes, and E is a set of edges from C to V. We will often equate V with [n] and C with [m]. There is an edge in E between $c \in C$ and $v \in V$ if and only if $a_{cv} \neq 0$. We also denote the sets of neighbors for each node $v \in V$ and $c \in C$ as

$$\mathcal{N}(v) = \{ c \in C \mid (c, v) \in E \},\$$
$$\mathcal{N}(c) = \{ v \in V \mid (c, v) \in E \},\$$

respectively. Furthermore, if $T \subset V$ or $T \subset C$ and $w \in V \cup C$, then define

$$\mathcal{N}(T) = \bigcup_{t \in T} \mathcal{N}(t) \text{ and } \mathcal{N}_T(w) = \mathcal{N}(w) \cap T \,.$$

A stopping set [17] of the Tanner graph G is defined as a subset S of V such that all its neighboring measurement nodes are connected at least twice to S.

D. Interval-Passing Algorithm

The IPA is an iterative algorithm to reconstruct a nonnegative real signal $x \in \mathbb{R}_{\geq 0}^n$ from a set of linear measurements y = Ax, introduced by Chandar *et al.* in [6] for binary measurement matrices. The algorithm was extended to nonnegative real measurement matrices in [5], and this is the case that we will consider. The IPA iteratively sends messages between variable and measurement nodes. Each message contains two real numbers, a *lower bound* and an *upper bound* on the value of the variable node to which it is affiliated. Let $\mu_{v\to c}^{(\ell)}$ (resp. $\mu_{c\to v}^{(\ell)}$) denote the lower bound of the message from variable node v (resp. measurement node c) to measurement node c(resp. variable node v) at iteration ℓ . The corresponding upper bound of the message is denoted by $M_{v\to c}^{(\ell)}$ (resp. $M_{c\to v}^{(\ell)}$). It is a distinct property of the algorithm that at any iteration ℓ , $\mu_{v\to c}^{(\ell)} \leq x_v \leq M_{v\to c}^{(\ell)}$ and $\mu_{c\to v}^{(\ell)} \leq x_v \leq M_{c\to v}^{(\ell)}$, for all $v \in V$ and $c \in \mathcal{N}(v)$. Also, the messages from variable to measurement nodes, $\mu_{v \to c}^{(\ell)}$ and $M_{v \to c}^{(\ell)}$, are independent of $c \in \mathcal{N}(v)$. Thus, we will often denote $\mu_{v \to c}^{(\ell)}$ by $\mu_{v \to \cdot}^{(\ell)}$ and $M_{v \to c}^{(\ell)}$ by $M_{v \to \cdot}^{(\ell)}$.

The detailed steps of the IPA are shown in Algorithm 1 below, where we denote by IPA(y, A) the output of the algorithm, \hat{x} , when provided with inputs y and A.

A counter braid is a counter architecture for per-flow measurements on high-speed links introduced in [12]. Counter braids address the problem of cheap high-speed memoryefficient approximate counting. In particular, a single-layer counter braid can be represented by a bipartite graph with flow nodes and counter nodes. When a flow is encountered (for instance, on a high-speed link), all counter nodes connected to the flow node representing the encountered flow are incremented. The decoding operation tries to recover the flow sizes (the values of the flow nodes or the number of observed flows of different types) from the values of the counter nodes, and this can be achieved using message passing where upper and lower bounds on the flow sizes are passed in an iterative manner on the bipartite graph representing the counter braid. See [12, Exhibit 2] for further details.

It can readily be seen that in the special case when setting $M_{v \to \cdot}^{(0)} = \infty$ for all $v \in V$, the IPA reduces to the iterative decoding algorithm outlined in [12, Exhibit 2] for counter braids with one layer. In fact, due to this initialization, only upper bounds need to be computed for odd iterations and only lower bounds for even iterations (for both variable/flow nodes and measurement/counter nodes). This is the case since either the upper bound (for even iterations) or the lower bound (for odd iterations) becomes trivial. The case of multiple layers is a recursive application of the one-layer case and, therefore, reduces to that. We refer the interested reader to [12, Sec. 4] for further details.

Example 1. Suppose we are given the measurement matrix

$$A = \begin{pmatrix} 1 & 2 & 1 & 0 & 0 & 0 \\ 3 & 0 & 0 & 1 & 3 & 0 \\ 0 & 1 & 0 & 1 & 0 & 3 \\ 0 & 0 & 4 & 0 & 3 & 2 \end{pmatrix}$$

and the signal vector $\mathbf{x} = (1, 8, 3, 0, 0, 0)^T$, where $(\cdot)^T$ denotes the transpose of its argument. The measurement vector is then $\mathbf{y} = A\mathbf{x} = (20, 3, 8, 12)^T$ and Fig. 1 illustrates the iterations of the IPA.

III. FAILING SETS OF THE INTERVAL-PASSING ALGORITHM

In this section, we present several results related to the failure of the IPA. In particular, in Section III-A, we show that the IPA fails to recover x from y if and only if it fails to recover a corresponding binary vector of the same support, and also that only positions of nonzero values in the matrix A are of importance for success of recovery (see Theorem 1 below). Based on Theorem 1, we introduce the concept of termatiko sets in Section III-B and give a complete (graph-theoretic) description of the failing sets of the IPA in Section III-C. In Section III-D, a counter-example to [5, Thm. 2] is provided,

Algorithm 1 Interval-Passing Algorithm (cf. [5, Alg. 1])

1: function IPA(y, A) Initialization for all $v \in V$ do $\mu_{v \to \cdot}^{(0)} \leftarrow 0$ and $M_{v \to \cdot}^{(0)} \leftarrow \min_{c \in \mathcal{N}(v)} (y_c/a_{cv})$ 2: 3: 4: end for Iterations $\ell \leftarrow 0$ 5: repeat 6: $\ell \leftarrow \ell + 1$ 7: for all $c \in C$, $v \in \mathcal{N}(c)$ do 8: $\mu_{c \to v}^{(\ell)} \leftarrow \frac{1}{a_{cv}} \left(y_c - \sum_{v' \in \mathcal{N}(c), v' \neq v} a_{cv'} M_{v' \to \cdot}^{(\ell-1)} \right)$ 9: $\begin{array}{l} \text{if } \mu_{c \rightarrow v}^{(\ell)} < 0 \text{ then } \\ \mu_{c \rightarrow v}^{(\ell)} \leftarrow 0 \end{array} \end{array}$ 10: 11: end if 12: $M_{c \to v}^{(\ell)} \leftarrow \frac{1}{a_{cv}} \left(y_c - \sum_{\substack{v' \in \mathcal{N}(c) \ v' \neq v}} a_{cv'} \mu_{v' \to \cdot}^{(\ell-1)} \right)$ 13: 14: end for $\begin{array}{l} \text{for all } v \in V \text{ do} \\ \mu_{v \rightarrow \cdot}^{(\ell)} \leftarrow \max_{c \in \mathcal{N}(v)} \mu_{c \rightarrow v}^{(\ell)} \end{array} \end{array}$ 15: 16: $M_{v \to \cdot}^{(\ell)} \leftarrow \min_{c \in \mathcal{N}(v)} M_{c \to v}^{(\ell)}$ 17: end for 18: $\begin{array}{l} \underset{\mu_{v \rightarrow \cdot}}{\text{until}} \mu_{v \rightarrow \cdot}^{(\ell)} = \mu_{v \rightarrow \cdot}^{(\ell-1)} \ \text{and} \ M_{v \rightarrow \cdot}^{(\ell)} = M_{v \rightarrow \cdot}^{(\ell-1)}, \quad \forall v \in V \end{array}$ 19: Result for all $v \in V$ do $\hat{x}_v \leftarrow \mu_{v \to \cdot}^{(\ell)}$ end for 20: 21: return \hat{x} 22: end function

while two heuristic approaches to locate small-size termatiko sets from a list of stopping sets is outlined in Section III-E.

A. Signal Support Recovery

Consider the two related problems IPA(y, A) and IPA(s, B), where $x \in \mathbb{R}^{n}_{\geq 0}$, $A = (a_{ji}) \in \mathbb{R}^{m \times n}_{\geq 0}$, y = Ax, $B = (b_{ji}) \in \{0,1\}^{m \times n}$, s = Bz, and $z \in \{0,1\}^{n}$ has support supp(z) = supp(x), i.e., x and z have the same support. The binary matrix B contains ones exactly in the positions where A has nonzero values. We will show below (see Theorem 1) that these two problems behave identically, namely, they recover exactly the same positions of x and z. However, note that this is true if the identical algorithm (Algorithm 1) is applied to both problems, i.e., the binary nature of z is not exploited.

Theorem 1. Let $A = (a_{ji}) \in \mathbb{R}_{\geq 0}^{m \times n}$, $\boldsymbol{x} \in \mathbb{R}_{\geq 0}^{n}$, $B = (b_{ji}) \in \{0,1\}^{m \times n}$, and $\boldsymbol{z} \in \{0,1\}^n$, where $\operatorname{supp}(\boldsymbol{z}) = \operatorname{supp}(\boldsymbol{x})$ and

$$b_{ji} = \begin{cases} 0, & \text{if } a_{ji} = 0, \\ 1, & \text{otherwise}. \end{cases}$$

Further, denote $\mathbf{y} = A\mathbf{x}$, $\mathbf{s} = B\mathbf{z}$, $\hat{\mathbf{x}} = \text{IPA}(\mathbf{y}, A)$, and $\hat{\mathbf{z}} = \text{IPA}(\mathbf{s}, B)$. Then, for all $v \in V$,

$$\hat{x}_v = x_v$$
 if and only if $\hat{z}_v = z_v$.

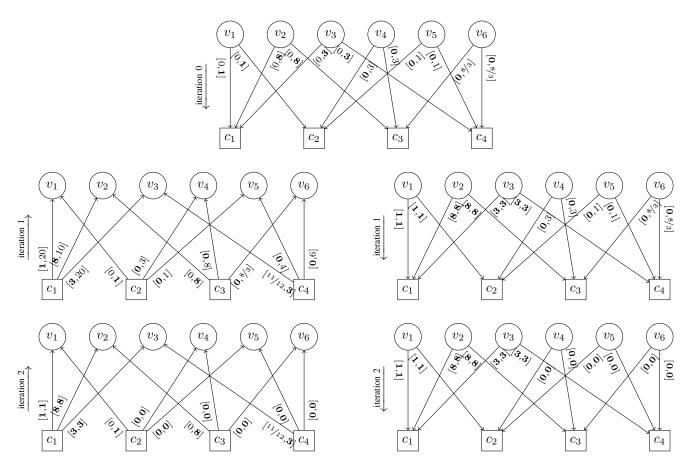


Fig. 1. IPA reconstruction example. The original signal vector is $\boldsymbol{x} = (1, 8, 3, 0, 0, 0)^T$ and the measurement vector is $\boldsymbol{y} = (20, 3, 8, 12)^T$. Numbers in bold correspond to exact bounds. The last iteration is omitted because the signal has already been reconstructed.

Proof: Define subsets of V in which either the lower or the upper bound of a variable-to-measurement message, at a given iteration ℓ , is equal to x_v or z_v as follows:

$$\begin{split} \gamma_x^{(\ell)} &= \left\{ v \in V \mid \mu_{v \to \cdot}^{(\ell)} = x_v \right\}, \\ \Gamma_x^{(\ell)} &= \left\{ v \in V \mid M_{v \to \cdot}^{(\ell)} = x_v \right\}, \\ \gamma_z^{(\ell)} &= \left\{ v \in V \mid \lambda_{v \to \cdot}^{(\ell)} = z_v \right\}, \\ \Gamma_z^{(\ell)} &= \left\{ v \in V \mid \Lambda_{v \to \cdot}^{(\ell)} = z_v \right\}, \end{split}$$

where $\lambda_{v \to \cdot}^{(\ell)}$ and $\Lambda_{v \to \cdot}^{(\ell)}$ denote, respectively, the lower and the upper bound of the variable-to-measurement message from variable node v to any measurement node $c \in \mathcal{N}(v)$ at iteration ℓ for IPA(s, B) (analogously to $\mu_{v \to \cdot}^{(\ell)}$ and $M_{v \to \cdot}^{(\ell)}$ for $IPA(\boldsymbol{y}, A)).$

To prove the theorem, it is enough to show that at each iteration ℓ , $\gamma_x^{(\ell)} = \gamma_z^{(\ell)}$ and $\Gamma_x^{(\ell)} = \Gamma_z^{(\ell)}$. We demonstrate this by induction on ℓ .

Base Case.

$$\begin{split} \gamma_x^{(0)} &= \{ v \in V \mid x_v = 0 \} = \{ v \in V \mid z_v = 0 \} = \gamma_z^{(0)} \\ \Gamma_x^{(0)} &= \{ v \in V \mid \exists c \in \mathcal{N}(v) \text{ s.t. } y_c = a_{cv} x_v \} \\ &= \{ v \in V \mid \exists c \in \mathcal{N}(v) \text{ s.t. } s_c = z_v \} = \Gamma_z^{(0)} \,. \end{split}$$

Inductive Step.

Consider iteration $\ell \geq 1$. First note that all $v \in V$ with $x_v = 0$ (and hence $z_v = 0$) belong to both $\gamma_x^{(\ell)}$ and $\gamma_z^{(\ell)}$. If $x_v > 0$ (and hence $z_v = 1$) then from Line 16 of Algorithm 1 and the definition of $\gamma_x^{(\ell)}$, we have $v \in \gamma_x^{(\ell)}$ if and only if there exists $c \in \mathcal{N}(v)$ such that $\mu_{c \to v}^{(\ell)} = x_v$. More precisely:

$$a_{cv}x_{v} = y_{c} - \sum_{\substack{v' \in \mathcal{N}(c) \\ v' \neq v}} a_{cv'}M_{v' \rightarrow \cdot}^{(\ell-1)}$$
$$= a_{cv}x_{v} + \sum_{\substack{v' \in \mathcal{N}(c) \\ v' \neq v}} a_{cv'}\left(x_{v'} - M_{v' \rightarrow \cdot}^{(\ell-1)}\right) \leq a_{cv}x_{v}.$$

Equality holds if and only if $M_{v'\to \cdot}^{(\ell-1)} = x_{v'}$ for all $v' \in \mathcal{N}(c) \setminus \{v\}$ or, in our notation, $\mathcal{N}(c) \setminus \{v\} \subset \Gamma_x^{(\ell-1)}$. However, by inductive assumption $\Gamma_z^{(\ell-1)} = \Gamma_x^{(\ell-1)}$ and hence $\Lambda_{v'\to \cdot}^{(\ell-1)} = z_{v'}$ for all $v' \in \mathcal{N}(c) \setminus \{v\}$. This is equivalent to $\lambda_{c\to v}^{(\ell)} = z_v$ and thus $v \in \gamma_z^{(\ell)}$.

Hence, for all $v \in V$, v either belongs to both $\gamma_x^{(\ell)}$ and $\gamma_z^{(\ell)}$, or to none of them.

Analogously, we can show that $\Gamma_x^{(\ell)} = \Gamma_z^{(\ell)}$. Details are omitted for brevity.

Theorem 1 gives a powerful tool for analysis of IPA performance. Instead of considering $A \in \mathbb{R}_{\geq 0}^{m \times n}$ and $x \in \mathbb{R}_{\geq 0}^{n}$ we need only to work with binary A and x (although all

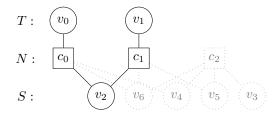


Fig. 2. Example of a termatiko set T with all measurement nodes in N connected to both T and S (cf. Theorem 2). The rest of the Tanner graph is drawn dotted.

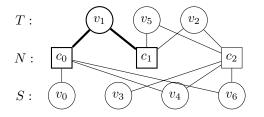


Fig. 3. Example of a termatiko set T with a measurement node c_1 connected to T only (cf. Theorem 2). Highlighted is the connection to a measurement node c_0 , which is connected to T only once.

operations are still performed over \mathbb{R}). Thus, in the rest of the paper, we assume that A is binary.

B. Termatiko Sets

We define termatiko sets through failures of the IPA.

Definition 1. We call $T \subset V$ a termatiko set if and only if $IPA(Ax_T, A) = 0$, where x_T is a binary vector with support $supp(x_T) = T$.

From Theorem 1, it follows that the IPA completely fails to recover $x \in \mathbb{R}^n_{\geq 0}$ if and only if $\operatorname{supp}(x) = T$, where T is a nonempty termatiko set.

Theorem 2. Let T be a subset of the set of variable nodes V. We denote by $N = \mathcal{N}(T)$ the set of measurement nodes connected to T and also denote by S the other variable nodes connected only to N as follows:

$$S = \{ v \in V \setminus T : \mathcal{N}_N(v) = \mathcal{N}(v) \} .$$

Then, T is a termatiko set if and only if for each $c \in N$ one of the following two conditions holds (cf. Figs. 2 and 3):

- c is connected to S (this implies $S \neq \emptyset$);
- c is not connected to S and

$$\left| \left\{ v \in \mathcal{N}_T \left(c \right) : \forall c' \in \mathcal{N} \left(v \right), \left| \mathcal{N}_T \left(c' \right) \right| \ge 2 \right\} \right| \ge 2.$$

Proof: Consider the problem IPA(Ax_T, A), where x_T is a binary vector with support supp $(x_T) = T$ and T satisfies the conditions of the theorem.

We first note that measurement nodes in $C \setminus N$ have value zero and hence all variable nodes connected to them (i.e., $v \in V \setminus (T \cup S)$) are recovered with zeros at the initialization step of Algorithm 1. As a consequence, they can be safely pruned and w.l.o.g. we can assume that C = N and $V = T \cup S$.

We show by induction that for all $v \in T \cup S$ at each iteration $\ell \geq 0$ it holds that $\mu_{v \to \cdot}^{(\ell)} = 0$ and $M_{v \to \cdot}^{(\ell)} \geq 1$. Moreover, each

measurement node $c \in N$ that is not connected to S has at least two different neighbors $v_1, v_2 \in T$ with $M_{v_1 \to \cdot}^{(\ell)} \geq 2$ and $M_{v_2 \to \cdot}^{(\ell)} \geq 2$.

We will use the fact that

$$x_v = \begin{cases} 1, & \text{if } v \in T, \\ 0, & \text{if } v \in S. \end{cases}$$

Also we note that $y_c = |\mathcal{N}_T(c)|$ for all $c \in N$.

Base Case.

For $\ell = 0$ we immediately obtain from Algorithm 1 that $\mu_{v \to \cdot}^{(0)} = 0$ and, as each $c \in N$ has at least one nonzero neighbor, $M_{v \to \cdot}^{(0)} \geq 1$. In addition, consider $c \in N$ that is not connected to S. It has at least two different neighbors $v_1, v_2 \in T$, each connected only to measurement nodes with not less than two neighbors in T. Therefore, $M_{v_1 \to \cdot}^{(0)} \geq 2$ and $M_{v_2 \to \cdot}^{(0)} \geq 2$.

Inductive Step.

Consider $\ell \geq 1$. For all $c \in N$ and all $v \in \mathcal{N}(c)$,

$$M_{c \rightarrow v}^{(\ell)} = y_c - \sum_{v' \in \mathcal{N}(c) , v' \neq v} \mu_{v' \rightarrow \cdot}^{(\ell-1)} = y_c$$

Hence, upper bounds are exactly the same as for l = 0 and the same inequalities hold for them.

In order to find lower bounds, we consider two cases for $c \in N$. If c is connected to S, then

$$y_c - \sum_{\substack{v' \in \mathcal{N}(c) \\ v' \neq v}} M_{v' \rightarrow \cdot}^{(\ell-1)} \leq \left(|\mathcal{N}(c)| - 1 \right) - \sum_{\substack{v' \in \mathcal{N}(c) \\ v' \neq v}} 1 = 0$$

and therefore $\mu_{c \to v}^{(\ell)} = 0$. If c is connected to T only, then

$$y_{c} - \sum_{\substack{v' \in \mathcal{N}(c) \\ v' \neq v}} M_{v' \rightarrow \cdot}^{(\ell-1)} \leq |\mathcal{N}_{T}(c)| - \left(1 + \sum_{\substack{v' \in \mathcal{N}_{T}(c) \\ v' \neq v}} 1\right) = 0$$

and again $\mu_{c \to v}^{(\ell)} = 0$. Here, the extra 1 inside the parenthesis indicates the fact that for at least one v' we have $M_{v' \to \cdot}^{(\ell-1)} \ge 2$. Thus, at each iteration of the IPA for each $v \in V$ the lower bound is equal to zero, and the algorithm will return $\hat{x} = 0$.

We have demonstrated that if T satisfies the conditions of the theorem, it is a termatiko set. What remains to be proven is that if T does not satisfy the conditions of the theorem, the IPA can recover at least some of the nonzero values.

Assume that there exists $c^* \in N$ connected to T only (i.e., $\mathcal{N}_T(c^*) = \mathcal{N}(c^*)$) and such that

$$\left|\left\{v \in \mathcal{N}_{T}\left(c^{*}\right) : \forall c' \in \mathcal{N}(v), \left|\mathcal{N}_{T}\left(c'\right)\right| \geq 2\right\}\right| \leq 1.$$

If this set has one element, denote it by v^* . If it is empty, let v^* be any element of $\mathcal{N}_T(c^*)$.

A special case when $|\mathcal{N}_T(c^*)| = 1$ is trivial. Otherwise, for any $v \in \mathcal{N}_T(c^*) \setminus \{v^*\}$, there exists $c'_v \in \mathcal{N}(v)$ such that $|\mathcal{N}_T(c'_v)| \leq 1$, which in truth means that $\mathcal{N}_T(c'_v) = \{v\}$.

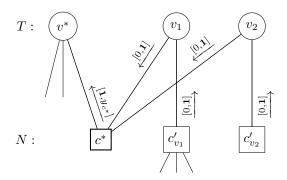


Fig. 4. Exact bounds propagation in a nontermatiko set. Here $[\mu, M]$ denotes sending a lower bound of μ and an upper bound of M in the direction given by the corresponding arrow. Numbers in bold are exact bounds.

Hence, at the initialization step of the IPA, for all $v \in \mathcal{N}_T(c^*) \setminus \{v^*\}$ we will have $\mu_{v \to \cdot}^{(0)} = 0$ and $M_{v \to \cdot}^{(0)} = 1$. Therefore, at iteration $\ell = 1$:

$$\mu_{c^* \to v^*}^{(1)} \leftarrow y_{c^*} - \sum_{\substack{v \in \mathcal{N}_T(c^*) \\ v \neq v^*}} M_{v \to \cdot}^{(0)} = y_{c^*} - \sum_{\substack{v \in \mathcal{N}_T(c^*) \\ v \neq v^*}} 1 = 1.$$

Thus, the IPA will output 1 for position $v^* \in T$, which means that T is not a termatiko set. See Fig. 4 for illustration.

Theorem 2 gives a precise graph-theoretic description of termatiko sets. In fact, it defines two important subclasses of termatiko sets; stopping sets and sets with all $c \in N$ connected to both T and S. Also, it is worth noting that $T \cup S$ is a stopping set. Thus, a termatiko set is always a subset of some stopping set. We define the size of the smallest nonempty termatiko set as the *termatiko distance*.

C. General Failing Sets

In Section III-B, we defined termatiko sets as supports of binary vectors that avert the IPA from recovering any of the ones. However, the algorithm can recover only some of the positions of ones.

Before proceeding further, we prove the following lemma.

Lemma 1. Let $x, x' \in \{0, 1\}^n$ such that $\operatorname{supp}(x) \subset \operatorname{supp}(x')$ and denote $D = \operatorname{supp}(x') \setminus \operatorname{supp}(x)$. Let $\mu^{(\ell)}$ and $M^{(\ell)}$ be respectively lower and upper bounds at the ℓ -th step of Algorithm 1 on input (Ax, A). Also, let $\lambda^{(\ell)}$ and $\Lambda^{(\ell)}$ be respectively lower and upper bounds at the ℓ -th step of Algorithm 1 on input (Ax', A). Then, the following holds:

$$\begin{array}{ll} \lambda_{v \to \cdot}^{(\ell)} & \leq \mu_{v \to \cdot}^{(\ell)} & \leq M_{v \to \cdot}^{(\ell)} & \leq \Lambda_{v \to \cdot}^{(\ell)}, \quad \forall v \notin D, \\ \lambda_{v \to \cdot}^{(\ell)} & \leq \mu_{v \to \cdot}^{(\ell)} + 1 & \leq M_{v \to \cdot}^{(\ell)} + 1 & \leq \Lambda_{v \to \cdot}^{(\ell)}, \quad \forall v \in D. \end{array}$$

Proof: Denote $\boldsymbol{y} = A\boldsymbol{x}$ and $\boldsymbol{y}' = A\boldsymbol{x}'$. Obviously, for any $c \in C$, $y'_c = y_c + |\mathcal{N}(c) \cap D| \ge y_c$. In particular, for any $c \in \mathcal{N}(D)$, $y'_c \ge y_c + 1$, and for all $c \notin \mathcal{N}(D)$, $y'_c = y_c$.

We prove the lemma by induction.

Base Case.

Obviously, $\lambda_{v \to \cdot}^{(0)} = \mu_{v \to \cdot}^{(0)} = 0$ for all $v \in V$. Next, if $v \in D$, then $c \in \mathcal{N}(v)$ implies $c \in \mathcal{N}(D)$ and hence $\Lambda_{v \to \cdot}^{(0)} \geq \min_{c \in \mathcal{N}(v)}(y_c + 1) = M_{v \to \cdot}^{(0)} + 1$. Analogously, if $v \notin D$, then $\Lambda_{v \to \cdot}^{(0)} \geq M_{v \to \cdot}^{(0)}$.

Inductive Step.

Consider step $\ell \ge 1$. From Line 9 of Algorithm 1 we have:

$$\begin{split} \lambda_{c \to v}^{(\ell)} &= y_c' - \sum_{\substack{v' \in \mathcal{N}(c) \\ v' \neq v}} \Lambda_{v' \to \cdot}^{(\ell-1)} \\ &= y_c + |\mathcal{N}(c) \cap D| \\ &- \sum_{\substack{v' \in \mathcal{N}(c) \cap D \\ v' \neq v}} \Lambda_{v' \to \cdot}^{(\ell-1)} - \sum_{\substack{v' \in \mathcal{N}(c) \setminus D \\ v' \neq v}} \Lambda_{v' \to \cdot}^{(\ell-1)} \\ &\leq y_c + |\mathcal{N}(c) \cap D| - \sum_{\substack{v' \in \mathcal{N}(c) \cap D \\ v' \neq v}} \left(M_{v' \to \cdot}^{(\ell-1)} + 1 \right) \\ &- \sum_{\substack{v' \in \mathcal{N}(c) \setminus D \\ v' \neq v}} M_{v' \to \cdot}^{(\ell-1)} = \begin{cases} \mu_{c \to v}^{(\ell)}, & v \notin D, \\ \mu_{c \to v}^{(\ell)} + 1, & v \in D. \end{cases} \end{split}$$

One can show in a similar manner that $\Lambda_{c \to v}^{(\ell)} \geq M_{c \to v}^{(\ell)} + 1$ for $v \in D$ and $\Lambda_{c \to v}^{(\ell)} \geq M_{c \to v}^{(\ell)}$ for $v \notin D$.

Finally, from Lines 16 and 17 of Algorithm 1 we obtain

$$\begin{split} \lambda_{v \to \cdot}^{(\ell)} &= \max_{c' \in \mathcal{N}(v)} \lambda_{c' \to v}^{(\ell)} \leq \max_{c' \in \mathcal{N}(v)} \mu_{c' \to v}^{(\ell)} = \mu_{v \to \cdot}^{(\ell)}, \text{ for } v \notin D \\ \lambda_{v \to \cdot}^{(\ell)} &= \max_{c' \in \mathcal{N}(v)} \lambda_{c' \to v}^{(\ell)} \leq \mu_{v \to \cdot}^{(\ell)} + 1, \text{ for } v \in D, \\ \Lambda_{v \to \cdot}^{(\ell)} &= \min_{c' \in \mathcal{N}(v)} \Lambda_{c' \to v}^{(\ell)} \geq M_{v \to \cdot}^{(\ell)}, \text{ for } v \notin D, \\ \Lambda_{v \to \cdot}^{(\ell)} &= \min_{c' \in \mathcal{N}(v)} \Lambda_{c' \to v}^{(\ell)} \geq M_{v \to \cdot}^{(\ell)} + 1, \text{ for } v \in D. \end{split}$$

This concludes the proof.

The next theorem presents a connection between (partial) failures of the IPA and termatiko sets. In particular, it shows that the IPA fails on any signal in $\mathbb{R}^n_{\geq 0}$ if and only if its support contains a nonempty termatiko set.

Theorem 3. The IPA fails to recover a nonnegative real signal $x \in \mathbb{R}^n_{\geq 0}$ if and only if the support of x contains a nonempty termatiko set.

Proof: Assume that $\mathbf{x}' \in \{0,1\}^n$ is a binary signal and T is a nonempty termatiko set such that $T \subset \operatorname{supp}(\mathbf{x}')$. We also consider a binary $\mathbf{x} \in \{0,1\}^n$ with $\operatorname{supp}(\mathbf{x}) = T$.

Since T is a termatiko set, on each step of IPA(Ax, A) lower bounds on variable nodes in T will be zeros. Further application of Lemma 1 to x and x' shows that lower bounds on variable nodes in T will be zeros also on each step of IPA(Ax', A) and, therefore, these positions will be incorrectly recovered as zeros.

D. Counter-Example to [5, Thm. 2]

In [5, Thm. 2], a condition for full recovery of x is stated. For convenience, the result is stated below in Theorem 4 using our notation.

Theorem 4 ([5, Thm. 2]). Let $A \in \{0,1\}^{m \times n}$ be a binary measurement matrix and $V_S = \{v_1, v_2, \ldots, v_k\}$ be a subset of variable nodes forming a minimal stopping set. Let $x \in \mathbb{R}^{n}_{\geq 0}$ be a signal with at most k - 2 nonzero values, i.e., $||x||_0 \leq k - 2$, such that $\operatorname{supp}(x) \subset V_S$. Then, the IPA can recover x

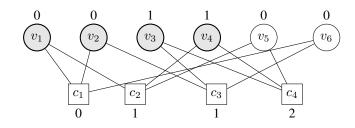


Fig. 5. Counter-example to [5, Thm. 2]. The set of variable nodes is $V = \{v_1, \ldots, v_6\}$ (circles) and the set of measurement nodes is $C = \{c_1, \ldots, c_4\}$ (squares). The integer attached to a node is its corresponding value $(x_{v_i} \text{ for variable node } v_i \text{ and } y_{c_i} \text{ for measurement node } c_i$). $V_S = \{v_1, v_2, v_3, v_4\} \subset V$ (shaded in gray) is a minimal stopping set and c_i is a zero-valued $(y_{c_1} = 0)$ measurement node connected to V_S . Note that v_5 is not in V_S , but exactly because of it, the IPA cannot correctly recover v_4 .

if there exists at least one zero measurement node among the neighbors of V_S .

However, in Fig. 5, we provide a counter-example to this theorem. Note that the Tanner graph of Fig. 5 is (2,3)-regular (only regular Tanner graphs with variable node degree at least two were considered in [5]) and satisfies the conditions of [5, Thm. 2]. In particular, there are at most $|V_S| - 2 = 2$ nonzero-valued variable nodes which are both in V_S (V_S is a minimal stopping set contained in V; and there is at least one zero-valued measurement node among the neighbors of V_S . However, it can be readily seen that the IPA will output $\hat{x} = (0, 0, 1, 0, 0, 0)$, i.e., it recovers only one nonzero variable node (v_4 and v_5 are both connected to c_2 and c_4 and thus indistinguishable; hence, the IPA will definitely fail). We believe that the main problematic issue in the proof given in [5] is that variable nodes outside of the minimal stopping set V_S are not considered. Despite the fact that such nodes will be recovered as zeros in the end (because of the specific implementation of the IPA, see Algorithm 20), during iterations they still can "disturb" the values inside of the stopping set.

Finally, we remark that since the statement of [5, Thm. 2] is used in the proof of [5, Thm. 3], the latter should be further verified. The correctness of [5, Thm. 3] is left as an open problem.

E. Heuristics to Find Small-Size Termatiko Sets

As shown above, stopping sets may contain termatiko sets as proper subsets (and every stopping set is a termatiko set by itself). Thus, one way to locate termatiko sets is to first enumerate all stopping sets of size at most τ (for a given binary measurement matrix and threshold τ) and then check which of their subsets are termatiko sets. For a given binary measurement matrix A, small-size stopping sets can be identified using the algorithm from [18], [19]. In the rest of this paper, we refer to this method as Heuristic 1. Note that termatiko sets of size smaller than τ can be missed by Heuristic 1. This is the case when they are proper subsets of stopping sets of size larger than τ (and such stopping sets are not considered by the heuristic). To find the *exact* number of termatiko sets of a given size one would have to run 7

exhaustively through all coordinate subsets of that particular size.

Next, we present another heuristic approach that targets the subclass of termatiko sets mentioned in Section III-B, namely, the case when all $c \in N$ are connected to both T and S. This symmetry leads to the observation that both T and S are termatiko sets. Therefore, we can try to split a stopping set into two disjoint termatiko sets, T and S. We call stopping sets that allow such a split *splittable*.

Consider a stopping set $D \subset V$. Our goal is to split the variable nodes from D into two disjoint sets T and S such that $D = T \cup S$ and each $c \in N = \mathcal{N}(D)$ is connected to both T and S. The heuristic greedy algorithm outlined in Algorithm 2 tries to find such a split by painting (green or red) the variable nodes in D. The whole algorithm is based on the following idea.¹ If there is a $c \in N$ such that all its neighbors in D except exactly one have already been painted to the same color, then the remaining node should be painted the color opposite to other neighbors of c. In the algorithm, the color of variable node $v \in D$ is denoted by col_v . It starts with a random node, paints it green (Line 5), and puts it into a working set Qof "freshly-painted" nodes. Further, at each iteration, it takes a random variable node v from Q and constructs the set of variable nodes Opp. A node $u \in D$ is included in Opp if it is not colored and also connected via some c to v and all the neighbors of c in D except u have the same color (Line 15). By our heuristic assumption, we paint all the variable nodes in Opp the color opposite to the color of v (Line 16). Further, all the elements of Opp are added to Q for further processing (Line 17). If at some point Q becomes empty but not all the variable nodes from D have been painted yet, the algorithm has nothing better to do than just randomly guess a color of some variable node that has not been painted yet (Line 19 to Line 22). Algorithm 2 finishes when Q becomes empty and all the variable nodes from D have been painted. After that, in Line 25 to Line 27, the algorithm verifies the obtained solution for correctness to the stated goal, i.e., whether each $c \in N$ is connected both to T and S. In turn, from this it follows that both T and S are termatiko sets. If so, it returns the pair (T, S), otherwise it returns FAIL.

We remark that by changing the randomized steps of Algorithm 2 into a branching step, one can get an exhaustive search algorithm that outputs all the splits (T, S) with the stated property (each $c \in N$ is connected to both T and S).

IV. COLUMN-REGULAR MEASUREMENT MATRICES

In this section, we present some results for column-regular measurement matrices, i.e., those having the same amount of nonzero entires in each column. The first result is a lower bound on the termatiko distance h_{\min} .

Theorem 5. The termatiko distance of a column a-regular measurement matrix with no cycles of length 4 is at least a.

¹In some sense, this algorithm is similar to iterative decoding of LDPC codes over the binary erasure channel (BEC), where the algorithm looks for check nodes that have all-but-one neighboring variable node known, thus making the recovery of such a variable node trivial.

Algorithm 2 Splitting a Stopping Set $D \subset V$

1: function SPLIT($D \subset V$) Initialization 2: $N \leftarrow \mathcal{N}(D)$ for all $v \in D$ do $col_v \leftarrow ?$ end for 3: $v \xleftarrow{\mathsf{rnd}} D$ 4: $col_v \leftarrow \mathsf{GREEN}$ 5: $Q \leftarrow \{v\}$ 6: Iterations while $Q \neq \emptyset$ do 7: $v \xleftarrow{\mathsf{rnd}} Q$ 8: $Q \leftarrow Q \setminus \{v\}$ 9: if $col_v = GREEN$ then 10: $OppCol \leftarrow \mathsf{RED}$ 11: else 12: 13: $OppCol \leftarrow GREEN$ end if 14: $Opp \leftarrow \{u \in D : col_u = ? \text{ and } \exists c \in \mathcal{N}(u) \cap$ 15: $\mathcal{N}(v)$ s.t. $\forall v' \in \mathcal{N}_D(c) \setminus \{u\}, col_{v'} = col_v\}$ for all $u \in Opp$ do $col_u \leftarrow OppCol$ end for 16: 17: $Q \leftarrow Q \cup Opp$ if $Q = \emptyset$ and $\{u \in D : col_u = ?\} \neq \emptyset$ then 18: $v \xleftarrow{\mathsf{rnd}} \{u \in D : col_u = ?\}$ 19: $OppCol \xleftarrow{\mathsf{rnd}} \{\mathsf{GREEN}, \mathsf{RED}\}$ 20: $col_v \leftarrow OppCol$ 21: 22. $Q \leftarrow \{v\}$ end if 23. end while 24: Check if the result is correct if $\exists c \in N$ s.t. $|\{col_v : v \in \mathcal{N}_D(c)\}| = 1$ then 25: 26: return FAIL 27: end if Result $T \leftarrow$ variable nodes painted GREEN 28: $S \leftarrow$ variable nodes painted RED 29: return (T, S)30: 31: end function

Proof: Assume to the contrary that we have a termatiko set $T = \{v_1, v_2, \ldots, v_t\}$ of size $t \le a - 1$. Define N and S as in Theorem 2.

First assume that $S \neq \emptyset$. Take any $u \in S$. Also, split N into t nonintersecting subsets N_1, \ldots, N_t such that $N = N_1 \cup N_2 \cup \cdots \cup N_t$, where

$$N_1 = \mathcal{N}(v_1) ,$$

$$N_2 = \mathcal{N}(v_2) \setminus N_1 ,$$

$$N_3 = \mathcal{N}(v_3) \setminus N_2 ,$$

$$\dots$$

$$N_t = \mathcal{N}(v_t) \setminus N_{t-1} .$$

As the measurement matrix has no cycles of length 4, no variable nodes can share more than one measurement node. In particular, u cannot share more than one measurement node with any of v_1, v_2, \ldots, v_t . Therefore, u is connected not more than once to each of the sets N_1, N_2, \ldots, N_t , and thus $|\mathcal{N}(u)| \leq t \leq a-1$, which contradicts the fact that the degree of each variable node is a, and it follows that $S = \emptyset$.

Since $S = \emptyset$, each measurement node in N should be connected to T at least twice. Furthermore, since the degree of each variable node is a, we have $|N| \leq at/2$. On the other hand, by definition, we have $|\mathcal{N}(v_j)| = a$ and $\mathcal{N}(v_j)$ does not share more than one element with each of $\mathcal{N}(v_{j-1}), \mathcal{N}(v_{j-2}), \ldots, \mathcal{N}(v_1)$. Therefore,

$$N_j = \left| \mathcal{N}(v_j) \setminus \mathcal{N}(v_{j-1}) \setminus \mathcal{N}(v_{j-2}) \setminus \cdots \setminus \mathcal{N}(v_1) \right| \ge a - j + 1,$$

and we get

$$|N| = \left| \bigcup_{j=1}^{t} N_j \right| \ge at - \frac{t(t-1)}{2}.$$

It follows that

$$at - \frac{t(t-1)}{2} \le |N| \le \frac{at}{2} \,,$$

from which we get that $t \ge a+1$. This is a contradiction since we have assumed that $t \le a-1$.

As each stopping set is a termatiko set and each codeword support is a stopping set, we have that $h_{\min} \leq s_{\min} \leq d_{\min}$ (for any measurement matrix). Hence, the following result can be seen a corollary of Theorem 5.

Corollary 1. For a column a-regular parity-check matrix, $d_{\min} \ge s_{\min} \ge a$.

A. Measurement Matrices From Array Low-Density Parity-Check Codes

Next, we consider a particular case of column *a*-regular measurement matrices, namely, the parity-check matrices of array LDPC codes [14]. For a prime q > 2 and an integer a < q the array LDPC code C(q, a) has length q^2 and can be defined by the parity-check matrix

$$H(q,a) = \begin{pmatrix} I & I & I & \cdots & I \\ I & P & P^2 & \cdots & P^{q-1} \\ I & P^2 & P^4 & \cdots & P^{2(q-1)} \\ \vdots & \vdots & \vdots & \ddots & \vdots \\ I & P^{a-1} & P^{2(a-1)} & \cdots & P^{(a-1)(q-1)} \end{pmatrix},$$

where I is the $q \times q$ identity matrix and P is a $q \times q$ permutation matrix defined by

$$P = \begin{pmatrix} 0 & 0 & \cdots & 0 & 1 \\ 1 & 0 & \cdots & 0 & 0 \\ \vdots & \vdots & \ddots & \vdots & \vdots \\ 0 & 0 & \cdots & 1 & 0 \end{pmatrix}.$$

It is easy to see that C(q, a) is an (a, q)-regular code of dimension $q^2 - qa + a - 1$, and its minimum distance will be denoted by d(q, a).

In [20], a new representation of H(q, a) was introduced. In particular, since each column of the parity-check matrix H(q, a) has a blocks and each block is a permutation of $(1, 0, 0, ..., 0)^T$, we can represent each column as a lengtha column vector of elements from \mathbb{F}_q , the field of integers modulo q. More precisely, $i \in \mathbb{F}_q$ is bijectively mapped to a vector

$$\left(\overbrace{0,\ldots,0}^{i},1,\overbrace{0,\ldots,0}^{q-i-1}\right)^{T}$$

and any column in H(q, a) is of the form

$$(i, i+j, i+2j, \dots, i+(a-1)j)^T \pmod{q}$$
 (1)

for some $i, j \in \mathbb{F}_q$. Note that in (1) the field elements i and j are considered as integers and the operations (addition and multiplication) are standard integer operations, while (mod q) denotes integer reduction modulo q. In the following, with some abuse of notation, a field element from \mathbb{F}_q and its integer representation are used interchangeably. Furthermore, addition, subtraction, and multiplication might be either standard integer addition, integer subtraction, and integer multiplication, or denote field operations. However, this will become clear from the context. Also, note that since there are q^2 distinct columns in H(q, a), any pair $(i, j) \in \mathbb{F}_q^2$ specifies a valid column. Therefore, the columns of H(q, a) (or variable nodes V) can be identified with pairs $(i, j) \in \mathbb{F}_q^2$.

Further, as rows of the matrix can be split into a blocks of q rows each, it is convenient to identify rows of H(q, a) (or measurement nodes C) with pairs in $\mathbb{Z}_a \times \mathbb{F}_q$, so that the *j*-th row $(1 \le j \le aq)$ is identified (or indexed) by²

$$\langle \lfloor (j-1)/q \rfloor, (j-1) \pmod{q} \rangle$$
.

In other words, row 1 is indexed by $\langle 0, 0 \rangle$, row 2 by $\langle 0, 1 \rangle$, up to row q which is indexed by $\langle 0, q - 1 \rangle$, row q + 1 by $\langle 1, 0 \rangle$, and so on. With this notation, variable node $(i, j) \in V = \mathbb{F}_q^2$ is connected to each measurement node in the set $\{\langle 0, i \rangle, \langle 1, i + j \rangle, \langle 2, i + 2j \rangle, \dots, \langle a - 1, i + (a - 1)j \rangle\} = \{\langle s, i + sj \rangle | s \in \mathbb{Z}_a\}.$

For $s \in \mathbb{Z}_a$, we call the *q* consecutive rows (or, equivalently, measurement nodes) indexed by $\{\langle s, 0 \rangle, \langle s, 1 \rangle, \dots, \langle s, q-1 \rangle\}$ the *s-th strip*. We will extensively use the fact that every variable node has exactly one neighboring measurement node in each of the strips.

Define the permutations $\varphi : \mathbb{F}_q^2 \mapsto \mathbb{F}_q^2$ and $\psi : \mathbb{Z}_a \times \mathbb{F}_q \mapsto \mathbb{Z}_a \times \mathbb{F}_q$, with parameters $\alpha \in \mathbb{F}_q \setminus \{0\}, \ \beta_1, \beta_2 \in \mathbb{F}_q$, by³

$$\varphi(i,j) = (\alpha i + \beta_1, \alpha j + \beta_2),$$

$$\psi(s,t) = \langle s, \alpha t + (\beta_1 + s\beta_2) \rangle$$

It is well-known (cf. [20, Lem. 2]) that C(q, a) is invariant under the doubly transitive group of "affine" permutations defined above. In other words, such a pair of transformations is an automorphism on the Tanner graph of an array LDPC code, i.e., $\langle s, t \rangle \in \mathcal{N}((i, j))$ if and only if $\psi(s, t) \in \mathcal{N}(\varphi(i, j))$ for all choices of α, β_1, β_2 . In particular, $T = \{v_1, v_2, \ldots, v_{|T|}\}$ is a termatiko set if and only if $\{\varphi(v_1), \varphi(v_2), \ldots, \varphi(v_{|T|})\}$ is a termatiko set. The number of choices for α, β_1, β_2 is $q^2(q-1)$ and this is the number of different automorphisms of this particular type, one of them being the identity (when $\alpha = 1$, $\beta_1 = \beta_2 = 0$). Furthermore, it is also well-known that there

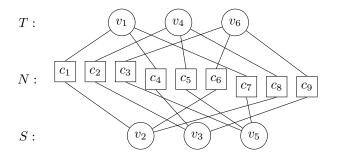


Fig. 6. Termatiko set of size 3 in H(q, 3). Measurement nodes c_1, c_2, \ldots, c_9 are grouped according to being in the first, second, and third strip in H(q, 3).

are no cycles of length 4 in the Tanner graph corresponding to the parity-check matrix of an array LDPC code [14].

In the following, the *support matrix* of a subset of variable nodes, $U \subset V$, will be the submatrix of H(q, a) consisting of the columns indexed by U. Furthermore, the *support matrix* of a codeword is the support matrix of the support of the codeword. We will mostly write the support matrix in a compact form using the representation in (1), i.e., as an $a \times |U|$ matrix over \mathbb{F}_q . For example, the support matrix of some subset $\{(i_1, j_1), (i_2, j_2), (i_3, j_3)\} \subset V$ of three variable nodes is written as⁴

$$\begin{bmatrix} i_1 & i_2 & i_3 \\ i_1 + j_1 & i_2 + j_2 & i_3 + j_3 \\ i_1 + 2j_1 & i_2 + 2j_2 & i_3 + 2j_3 \\ \cdots & \cdots & \cdots \\ i_1 + (a-1)j_1 & i_2 + (a-1)j_2 & i_3 + (a-1)j_3 \end{bmatrix}$$

B. Termatiko Distance Multiplicity of H(q, 3)

Consider the array LDPC code C(q, 3). It is (3, q)-requiar and each column of its parity-check matrix H(q, 3) can be represented by the vector $(i, i+j, i+2j)^T \in \mathbb{F}_q^3$, from which it follows that if $v \in V$ is connected to $c_1 = \langle 0, s_1 \rangle$, $c_2 = \langle 1, s_2 \rangle$, and $c_3 = \langle 2, s_3 \rangle$, then $2s_2 = s_1 + s_3$ (i.e., s_1, s_2, s_3 form an arithmetic progression).

Theorem 6. There are $q^2(q-1)(q-2)/3$ termatiko sets of minimum size 3 in H(q,3) for any $q \ge 5$ and their support matrices have (up to automorphisms) one of the forms

$$\begin{bmatrix} 0 & 2 & -2-2j \\ 0 & 2+j & 1 \\ 0 & 2+2j & 4+2j \end{bmatrix} or \begin{bmatrix} 0 & 2 & 4+2j \\ 0 & 2+j & 1+j \\ 0 & 2+2j & -2 \end{bmatrix},$$

for any $j \in \mathbb{F}_q \setminus \{q-1, q-2\}$.

Proof: See the appendix.

We remark that this formula is similar to the formula for the number of weight-6 codewords in C(q, 3) provided in [21, Thm. 2]. In fact, we observe that the number of termatiko sets of size 3 is twice the number of codewords of weight 6. Fig. 6 provides an illustration of a termatiko set of size 3 in H(q, 3).

 $^{{}^{2}\}mathbb{Z}_{a}$ denotes the ring of integers modulo a, and we use angular brackets for measurement nodes to clearly differentiate between C and V.

 $^{{}^3\}varphi(i,j)$ and $\psi(s,t)$ are shorthand notations for $\varphi((i,j))$ and $\psi(\langle s,t\rangle)$, respectively.

⁴Recall that we equate V with \mathbb{F}_q^2 .

C. Upper Bound on the Termatiko Distance of H(q, a)

For H(q, a), it follows from Theorem 5 that the termatiko distance $h_{\min} \ge a$, and from Theorem 6 it follows that the bound is indeed tight for a = 3. In this subsection, we derive upper bounds on the termatiko distance when $4 \le a \le 7$. The approach is inspired by the following observation.

It was shown in [22] that d(q, 3) = 6, and in [20] the authors derived the explicit support matrix

$$\begin{bmatrix} \mathbf{0} & 0 & 2i - 2j & \mathbf{2i} - \mathbf{2j} & -2i & -\mathbf{2i} \\ \mathbf{0} & -2i + j & 0 & -i & -i & -\mathbf{2i} + j \\ \mathbf{0} & -4i + 2j & -2i + 2j & -\mathbf{4i} + \mathbf{2j} & 0 & -\mathbf{2i} + \mathbf{2j} \end{bmatrix}$$

(up to equivalence under the aforementioned automorphisms) for codewords of weight 6, where $i \in \mathbb{F}_q \setminus \{0\}$ and $j \in \mathbb{F}_q$ with $j \neq i, 2i$. It is worth noting that the columns 1, 4, and 6 (marked in bold) of the support matrix above form a termatiko set. The same is true for the columns 2, 3, and 5. Hence, the support of each minimum-weight codeword in H(q, 3) can be split into two size-3 termatiko sets.

Deriving upper bounds on the minimum distance of array LDPC codes has attracted some attention, and tight bounds have been derived for $4 \le a \le 7$ in [23], [24]. In these works, explicit support matrices of codewords have been tabulated. A further exploration of these support matrices shows that a half-and-half split into two termatiko sets is possible; the connected measurement nodes are connected to both termatiko sets. We can now successfully apply Algorithm 2 to some known cases.

1) H(q, 3): Applying Algorithm 2 to the aforementioned support matrix we obtain the (correct) split, as depicted in Fig. 7. Note that the columns there are reordered so that both the first three and the last three form termatiko sets.

If we set i = -1, then we get the first general form from Theorem 6 (with columns reordered) in the left part of Fig. 7. Moreover, if we set i = -1, but also apply an automorphism with $\alpha = 1$, $\beta_1 = 0$, $\beta_2 = -2 - j$, and finally substitute $j \mapsto$ -3 - j, then we get the second general form from Theorem 6 (with columns reordered) in the right part of Fig. 7.

2) H(q, 4): In [23, Fig. 3], the authors presented the support matrix of a weight-10 codeword for H(q, 4) for q > 7. Since $\alpha = 12$ is co-prime with any prime q > 4, each matrix entry in the matrix from [23] can be multiplied by $\alpha = 12$, which is equivalent to applying a doubly transitive automorphism. The resulting matrix becomes

$$\begin{bmatrix} 0 & 0 & -12 & -24 & -6 & -6 & -24 & -12 & -30 & -30 \\ 0 & 3 & 0 & -12 & -4 & 3 & -13 & -4 & -13 & -12 \\ 0 & 6 & 12 & 0 & -2 & 12 & -2 & 4 & 4 & 6 \\ 0 & 9 & 24 & 12 & 0 & 21 & 9 & 12 & 21 & 24 \end{bmatrix}$$

Applying Algorithm 2 gives the split indicated in Fig. 8 where the columns have been re-ordered. For q = 11, we exhaustively checked all the 4-subsets of \mathbb{F}_q^2 and did not find any termatiko sets among them, therefore h(11, 4) = 5. For the special cases H(5, 4) and H(7, 4), weight-8 codeword support matrices were presented in [20, Thms. 7 and 8]. These can be split, and the results of the splits are shown in Figs. 9 and 10.

3) H(q, 5): In [23, Fig. 4], an explicit support matrix of weight-12 codewords from H(q, 5) is presented for $q \neq 11.^5$

Multiplying each entry of the matrix by $\alpha = 6$, which is coprime with q > 5, and applying Algorithm 2 to the resulting matrix results in a half-and-half split (see Fig. 11). For q = 7, we verified exhaustively that the bound is tight, i.e., h(7,5) = 6. Furthermore, for q = 11, there exists a weight-10 codeword and the result of its split is shown in Fig. 12.

4) H(q, 6): In [24, Eq. (13)], the authors presented a support matrix of codewords of weight 20 for H(q, 6). We multiply its entries by $\alpha = 2$ and apply Algorithm 2 to the resulting matrix. The algorithm succeeds to create a half-andhalf split and the result is presented in Fig. 13. The authors proved in [24] that there are no repetitive columns in the matrix for q > 11. For the special cases H(7, 6) and H(11, 6), they provided particular support matrices which we also are able to split half-and-half with our algorithm (see Figs. 14 and 15). For H(11, 6), we also ran a brute-force exhaustive search confirming that there are no termatiko sets of size less than 8 and larger than or equal to the lower bound of 6 from Theorem 5.

5) H(q,7): Again, in [24, Eq. (17)], the authors presented a support matrix for codewords of weight 24 for H(q,7). We multiply its entries by $\alpha = 4$ and successfully split it using Algorithm 2 (see Fig. 16). For H(11,7), the stopping distance is 15 (see [24]). We applied Heuristic 1 to all stopping sets of size 15 in H(11,7), but did not find any termatiko sets of size smaller than 12. Hence, Heuristic 1 was not able to tighten the upper bound of 12 computed from Algorithm 2. Moreover, we also ran a brute-force exhaustive search confirming that there are no termatiko sets of size less than 9 and larger than or equal to the lower bound of 7 from Theorem 5.

6) H(q, a > 7): From the previous subsections it appears (at least for small a and q) that the termatiko distance is half the minimum distance for array LDPC codes, since the upper bound obtained by splitting half-and-half a minimum-weight codeword matches either the lower bound from Theorem 5 or a lower bound obtained by brute-force exhaustive search. However, proving this in general might be difficult. Moreover, not all stopping sets can be split half-and-half. For instance, for q = 7 and a = 4 we have found a stopping set (which is also a minimal codeword) of weight 20 that cannot be split into two termatiko sets, each of size 10. We verified this by exhaustive search. The support matrix of this codeword is

We gather the results for the termatiko distances of array LDPC codes in Table I. We additionally put results for measurement matrices H(5,5) and H(7,7), although usually a < q is required for array LDPC codes.⁶ The exact termatiko distances for these two cases where obtained by splitting small-size stopping sets using Algorithm 2. This procedure gave termatiko sets of size 5 and 7, respectively, and from Theorem 5 it follows that these values give the exact termatiko distance in these two cases. Alternatively, for a = 5, one can remove the 5-th and the last column from the matrix in Fig. 11

⁵It seems the authors did not verify that the columns of the support matrix are different. However, for q = 11, two columns are identical. Therefore, we treat H(11, 5) as a special case.

⁶Having a = q gives array LDPC codes of strictly positive rate since H(q, a) has redundant rows.

$$\begin{bmatrix} 0 & 2i - 2j & -2i \\ 0 & -i & -2i + j \\ 0 & -4i + 2j & -2i + 2j \end{bmatrix} \begin{bmatrix} 0 & 2i - 2j & -2i \\ -2i + j & 0 & -i \\ -4i + 2j & -2i + 2j \end{bmatrix}$$

Fig. 7. Codeword support matrix of a weight-6 codeword of H(q, 3). The vertical line illustrates how to split the codeword support into two distinct termatiko sets each of half the size.

ΓО	3k + 3z	2k + 4z	2z	0	3k + 3z	2k + 4z	2z]
0	3z	k + 4z	k + 2z	k + 4z	0	k + 2z	3z
0	2k + 3z	4z	2k + 2z	2k + 3z	2k + 2z	0	4z
0	4k + 3z	4k + 4z	3k + 2z	3k + 2z	4k + 4z	4k + 3z	0

Fig. 9. Codeword support matrix of a weight-8 codeword of H(5, 4) for $z \in \mathbb{F}_5 \setminus \{0\}$ and $k \in \{0, 2z\}$. The vertical line illustrates how to split the codeword support into two distinct termatiko sets each of half the size.

Γ0	-4	-18	-22	-6	-16	0	-6	-22	-18	-4	-16]	
					-11							
0	6	2	-2	0	-6	2	6	0	-6	$^{-2}$	0	
0	11	12	8	3	-1	3	12	11	0	$^{-1}$	8	
0	16	22	18	6	4	4	18	22	6	0	16	

Fig. 11. Codeword support matrix of a weight-12 codeword of H(q, 5). The vertical line illustrates how to split the codeword support into two distinct termatiko sets each of half the size.

Γ0	-6	-24	-12	-30	0	-12	-24	-6	$-30 \\ -13 \\ 4 \\ 21$	
0	3	-13	$^{-4}$	-12	3	0	-12	-4	-13	
0	12	$^{-2}$	4	6	6	12	0	-2	4	
0	21	9	12	24	9	24	12	0	21	

Fig. 8. Codeword support matrix of a weight-10 codeword of H(q, 4) for $q \ge 11$. The vertical line illustrates how to split the codeword support into two distinct termatiko sets each of half the size.

Γ	0	2k + 5z	2k+z	4z	0	2k + 5z	2k+z	$4z \rceil$	
l	0	k + 2z	5z	k + 4z	k + 2z	0	k + 4z	5z	
I	0	6z	5k + 2z	2k + 4z	2k + 4z	5k + 2z	0	6z	
l	0	6k + 3z	3k + 6z	3k + 4z	3k + 6z	3k + 4z	6k + 3z	0	

Fig. 10. Codeword support matrix of a weight-8 codeword of H(7, 4) for $z \in \mathbb{F}_7 \setminus \{0\}$ and $k \in \{0, 2z, 4z, 6z\}$. The vertical line illustrates how to split the codeword support into two distinct termatiko sets each of half the size.

- [- 0	5	4	7	6	7	4	0	5	6 7
	1	0	10	8	3	1	3	10	8	0
	2	6	5	9	0	6	2	9	0	5
	$\frac{\overline{2}}{3}$	1	0	10	8	0	1	8	3	10
	4	7	6	0	5	5	0	7	6	$\begin{bmatrix} 6\\0\\5\\10\\4 \end{bmatrix}$
l	_ 4	7	6	0	5	5	0	7	6	4 J

Fig. 12. Codeword support matrix of a weight-10 codeword of H(11, 5). The vertical line illustrates how to split the codeword support into two distinct termatiko sets each of half the size.

Г 0	-22	-2	-20	10	$^{-8}$	12	-10	-32	22	-10	-2	10	-32	22	-20	0	-8	-22	12 T
0	-16	8	$^{-8}$	9	-7	17	1	-15	16	$^{-8}$	0	16	-16	17	-15	9	1	-7	8
0	-10	18	4	8	-6	22	12	2	10	-6	2	22	0	12	-10	18	10	8	4
0	-4	28	16	7	-5	27	23	19	4	-4	4	28	16	7	-5	27	19	23	0
0	2	38	28	6	-4	32	34	36	-2	-2	6	34	32	2	0	36	28	38	-4
0	8	48	40	5	-3	37	45	53	-8	0	8	40	48	-3	5	45	37	53	-8

Fig. 13. Codeword support matrix of a weight-20 codeword of H(q, 6). The vertical line illustrates how to split the codeword support into two distinct termatiko sets each of half the size.

E 1	0	3	6	2	5	4	2	6	5	4	0	- 3 -	Г	0	10	1	5	7	6	6	0	6	10	5	1	0	7	0	6 T
	0	6	5	4	3	1	3	0	6	5	1	4	(0	4	7	10	2	6	9	8	7	0	8	9	10	6	2	4
	0	2	4	6	1	5	4	1	0	6	2	5	(0	9	2	4	8	6	1	5	8	1	0	6	9	5	4	2
	0	5	3	1	6	2	5	2	1	0	3	6	(0	3	8	9	3	6	4	2	9	2	3	3	8	4	6	0
	0	1	2	3	4	6	6	3	2	1	4	0	(0	8	3	3	9	6	7	10	10	3	6	0	7	3	8	9
L	0	4	1	5	2	3	0	4	3	2	5	1	L	0	2	9	8	4	6	10	7	0	4	9	8	6	2	10	7]

Fig. 14. Codeword support matrix of a weight-12 codeword of H(7,6). The vertical line illustrates how to split the codeword support into two distinct termatiko sets each of half the size.

Fig. 15. Codeword support matrix of a weight-16 codeword of H(11, 6). The vertical line illustrates how to split the codeword support into two distinct termatiko sets each of half the size.

Г	0	-18	-14	-20	-8	-4	8	2	6	-12	10	-22	6	0	-4	-22	8	-20	10	-12	-8	-18	2	-14 T
	0	-14	-10	-12	-7	1	6	4	8	-6	9	-15	6	4	0	-14	9	-15	8	-10	-6	-12	1	-7
	0	-10	-6	$^{-4}$	-6	6	4	6	10	0	8	$^{-8}$	6	8	4	-6	10	-10	6	$^{-8}$	-4	-6	0	0
	0	-6	-2	4	-5	11	2	8	12	6	7	-1	6	12	8	2	11	-5	4	-6	-2	0	$^{-1}$	7
	0	-2	2	12	-4	16	0	10	14	12	6	6	6	16	12	10	12	0	2	-4	0	6	-2	14
	0	2	6	20	-3	21	-2	12	16	18	5	13	6	20	16	18	13	5	0	$^{-2}$	2	12	-3	21
L	0	6	10	28	-2	26	-4	14	18	24	4	20	6	24	20	26	14	10	-2	0	4	18	-4	28

Fig. 16. Codeword support matrix of a weight-24 codeword of H(q, 7). The vertical line illustrates how to split the codeword support into two distinct termatiko sets each of half the size.

 TABLE I

 Termatiko distances of array LDPC code matrices H(q, a).

	a = 3	a = 4	a = 5	a = 6	a = 7
q = 5	3	4	5	_	_
q = 7	3	4	6	6	7
q = 11	3	5	5	8	912
$q \ge 13$	3	4 or 5	5 or 6	610	712

(they are identical for q = 5) and get a valid codeword support matrix of a weight-10 codeword that also is splittable in two termatiko sets of size 5.

V. ADDING REDUNDANT ROWS

It is well-known that for iterative (peeling) decoding over the BEC one can add redundant rows to the parity-check matrix in order to decrease the number of stopping sets [25]. This is also the case for relaxed linear programming decoding of binary linear codes on any symmetric channel [26]. In this section, we aim to improve the recovery performance of the IPA by adding redundant rows to the measurement matrix, inspired by the success on the BEC. However, there is one fundamental difference in the sense that the real linear combinations that are added to the measurement matrix should contain nonnegative entries only. Furthermore, we would like to stress that redundant rows that we add to the measurement matrix are not used to provide new measurements, but rather used in the recovery process, which means that also measurements need to be linearly combined at the receiver. Thus, this procedure does not decrease the compression rate of the scheme, but rather potentially improve the recovery performance.

The following lemma shows that adding redundant rows to the measurement matrix does not harm the IPA reconstruction performance, namely, that it does not create new termatiko sets.

Lemma 2. Adding redundant measurements does not create new termatiko sets.

Proof: Let the original measurement matrix be denoted by A. Its extended version with nonnegative redundant rows is denoted by A'. The matrix A' is constructed such that the first rows of A' are exactly the rows of A and the remaining rows are real-valued linear combinations of the rows of A with nonnegative entries.⁷ Denote also by V', C', E', N', and N'_T the entities corresponding to A', similarly to Section II-C. Consider some signal vector x and two problems, IPA(y, A) and IPA(y', A'), where y = Ax and y' = A'x.

The set of variable nodes is the same, i.e., V = V', but the set of measurement nodes is now a superset of the original set, i.e., $C \subset C'$. The same is true for the set of edges, $E \subset E'$. Also, it holds for all $v \in V$ that $\mathcal{N}'(v) = \mathcal{N}'_C(v) \cup \mathcal{N}'_{C'\setminus C}(v) = \mathcal{N}(v) \cup \mathcal{N}'_{C'\setminus C}(v)$ and $\mathcal{N}'(c) = \mathcal{N}(c)$ for all $c \in C$. This in turn means that $y_c = y'_c$ for $c \in C$.

Let μ' and M' (with corresponding indices) be bounds in the iterations of IPA (\mathbf{y}', A') . Then to prove the statement of the lemma, it is enough to show that for all iterations $\ell \geq 0$, $\mu_{v \to \cdot}^{\prime(\ell)} \geq \mu_{v \to \cdot}^{(\ell)}$ and $M_{v \to \cdot}^{\prime(\ell)} \leq M_{v \to \cdot}^{(\ell)}$. In other words, we show that the intervals $[\mu', M']$ are at least as tight as $[\mu, M]$. We show this by induction on ℓ (the number of iterations).

Base Case.

$$\mu_{v \to \cdot}^{\prime(0)} = 0 = \mu_{v \to \cdot}^{(0)}$$
$$M_{v \to \cdot}^{\prime(0)} = \min_{c \in \mathcal{N}'(v)} (y_c'/a_{cv}') \le \min_{c \in \mathcal{N}(v)} (y_c'/a_{cv}')$$
$$= \min_{c \in \mathcal{N}(v)} (y_c/a_{cv}) = M_{v \to \cdot}^{(0)}.$$

Inductive Step.

Consider iteration $\ell \ge 1$. At each step ℓ of the IPA and for all $c \in C$ and $v \in \mathcal{N}'(c) = \mathcal{N}(c)$, we have

$$\mu_{c \to v}^{\prime(\ell)} = \frac{1}{a_{cv}^{\prime}} \left(y_c^{\prime} - \sum_{v^{\prime} \in \mathcal{N}^{\prime}(c), v^{\prime} \neq v} a_{cv^{\prime}}^{\prime} M_{v^{\prime} \to \cdot}^{\prime(\ell-1)} \right)$$
$$= \frac{1}{a_{cv}} \left(y_c - \sum_{v^{\prime} \in \mathcal{N}(c), v^{\prime} \neq v} a_{cv^{\prime}} M_{v^{\prime} \to \cdot}^{\prime(\ell-1)} \right)$$
$$\geq \frac{1}{a_{cv}} \left(y_c - \sum_{v^{\prime} \in \mathcal{N}(c), v^{\prime} \neq v} a_{cv^{\prime}} M_{v^{\prime} \to \cdot}^{(\ell-1)} \right) = \mu_{c \to v}^{(\ell)}$$

In the same manner, we get that for all $c \in C$, $M_{c \to v}^{\prime(\ell)} \leq M_{c \to v}^{(\ell)}$. We further apply these inequalities to Lines 16 and 17 of Algorithm 1 and, recalling properties of the operators $\min(\cdot)$ and $\max(\cdot)$, we obtain the desired result.

From Lemma 2 it follows that adding redundant rows to the measurement matrix cannot harm the IPA. The following example shows that adding such rows can indeed improve the performance of the IPA by removing termatiko sets.

Example 2. Consider the binary measurement matrix

	(1)	0 0	0	1	$0 \rangle$	
	$\begin{pmatrix} 1\\ 1 \end{pmatrix}$	0	1	1	0	
A =	1	0 1 1	0	0	1	
	0	1	1	0	0	
	0/	1	1	0	1/	

The corresponding Tanner graph is shown in Fig. 17(a). Note that the set $\{v_1, v_2\}$ is a termatiko set in this matrix (the corresponding columns of A are marked in bold). However, if we add a redundant row c_* equal to the difference of rows c_2 and c_1 , $\{v_1, v_2\}$ is not a termatiko set for the extended matrix⁸

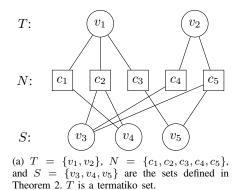
$$A' = \begin{pmatrix} \mathbf{1} & \mathbf{0} & 0 & 1 & 0 \\ \mathbf{1} & \mathbf{0} & 1 & 1 & 0 \\ \mathbf{1} & \mathbf{0} & 0 & 0 & 1 \\ \mathbf{0} & \mathbf{1} & 1 & 0 & 0 \\ \mathbf{0} & \mathbf{1} & 1 & 0 & 1 \\ \mathbf{0} & \mathbf{0} & 1 & 0 & 0 \end{pmatrix} ,$$

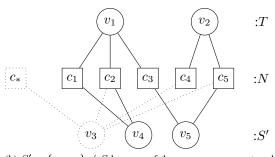
since c_4 violates conditions in Theorem 2 with the updated matrix as explained below.

• c_4 is not connected to S', and

⁸Recall that operations are performed over \mathbb{R} .

⁷Nonnegativity of matrix entries is important for the correctness of the IPA.





(b) $S' = \{v_4, v_5\} \neq S$ because of the new measurement node c_* . T is not a termatiko set anymore.

Fig. 17. Adding a redundant measurement c_* corresponding to the difference of rows c_2 and c_1 for the example matrix of Example 2.

• $\mathcal{N}_T(c_4) = \{v_2\}, \ \mathcal{N}(v_2) = \{c_4, c_5\}, \ and \ each \ of \ c_4, c_5 \ is connected \ to \ T \ only \ once - therefore$

$$\left|\left\{v \in \mathcal{N}_T\left(c_4\right) : \forall c' \in \mathcal{N}(v), |\mathcal{N}_T\left(c'\right)| \ge 2\right\}\right| = 0.$$

Fig. 17(b) illustrates the differences.

Now, the question is which redundant rows to add in order to remove the largest number of harmful small-size termatiko sets. We propose the following heuristic approach. First, fix some list of small-size termatiko sets for the original measurement matrix A and generate a pool of redundant rows which (hopefully) help to remove at least one termatiko set from the list as follows.

Consider a termatiko set T from the list and its corresponding set S. A redundant row $\mathbf{r} = (r_1, r_2, \ldots, r_n)$ for the measurement matrix A can be defined uniquely by the coefficients $\alpha_1, \alpha_2, \ldots, \alpha_m \in \mathbb{R}$ by the linear combinations $r_v = \sum_{c \in C} a_{cv}\alpha_c$. However, since in real calculations floating-point numbers are effectively rational numbers, by multiplying all α 's by some common multiplier of their denominators, we can make them all integer, and they still give a redundant row \mathbf{r} with the same support. Therefore, w.o.l.g., we assume that the α 's are integers. If original matrix A has integer entries, the resulting extended matrix has integer entries as well, which allows for a faster IPA in applications where the signal \mathbf{x} is over the integers.

There are two types of redundant rows that will be collected in the pool. The first type "breaks" the termatiko set T for sure. It has one nonzero entry in the positions in T and zeroes in entries indexed by S. The other entries of r can be chosen arbitrarily. More precisely, for a fixed $v_0 \in T$ we solve the (integer) linear programming problem

$$\begin{split} \text{minimize} & \sum_{v \in V \setminus \{T \cup S\}} r_v = \sum_{v \in V \setminus \{T \cup S\}} \sum_{c \in C} a_{cv} \alpha_c \\ \text{s.t.} & r_v \geq 0 \,, \quad v \notin T \cup S \,, \\ & r_v = 0 \,, \quad v \in T \cup S \setminus \{v_0\} \,, \\ & r_{v_0} \geq 1 \,, \end{split}$$

where $\alpha_1, \alpha_2, \ldots, \alpha_m$ are integer variables. Minimization here is not essential and is used just to get smaller coefficients in a redundant row. In fact, for any feasible solution, the corresponding redundant row eliminates the termatiko set T. A redundant row can potentially be obtained for each $v_0 \in T$. As a final remark, relaxing the α 's to be real numbers turns the program into a standard linear program that can be solved using the simplex method. However, as noted above, having integers (of moderate size) in the measurement matrix has some potential benefits. Thus, when the size of the program is not too large and can be solved using a standard solver in a reasonable time (which is the case in our examples), we keep the integer constraint on the α 's.

Redundant rows of the second type do not necessarily "break" T always, but they have good chances for doing exactly that. The basic idea is to try to make variable nodes in S not satisfy Theorem 2, hence not being included in Sfor the extended matrix and, hopefully, this eliminates T as a termatiko set for the extended matrix. Note that having several nonzero entries in positions in S is better, since all of them will disappear from S (and we do not add new ones to S). This will increase the probability of removing T. The corresponding (integer) linear program is

$$\begin{aligned} r_v &\geq 0 \,, \quad v \notin T \,, \\ r_v &\leq 1000 \,, \quad v \notin T \,, \\ r_v &= 0 \,, \quad v \in T \,, \\ \sum_{v \in S} r_v &\geq 10|S| \,, \end{aligned}$$

where the constants 10 and 1000 are chosen rather arbitrarily; 10 is used in order to make nonzero entries in r_S more likely, and the upper bounds of 1000 make sure the entries in r are of limited size. Note that no objective function is specified, since any feasible solution will do. For each termatiko set T, this approach produces at most one redundant row.

Finally, after constructing the pool of redundant rows as described above, we start adjoining them to the matrix A one by one in a greedy manner as follows. Let the list of termatiko sets be denoted by LIST and the pool of redundant rows by POOL. For each row $r \in POOL$, we calculate the score

$$\operatorname{score}(\boldsymbol{r}) = \sum_{T \in \mathsf{RMV}(\mathsf{LIST}, \boldsymbol{r})} |T|,$$

where RMV(LIST, r) is the subset of LIST consisting of the termatiko sets that are not termatiko sets after adjoining row r to the current measurement matrix. The row r^* with

TABLE II

ESTIMATED TERMATIKO SET SIZE SPECTRA (INITIAL PART) OF MEASUREMENT MATRICES FROM SECTION VI, WHERE \hat{h}_{\min} denotes the estimated termatiko distance. \mathfrak{T}_1 corresponds to termatiko sets with all measurement nodes in N connected to both T and S, and \mathfrak{T}_2 corresponds to all the remaining termatiko sets. Also shown are the exact stopping distances and stopping set size spectra (initial part). Entries in bold are exact values. For $A^{(1)}$, Heuristic 1 gives a multiplicity of 5875518 for size 5, while the exact number is 6318378 (an underestimation of about 7.5%).

Measurement matrix	\hat{h}_{\min}	Initial estimated termatiko set size spectrum	s_{\min}	Initial stopping set size spectrum
$A^{(1)}$	3	$ \begin{aligned} \mathfrak{T}_{1} \colon & (\textbf{3630}, \textbf{93775}, \textbf{6318378}, 48548225, 71709440, \\ & 36514170, 7969060, 856801, 41745) \\ \mathfrak{T}_{2} \colon & (0, 0, 0, 410190, 18610405, 71153445, 86844725, \\ & 58849681, 28430160) \end{aligned} $	6	(1815, 605, 45375, 131890, 3550382, 28471905
$A^{(2)}$	9	$ \begin{array}{c} \mathfrak{T}_1 \colon (465, 3906, 12555, 8835, 0, 0, \ldots) \\ \mathfrak{T}_2 \colon (0, 0, 0, 1860, 5115, 10695, 2325, 5580, 2325, 6045 \\ 10850, 22103, 39990, 106175) \end{array} $	18	$({\bf 465}, {\bf 2015}, {\bf 9548}, {\bf 23715}, {\bf 106175})$
$A^{(3)}$	8	\mathfrak{T}_1 : (228, 0, 0,) \mathfrak{T}_2 : (0, 76, 0, 76, 684, 532, 152, 532, 1520)	9	$({\bf 76},{\bf 0},{\bf 0},{\bf 0},{\bf 76},{\bf 76},{\bf 304},{\bf 1520})$
$A^{(4)}$	8	$\mathfrak{T}_1 \colon (184, 598, 1242, 391, 0, 0) \\ \mathfrak{T}_2 \colon (0, 0, 0, 69, 23, 0, 23, 46, 161, 391, 1012, 2300, 5796)$	15	$({\bf 46}, {\bf 161}, {\bf 391}, {\bf 897}, {\bf 2093}, {\bf 5796})$
$A^{(5)}$	7	$ \begin{aligned} \mathfrak{T}_1\colon (106, 0, 0, 53, 901, 3233, 954, 53, 0, 0, \ldots) \\ \mathfrak{T}_2\colon (0, 0, 0, 0, 0, 0, 106, 265, 106, 636, 689, 477, \\ 583, 371, 1325, 2915, 5830, 9964) \end{aligned} $	14	$({\bf 53},{\bf 0},{\bf 0},{\bf 0},{\bf 0},{\bf 53},{\bf 106},{\bf 583},{\bf 1484},{\bf 3922},{\bf 9964})$

the maximum score is adjoined to the measurement matrix, the termatiko sets in RMV(LIST, r) are removed from LIST, and the scores are re-calculated for the updated LIST and measurement matrix. The procedure is continued until LIST is empty or all scores are zero (which means that no more termatiko sets can be removed).

VI. NUMERICAL RESULTS

In this section, we present numerical results for different specific measurement matrices and also for ensembles of measurement matrices, as well as simulation results of IPA performance.

A. Termatiko Distance for Specific Matrices

For all considered matrices we first find all stopping sets of size less than some threshold using the algorithm from [18], [19]. Then, we exhaustively search for termatiko sets as subsets of these stopping sets according to Heuristic 1 (see Section III-E). The results are tabulated in Table II for five different measurement matrices, denoted by $A^{(1)}$, $A^{(2)}$, $A^{(3)}$, $A^{(4)}$, and $A^{(5)}$, respectively. Due to the heuristic nature of the approach, the estimated termatiko distance is a true upper bound on the actual termatiko distance, while the estimated multiplicities are true lower bounds on the actual multiplicities. Measurement matrix $A^{(1)}$ is the 33×121 parity-check matrix H(11,3) of the array-based LDPC code $\mathcal{C}(11,3)$ of columnweight 3 and row-weight 11 described in Section IV-A, $A^{(2)}$ is the parity-check matrix of the (155, 64) Tanner code from [27], $A^{(3)}$ is taken from the IEEE802.16e standard (it is the parity-check matrix of a rate-3/4, length-1824 LDPC code; using base model matrix A and the alternative construction, see [18, Eq. (1)]), $A^{(4)}$ is a 276 \times 552 parity-check matrix of an irregular LDPC code, while $A^{(5)}$ is a 159×265 parity-check matrix of a (3,5)-regular LDPC code built from arrays of permutation matrices from Latin squares. For the matrix $A^{(1)}$, we have also compared the results with an exact enumeration of all termatiko sets of size at most 5 obtained by an exhaustive search. When considering all stopping sets of size at most 11,

Heuristic 1 finds the exact multiplicities for sizes 3 and 4, but it underestimates the number of termatiko sets of size 5 by about 7.5% (the missing ones are subsets of stopping sets of size 12 to 14), which indicates that higher order terms (for all tabulated matrices) are likely strict lower bounds on the exact multiplicities. As can be seen from the table, for all matrices except $A^{(3)}$, the estimated termatiko distance is about half the stopping distance. Also, the smallest-size termatiko sets all correspond to termatiko sets with all measurement nodes in N connected to both T and S (cf. Theorem 2).

B. Termatiko Distance for Protograph-Based Matrix Ensembles

Now, consider the protograph-based (3, 6)-regular LDPC code ensemble defined by the protomatrix H = (3,3). We randomly generated 200 parity-check matrices from this ensemble using a lifting factor of 100 (the two nonzero entries in the protomatrix are replaced by 100×100 binary matrices of row-weight 3 in which all right-shifts of the first row (picked at random) occur in some order). For each lifted matrix, we first found all stopping sets of size at most 16 using the algorithm from [18], [19]. Then, the termatiko distance was estimated for each matrix using Heuristic 1. The results are depicted in Fig. 18 as a function of the code index (the blue curve shows the minimum distance d_{\min} , the red curve shows the minimum size of a noncodeword stopping set, denoted by \tilde{s}_{\min} , while the green curve shows the estimated termatiko distance \hat{h}_{\min}). The average d_{\min} , s_{\min} , and \hat{h}_{\min} (over the 200 matrices) are 6.84, 5.92, and 3.90, respectively.⁹ We repeated a similar experiment using a lifting factor of 200 in which case the average d_{\min} , s_{\min} , and \hat{h}_{\min} (again over 200 randomly generated matrices) became 9.21, 7.75, and 5.80, respectively.

Next, we repeat the same calculations for 200 randomly generated parity-check matrices from the protograph-based (4,8)-regular LDPC code ensemble. For each parity-check matrix, we considered all stopping sets of size up to 14. For

⁹Note that here 5.92 is the average stopping distance, and not the average size of the smallest noncodeword stopping sets.

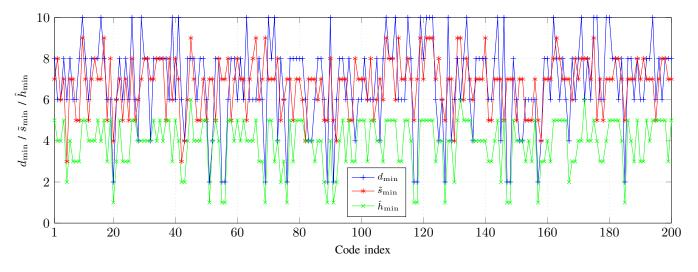


Fig. 18. Minimum distance d_{\min} , minimum size of a noncodeword stopping set \tilde{s}_{\min} , and estimated termatiko distance \hat{h}_{\min} versus code index for randomly generated binary measurement matrices from a protograph-based (3, 6)-regular LDPC code ensemble.

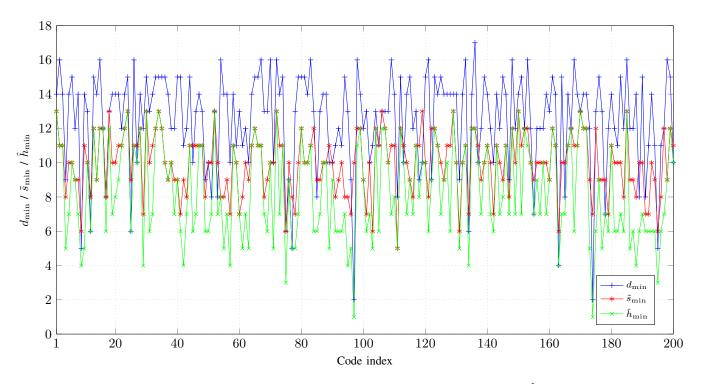


Fig. 19. Minimum distance d_{\min} , minimum size of a noncodeword stopping set \tilde{s}_{\min} , and estimated termatiko distance \hat{h}_{\min} versus code index for randomly generated binary measurement matrices from a protograph-based (4, 8)-regular LDPC code ensemble.

some matrices, the minimum distances of the corresponding codes were larger than 14, thus we calculated them separately. Fig. 19 presents the results of the calculations. The average d_{\min} , s_{\min} , and \hat{h}_{\min} are 12.53, 9.75, and 8.41, respectively.

C. Performance of Algorithm 2

In order to see how Algorithm 2 performs, we applied it to the stopping sets of size at most 14 for the protographbased matrices described in the Section VI-B, both (3, 6) and (4, 8)-regular matrices.

Table III shows the average number of stopping sets of size w, for w = 1, 2, ..., 14 for the 200 randomly generated (3, 6)-

regular matrices (the numbers are exact). It also presents the fraction of the matrices that have stopping sets of size w. In particular, all the 200 matrices have stopping sets of size w = 13 and w = 14. For a fixed w, we also considered the total multiset of all stopping sets from all the matrices together and calculated the fraction of them that are splittable in their corresponding matrix. The last column of Table III displays these numbers. Next, we built the total multiset of all splittable stopping sets from all the matrices together and repeatedly ran Algorithm 2 to estimate the average success probability across the multiset. The resulting frequencies are depicted in Fig. 20. The aforementioned calculations were repeated for the

TABLE III Stopping sets (incl. codewords) distribution over 200 Randomly generated matrices from the protograph-based (3, 6)-regular LDPC code ensemble. Numbers are exact.

w	average number of size- w stopping sets	fraction of codes having size-w stopping sets	fraction of size- w stopping sets allowing a (T, S) -split
1	0.000	0.000	-
2	0.080	0.075	1.000
3	0.010	0.010	0.000
4	0.150	0.125	0.267
5	0.320	0.215	0.094
6	1.350	0.485	0.222
7	5.365	0.690	0.070
8	10.860	0.925	0.174
9	33.695	0.995	0.083
10	105.935	1.000	0.099
11	298.085	1.000	0.079
12	953.220	1.000	0.082
13	3029.230	1.000	0.070
14	9887.395	1.000	0.076

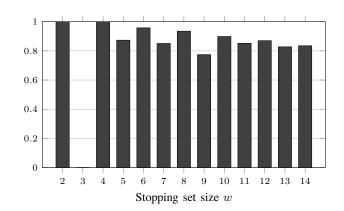


Fig. 20. Average success rate of Algorithm 2 on stopping sets that allow a (T, S)-split for the 200 randomly generated matrices from the protographbased (3, 6)-regular LDPC code ensemble. Note that there were no splittable stopping sets of size w = 3.

200 randomly generated (4, 8)-regular matrices. The results are presented in Table IV and Fig. 21.

D. Adding Redundant Rows

To illustrate the efficiency of the heuristic algorithm from Section V in removing small-size termatiko sets, we chose three out of the 200 (3, 6)-regular matrices (with a lifting factor of 100) in Section VI-B as example matrices. More precisely, the matrices with indices 20, 72, and 172, denoted by $A_{PG}^{(20)}$, $A_{PG}^{(72)}$, and $A_{PG}^{(172)}$, respectively, were selected. These matrices were chosen to demonstrate different behavior patterns. As a side note, we remark that the Tanner graphs of the matrices $A_{PG}^{(20)}$, $A_{PG}^{(72)}$, and $A_{PG}^{(172)}$ have 126, 22, and 13 cycles of length 4, respectively (cf. Theorem 5). However, both $A_{PG}^{(72)}$ and $A_{PG}^{(172)}$ have a termatiko distance of at least 3. Therefore, the requirement in Theorem 5 to have no cycles of length 4 is sufficient but not necessary.

For all three matrices we applied the algorithm from Section V in order to remove termatiko sets by adding redundant rows. The algorithm added 30 redundant rows to $A_{\rm PG}^{(20)}$, 55 rows to $A_{\rm PG}^{(72)}$, and 68 rows to $A_{\rm PG}^{(172)}$. Due to computing limitations, we were able to tackle only a limited number

TABLE IV Stopping sets (incl. codewords) distribution over 200 Randomly generated matrices from the protograph-based (4, 8)-regular LDPC code ensemble. Numbers are exact.

w	average number of size- w stopping sets	fraction of codes having size-w stopping sets	fraction of size- w stopping sets allowing a (T, S) -split	
1	0.000	0.000	-	
2	0.010	0.010	1.000	
3	0.000	0.000	-	
4	0.125	0.005	0.000	
5	0.210	0.020	0.000	
6	0.295	0.045	0.051	
7	0.185	0.085	0.243	
8	3.415	0.190	0.013	
9	4.720	0.335	0.010	
10	20.525	0.545	0.014	
11	70.705	0.720	0.012	
12	305.780	0.910	0.029	
13	827.665	1.000	0.064	
14	2219.780	1.000	0.128	

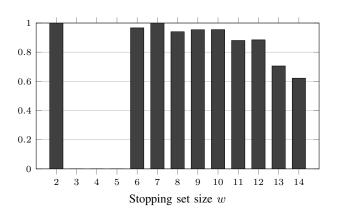


Fig. 21. Average success rate of Algorithm 2 on stopping sets that allow a (T, S)-split for the 200 randomly generated matrices from the protographbased (4, 8)-regular LDPC code ensemble. Note that there were no splittable stopping sets of sizes w = 3, 4, 5.

of termatiko sets. $A_{PG}^{(20)}$ originally had the highest numbers of termatiko sets, and because of that we only processed all termatiko sets of size up to 5 (including). For $A_{PG}^{(72)}$, we processed all termatiko sets of size up to 7, and for $A_{PG}^{(172)}$ sizes up to 8 were considered. Accordingly, we will occasionally denote the extended matrices by $A_{EPG}^{(20)}$, $A_{EPG}^{(72)}$, and $A_{EPG^{(8)}}^{(172)}$. The numbers of termatiko sets decreased for all matrices. Moreover, for $A_{PG}^{(72)}$ and $A_{PG}^{(172)}$ we were also able to increase their termatiko distances. Table V shows the estimated termatiko set size spectra (initial part) for the original and extended matrices.

In order to see how changes in the termatiko set size spectra influence performance under the IPA, simulations were performed to estimate the frame-error rate (FER), i.e., the probability of failing to recover the original signal correctly for different values of its Hamming weight w. The results are presented in Fig. 22(a). The three matrices $A_{PG}^{(20)}$, $A_{PG}^{(72)}$, and $A_{PG}^{(172)}$ represent different behavior after adding redundant rows. $A_{PG}^{(20)}$ is intrinsically bad and cannot be fixed as illustrated in Fig. 23. In particular, since both v_{19} and v_{130} are connected to { c_{13}, c_{30}, c_{88} } only, their values cannot be recovered. The reason being that if $v_{19} = \alpha$, $v_{130} = \beta$, and

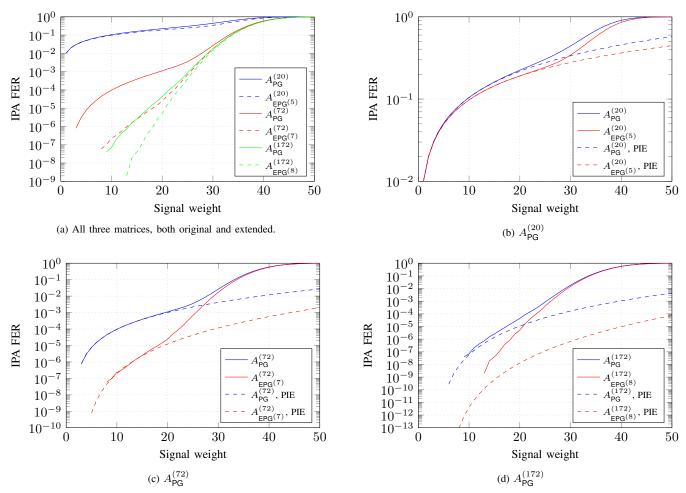


Fig. 22. FER performance of the IPA versus the weight of the signal vector for several protograph-based measurement matrices.

TABLE VESTIMATED TERMATIKO SET SIZE SPECTRA (INITIAL PART) FOR THREE
PROTOGRAPH-BASED MATRICES FROM FIG. 18 BEFORE AND AFTER
ADDING REDUNDANT ROWS. NUMBERS IN ANGLE BRACKETS STAND FOR
TERMATIKO DISTANCE h_{min} , SIZE OF THE SMALLEST NONCODEWORD
DSTOPPING SET \tilde{s}_{min} , AND MINIMUM DISTANCE d_{min} , RESPECTIVELY, FOR
THE ORIGINAL NONEXTENDED MEASUREMENT MATRICES. NUMBERS IN
BOLD ARE EXACT. WE TRIED TO "REMOVE" TERMATIKO SETS OF SIZE UP
TO ℓ (INCLUDING).

	$A_{\rm PG}^{(20)}\langle 1,4,2\rangle$		$A_{\rm PG}^{(72)}\langle 3,7,10\rangle$		$A_{PG}^{(172)}\langle 6,8,6\rangle$	
w	original $(\ell = 0)$	extended $(\ell = 5)$	original $(\ell = 0)$	extended $(\ell = 7)$	original $(\ell = 0)$	extended $(\ell = 8)$
1	2	2	0	0	0	0
2	4	1	0	0	0	0
3	11	0	1	0	0	0
4	82	0	3	0	0	0
5	837	16	19	2	0	0
6	7860	265	83	0	23	0
7	84059	5214	794	0	263	0
8	670146	61519	5204	98	1780	5
9	1885358	182366	6904	109	2134	10

 $\alpha + \beta > 0$, each of c_{13}, c_{30}, c_{88} keeps only the sum $\alpha + \beta$, and there are infinitely many solutions for α and β . It is worth noting that this is not a failure of the IPA, since strictly speaking information has just been lost in the compression process (even an optimal recovery algorithm would fail here).

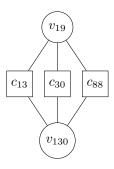


Fig. 23. $\{v_{19}\}$ and $\{v_{130}\}$ are both size-1 termatiko sets in $A_{PG}^{(20)}$.

On the other hand, both $A_{\mathsf{EPG}^{(72)}}^{(72)}$ and $A_{\mathsf{EPG}^{(8)}}^{(172)}$ have increased termatiko distance (compared to $A_{\mathsf{PG}}^{(72)}$ and $A_{\mathsf{PG}}^{(172)}$, respectively), and show a significant improvement in the sparse region which shows the importance of designing measurement matrices with a high termatiko distance.

To better understand the curves, we also added lower bounds based on the principle of inclusion-exclusion. The following is a well-known result (see, e.g., [28, p. 55]).

Lemma 3 (Principle of Inclusion-Exclusion (PIE)). Assume that A_1, A_2, \ldots, A_M are some arbitrary events and $\mathbb{P}\{\cdot\}$ is a

probability measure. Then

$$\mathbb{P}\left\{\bigcup_{i=1}^{M} \mathcal{A}_{i}\right\} = \sum_{k=1}^{M} (-1)^{k-1} \left(\sum_{\substack{I \subset [M] \\ |I|=k}} \mathbb{P}\left\{\bigcap_{i \in I} \mathcal{A}_{i}\right\}\right).$$

More precisely, we take into consideration only the 30-50 smallest termatiko sets of a matrix, and then build a theoretical curve as if the matrix would contain only these termatiko sets and hence reconstruction fails if and only if the support of a signal contains any of these 30-50 termatiko sets as a subset.

Assume that the termatiko sets of the matrix are T_1, T_2, \ldots , and let \mathcal{A}_i denote the event that a weight-w subset of [n]chosen uniformly at random is a superset of T_i . We remark that if $T_i \subset T_j$, then $\mathcal{A}_i \supset \mathcal{A}_j$ and $\mathcal{A}_i \cup \mathcal{A}_j = \mathcal{A}_i$. Therefore, if we include T_i into the list of consideration, then there is no point to also include T_j . This pre-filtering can save computation time, as many termatiko sets are in fact subsets of others. Next, we consider only M termatiko sets which we denote by T_1, T_2, \ldots, T_M . Note that it is not required that the chosen termatiko sets are the M smallest; any M termatiko sets can be chosen and the result below will still be a correct lower bound. However, in our simulations, we took the M smallest ones, for some M. This is also because we are particularly interested in a negative effect of the smallest termatiko sets.

With the aforementioned notation, the true FER is lowerbounded as

$$\begin{aligned} \mathsf{FER}(w) &= \mathbb{P}\left\{\bigcup_{i} \mathcal{A}_{i}\right\} \geq \mathbb{P}\left\{\bigcup_{i=1}^{M} \mathcal{A}_{i}\right\} \\ & \stackrel{\text{PIE}}{=} \sum_{k=1}^{M} (-1)^{k-1} \left(\sum_{\substack{I \subset [M] \\ |I| = k}} \mathbb{P}\left\{\bigcap_{i \in I} \mathcal{A}_{i}\right\}\right) \\ & = \frac{1}{\binom{n}{w}} \sum_{k=1}^{M} (-1)^{k-1} \left(\sum_{\substack{I \subset [M] \\ |I| = k}} \binom{n - \left|\bigcup_{i \in I} T_{i}\right|}{w - \left|\bigcup_{i \in I} T_{i}\right|}\right) \right), \end{aligned}$$

where $\binom{a}{b}$ denotes the binomial coefficient of a over b and by convention $\binom{a}{b} = 0$ if b < 0.

If the number of terms in the sum above becomes too large, we can use the truncated lower bound

$$\mathsf{FER}(w) \ge \frac{1}{\binom{n}{w}} \sum_{k=1}^{2L} (-1)^{k-1} \left(\sum_{\substack{I \subset [M] \\ |I| = k}} \binom{n - \left|\bigcup_{i \in I} T_i\right|}{w - \left|\bigcup_{i \in I} T_i\right|} \right) \right)$$

for some 2L < M (the so-called Bonferroni inequality). This truncated expression becomes equal to the full inclusionexclusion formula for weight w if $|\bigcup_{i \in I} T_i| > w$ for all $I \subset [M]$, |I| > 2L. This simple fact allows to calculate better FER lower bounds for sparse signals faster. FER curves together with lower bounds are depicted in Figs. 22(b) to 22(d).

Finally, we remark that the performance of the IPA and its comparison with other algorithms for efficient reconstruction of sparse signals have been investigated in [5] (see Figs. 4 and 8), and we refer the interested reader to that work for such results.

VII. CONCLUSION

In this work, we have analyzed the failing patterns of the IPA by introducing the concept of termatiko sets. We have shown that the IPA fails to fully recover a nonnegative real signal $x \in \mathbb{R}^n_{>0}$ if and only if the support of x contains a nonempty termatiko set. Two heuristics to locate smallsize termatiko sets were presented and analyzed. Furthermore, a lower bound on the termatiko distance of column-regular binary measurement matrices with no 4-cycles was derived. For the special case of measurement matrices equal to the parity-check matrices of array LDPC codes an upper bound on the termatiko distance equal to half of the best known upper bound on the minimum distance was given for columnweight at most 7. For column-weight 3 codes it was shown that the exact termatiko distance is 3 and an explicit formula for the multiplicity was provided. Adding redundant rows to the measurement matrix to improve IPA performance was considered as well, and an algorithm to efficiently search for such rows was outlined. The influence of small-size termatiko sets on IPA performance was illustrated through simulations and several numerical results for both specific and protographbased ensembles of measurement matrices were presented, showing that having a termatiko distance strictly smaller than the stopping distance is not uncommon. In some cases, the termatiko distance can be as low as half the stopping distance. Thus, a measurement matrix (for the IPA) should be designed to avoid small-size termatiko sets, which is considered as future work.

APPENDIX PROOF OF THEOREM 6

To prove Theorem 6, we need the following lemma.

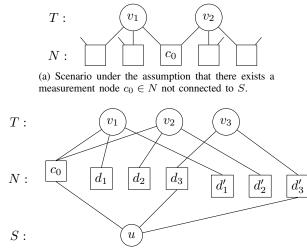
Lemma 4. Assume $T = \{v_1, v_2, v_3\}$ is a termatiko set of size 3 in H(q, 3). Define N and S analogously to Theorem 2. Then, $S \neq \emptyset$, and for each $c \in N$, it holds that $|\mathcal{N}_T(c)| = 1$ and $|\mathcal{N}_S(c)| > 0$.

Proof: Assume first that some $c_0 \in N$ is not connected to S (including the case $S = \emptyset$). Then, from Theorem 2, c_0 is connected to T at least twice (w.l.o.g. let v_1 and v_2 be these two variable nodes) and for any $c \in \mathcal{N}(v_1) \cup \mathcal{N}(v_2)$ (including $c = c_0$) it holds that $|\mathcal{N}_T(c)| \ge 2$. See Fig. 24(a) for illustration. As any two variable nodes share not more than one measurement node, we have $\mathcal{N}(v_1) \cap \mathcal{N}(v_2) = \{c_0\}$. Therefore, since $|\mathcal{N}(v_1)| = |\mathcal{N}(v_2)| = 3$, we have $|\mathcal{N}(v_1) \cup \mathcal{N}(v_2)| = 5$. Now, count number of edges between T and N. On one hand, it is $|\mathcal{N}(v_1)| + |\mathcal{N}(v_2)| + |\mathcal{N}(v_3)| = 3 + 3 + 3 =$ 9. On the other hand, it is not less than

$$\sum_{\mathcal{N}(v_1)\cup\mathcal{N}(v_2)} |\mathcal{N}_T(c)| \ge 2 |\mathcal{N}(v_1)\cup\mathcal{N}(v_2)| = 10.$$

This contradiction shows that $S \neq \emptyset$ and that each $c \in N$ is connected to both T and S.

 $c \in$



(b) Scenario under the assumption that there exists a measurement node $c_0 \in N$ connected to T twice. Measurement nodes are grouped according to the three different strips as $\{c_0\}$, $\{d_1, d_2, d_2\}$, and $\{d'_1, d'_2, d'_3\}$.

Fig. 24. Illustration for Lemma 4.

Now, we prove that each $c \in N$ is connected to T only once. Again, assume to the contrary that some $c_0 \in N$ is connected to T at least twice, w.l.o.g. to v_1 and v_2 , and let $u \in S$ be connected to c_0 (as we have just shown, such a u exists). Recall that $\mathcal{N}(u) \subset N$ by definition of S from Theorem 2. Since v_1 and v_2 are both connected to c_0 , they do not share any other measurement node. Also, recall that each variable node is connected to three measurement nodes, each from a different strip. Hence, v_1 and v_2 are connected to different measurement nodes $d_1, d_2 \in N$ in another strip (different from the strip of c_0), and also to two different measurement nodes $d'_1, d'_2 \in N$ in the remaining strip. See Fig. 24(b) for illustration. Now, ucannot be connected to any of d_1, d_2, d'_1, d'_2 as it already shares one measurement node with each of v_1 and v_2 . Therefore, there exists a measurement node $d_3 \in \mathcal{N}(u)$ in the same strip that contains d_1 and d_2 . However, d_3 should be also connected to T. Thus, the only possibility left is that d_3 is connected to v_3 . The same argument can be used for the strip that contains d'_1 and d'_2 ; it contains a node d'_3 , and d'_3 is connected to both u and v_3 . We have a contradiction, as u and v_3 share two different measurement nodes (meaning that there should exist a cycle of length 4 in the corresponding Tanner graph). Therefore, every $c \in N$ is connected to T exactly once.

From Lemma 4 it follows that |N| = 9 and that v_1, v_2, v_3 do not share any measurement nodes.

Now, we turn to the proof of Theorem 6. From Theorem 5 we know that $h_{\min} \geq 3$; thus, we only need to prove the multiplicity result. Assume we have a termatiko set $T = \{v_1, v_2, v_2\}$, and denote $\mathcal{N}(v_1) = \{c_{11}, c_{21}, c_{31}\}$, where c_{11}, c_{21}, c_{31} belong to the first, second, and third strip, respectively. Analogously, denote $\mathcal{N}(v_2) = \{c_{12}, c_{22}, c_{32}\}$ and $\mathcal{N}(v_3) = \{c_{13}, c_{23}, c_{33}\}$. As shown above, $|N| = |\{c_{11}, \ldots, c_{33}\}| = 9$ (all these measurement nodes are different). As usual, we define the set S as in Theorem 2.

In order not to share any two (or more) measurement nodes with any of v_1, v_2, v_3 , each $u \in S$ should be connected to $c_{1\pi_1}, c_{2\pi_2}$, and $c_{3\pi_3}$, where $\boldsymbol{\pi} = \boldsymbol{\pi}^{(u)} = (\pi_1, \pi_2, \pi_3)$ is

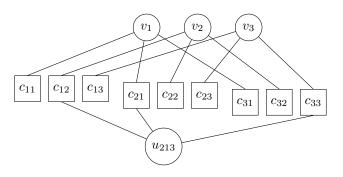


Fig. 25. Illustration for the proof of Theorem 6 for $\pi = (2, 1, 3)$ and hence u_{213} . Vertices $c_{11}, c_{12}, \ldots, c_{33}$ are grouped according to the three different strips.

some permutation of $\{1, 2, 3\}$. Thus, we will denote candidates for the set S as $u_{\pi_1\pi_2\pi_3}$. In other words, $\mathcal{N}(u_{\pi_1\pi_2\pi_3}) = \{c_{1\pi_1}, c_{2\pi_2}, c_{3\pi_3}\}$, from which it follows that there are 6 candidates for S and $|S| \leq 6$. Turn to Fig. 25 for illustration.

Also, as each $c_{xy} \in N$ (for all $x, y \in \{1, 2, 3\}$) should be connected to S, S should include some u_{π} with $\pi_x = y$. For example, c_{11} should be connected to S, and thus either u_{123} or u_{132} (or both) should be present in S.

Now, by applying the corresponding automorphism, we can set $v_1 = (0,0)$ and $v_2 = (2,j)$ for some $j \in \mathbb{F}_q$.¹⁰ With this notation, the support matrix of T becomes

$$\begin{bmatrix} 0 & 2 & \cdot \\ 0 & 2+j & \cdot \\ 0 & 2+2j & \cdot \end{bmatrix},$$

where the dots stand for entries which are currently unknown.

For the remainder of the proof, we exhaustively check all the cases and sub-cases, based on the assumption that some $u_{\pi_1\pi_2\pi_3} \in S$. As we noted before, since c_{11} should be connected to S, either u_{123} or u_{132} (or both) should be in S.

First, assume that u₁₂₃ ∈ S, which means that c₁₁, c₂₂, and c₃₃ are connected to the same variable node (u₁₂₃), and thus the corresponding values in the support matrix will form an arithmetic progression. More precisely, the values {0, 2 + j, ·} should form an arithmetic progression, and we immediately obtain the support matrix

$$\begin{bmatrix} 0 & 2 & \cdot \\ 0 & 2+j & \cdot \\ 0 & 2+2j & 4+2j \end{bmatrix}.$$

Further, c_{12} should also be connected to S, and thus either u_{213} or u_{231} (or both) should be in S.

Assuming that u₂₁₃ ∈ S, we get that c₁₂, c₂₁, and c₃₃ should be connected to the same variable node u₂₁₃ ∈ S, and hence the values {2,0,4+2j} should form an arithmetic progression. From this we get that 4 + 2j = -2 and then j = -3. The updated support matrix is

$$\begin{bmatrix} 0 & 2 & \cdot \\ 0 & -1 & \cdot \\ 0 & -4 & -2 \end{bmatrix}$$

¹⁰Note that we have chosen the integer 2 to make further numbers look "prettier", although any nonzero value from \mathbb{F}_q would work here.

 Assuming that u₂₃₁ ∈ S, we get that {2, ·, 0} should form an arithmetic progression and then we can replace · by 1. However, the values in the column of any support matrix should also form an arithmetic progression. Hence, the support matrix becomes

$$\begin{bmatrix} 0 & 2 & -2-2j \\ 0 & 2+j & 1 \\ 0 & 2+2j & 4+2j \end{bmatrix}.$$

Other sub-cases are omitted for brevity.

On the other hand, if we assume u₁₃₂ ∈ S, then the values corresponding to c₁₁, c₂₃, and c₃₂ (i.e., {0, ·, 2 + 2j}) should form an arithmetic progression. From this we immediately obtain the updated support matrix

$$\begin{bmatrix} 0 & 2 & \cdot \\ 0 & 2+j & 1+j \\ 0 & 2+2j & \cdot \end{bmatrix}.$$

Again, we omit further sub-cases for brevity.

The different cases can be represented as nodes in a search tree (see Fig. 26). Note that the branches in the tree are not mutually exclusive; but they cover all cases. This means that the same termatiko set can be obtained more than once. The two cases marked in bold in Fig. 26 are general cases. Moreover, by setting j = 0 or j = -3, we can obtain other particular cases (these relations are shown by dotted arrows). Note that branching stops at these general cases, as even these general forms already ensure that $\{v_1, v_2, v_3\}$ is a valid termatiko set. Other branches need to go one level deeper. Since the set of equations

$$\begin{cases} -2 - 2j = 4 + 2j, \\ 1 = 1 + j, \\ 4 + 2j = -2 \end{cases}$$

do not have a solution for $q \ge 5$, these two general cases do not intersect. However, we still need to check that the three columns are different in each of these two cases. The corresponding requirement for the first bold case is

$$\begin{cases} 0 \neq 2+j, \\ 0 \neq 2+2j, \\ 0 \neq -2-2j, \\ 0 \neq 4+2j, \\ 2 \neq -2-2j, \\ 2+j \neq 1, \end{cases} \Leftrightarrow \begin{cases} j \neq -2, \\ j \neq -1. \\ j \neq -1. \end{cases}$$

For the second bold case we get the requirement

$$\begin{cases} 0 \neq 2 + j, \\ 0 \neq 2 + 2j, \\ 0 \neq 4 + 2j, \\ 0 \neq 1 + j, \\ 2 \neq 4 + 2j, \\ 2 + 2j \neq -2, \end{cases} \Leftrightarrow \begin{cases} j \neq -2, \\ j \neq -1, \\ j \neq -1, \end{cases}$$

Therefore, in total there are q-2 choices for j in each of the cases. This means that there are exactly 2(q-2) termatiko

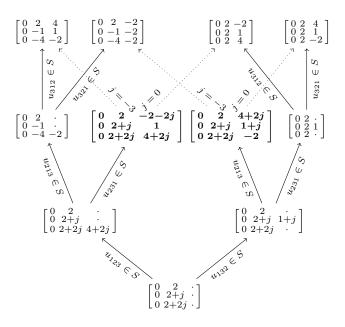


Fig. 26. Different cases for the proof of Theorem 6. Dotted arrows show special cases for particular values of the variable j.

sets with fixed $v_1 = (0,0)$ and $v_2 = (2,\cdot)$. Any other termatiko set of size 3 in H(q, 3) can be obtained by applying an automorphism (there are $q^2(q-1)$ such automorphisms). However, in this manner, we count each termatiko set 3! = 6times. Thus, the total number of distinct size-3 termatiko sets in H(q, 3) is $q^2(q-1)(q-2)/3$.

REFERENCES

- E. J. Candes and T. Tao, "Near-optimal signal recovery from random projections: Universal encoding strategies?" *IEEE Trans. Inf. Theory*, vol. 52, no. 12, pp. 5406–5425, Dec. 2006.
- [2] —, "Decoding by linear programming," *IEEE Trans. Inf. Theory*, vol. 51, no. 12, pp. 4203–4215, Dec. 2005.
- [3] D. L. Donoho, "Compressed sensing," *IEEE Trans. Inf. Theory*, vol. 52, no. 4, pp. 1289–1306, Apr. 2006.
- [4] F. Zhang and H. D. Pfister, "Verification decoding of high-rate LDPC codes with applications in compressed sensing," *IEEE Trans. Inf. Theory*, vol. 58, no. 8, pp. 5042–5058, Aug. 2012.
- [5] V. Ravanmehr, L. Danjean, B. Vasić, and D. Declercq, "Interval-passing algorithm for non-negative measurement matrices: Performance and reconstruction analysis," *IEEE J. Emerging Sel. Topics Circuits Systems*, vol. 2, no. 3, pp. 424–432, Sep. 2012.
- [6] V. Chandar, D. Shah, and G. W. Wornell, "A simple message-passing algorithm for compressed sensing," in *Proc. IEEE Int. Symp. Inf. Theory* (*ISIT*), Austin, TX, USA, Jun. 2010, pp. 1968–1972.
- [7] S. Sarvotham, D. Baron, and R. G. Baraniuk, "Sudocodes fast measurement and reconstruction of sparse signals," in *Proc. IEEE Int. Symp. Inf. Theory (ISIT)*, Seattle, WA, USA, Jul. 2006, pp. 2804– 2808.
- [8] H. V. Pham, W. Dai, and O. Milenkovic, "Sublinear compressive sensing reconstruction via belief propagation decoding," in *Proc. IEEE Int. Symp. Inf. Theory (ISIT)*, Seoul, Korea, Jun./Jul. 2009, pp. 674–678.
- [9] D. L. Donoho, A. Javanmard, and A. Montanari, "Informationtheoretically optimal compressed sensing via spatial coupling and approximate message passing," *IEEE Trans. Inf. Theory*, vol. 59, no. 11, pp. 7434–7464, Nov. 2013.
- [10] D. L. Donoho, A. Maleki, and A. Montanari, "Message-passing algorithms for compressed sensing," *Proceedings Nat. Acad. Sci.*, vol. 106, no. 45, pp. 18914–18919, Nov. 2009.
- [11] X. Wu and Z. Yang, "Verification-based interval-passing algorithm for compressed sensing," *IEEE Signal Processing Lett.*, vol. 20, no. 10, pp. 933–936, Oct. 2013.

- [12] Y. Lu, A. Montanari, B. Prabhakar, S. Dharmapurikar, and A. Kabbani, "Counter braids: A novel counter architecture for per-flow measurement," in *Proc. Int. Conf. Meas. Modeling Comput. Syst. (SIGMET-RICS)*, Annapolis, MD, USA, Jun. 2008, pp. 121–132.
- [13] E. Rosnes and A. Graell i Amat, "Asymptotic analysis and spatial coupling of counter braids," *IEEE Trans. Inf. Theory*, vol. 64, no. 11, pp. 7242–7263, Nov. 2018.
- [14] J. L. Fan, "Array codes as low-density parity-check codes," in *Proc. 2nd Int. Symp. Turbo Codes & Rel. Topics (ISTC)*, Brest, France, Sep. 2000, pp. 543–546.
- [15] D. L. Donoho, "For most large underdetermined systems of linear equations the minimal ℓ₁-norm solution is also the sparsest solution," *Commun. Pure Appl. Math.*, vol. 59, no. 6, pp. 797–829, Jun. 2006.
- [16] B. K. Natarajan, "Sparse approximate solutions to linear systems," SIAM J. Comput., vol. 24, no. 2, pp. 227–234, Apr. 1995.
- [17] C. Di, D. Proietti, I. E. Telatar, T. J. Richardson, and R. L. Urbanke, "Finite-length analysis of low-density parity-check codes on the binary erasure channel," *IEEE Trans. Inf. Theory*, vol. 48, no. 6, pp. 1570–1579, Jun. 2002.
- [18] E. Rosnes, Ø. Ytrehus, M. A. Ambroze, and M. Tomlinson, "Addendum to "An efficient algorithm to find all small-size stopping sets of lowdensity parity-check matrices"," *IEEE Trans. Inf. Theory*, vol. 58, no. 1, pp. 164–171, Jan. 2012.
- [19] E. Rosnes and Ø. Ytrehus, "An efficient algorithm to find all small-size stopping sets of low-density parity-check matrices," *IEEE Trans. Inf. Theory*, vol. 55, no. 9, pp. 4167–4178, Sep. 2009.

- [20] K. Yang and T. Helleseth, "On the minimum distance of array codes as LDPC codes," *IEEE Trans. Inf. Theory*, vol. 49, no. 12, pp. 3268–3271, Dec. 2003.
- [21] H. Liu, L. Ma, and J. Chen, "On the number of minimum stopping sets and minimum codewords of array LDPC codes," *IEEE Commun. Lett.*, vol. 14, no. 7, pp. 670–672, Jul. 2010.
- [22] T. Mittelholzer, "Efficient encoding and minimum distance bounds of Reed-Solomon-type array codes," in *Proc. IEEE Int. Symp. Inf. Theory* (*ISIT*), Lausanne, Switzerland, Jun./Jul. 2002, p. 282.
- [23] K. Sugiyama and Y. Kaji, "On the minimum weight of simple fulllength array LDPC codes," *IEICE Trans. Fundam. Electron., Commun. Comput. Sci.*, vol. E91-A, no. 6, pp. 1502–1508, Jun. 2008.
- [24] E. Rosnes, M. A. Ambroze, and M. Tomlinson, "On the minimum/stopping distance of array low-density parity-check codes," *IEEE Trans. Inf. Theory*, vol. 60, no. 9, pp. 5204–5214, Sep. 2014.
- [25] M. Schwartz and A. Vardy, "On the stopping distance and the stopping redundancy of codes," *IEEE Trans. Inf. Theory*, vol. 52, no. 3, pp. 922– 932, Mar. 2006.
- [26] J. Feldman, M. J. Wainwright, and D. R. Karger, "Using linear programming to decode binary linear codes," *IEEE Trans. Inf. Theory*, vol. 51, no. 3, pp. 954–972, Mar. 2005.
- [27] R. M. Tanner, D. Sridhara, and T. Fuja, "A class of group-structured LDPC codes," in *Proc. Int. Symp. Commun. Theory Appl. (ISCTA)*, Ambleside, U.K., Jul. 2001.
- [28] D. P. Bertsekas and J. N. Tsitsiklis, *Introduction to Probability*, 2nd ed. Belmont, MA, USA: Athena Scientific, 2008.