Yuan Zhang and Tong Zhou[†]

Abstract—This paper studies structural controllability for a networked dynamic system (NDS), in which each subsystem may have different dynamics, and unknown parameters may exist both in subsystem dynamics and in subsystem interconnections. In addition, subsystem parameters are parameterized by a linear fractional transformation (LFT). It is proven that controllability keeps to be a generic property for this kind of NDSs. Some necessary and sufficient conditions are then established respectively for them to be structurally controllable, to have a fixed uncontrollable mode, and to have a parameter dependent uncontrollable mode, under the condition that each subsystem interconnection link can take a weight independently. These conditions are scalable, and in their verifications, all arithmetic calculations are performed separately on each subsystem. In addition, these conditions also reveal influences on NDS controllability from subsystem input-output relations, subsystem uncontrollable modes and subsystem interconnection topology. Based on these observations, the problem of selecting the minimal number of subsystem interconnection links is studied under the requirement of constructing a structurally controllable NDS. A heuristic method is derived with some provable approximation bounds and a low computational complexity.

Index Terms—Structural controllability, networked system, LFT, matroid intersection, topology design.

I. INTRODUCTION

Controllability and observability are now relatively classic concepts in system analysis and synthesis, which are closely related to stabilization, existence of an optimal control, convergence of state estimators and some other fundamental issues [34], [13], [24]. The past two decades have seen a renewed research interest in controllability and observability with the emergence of complex networks, such as biological transduction networks [18], power networks [26] and social networks [18], [25]. Recent applications of controllability and observability include controlling a biological network using as less inputs as possible [18], attack detection in cyber-physical systems [26], achieving consensus in multi-agent systems [2], distributed control of power generation networks [25], etc.

Apart from the extensively adopted concept of controllability proposed by Kalman [13], structural controllability proposed by Lin [17] is also widely utilized in which each entry of system matrices is either fixed to be zero or allowed to take an arbitrary real value. A system with this kind of system matrices is called a structured system, and is said to be weakly structurally controllable, which is sometimes called structurally controllable, if there exists one numerical realization such that the associated system is controllable. A closely related concept is strong structural controllability [22], which requires that each numerical realization corresponds to a controllable system. While these two concepts significantly differ from each other in their engineering motivations, there do not exist great differences in applying them to an actual engineering problem, noting that controllability is a generic system property, which means that, structural controllability of a structured system guarantees that all its numerical realizations, except for a set of zero Lebesgue measure in the associated parameter space, correspond to a controllable system [10]. A prominent characteristic of structural controllability is that its criteria often have a clear graphical interpretation, which explicitly reveals information flows in a dynamic system, and can usually be easily verified graphically [10], [18], [8]. Recently, structural controllability has also been extended to some nonlinear systems, for example, the driftless bilinear systems [29].

When controllability of a networked dynamic system (NDS) is to be investigated, some challenging issues arise due to nodal dynamics and high dimensions of its global system matrices [9], [35]. Recall that when a criterion for a lumped plant is applied to an NDS with a high dimensional state vector, numerical instability and/or computational prohibitiveness may emerge. Owing to efforts from many researchers, various graphical criteria for (structural) controllability have been obtained [18], [8], [2], [10]. These criteria, mainly focusing on an NDS with each of its subsystems being modelled as a first order differential equation, give many intuitive and useful insights on how the topology influences performances of an NDS. For example, it is shown in [9, 18] that the minimum number of driver nodes needed to make a network controllable is closely related to its degree distribution, in case that the number of self-loops is negligible compared to the network size. Recently, extensive attentions have been moved to controllability of a compositional networked system in which each subsystem may have high order dynamics. For example, controllability is discussed for a network-of-network system via Cartesian product in [4]. In [35-37], a general NDS model is adopted in which each subsystem can have different dynamics and the subsystem interconnection is arbitrary.

On the other hand, various results have been reported in which more general parameter interdependencies are adopted than those of the structured system model. More precisely, a linear parametrization is adopted in [6] which assumes that each entry of system matrices is an affine function of some free parameters. A so called "matrix net" which is a generalization of matrix pencil, is used in [1]. In [21], the author introduces a concept called "mixed matrix", where the nonzero entry of a matrix could be either a fixed constant or a free parameter, and uses matroid to study structural controllability under some assumptions. Recent related works include graphical interpretations of the conditions of [6] in [16], and leader selection for structured descriptor systems in [5]. The obtained results, which are often expressed through algebraic operations, however, are in general not computationally efficient for a large-scale NDS. Besides, parameter interdependencies adopted in these investigations are not general enough to describe all actual plants, noting that entries in system matrices are usually rational functions of the parameters that govern its movements [10], [24], which include parameters directly describing a physical process, a chemical process or a biological process, such as mass, temperature, concentration of a chemical element, etc. All these parameters are called a

This work was supported in part by the NNSFC under Grant 61733008 and 61573209. (Corresponding author: Tong Zhou.)[†]

Zhou Department Yuan Zhang and Tong are with the of University, Beijing, 100084, P. R. China. Automation, Tsinghua (Email: zhangyuan14@mails.tsinghua.edu.cn, tzhou@mail.tsinghua.edu.cn.)

first principle parameter in this paper for brevity. An appropriate framework for describing matrices with rational function entries appears to be the linear fractional transformation (LFT) widely adopted in robust control theory [34].

In this paper, we investigate structural controllability of an NDS in which each subsystem can have high-order and heterogeneous dynamics, and unknown parameters are allowed to exist in both subsystem dynamics and in subsystem interconnections. We adopt an LFT to model subsystem parameter interdependencies, which enables describing a large class of plants whose unknown entries in system matrices are rational functions of the plant first principle parameters, and contains many other descriptions, such as the linear parametrization adopted in [6] and [30] as a special case. At first, necessary and sufficient conditions are established for structural controllability of an LFT parameterized plant under a diagonalization assumption. These results are obtained by characterizing the existences of a parameter dependent uncontrollable mode and a fixed uncontrollable mode, based on structure analysis of the associated transfer function matrices (TFMs) and the matroid theory. Compared to the results reported in [6], [1], [30] and [20], the adopted model is more general in describing relations between system matrices of a plant and its first principle parameters, and it has been made clear that the obtained conditions can be verified in polynomial time. Under the condition that each subsystem interconnection link can take a weight independently, some necessary and sufficient conditions are then derived for the NDS to be structurally controllable. These conditions can be verified efficiently, and the associated arithmetic operations are within each individual subsystem while the associated graphical operations are on the network topology, which makes them scalable and therefore attractive for largescale NDSs. Moreover, these conditions explicitly illustrate how subsystem dynamics and subsystem interconnection topology, jointly influence controllability of an NDS. Furthermore, based on them, we consider the problem of designing a subsystem interaction topology that minimizes the number of interconnection links under structural controllability restriction. This problem is shown to be NP-hard, and a two-stage algorithm is suggested to approximate it with some provable sub-optimality guarantees. Additionally, we discuss the general computational complexity and hardness of structural controllability verification problems with more complicated parameter interdependencies.

The rest of this paper is organized as follows. Section II provides problem statements and some preliminary results. Genericity is established in Section III for the controllability of an NDS with LFT parameterized subsystems. Necessary and sufficient conditions for structural controllability of LFT parameterized plants are presented in Section IV. These conditions are extended to NDSs in Section V taking their parameter structure into account. Section VI investigates designs of a minimal subsystem interaction topology to guarantee structural controllability for an NDS, while an illustrative example are given in Section VII. Finally, Section VIII concludes this paper. Two appendices are included to provide some technical details.

Notations. Given two matrices
$$M = \begin{bmatrix} M_{11} & M_{12} \\ M_{21} & M_{22} \end{bmatrix}$$
 and P with ompatible dimensions, if $I - M_{22}P$ is invertible, a lower LFT

compatible dimensions, if $I - M_{22}P$ is invertible, a lower LFT is defined as $F_l(M, P) = M_{11} + M_{12}P(I - M_{22}P)^{-1}M_{21}$. By diag $\{X_i|_{i=1}^N\}$ we denote the block diagonal matrix with its *i*-th diagonal block being X_i , while $\operatorname{col}\{X_i|_{i=1}^N\}$ the matrix stacked by $X_i|_{i=1}^N$ with its *i*-th row block being X_i . Denote by $F(\lambda)$ the field of all rational functions of λ with real coefficients, and $F(\lambda)^{n_1 \times n_2}$ the set of all $n_1 \times n_2$ matrices with every entry in $F(\lambda)$. $\sigma(A)$ denotes the set of eigenvalues of a square matrix A. \mathbb{R} , \mathbb{C} , \mathbb{Z} and \mathbb{N} denote the set of real, complex, integral and non-negative integral numbers, respectively. Given $n \in \mathbb{N}$, define $[n] = \{1, 2, ..., n\}$. For an $n_1 \times n_2$ matrix M, M_{ij} or $[M]_{ij}$ denotes its (i, j)-th entry, and for $J_1 \subseteq [n_1]$ and $J_2 \subseteq [n_2]$, M_{J_1,J_2} denotes the submatrix of M formed by rows indexed by J_1 and columns indexed by J_2 , while M_{J_2} the submatrix of Mformed by columns indexed by J_2 . By $\{0, *\}^{n_1 \times n_2}$ we denote an $n_1 \times n_2$ structured matrix, where * denotes the entries which can take real values independently. By $||M||_0$ we denote the number of nonzero entries in a matrix M. Throughout this paper, a set of variables S is said to be algebraically independent, if S do not satisfy any non-trivial polynomial equation with its coefficients in \mathbb{R} .

II. PROBLEM STATEMENT AND PRELIMINARIES

A. A Model for NDSs and Problem Statement

In an actual NDS, it is often the case that its subsystems have high orders and heterogeneous dynamics. To describe dynamics of these NDSs, it appears convenient to utilize the spatially interconnected system model adopted in [15], [35–37], in which an NDS Σ is constituted of N subsystems, and the dynamics of its *i*-th subsystem Σ_i is described by

$$\begin{bmatrix} \dot{x}_{i}(t) \\ z_{i}(t) \\ y_{i}(t) \end{bmatrix} = \begin{cases} \begin{bmatrix} A_{xx0}^{(i)} & A_{xv0}^{(i)} & B_{xu0}^{(i)} \\ A_{zx0}^{(i)} & A_{zv0}^{(i)} & B_{zu0}^{(i)} \\ C_{yx0}^{(i)} & C_{yv0}^{(i)} & D_{yu0}^{(i)} \end{bmatrix} + \begin{bmatrix} E_{1}^{(i)} \\ E_{2}^{(i)} \\ E_{3}^{(i)} \end{bmatrix} P^{(i)} \times \\ (I - H^{(i)}P^{(i)})^{-1} \begin{bmatrix} F_{1}^{(i)} & F_{2}^{(i)} & F_{3}^{(i)} \end{bmatrix} \end{bmatrix} \begin{bmatrix} x_{i}(t) \\ v_{i}(t) \\ u_{i}(t) \end{bmatrix}$$
(1)

where t represents the temporal variable, $x_i(t) \in \mathbb{R}^{m_{xi}}$ is the state vector, $u_i(t) \in \mathbb{R}^{m_{ui}}$ is the external input vector, $y_i(t) \in \mathbb{R}^{m_{yi}}$ is the external output vector, $v_i(t)$ and $z_i(t)$ are respectively the signal received from other subsystems and the signal sent to other subsystems, which are called the internal input and output vectors respectively, and whose dimensions can be greater than one.

In the above model, the system matrices of the *i*-th subsystem Σ_i are parameterized by a matrix $P^{(i)}$, which is constituted from the unknown first principle parameters of this subsystem. Moreover, $E_j^{(i)}$, $F_j^{(i)}$ and $H^{(i)}$, j = 1, 2, 3, are adopted to represent some known constant matrices that reflect how a first principle parameter influences the subsystem matrices. The matrices with a subscript "0" represent the ingredient of the system matrices that does not vary with its first principle parameters. This forms an LFT parametrization widely adopted in robust control theory [34], and is able to describe system matrices which depend on its first principle parameters in a rational function way.

In addition, interactions among subsystems are described by

$$v(t) = \Phi z(t), \tag{2}$$

where $v(t) = \operatorname{col}\{v_i(t)|_{i=1}^N\}$, $z(t) = \operatorname{col}\{z_i(t)|_{i=1}^N\}$. We call Φ the subsystem connection matrix (SCM), which describes the interconnection topology among subsystems. In actual networks, due to communication noises, inaccuracies of parameters describing the interaction channels or variations of spatial distances among subsystems, etc., the weights of the interconnection links may sometimes be hard to know exactly. Hence, while Φ is time-invariant, it is assumed that only the zero-nonzero patterns of Φ are known, that is, the positions of its elements that are fixed to be zero and those that are not constantly equal to zero. A fixed zero element in the SCM Φ means that the associated internal output of a subsystem does not directly affect another associated subsystem, while an element whose value is not constantly equal

to zero means the contrary. In other words, the SCM Φ actually reflects the geometric structure of an NDS. With a little abuse of terminology, an element of the SCM Φ not fixed to be zero is also called a first principle parameter of the NDS in this paper. An NDS with the above dynamics is illustrated by Fig. 1(a).

To illustrate the application significance of the NDS model, consider a mechanical system described in Fig. 2 which consists of N subsystems constituted from a vehicle, a damper and a spring. Obviously, the dynamics of each subsystem is determined by the mass of the vehicle, the constants of the springs and the dampers connected to it, in a rational function manner. Direct algebraic operations show that the system matrices of each subsystem in this plant can have the LFT form described by (1), and dynamics of the whole system can be written as (1)-(2). The details are omitted due to their straightforwardness.

The following assumption is adopted throughout this paper.

Assumption 1: The NDS Σ , as well as each of its subsystem Σ_i , $i \in [N]$, are well-posed for almost all feasible values of its first principle parameters.

The above assumption means that for each external input series $\operatorname{col}\{u_i(t)|_{i=1}^N\}$, both the system states $\operatorname{col}\{x_i(t)|_{i=1}^N\}$ and the external outputs $\operatorname{col}\{y_i(t)|_{i=1}^N\}$ are uniquely determined for almost each Φ and each $P^{(i)}$, $i \in [N]$, having the corresponding prescribed structures. Under this assumption, the main problem discussed in this paper is stated as follows.

Problem 1: Assume that all the nonzero entries of $P^{(1)}, ..., P^{(N)}$ and Φ are algebraically independent and time invariant, and except $P^{(i)}$, all the other values of the system matrices are prescribed for each subsystem Σ_i of the NDS Σ , $i \in [N]$. Verify whether or not the NDS Σ is structurally controllable. That is, whether or not there exist at least one feasible value respectively for Φ and each $P^{(i)}$ for $i \in [N]$ with their prescribed structures, such that the corresponding NDS (1)-(2) is controllable.

In the next section, it is shown that if the NDS (1)-(2) is structurally controllable, then for almost all feasible realizations of $P^{(i)}|_{i=1}^N$ and Φ , the corresponding NDS is controllable.

Remark 1: As mentioned earlier, LFT parametrization is capable of describing almost all rational function matrices [34]. It is worthwhile to mention that we restrict our attentions in this paper to the situation in which each first principle parameter appears only once in $P^{(i)}$, which can be directly extended to the case in which each first principle parameter has a rank-one coefficient matrix. This adoption is due to the following considerations. First, as discussed in Appendix A, the rank-one case is currently the most possible case for structural controllability verification that one can find deterministic algorithms with a polynomial time complexity or a sub-exponential time complexity. Second, a large class of traditional actual plants, which may be regarded as a subsystem of an NDS, satisfy this rank-one setting. These plants include many mechanical systems, electrical systems, as well as fluid systems [24], [34]. The assumption that all nonzero entries of Φ are algebraically independent might be helpful, under some situations, in understanding the role of subsystem interconnection topology in controllability of NDSs.

Remark 2: Various parametrizations have been proposed to describe system parameter interdependencies, e.g., the linear parametrization [6], [30], the matrix net [1] and the mixed matrix descriptions [21]. It can be directly validated that these descriptions are special cases of the LFT parametrization $F_l([M_{ij}]_{i,j=1,2}, P)$ by setting $M_{22} \equiv 0$ and specifying the frequencies that the free parameters in P appear. It is, however, worthwhile to emphasize that a nonzero M_{22} is crucial and usually inevitable for enabling representation of rational functions

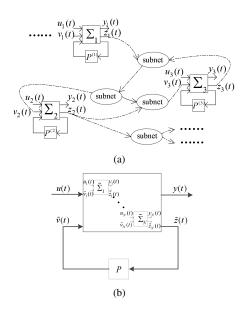


Fig. 1. (a): an illustrative example of the NDS Σ ; (b): an equivalent LFT scheme of the NDS Σ .

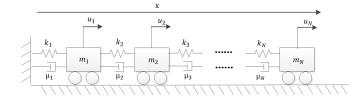


Fig. 2. A vehicle-damper-spring chain system.

by an LFT parametrization.

B. An Equivalent LFT Representation of the NDS

To investigate structural controllability of the NDS described by (1)-(2), its dynamics is rewritten as another LFT in which all first principle parameters in the model are included in one matrix.

For this purpose, two auxiliary internal input and output vectors are constructed for the *i*-th subsystem of the NDS (1)-(2), which are denoted respectively by $v_i^+(t)$ and $z_i^+(t)$, and defined as

$$z_i^+(t) = [F_1^{(i)} \ F_2^{(i)} \ F_3^{(i)}] \mathbf{col} \{x_i(t), v_i(t), u_i(t)\} + H^{(i)} v_i^+(t),$$

$$v_i^+(t) = P^{(i)} z_i^+(t).$$
(3)

Let $\tilde{z}_i(t) = \operatorname{col}\{z_i(t), z_i^+(t)\}, \tilde{v}_i(t) = \operatorname{col}\{v_i(t), v_i^+(t)\}$. Denote the dimensions of $\tilde{v}_i(t)$ and $\tilde{z}_i(t)$ respectively by m_{vi} and m_{zi} . Then it can be straightforwardly shown that, when the matrix $I - H^{(i)}P^{(i)}$ is invertible, the dynamics of Subsystem Σ_i can be equivalently expressed by (3) and the following equation

$$\begin{bmatrix} \dot{x}_i(t) \\ \tilde{z}_i(t) \\ y_i(t) \end{bmatrix} = \begin{bmatrix} A_{xx}^{(i)} & A_{xv}^{(i)} & B_{xu}^{(i)} \\ A_{zx}^{(i)} & A_{zv}^{(i)} & B_{zu}^{(i)} \\ C_{yx}^{(i)} & C_{yv}^{(i)} & D_{yu}^{(i)} \end{bmatrix} \begin{bmatrix} x_i(t) \\ \tilde{v}_i(t) \\ u_i(t) \end{bmatrix}$$
(4)

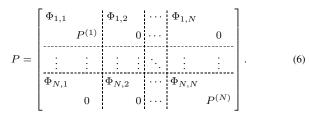
in which

$$\begin{split} A_{xx}^{(i)} &= A_{xx0}^{(i)}, \quad A_{xv}^{(i)} = \begin{bmatrix} A_{xv0}^{(i)} & E_1^{(i)} \end{bmatrix}, \quad A_{zx}^{(i)} = \begin{bmatrix} A_{zx0}^{(i)} \\ F_1^{(i)} \end{bmatrix}, \\ A_{zv}^{(i)} &= \begin{bmatrix} A_{zv0}^{(i)} & E_2^{(i)} \\ F_2^{(i)} & H^{(i)} \end{bmatrix}, \quad B_{xu}^{(i)} = B_{xu0}^{(i)}, \quad B_{zu}^{(i)} = \begin{bmatrix} B_{zu0}^{(i)} \\ F_3^{(i)} \end{bmatrix}, \\ C_{yx}^{(i)} &= C_{yx0}^{(i)}, \quad C_{yv}^{(i)} = \begin{bmatrix} C_{yv0}^{(i)} & E_3^{(i)} \end{bmatrix}, \quad D_{yu}^{(i)} = D_{yu0}^{(i)}. \end{split}$$

Partition the SCM Φ according to the dimensions of the vectors $v_i(t)$ and $z_j(t)$, $1 \le i, j \le N$, and let $\Phi_{i,j}$ denote the (i, j)-th block of Φ . Moreover, define vectors $\tilde{v}(t)$ and $\tilde{z}(t)$ respectively as $\tilde{v}(t) = \operatorname{col}{\{\tilde{v}_i(t)|_{i=1}^N\}}$ and $\tilde{z}(t) = \operatorname{col}{\{\tilde{z}_i(t)|_{i=1}^N\}}$. Then the relation between $\tilde{v}(t)$ and $\tilde{z}(t)$ can be expressed as

in which





Equations (4)-(5) give an equivalent description for the inputoutput relations of the NDS Σ , which is illustrated by Fig. 1(b). In the following, the system described by (4) is called the augmented system of Subsystem Σ_i , and is denoted by $\tilde{\Sigma}_i$. It can be seen that the NDS (4)-(5) has the same subsystem interaction structure as that of the original NDS (1)-(2), except that some self-loops are introduced in (5).

Compared with (1)-(2) of [35], it is obvious that the system described by (4)-(5) has completely the same form as that discussed in [35]. This implies that results of [35] can be directly applied to controllability analysis of an NDS with LFT parameterized subsystems. For this application, define matrices $A_{\star\star}$ and $B_{\star\star}$ with $\star, \star = x, u, z$ or v respectively as $A_{\star\star} = \operatorname{diag} \{A_{\star\star}^{(i)}|_{i=1}^N\}$, $B_{\star\star} = \operatorname{diag} \{B_{\star\star}^{(i)}|_{i=1}^N\}$. Moreover, define $M_{\#} = \sum_{i=1}^N m_{\#i}$, with # = x, y, u, v and z. Then, a direct application of Theorem 1 in [35] leads to the following result, which gives a necessary and sufficient condition for the controllability of the NDS described by (1)-(2) with a fixed P.

Lemma 1 ([35]): Given a fixed P, assume that the associated NDS Σ (1)-(2), as well as each of its subsystems, is well-posed. Then this system is controllable, if and only if the following matrix valued polynomial (MVP) $M(\lambda)$ is of full row rank (FRR) for each $\lambda \in \mathbb{C}$,

$$M(\lambda) = \begin{bmatrix} \lambda I_{M_x} - A_{xx} & B_{xu} & -A_{xv}P \\ -A_{zx} & B_{zu} & I_{M_z} - A_{zv}P \end{bmatrix}.$$
 (7)

C. Some Preliminaries

In this subsection, we give some preliminaries required in our following derivations.

Lemma 2 ([11], Binet-Cauchy theorem): For an $n_1 \times n_2$ matrix M and an $n_2 \times n_1$ matrix N, $n_1 \le n_2$, it holds that

$$\det(MN) = \sum_{J \subseteq [n_2], |J|=n_1} \det M_J \det(N^{\mathsf{T}})_J$$

Lemma 3 ([11]): Let matrix $M = [M_1 \ M_2]$ and M_1^{\perp} be a basis of the left null space of M_1 , i.e., a matrix consisting of a collection of row vectors that are linearly independent and span the left null space of M_1 . Then, M is of FRR, if and only if $M_1^{\perp}M_2$ is of FRR.

A matroid is a structure that abstracts the notion of linear independence in vector spaces [21]. Given a finite set E and a family \mathcal{I} of subsets of E, the pair (E,\mathcal{I}) is a matroid if: $(1)\emptyset \in \mathcal{I}$; (2) if $\mathcal{I}_1 \in \mathcal{I}$ and $\mathcal{I}_2 \subseteq \mathcal{I}_1$, then $\mathcal{I}_2 \in \mathcal{I}$; (3) if $\mathcal{I}_1, \mathcal{I}_2 \in \mathcal{I}$ and $|\mathcal{I}_1| = |\mathcal{I}_2| + 1$, then there is some $x \in \mathcal{I}_1 \setminus \mathcal{I}_2$ satisfying $\mathcal{I}_2 \cup x \in \mathcal{I}$. In the above definition, E is called the ground set, and a member of \mathcal{I} is called an independent set. The rank of a matroid $\mathcal{M} = (E, \mathcal{I})$, denoted by $\rho(\mathcal{M})$, is defined as

the maximum cardinality of its independent sets. For a matrix F, a matroid can be defined as $\mathcal{M}(F) = (E, \mathcal{I})$, where E is the set of indices of columns of F, \mathcal{I} is the collection of indices of columns of F which are linearly independent, i.e., $\mathcal{I} = \{J \subseteq E : \operatorname{rank}(F_J) = |J|\}$. This matroid is sometimes called a linear matroid. Given two matroids \mathcal{M}_1 and \mathcal{M}_2 over the same ground set, the matroid intersection $\mathcal{M}_1 \cap \mathcal{M}_2$ is defined as the collection of all common independent sets of \mathcal{M}_1 and \mathcal{M}_2 . The cardinality of the largest independent set in $\mathcal{M}_1 \cap \mathcal{M}_2$, which is also denoted by $\rho(\mathcal{M}_1 \cap \mathcal{M}_2)$ for notation simplicity, can be determined in polynomial time [21]. For two matroids $\mathcal{M}_1 = (\mathcal{I}_1, E)$ and $\mathcal{M}_2 = (\mathcal{I}_2, E)$, the matroid union $\mathcal{M}_1 \cup \mathcal{M}_2$ is a matroid (\mathcal{I}_3, E) such that any $X \in \mathcal{I}_3$ can be expressed as $X = Y \cup Z$ with $Y \in \mathcal{I}_1$ and $Z \in \mathcal{I}_2$. Determining the rank of the union of two linear matroids can also be done in polynomial time.

A set function $f: 2^V \to \mathbb{R}$ is submodular if for all sets $S_1 \subseteq S_2 \subseteq V$ and any element $s \in V \setminus S_2$, it holds that $f(S_1 \bigcup \{s\}) - f(S_1) \ge f(S_2 \bigcup \{s\}) - f(S_2)$. This set function is nondecreasing if $f(S_2) \ge f(S_1)$ for all $S_1 \subseteq S_2 \subseteq V$. A well known fact is that the rank of a matrix is submodular, nondecreasing on any subset of its column vectors [21].

Given a directed graph (digraph) \mathbb{D} , let $V(\mathbb{D})$ be its vertex set, $E(\mathbb{D})$ its edge set. A path from a vertex $v_1 \in V(\mathbb{D})$ to a vertex $v_n \in V(\mathbb{D})$ is a sequence of edges $(v_1, v_2), (v_2, v_3), \dots, (v_{n-1}, v_n)$ with no repeated end vertices, which is denoted by $\{v_1 \rightarrow \cdots \rightarrow v_n\}$ v_n . If there is a path from v_1 to v_2 , we say that v_2 is reachable from v_1 . A path from a vertex to itself is called a cycle. Length of a path is the number of its edges. A matching M of a digraph \mathbb{D} is a set of edges such that any of its element does not share a common start or end vertex with another element. The size of a matching M is the number of edges contained in M. A digraph is strongly connected, if any two of its vertices are reachable from each other. A strongly connected component (SCC) of a digraph is a subgraph that is strongly connected, and is maximal in the sense that no other edges or vertices can be included without breaking the property of being strongly connected. A clique is an undirected graph such that any two of its vertices are adjacent.

Let $S \triangleq \{s_1, ..., s_p\}$ be a set of algebraically independent variables, and $G(\lambda; S)$ be a TFM whose entries are rational functions of λ with coefficients being polynomials of $s_i|_{i=1}^p$ over \mathbb{R} . The generic rank of the TFM $G(\lambda; S)$ is the maximum rank that $G(\lambda; S)$ can achieve as a function of both λ and $s_i|_{i=1}^p$. When $s_i|_{i=1}^p$ are fixed, $G(\lambda; S)$ is usually abbreviated as $G(\lambda)$, and the maximum rank that $G(\lambda)$ can achieve among all λ is sometimes called the normal rank of $G(\lambda)$ [34]. Zeros of a TFM have various definitions in the literature [13], [34]. In this paper, given a $n_1 \times n_2$ dimensional TFM $G(\lambda)$ with a full row normal rank (FRNR), i.e., its normal rank equals its number of rows, we say that $\lambda_0 \in \mathbb{C}$ is a zero of $G(\lambda)$, if $\operatorname{rank}(G(\lambda_0)) < n_1$. A TFM $G(\lambda; S)$ is said to have a zero depending on S, if it has a zero for arbitrarily fixed $s_i|_{i=1}^p$ in the corresponding parameter space, while the value of this zero is not independent of $s_i|_{i=1}^p$.

III. GENERICITY OF THE CONTROLLABILITY OF THE NDS

In this section, genericity is established for well-posedness and controllability of the NDS (1)-(2).

Using the symbols A_{xx} , A_{xv} , P, etc. defined in Section II-B, a lumped state-space representation can be obtained for the NDS (1)-(2), given as follows,

$$\dot{x}(t) = Ax(t) + Bu(t) \tag{8}$$

where $x(t) = \mathbf{col}\{x_i(t)|_{i=1}^N\}, u(t) = \mathbf{col}\{u_i(t)|_{i=1}^N\}$, and

$$[A \ B] = [A_{xx} \ B_{xu}] + A_{xv} P (I - A_{zv} P)^{-1} [A_{zx} \ B_{zu}]$$

= $F_l \left(\left[\frac{A_{xx} \ B_{xu} \ A_{xv}}{A_{zx} \ B_{zu} \ A_{zv}} \right], P \right),$ (9)

in which $F_l(\bullet, *)$ denotes the lower LFT operation defined in Section I. As can be seen, the lumped matrix $[A \ B]$ also has a form of LFT parametrization. This has been already observed in [35], and is a property of LFT expressions.

Let $s_1, ..., s_k$ be the first principle parameters of P in (6), and denote by $S = (s_1, ..., s_k)$. Obviously, k equals the number of nonzero entries in P. Let \mathbf{P} be the set of admissible matrices of P parameterized by S that make the NDS Σ well-posed, and $\mathbf{S} \subseteq \mathbb{R}^k$ the set of the corresponding admissible values of S. To clarify the dependence of matrices A and B on S in (9), in the following A and B are sometimes denoted by A(S) and B(S)respectively.

From the definition of well-posedness of a closed-loop system, it can be straightforwardly proven that the subsystem Σ_i is wellposed if and only if $\det(I-H^{(i)}P^{(i)}) \neq 0$, $i \in [N]$. Moreover, under the condition that each of its subsystems $\Sigma_i|_{i=1}^N$, is wellposed, the NDS Σ is well-posed if and only if $\det(I-A_{zv}P) \neq 0$. Hence, **S** is open and dense in \mathbb{R}^k . With these results, it can be further shown that if there is a particular P such that the NDS Σ and each of its subsystems $\Sigma_i|_{i=1}^N$, are well-posed, then for almost every P with the same structure, the corresponding system is also well-posed. The essential ideas behind the proofs are that both $\det(I-A_{zv}P)$ and $\det(I-H^{(i)}P^{(i)})$ are polynomials of the nonzero elements of P, whose values vary continuously with the system first principle parameters. The details are omitted due to their obviousness.

A property of a parameter dependent system is called generic, if this property holds almost everywhere in the parameter space [10]. Obviously, $s_i|_{i=1}^k = 0$ makes each subsystem Σ_i wellposed as well as the whole NDS. This implies that the NDS Σ is generically well-posed, irrespective of the fixed constants in (1).

The following proposition reveals the genericity of controllability of the LFT parameterized NDS (1)-(2).

Proposition 1: Controllability of the NDS (1)-(2) is a generic property.

Proof: Consider the lumped representation of the which is given by (8)-(9). NDS Σ (1)-(2), The controllability matrix of the system (8) is $\mathcal{C}(A(S), B(S)) = [B(S) \ A(S)B(S) \ \dots \ (A(S))^{M_x-1}B(S)]$. Suppose that there exists an $S_0 \in \mathbf{S}$ such that the pair $(A(S_0), B(S_0))$ is controllable. This means that there is at least one set of M_x linearly independent column vectors in $\mathcal{C}(A(S_0), B(S_0))$. Denote the matrix composed of these vectors by $\mathcal{C}(A(S_0), B(S_0))_J$, where $|J| = M_x$. It can be straightforwardly proven from (9) that there exists two polynomials d(S) and n(S) of the first principle parameters S such that $\det(\mathcal{C}(A(S), B(S))_J) = \frac{d(S)}{n(S)}$. Moreover, n(S) can be expressed as $n(S) \triangleq \det(I - A_{zv}P)^t$ for some $t \in \mathbb{N}$. As $\mathcal{C}(A(S_0), B(S_0))_J$ is invertible, it further means that the polynomial d(S) is not identically zero. Let $\bar{\mathbf{S}} = \{S \in \mathbf{S} : d(S) = 0\}$. Then, for any $S \in \mathbf{S} \setminus \bar{\mathbf{S}}$, the matrix $\mathcal{C}(A(S), B(S))_J$ is invertible and hence the pair (A(S), B(S))is controllable, so is the NDS Σ . Since the set \bar{S} has zero Lebesgue measure in **S**, Proposition 1 follows.

Noting that both parametric inaccuracies and parametric variations are unavoidable in actual systems. The above results imply that rather than numerical values of the first principle parameters in each subsystem and the SCM Φ , controllability of this NDS is mainly determined by how the system matrices are influenced by these parameters.

According to the well known PBH test, the matrix pair (A, B)in (8) is controllable if and only if the matrix $[A - \lambda I B]$ is of FRR at each $\lambda \in \mathbb{C}$. In addition, a complex number λ that makes $[A - \lambda I B]$ row rank deficient is called an uncontrollable mode [13]. As argued in [1, Lemma 6.2], [19, Lemma 2], [21], and from Lemma 1, if System (8)-(9) parameterized by the first principle parameters S is structurally uncontrollable (i.e., the associated system is uncontrollable for each fixed $S \in \mathbf{S}$), then the determinants of all the $(M_x + M_z) \times (M_x + M_z)$ dimensional submatrices of the MVP $M(\lambda)$ defined in (7), expressed as polynomials of $s_i|_{i=1}^k$ and λ , share a common divisor. Moreover, this common divisor, if expressed as a polynomial of λ , has at least one root for each fixed $S \in \mathbf{S}$, which can be called the uncontrollable mode of System (8)-(9) with respect to (w.r.t.) parameters S. Otherwise, this system is structurally controllable [21]. To further characterize structural uncontrollability, uncontrollable modes are divided throughout this paper into the classes of fixed uncontrollable modes and parameter-dependent uncontrollable modes.

Definition 1: A fixed uncontrollable mode (FUM) of the NDS (1)-(2) is a fixed $\lambda \in \mathbb{C}$ such that the matrix pair $[A(S) - \lambda I B(S)]$ is not of FRR for each fixed $S \in S$. In other words, an FUM is an uncontrollable mode of the NDS (1)-(2) that is independent of S.

Definition 2: A parameter dependent uncontrollable mode (PDUM) of the NDS (1)-(2) is an uncontrollable mode that is not independent of S; more precisely, it is an uncontrollable mode of the NDS (1)-(2) for each fixed $S \in \mathbf{S}$, and across $S \in \mathbf{S}$ the set of its values does not belong to any subset of \mathbb{C} with a finite cardinality.

The above definitions are similar to the notion fixed mode suggested in [33]. According to the continuous dependence of roots of a polynomial on its coefficients, the PDUMs must piecewise continuously depend on S. Note that, whether or not a univariate polynomial with coefficients being polynomials of $s_i|_{i=1}^k$ over \mathbb{R} has a root located in a fixed finite set of isolated complex values is a generic property in the parameter space of S [21]. It can be shown that the existence of either an FUM or a PDUM is a generic property of the LFT parameterized system (8)-(9), so is of the NDS (1)-(2) [10, Section 6]. In addition, let σ_f denote the set of FUMs of System (8)-(9). From Definition 1,

$$\sigma_f = \bigcap_{S \in \mathbf{S}} \{ \lambda \in \mathbb{C} : [A(S) - \lambda I \ B(S)] \text{ is not of FRR} \}.$$
(10)

Both FUM and PDUM play important roles in the following analysis about the structural controllability of the NDS Σ .

IV. STRUCTURAL CONTROLLABILITY OF LFT PARAMETERIZED PLANTS

In order to derive computationally feasible conditions for the structural controllability of the NDS described by (1)-(2), we at first establish a necessary and sufficient condition in this section for a general LFT parameterized matrix pair to be structurally controllable, that is, a matrix pair described by (9) in which the matrices A_{xx} , A_{xv} , A_{zx} , A_{zv} , B_{xu} and B_{zu} are no longer block diagonal. Compared with [6], [21] in which a linearly parameterized plant is adopted, the LFT parametrization adopted here is more natural in describing relations between system matrices of a plant and its first principle parameters and is able to represent a much wider class of plants. In addition, due to the existence of the inverse of the matrix $I - A_{zv}P$ in the parametrization, some mathematical challenges also arise.

For the sake of derivations, it is assumed that the matrices A and B in (9) have the dimensions of $n \times n$ and $n \times q$ respectively.

Moreover, the following assumption is adopted.¹ This assumption is eliminated in the next section for an NDS.

Assumption 2: $P = \text{diag}\{s_1, ..., s_k\}$, where the parameters $s_1, ..., s_k$ are algebraically independent.

A. Existence of PDUMs via TFM Analysis

This subsection is devoted to conditions of the existence of PDUMs via a structure analysis of some associated TFMs.

Define two TFMs respectively as

$$G_{zv}(\lambda) = A_{zx}(\lambda I - A_{xx})^{-1}A_{xv} + A_{zv},$$

$$G_{zu}(\lambda) = A_{zx}(\lambda I - A_{xx})^{-1}B_{xu} + B_{zu}.$$

With the above definitions, the following Lemma 4 transforms the existence of PDUMs into that of zeros of a TFM.

Lemma 4: The system (8)-(9) has a PDUM, if and only if the TFM $[G_{zv}(\lambda)P - I \quad G_{zu}(\lambda)]$ has a zero depending on S.

Proof: Note that when $\lambda \notin \sigma(A_{xx})$, $[A_{zx}(\lambda I - A_{xx})^{-1} I]$ is a basis of the left null space of $\operatorname{col}\{\lambda I - A_{xx}, -A_{zx}\}$. Then by Lemma 3, for a given $\lambda \notin \sigma(A_{xx})$, $M(\lambda)$ in (7) is of FRR, if and only if $[A_{zx}(\lambda I - A_{xx})^{-1} I] \begin{bmatrix} B_{xu} & -A_{xv}P \\ B_{zu} & I - A_{zv}P \end{bmatrix} = [G_{zu}(\lambda) I - G_{zv}(\lambda)P]$ is of FRR.

Let $\Lambda_c = \{\lambda \in \mathbb{C} : \lambda \notin \sigma(A_{xx})\}$. Then a λ belonging to Λ_c and varying with S is a zero of $M(\lambda)$ of (7), if and only if it is a zero of $[G_{zv}(\lambda)P - I \quad G_{zu}(\lambda)]$. Notice that the set $\sigma(A_{xx})$ consists of only some isolated elements which do not affect the piecewise continuous dependence of the zeros of $[G_{zv}(\lambda)P - I \quad G_{zu}(\lambda)]$ on S. Hence, $M(\lambda)$ has a zero depending on S, if and only if $[G_{zv}(\lambda)P - I \quad G_{zu}(\lambda)]$ has a zero depending on S. By Lemma 1, the result follows.

Recall that the TFMs $G_{zv}(\lambda)$ and $G_{zu}(\lambda)$ respectively have a dimension of $k \times k$ and a dimension of $k \times q$. Construct a diagraph $\mathbb{L} = (\mathcal{V}, \mathcal{E})$ associated with $[G_{zv}(\lambda) \ G_{zu}(\lambda)]$ as follows. Define the vertex set as $\mathcal{V} = \mathcal{U} \bigcup \mathcal{Z}$ with $\mathcal{U} = \{u_1, ..., u_q\}$ and $\mathcal{Z} = \{z_1, ..., z_k\}$, while the edge set as $\mathcal{E} = \mathcal{E}_{\mathcal{UZ}} \bigcup \mathcal{E}_{\mathcal{ZZ}}$ with $\mathcal{E}_{\mathcal{UZ}} = \{(u_i, z_j) : [G_{zu}(\lambda)]_{ji} \neq 0\}$, $\mathcal{E}_{\mathcal{ZZ}} = \{(z_i, z_j) : [G_{zv}(\lambda)]_{ji} \neq 0\}$. The digraph constructed in this way is called the auxiliary connection graph (ACG) associated with $[G_{zv}(\lambda) \ G_{zu}(\lambda)]$. A vertex in \mathbb{L} is input-reachable, if there exists a path from a vertex in \mathcal{U} that ends at it. To clarify the dependence of an edge in \mathbb{L} on the variable λ , edges of $\mathcal{E}_{\mathcal{ZZ}}$ are classified by the following definitions.

Definition 3: Given the ACG \mathbb{L} associated with $[G_{zv}(\lambda) \ G_{zu}(\lambda)]$, an edge $(z_i, z_j) \in \mathcal{E}_{ZZ}$ is a λ -edge, if $[G_{zv}(\lambda)]_{ji}$ does not take a value independent of the variable λ ; otherwise $(z_i, z_j) \in \mathcal{E}_{ZZ}$ is a constant-edge. A cycle of \mathbb{L} which contains at least one λ -edge is a λ -cycle. An input-unreachable λ -edge is a λ -edge such that neither its start vertex nor its end vertex is reachable from \mathcal{U} . An input-unreachable λ -cycle (resp. input-unreachable SCC) is a λ -cycle (resp. SCC) with each of its vertices being input-unreachable.

Based on the above definitions, the following proposition gives a graph theoretical necessary and sufficient condition for the existence of a PDUM of the system (8)-(9).

Proposition 2: Under Assumption 2, the system (8)-(9) has a PDUM, if and only if there exists an input-unreachable λ -cycle in the ACG \mathbb{L} .

Proposition 2 implies that, under Assumption 2, the existence of a PDUM is only related to the structure of $[G_{zv}(\lambda) \ G_{zu}(\lambda)]$ and whether or not an entry of $G_{zv}(\lambda)$ depends on the variable λ , while the interdependencies among different entries of $[G_{zv}(\lambda) \ G_{zu}(\lambda)]$ do not influence the obtained results.

To prove Proposition 2, the following Lemmas 5-8 are required, whose proofs are deferred to Appendix B. Lemma 5 is an auxiliary result needed in the proofs of Lemmas 6 and 7. Lemma 6 presents a relation between the existence of zeros of a class of TFMs and that of a λ -cycle, which is crucial in obtaining Proposition 2. Lemmas 7 and 8 reveal a relation between zeros of a class of TFMs and the input-reachability property of the associated ACG L.

Lemma 5: Given a digraph \mathbb{G} with a vertex set $V = \{1, ..., p\}$, $p \ge 2$, suppose that there are two distinct cycles C_1 and C_2 in \mathbb{G} having an equal length p. Then, $\forall e \in E(C_1)$, there exists a cycle in \mathbb{G} with length not exceeding p-1 that contains e.

Lemma 6: Under Assumption 2, let $\mathcal{J} = \{j_1, ..., j_{n_s}\} \subseteq \{1, ..., k\}$ and denote $(G_{zv}(\lambda))_{\mathcal{J},\mathcal{J}}$ by $G_{zv}^{\mathcal{J}}(\lambda)$, diag $\{s_{j_1}, ..., s_{j_{n_s}}\}$ by $P_{\mathcal{J}}$. Let $\mathbb{L}^{\mathcal{J}}$ be the subgraph of \mathbb{L} induced by vertices $\{z_{j_1}, ..., z_{j_{n_s}}\}$. Then, the TFM $G_{zv}^{\mathcal{J}}(\lambda)P_{\mathcal{J}} - I$ has a zero depending on parameters $s_{j_i}|_{i=1}^{n_s}$, if and only if $\mathbb{L}^{\mathcal{J}}$ has a λ -cycle.

Remark 3: From the proof of Lemma 6, it is clear that the necessity behind the introduction of λ -cycle is that, there are two types of nonzero entries in $G_{zv}(\lambda)$. As a result, the shortest cycle in the digraph $\mathbb{D}^{\mathcal{J}}$, which is defined in the proof of Lemma 6, does not necessarily correspond to a nonvanishing term depending on λ in det $(G_{zv}^{\mathcal{J}}(\lambda)P_{\mathcal{J}}-I)$.

Lemma 7: Under Assumption 2, if there does not exist an input-unreachable vertex $z \in \mathbb{Z}$ in the digraph \mathbb{L} associated with $[G_{zv}(\lambda) \ G_{zu}(\lambda)]$, then the obtained matrix after deleting any column from $[G_{zv}(\lambda)P - I \ G_{zu}(\lambda)]$ is of full row generic rank (FRGR, i.e., its generic rank equals its number of rows).

Lemma 8: Under Assumption 2, if the submatrix obtained by deleting any column from $[G_{zv}(\lambda)P - I \quad G_{zu}(\lambda)]$ is of FRGR, then $[G_{zv}(\lambda)P - I \quad G_{zu}(\lambda)]$ does not have a zero depending on S.

Proof of Proposition 2: To prove the if part, suppose that there is an input-unreachable λ -cycle in the digraph \mathbb{L} . Let the vertex set of this input-unreachable λ -cycle be $\mathcal{Z}_s \triangleq \{z_{j_1}, ..., z_{j_{n_s}}\} \subseteq \mathcal{Z}$. Moreover, define a set \mathcal{J} as $\mathcal{J} \triangleq \{j_1, ..., j_{n_s}\}$. Since \mathcal{Z}_s are unreachable from \mathcal{U} , it is clear that there exists a permutation matrix Q such that [10] $QG_{zv}(\lambda)Q^{\intercal} = \begin{bmatrix} G_{zv}^{\mathcal{J}}(\lambda) & 0\\ G_{zv}^{[21]}(\lambda) & G_{zv}^{[22]}(\lambda) \end{bmatrix}, QG_{zu}(\lambda) = \begin{bmatrix} 0 & 1\\ 0 & 1 \end{bmatrix}$

$$\begin{vmatrix} 0\\G_{zu}^{[2]}(\lambda) \end{vmatrix}$$
, and therefore

$$Q\begin{bmatrix} G_{zv}(\lambda)P - I & G_{zu}(\lambda)\end{bmatrix} \begin{bmatrix} Q^{\mathsf{T}} & 0\\ 0 & I \end{bmatrix} = \begin{bmatrix} G_{zv}^{\mathcal{J}}(\lambda)P_{\mathcal{J}} - I & 0 & 0\\ \hline G_{zv}^{[21]}(\lambda)P_{\mathcal{J}} & G_{zv}^{[22]}(\lambda)P_{[k]\setminus\mathcal{J}} - I & G_{zu}^{[2]}(\lambda) \end{bmatrix},$$
(11)

where $G_{zv}^{[21]}(\lambda) \in F(\lambda)^{(k-n_s) \times n_s}, G_{zv}^{[22]}(\lambda) \in F(\lambda)^{(k-n_s) \times (k-n_s)}, G_{zu}^{[2]}(\lambda) \in F(\lambda)^{(k-n_s) \times q}, G_{zv}^{\mathcal{J}}(\lambda)$ and $P_{\mathcal{J}}$ are defined in Lemma 6. By Lemma 6, $G_{zv}^{\mathcal{J}}(\lambda)P_{\mathcal{J}} - I$ has a zero depending on $s_{j_i}|_{i=1}^{n_s}$, so does $[G_{zv}(\lambda)P - I \quad G_{zu}(\lambda)]$ noting that according to (11) the associated ranks remain invariant. By Lemma 4, this means that the system (8)-(9) has a PDUM.

To prove the only if part, first assume that every vertex in \mathcal{Z} is input-reachable in \mathbb{L} . Then from Lemmas 7-8, we have that $[G_{zv}(\lambda)P - I \quad G_{zu}(\lambda)]$ does not have a zero depending on S. Now suppose that there is an input-unreachable vertex in \mathbb{L} , and denote the set of all input-unreachable vertices by $\overline{Z}_s \subseteq \mathcal{Z}$. Suppose that there does not exist a λ -cycle in the subgraph of

¹For an individual plant, in case that each first principle parameter has a rankone coefficient matrix in P, Assumption 2 can always be satisfied by introducing a transformation similar to (15) in Section V.

 \mathbb{L} induced by $\overline{\mathcal{Z}}_s$ (denoted by $\mathcal{L}^{\overline{\mathcal{Z}}_s}$). Following (11), there is a permutation matrix \overline{Q} such that

$$\bar{Q} \begin{bmatrix} G_{zv}(\lambda)P - I & G_{zu}(\lambda) \end{bmatrix} \begin{bmatrix} Q^{\mathsf{T}} & 0 \\ 0 & I \end{bmatrix} = \begin{bmatrix} \bar{G}_{zv}^{[11]}(\lambda)\bar{P}_1 - I & 0 & 0 \\ \hline \bar{G}_{zv}^{[21]}(\lambda)\bar{P}_1 & \bar{G}_{zv}^{[22]}(\lambda)\bar{P}_2 - I & \bar{G}_{zu}^{[2]}(\lambda) \end{bmatrix} , \qquad (12)$$

where $\bar{G}_{zv}^{[11]}(\lambda) \in F(\lambda)^{|\bar{Z}_s| \times |\bar{Z}_s|}$, $\bar{G}_{zv}^{[21]}(\lambda) \in F(\lambda)^{|Z \setminus \bar{Z}_s| \times |\bar{Z}_s|}$, $\bar{G}_{zv}^{[22]}(\lambda) \in F(\lambda)^{|Z \setminus \bar{Z}_s| \times |Z \setminus \bar{Z}_s|}$, $\bar{G}_{zu}^{[2]}(\lambda) \in F(\lambda)^{|Z \setminus \bar{Z}_s| \times q}$ and diag $\{\bar{P}_1, \bar{P}_2\} \triangleq \bar{Q}P\bar{Q}^{\intercal}$. Since there is not a λ -cycle in the digraph $\mathcal{L}^{\bar{Z}_s}$ associated with $\bar{G}_{zv}^{[11]}(\lambda)$, it can be obtained from Lemma 6 that $\bar{G}_{zv}^{[11]}(\lambda)\bar{P}_1 - I$ does not have a zero depending on S. Meanwhile, noting that $Z \setminus \bar{Z}_s$ is the set of all input-reachable vertices, Lemmas 7-8 imply that $[\bar{G}_{zv}^{[22]}(\lambda)\bar{P}_2 - I \quad \bar{G}_{zu}^{[2]}(\lambda)]$ does not have a zero depending on S. Notice that the right-hand side matrix of (12) has a block triangular structure. Hence, it does not have a zero depending on S either. This indicates the nonexistence of a PDUM in the original system (8)-(9) by Lemma 4.

B. Existence of FUMs

From the definition of an FUM, since $0 \in \mathbf{S}$, it suffices to see that the set of FUMs σ_f of System (8)-(9) satisfies $\sigma_f \subseteq \sigma(A_{xx})$.² Hence, the existence of an FUM is equivalent to that of a $\lambda_0 \in \sigma(A_{xx})$, such that $M(\lambda_0)$ in (7) is not of FRR for every $P \in \mathbf{P}$.

The following proposition presents an equivalent condition for the above statements in terms of matroid union.

Proposition 3: Under Assumption 2, the system (8)-(9) has an FUM, if and only if there exists a $\lambda_0 \in \sigma(A_{xx})$, so that $\rho(\mathcal{M}_1 \cup \mathcal{M}_2(\lambda_0)) < 2k + n$, in which matroids $\mathcal{M}_1 = \mathcal{M}([0_{k \times n} I_k I_k])$,

$$\mathcal{M}_{2}(\lambda_{0}) = \mathcal{M}\left(\begin{bmatrix}\lambda_{0}I - A_{xx} & B_{xu} & A_{xv}\\ -A_{zx} & B_{zu} & A_{zv}\\ 0 & 0 & I\end{bmatrix}^{\prime}\right)$$
Proof: Define on MVP $H(\lambda)$ as

Proof: Define an MVP $H(\lambda)$ as

$$H(\lambda) = \begin{bmatrix} \lambda I - A_{xx} & B_{xu} & A_{xv} & 0\\ -A_{zx} & B_{zu} & A_{zv} & I\\ 0 & 0 & I & P \end{bmatrix},$$
 (13)

where $P \in \mathbf{P}$. Using Schur complement [11], it can be validated that for any fixed $\lambda \in \mathbb{C}$ and P, $M(\lambda)$ in (7) is of FRR if and only if $H(\lambda)$ is of FRR. Now substitute $P = \operatorname{diag}\{s_i|_{i=1}^k\}$ into $H(\lambda_0)$. Note that

$$H(\lambda_{0})\begin{bmatrix} I_{n+q+k} & 0\\ 0 & \operatorname{diag}\{t_{i} \mid_{i=1}^{k}\} \end{bmatrix} = \begin{bmatrix} \lambda_{0}I - A_{xx} & B_{xu} & A_{xv} & 0\\ -A_{zx} & B_{zu} & A_{zv} & \operatorname{diag}\{t_{i} \mid_{i=1}^{k}\}\\ 0 & 0 & I & \operatorname{diag}\{t_{i}s_{i} \mid_{i=1}^{k}\} \end{bmatrix}$$
(14)

where auxiliary variables $t_1, ..., t_k$ are nonzero, and $\{t_1, ..., t_k, s_1, ..., s_k\}$ are algebraically independent. It suffices to see that the rank of $H(\lambda_0)$ equals that of the right-hand side of (14). Notice that $\{s_1, ..., s_k, s_1t_1, ..., s_kt_k\}$ are also algebraically

independent. Based on Theorem 4.2.3 of [21], for a matrix $F = \operatorname{col}\{Q, T\}$ where Q is a numerical matrix over \mathbb{C} and T is a structured matrix with its nonzero entries being algebraically independent, it holds that

$$\mathcal{M}(F) = \mathcal{M}(Q) \cup \mathcal{M}(T).$$

Using the above result on the transpose of the right-hand side matrix of (14), the required result follows from the fact that $\mathcal{M}([0, \operatorname{diag}\{t_i \mid_{i=1}^k\}, \operatorname{diag}\{t_{is_i} \mid_{i=1}^k]\}) = \mathcal{M}([0 \ I_k \ I_k]).$

Combining Propositions 2 and 3, we have the following theorem.

Theorem 1: Under Assumption 2, the LFT parameterized plant (8)-(9) is structurally controllable, if and only if the following two conditions hold simultaneously.

(i) There is no input-unreachable λ -cycle in the ACG L;

(ii) For each $\lambda_0 \in \sigma(A_{xx})$, $\rho(\mathcal{M}_1 \cup \mathcal{M}_2(\lambda_0)) = 2k + n$.

Proof: From Propositions 2 and 3, the necessity is obvious. For sufficiency, the simultaneous satisfaction of Conditions (i) and (ii) implies that the plant (8)-(9) cannot be structurally uncontrollable. In other words, it is structurally controllable.

Checking whether an ACG \mathbb{L} associated with a given system has an input-unreachable λ -cycle can be done efficiently using SCC decompositions with a complexity of $O(|V(\mathbb{L})| + |E(\mathbb{L})|)$ [32], which is briefly as follows:

(1) Do SCC decompositions on \mathbb{L} , and find all the inputunreachable SCCs;

(2) If there is a λ -edge in at least one input-unreachable SCC, there will be an input-unreachable λ -cycle in \mathbb{L} . Otherwise there will be none.

The rationale of the above procedure lies in that, all vertices of a λ -cycle must belong to the same SCC, as they are reachable from each other. Besides, if there is a λ -edge in an SCC, then a λ -cycle exists, noting that the start and end vertices of this λ -edge are mutually reachable. The matroid union condition (ii) of Theorem 1 enables efficient verification with a polynomial time complexity.

In addition, Theorem 1 provides some other information for a structurally uncontrollable system. Particularly, if a plant has a PDUM, there must exist some uncontrollable modes that depend on the first principle parameters associated with the shortest inputunreachable λ -cycle in the ACG \mathbb{L} , which is indicated in the proof of Lemma 6. Moreover, any λ_0 that fails to satisfy Condition (ii) of Theorem 1 is an FUM of the plant.

Remark 4: A necessary and sufficient condition of structural controllability for a linear parameterized plant was first given in [6]. The condition there has exponential time complexity, and was derived from the decentralized stabilization theory [7], which cannot be directly extended to LFT parameterized plants due to the existence of the matrix inverse $(I - A_{zv}P)^{-1}$. The descriptor system approach of [20] is under the nondimensionality assumption defined therein, which introduces some restrictions on the fixed nonzero constants of the associated matrices. Our derivations for the LFT parameterized plant are mainly based on structure analysis of the associated TFMs, and do not impose any assumptions on the associated constant matrices. A concept " λ cycle" is introduced, which is important in establishing Theorem 1. Moreover, these results have some physical interpretations when applied to an NDS as shown in the next section. It is worthwhile to mention that the approach suggested here is also capable of handling some situations beyond the rank-one case. Due to space considerations, these extensions are not discussed here.

²This inclusion relation is still valid even when the first principle parameters $s_i|_{i=1}^k$ can only take values from some continuous intervals not including 0. This is because an FUM must be a zero of certain polynomial of λ involving $s_i|_{i=1}^k$, which can also be regarded as a polynomial of each s_i by substituting the value of this FUM and fixing the rest of $s_i|_{i=1}^k$. As such polynomial equals zero for infinitely many values of s_i from Definition 1, it must be a zero polynomial of s_i . Hence, fixing $s_i|_{i=1}^k$ to be an arbitrary real value satisfying the well-posedness condition, the set of uncontrollable modes of the obtained system must contain σ_f .

V. A NETWORK BASED NECESSARY AND SUFFICIENT CONDITION FOR STRUCTURAL CONTROLLABILITY

In this section, results in Section IV are extended to the NDS (1)-(2) by taking the system matrix structures into account. This leads not only to a more computationally efficient method for structural controllability verification of an NDS, but also to some deeper insights on how subsystem dynamics and subsystem interconnection topology influence controllability of the whole NDS. Please note that Assumption 2 is not needed in this section.

For Subsystem Σ_i in (1) with its augmented system matrices given in (4), define TFMs $G_{zv}^{(i)}(\lambda)$ and $G_{zu}^{(i)}(\lambda)$ respectively as

$$\begin{aligned} G_{zv}^{(i)}(\lambda) &= A_{zx}^{(i)}(\lambda I - A_{xx}^{(i)})^{-1}A_{xv}^{(i)} + A_{zv}^{(i)}, \\ G_{zu}^{(i)}(\lambda) &= A_{zx}^{(i)}(\lambda I - A_{xx}^{(i)})^{-1}B_{xu}^{(i)} + B_{zu}^{(i)}. \end{aligned}$$

Construct the ACG \mathbb{T}_i associated with $[G_{zv}^{(i)}(\lambda) \ G_{zu}^{(i)}(\lambda)]$ as $\mathbb{T}_{i} = (\mathcal{U}_{i} \cup \mathcal{V}_{i} \cup \mathcal{Z}_{i}, \mathcal{E}_{\mathcal{U}_{i}\mathcal{Z}_{i}} \cup \mathcal{E}_{\mathcal{V}_{i}\mathcal{Z}_{i}}), \text{ where } \mathcal{U}_{i} = \{u_{i1}, ..., u_{im_{ui}}\}, \\ \mathcal{V}_{i} = \{v_{i1}, ..., v_{im_{vi}}\} \text{ and } \mathcal{Z}_{i} = \{z_{i1}, ..., z_{im_{zi}}\} \text{ represent the ver$ tex set of external inputs, internal inputs and internal outputs of $\tilde{\Sigma}_i$ respectively; $\mathcal{E}_{\mathcal{V}_i \mathcal{Z}_i} = \{(v_{ip}, z_{iq}) : [G_{zv}^{(i)}(\lambda)]_{qp} \neq 0, p \in [m_{vi}], q \in \mathcal{V}_i \}$ $[m_{zi}]$, $\mathcal{E}_{\mathcal{U}_i \mathcal{Z}_i} = \{(u_{ip}, z_{iq}) : [G_{zu}^{(i)}(\lambda)]_{qp} \neq 0, p \in [m_{ui}], q \in [m_{zi}]\}$. Construct a digraph $\mathbb{T}_{\Sigma} = (\mathcal{V}_{\Sigma}, \mathcal{E}_{\Sigma})$ by connecting these $[m_{2i}]_{i} \text{ from } \mathcal{Z}_{i} \text{ to } \mathcal{V}_{j} \text{ through the edge set } \mathcal{E}_{P} = \{(z_{ip}, v_{jq}) : [P_{j,i}]_{qp} \neq 0, i, j \in [N], p \in [m_{zi}], q \in [m_{vj}]\} \text{ where } P_{i,j} \text{ is the} (i, j) \text{-th block of } P \text{ in (6). That is, } \mathcal{V}_{\Sigma} = \bigcup_{i=1}^{N} (\mathcal{U}_{i} \cup \mathcal{Z}_{i} \cup \mathcal{V}_{i}),$ $\mathcal{E}_{\Sigma} = \mathcal{E}_P \bigcup \{\bigcup_{i=1}^N (\mathcal{E}_{\mathcal{U}_i \mathcal{Z}_i} \cup \mathcal{E}_{\mathcal{V}_i \mathcal{Z}_i})\}$. Afterwards, this digraph is called the networked-ACG, and abbreviated as n-ACG. Recall that an entry of $G_{zv}^{(i)}(\lambda)$ which depends on the variable λ corresponds to a λ -edge in \mathbb{T}_i , and definitions of other graph elements in \mathbb{T}_{Σ} , like the λ -cycle, inherit Definition 3. An illustration of n-ACGs can be found in Fig. 3 of Section VII. Notice that $G_{zv}^{(i)}(\lambda)$ and $G_{zu}^{(i)}(\lambda)$ are respectively the TFMs from the internal inputs $\tilde{v}_i(t)$ and the external inputs $u_i(t)$ to the internal outputs $\tilde{z}_i(t)$ of the augmented system of Subsystem Σ_i , and P has the same structure as the SCM Φ except for its diagonal blocks. It seems safe to declare that \mathbb{T}_{Σ} intuitively reflects the information flows over the NDS (1)-(2). More specifically, the existence of a path between two vertices in \mathbb{T}_{Σ} means that, the associated internal input/output variable of one subsystem can receive signal from the other associated one in the NDS.

For the NDS (1)-(2) and P in (6), to meet Assumption 2, consider the following transformation on its lumped representation (9)

$$F_{l}\left(\left[\begin{array}{c|c}A_{xx} & B_{xu} & A_{xv}\\ \hline A_{zx} & B_{zu} & A_{zv}\end{array}\right], P\right) = F_{l}\left(\left[\begin{array}{c|c}A_{xx} & B_{xu} & A_{xv}U\\ \hline VA_{zx} & VB_{zu} & VA_{zv}U\end{array}\right], P_{d}\right)$$
(15)

where $P_d \triangleq \operatorname{diag}\{s_i|_{i=1}^k\}$, U and V are some constant matrices satisfying $P = UP_dV$. Here, each column of the matrix U and each row of the matrix V is a standard unit basis vector of an Euclidean space. Under the condition that all the first principle parameters of the NDS are algebraically independent, it can be simply shown that this decomposition always exists.

For the lumped representation in the right-hand side of (15), define TFMs $G_{zv}^{\Sigma}(\lambda)$ and $G_{zu}^{\Sigma}(\lambda)$ respectively as $G_{zu}^{\Sigma}(\lambda) \triangleq VA_{zx}(\lambda I - A_{xx})^{-1}B_{xu} + VB_{zu},$ $G_{zv}^{\Sigma}(\lambda) \triangleq VA_{zx}(\lambda I - A_{xx})^{-1}A_{xv}U + VA_{zv}U$ Then obviously $G_{zv}^{\Sigma}(\lambda) = VG_{zu}(\lambda), G_{zv}^{\Sigma}(\lambda) = VG_{zv}(\lambda)U$, where $G_{zu}(\lambda) = \operatorname{diag}\{G_{zu}^{(i)}(\lambda)|_{i=1}^{N}\}$ and $G_{zv} = \operatorname{diag}\{G_{zv}^{(i)}(\lambda)|_{i=1}^{N}\}$. Denote the ACG associated with $[G_{zv}^{\Sigma}(\lambda) G_{zu}^{\Sigma}(\lambda)]$ by \mathbb{L}_{Σ} . We have the following result, which establishes a relation between \mathbb{L}_{Σ} and \mathbb{T}_{Σ} w.r.t. the existence of an input-unreachable λ -cycle, thus removing Assumption 2. Its proof is deferred to Appendix B, where the essential idea is to build a relation between graph connectivity and multiplications of the associated matrices. A similar issue is addressed in [29] for bilinear systems by using unit matrices.

Proposition 4: There exists an input-unreachable λ -cycle in \mathbb{L}_{Σ} , if and only if there exists an input-unreachable λ -cycle in the n-ACG \mathbb{T}_{Σ} . In other words, the NDS (1)-(2) does not have a PDUM, if and only if there is no input-unreachable λ -cycle in \mathbb{T}_{Σ} .

To derive a computationally efficient criterion for verification of an FUM for NDSs, we adopt some ideas similar to those in [35] and [37]. For each subsystem, define an MVP $M_i(\lambda) \triangleq \begin{bmatrix} \lambda I - A^{(i)} & B^{(i)} \end{bmatrix}$

 $\begin{bmatrix} \lambda I - A_{xx}^{(i)} & B_{xu}^{(i)} \\ -A_{zx}^{(i)} & B_{zu}^{(i)} \end{bmatrix}$. Suppose that there are *m* distinct values in

 $\bigcup_{i \in [N]} \sigma(A_{xx}^{(i)}), \text{ and denote the set constituted from them by } \mathbf{\Lambda} = \{\lambda_1, ..., \lambda_m\}. \text{ For } i \in [m], j \in [N], \text{ let } [T_i^{(j)} Z_i^{(j)}] \text{ be a matrix constituted by a basis of the left null space of } M_j(\lambda_i), \text{ and assume that } T_i^{(j)} \text{ and } Z_i^{(j)} \text{ have dimensions } m_{rij} \times m_{xj} \text{ and } m_{rij} \times m_{zj} \text{ respectively. Notice that } m_{rij} = 0 \text{ if } \lambda_i \text{ is not a zero of this } M_j(\lambda) \text{ which is of FRNR. Moreover, let } M_{ri} = \sum_{j=1}^N m_{rij}, \text{ and } Y_i^{(j)} = T_i^{(j)} A_{xv}^{(j)} + Z_i^{(j)} A_{zv}^{(j)}. \text{ Construct matrices}^3 T_i = \text{diag}\{T_i^{(j)}|_{j=1}^N\}, Y_i = \text{diag}\{Y_i^{(j)}|_{j=1}^N\}, Z_i = \text{diag}\{Z_i^{(j)}|_{j=1}^N\}. \text{ It is clear that } [T_i Z_i] \text{ is a basis of the left null space of col}\{[\lambda_i I - A_{xx} B_{xu}], [-A_{zx} B_{zu}]\}. \text{ By Lemma 3, } M(\lambda_i) \text{ defined in (7) is of FRGR, if and only if }$

$$\begin{bmatrix} T_i \ Z_i \end{bmatrix} \begin{bmatrix} -A_{xv}P\\ I - A_{xv}P \end{bmatrix}$$

is of FRGR, which is further equivalent to that $[Y_i \ Z_i]$ col $\{P, I_{M_z}\}$ is of FRGR. Hence, we have the following proposition.

Proposition 5: The NDS Σ (1)-(2) does not have an FUM, if and only if for each $i \in [m]$, $\rho(\mathcal{M}(Q_1) \cap \mathcal{M}(Q_{2i})) = M_{ri}$, where $Q_1 = [P^{\intercal} I_{M_z}], Q_{2i} = [Y_i Z_i].$

Proof: Notice that for a set of algebraically independent variables $\{s_1, ..., s_k, t_1, ..., t_{M_z}\}$ where each t_i is nonzero,

$$[Y_i \ Z_i] \begin{bmatrix} P \\ I \end{bmatrix} \operatorname{diag}\{t_1, ..., t_{M_z}\} = [Y_i \ Z_i] \begin{bmatrix} P \operatorname{diag}\{t_1, ..., t_{M_z}\} \\ \operatorname{diag}\{t_1, ..., t_{M_z}\} \end{bmatrix}.$$
(16)

It means that the generic rank of $[Y_i Z_i] \operatorname{col} \{P, I_{M_z}\}$ equals that of the right-hand side of (16). Denote diag $\{t_1, ..., t_{M_z}\}$ by II. Note that the nonzero entries of $\operatorname{col} \{P\Pi, \Pi\}$ are algebraically independent. Hence, $\mathcal{M}([\Pi P^{\intercal} \Pi]) = \mathcal{M}([P^{\intercal} I_{M_z}])$. From Lemma 2, it can be directly shown that the right-hand side of (16) is of FRGR, if and only if there exists a $J \subseteq [M_v + M_z]$ with $|J| = M_{ri}$ such that $Q_{2i,J}$ is of full column rank, while $[\Pi P^{\intercal} \Pi]_J$ is of FRGR. By the definition of matroid intersection, this is further equivalent to that $\rho(\mathcal{M}(Q_1) \cap \mathcal{M}(Q_{2i})) = M_{ri}$.

As a result of Propositions 4 and 5, the structural controllability verification of the NDS (1)-(2) can be implemented efficiently. In Proposition 4, the arithmetic operations are imposed on each subsystem in constructing the n-ACG \mathbb{T}_{Σ} . The existence of an inputunreachable λ -cycle can be checked using SCC decompositions in time complexity $O(M_x^2)$. In Proposition 5, parameters constituting Y_i and Z_i can be constructed within each subsystem because of their block diagonal structures. When the matroid intersection algorithm is utilized, the only operation that involves arithmetic calculations is the independence oracle call, i.e., verifying whether

³In case that $m_{rij} = 0$, the number of rows of T_i does not increase. The only things needing to do are to put m_{xj} zeros to the corresponding column entries. Similar remarks are applicable to Y_i and Z_i .

columns of Q_{1J} or $Q_{2i,J}$ for $J \subseteq [M_v + M_z]$ are linearly independent [21]. Denote the time of such an operation by τ . Then, the conditions of Proposition 5 can be tested in polynomial time with complexity $O(\tau M_x(M_z + M_v)^{2.5})$ [21]. Note that Q_{2i} composes of two column blocks with each one being block diagonal, and Q_1 can be seen structured. Hence, verifying the conditions of both Propositions 4 and 5 involves arithmetic operations only within each subsystem, and graphical operations on the network topology. This property makes our approach attractive when dealing with large-scale systems.

Propositions 4 and 5 also illustrate how subsystem input-output relations and subsystem uncontrollable modes, together with the subsystem interconnection topology, jointly influence network controllability. Note that the n-ACG \mathbb{T}_{Σ} somehow reflects the information flows over the NDS, and a λ -edge means that this channel contains some state information of one associated subsystem. Proposition 4 means that, to guarantee the absence of a PDUM, it is necessary and sufficient to make sure that there does not exist any state involved closed loop which cannot receive signal from the external inputs. Moreover, it can be validated that, if λ_i is an uncontrollable mode shared by some subsystems $\hat{\Sigma}_{j_s}|_{s=1}^p$ (i.e., $[A_{xx}^{(j_s)} - \lambda_i I \ B_{xu}^{(j_s)}]$ is of row rank deficient), then $Z_i^{(j_s)}$ is not of FRR, $s \in [p]$. From the property of matroid intersection, Proposition 5 implies that, to guarantee that λ_i is not an FUM of the NDS, at least $\sum_{s=1}^{p} (m_{rijs} - \operatorname{rank}(Z_i^{(j_s)}))$, which is equal to $\sum_{s=1}^{p} (m_{xj_s} - \operatorname{rank}([\lambda_i I - A_{xx}^{(j_s)} | B_{xu}^{(j_s)}]))$ ([11]), vertex-disjoint subsystem interconnection links (corresponding to the nonzero entries in P), including possible self-loops, should be injected to these augmented subsystems $\sum_{i_s} |_{s=1}^p$. These observations are helpful in constructing a controllable NDS.

Finally, Propositions 4 and 5 can be combined to derive a simpler criterion for structural controllability of the NDS.

Corollary 1: The NDS Σ (1)-(2) is structurally controllable, if and only if

(1) There is no input-unreachable λ -edge in the n-AGC \mathbb{T}_{Σ} ;

(2) For each $i \in [m]$, $\rho(\mathcal{M}(Q_1) \cap \mathcal{M}(Q_{2i})) = M_{ri}$, where Q_1 and Q_{2i} are defined in Proposition 5.

Proof: The satisfaction of Condition (1) of Corollary 1 certainly leads to that of the condition of Proposition 4. Hence, the if part is obvious. To show the only if part, suppose that there exists an input-unreachable λ -edge (v_{ip}, z_{iq}) which is not contained by any cycle in the n-ACG \mathbb{T}_{Σ} , $i \in [N]$, $p \in [m_{vi}]$, $q \in [m_{zi}]$. Add an edge (z_{iq}, v_{ip}) to \mathbb{T}_{Σ} , then an input-unreachable λ cycle emerges. According to Proposition 4, this indicates that the obtained NDS with the addition of edge (z_{iq}, v_{ip}) is structurally uncontrollable. It further implies that the original NDS is structurally uncontrollable. Hence, together with Proposition 5, we have that the violation of either Condition (1) or Condition (2) leads to structural uncontrollability of the NDS.

Remark 5: Corollary 1 indicates that, the existence of an inputunreachable λ -edge implies the presence of either an FUM or a PDUM. This corollary is significant in proving the performance guarantee of the topology design procedure developed in the next section.

VI. MINIMAL DESIGN OF SUBSYSTEM INTERCONNECTION TOPOLOGY

In this section, as an application of the results established in Section V, we consider a minimal design of subsystem interconnection topology for an NDS to achieve structural controllability. All proofs of the results in this section are deferred to Appendix B. Consider the following topology design problem. Given N linear time invariant subsystems $\Sigma_1, ..., \Sigma_N$ whose subsystem dynamics are captured by (1) with known first principle parameters $P^{(i)}|_{i=1}^N$, find the sparsest structured SCM Φ , such that the constructed NDS is structurally controllable. Denote the NDS by $\Sigma(\Phi)$ when a structured Φ is designated.⁴ Note that a nonzero entry of Φ is associated with an interconnection link between two subsystems, which will be called a subsystem link. For notational simplicity, the system matrices of the subsystem Σ_i with a fixed $P^{(i)}$, denoted by $A_{xx}^{(i)}, A_{xv}^{(i)}$, etc., are defined as

$$\begin{bmatrix} A_{xx}^{(i)} & A_{xv}^{(i)} & B_{xu}^{(i)} \\ A_{xx}^{(i)} & A_{zv}^{(i)} & B_{xu}^{(i)} \\ A_{zx}^{(i)} & A_{zv}^{(i)} & B_{zu}^{(i)} \\ C_{yx}^{(i)} & C_{yv}^{(i)} & D_{yu}^{(i)} \end{bmatrix} = F_l \left(\begin{bmatrix} A_{xx0}^{(i)} & A_{xv0}^{(i)} & B_{xu0}^{(i)} & E_1^{(i)} \\ A_{zx0}^{(i)} & A_{zv0}^{(i)} & B_{zu0}^{(i)} & E_2^{(i)} \\ C_{yx0}^{(i)} & C_{yv0}^{(i)} & D_{yu0}^{(i)} & E_3^{(i)} \\ \hline F_1^{(i)} & F_2^{(i)} & F_3^{(i)} & H^{(i)} \end{bmatrix}, P^{(i)} \right),$$
(17)

and m_{zi} and m_{vi} denote the dimensions of internal output and internal input vectors of Σ_i , respectively. All the remaining notations have the same definitions as those in the previous sections. Then, this problem can be formulated as follows.

Problem 2: Given N subsystems $\Sigma_1, ..., \Sigma_N$,

$$\min_{\substack{\Phi \in \{0,*\}^{M_v \times M_z}}} \|\Phi\|_0$$
s.t. $\Sigma(\Phi)$ is structurally controllable (18)

A similar problem has been investigated in [14], [38], for a structured system described by graphs. The above problem is different, noting that the dynamics of subsystems are numerically prescribed, and they can be high order and heterogeneous. Applications of this problem include designing interaction topology for geographically distributed multi-agents to achieve consensus [2], designing communication links for geographically distributed sensors for data fusion.

A. Feasibility and Complexity

We first show the feasibility and complexity of Problem 2.

Lemma 9: Problem 2 is feasible, if and only if the following three conditions are satisfied simultaneously: (i) for each $i \in [N]$, $(A_{xx}^{(i)}, [B_{xu}^{(i)}, A_{xv}^{(i)}])$ is controllable; (ii) $M_z \ge \max_{1 \le i \le m} M_{ri}$; (iii) there exists at least one integer $i \in [N]$ such that $G_{zu}^{(i)}(\lambda) \ne 0$, or for each $i \in [N]$, there is no λ -edge in the ACG \mathbb{T}_i .

Lemma 9 shows that to make an NDS structurally controllable, each of its subsystems should be controllable through its augmented input matrix $[B_{xu}^{(i)} A_{xv}^{(i)}]$. On the other hand, it also shows that even if an individual subsystem is not controllable through its external input matrix $B_{xu}^{(i)}$, the NDS could still be controllable through subsystem interconnections. These results are consistent with [35], [36], [37].

Proposition 6: Problem 2 is NP-hard.

B. A Two-Stage Algorithm with Provable Approximation Bounds

Since Problem 2 is NP-hard, we propose a scalable algorithm to approximate it with some provable approximation bounds. This algorithm has two stages. Stage 1 is to select subsystem links to eliminate each FUM; Stage 2 is to add some extra subsystem links to guarantee the non-existence of a PDUM.

⁴If $\Sigma(\Phi)$ is structurally controllable, a realization of Φ making the NDS controllable with probability 1 can be obtained by setting values of the nonzero entries of Φ randomly from a set of real numbers with a sufficiently large cardinality. This is made clear by Proposition 8 in Appendix A.

Algorithm 1 Stage 1 of the topology design procedure: selecting minimal subsystem links to eliminate FUMs

Input: System matrices of subsystems $\Sigma_1,...,\Sigma_N$.

Output: Approximated Φ for Problem 3

- Step 1: Use a greedy algorithm to approximate Problem 4
- 1: Calculate Y_i , Z_i , for i = 1, ..., m;

- 2: Initialize $J \leftarrow \{1, ..., M_v\}, J_{\text{grd}} \leftarrow \emptyset$; 3: while $g(J) < \sum_{i=1}^m M_{ri}$ do 4: $s \leftarrow a' \in \arg \max_{a \in J \setminus J_{\text{grd}}} g(J_{\text{grd}} \cup \{a\}) g(J_{\text{grd}})$;
- $J_{\text{grd}} \leftarrow J_{\text{grd}} \cup \{s\};$ 5:
- 6: end while
 - Step 2: Use greedy coloring to construct a solution to Problem 3 from $J_{\rm grd}$
- 7: Find a collection $\{J_1, ..., J_m\}$ of subsets of $[M_v + M_z]$ satisfying $|J_i| = M_{ri}, J_i \setminus \mathcal{B} \subseteq J_{\text{grd}}$, such that $\operatorname{rank}(Q_{2i,J_i}) = M_{ri}, |J_i \cap \mathcal{B}|$ is maximized per i = 1, ..., m, where $\mathcal{B} = \{M_v + 1, ..., M_v + M_z\}$.
- 8: Construct the coloring auxiliary graph $\mathbb{G}(J_1, ..., J_m)$;
- 9: Initialize $\mathbb{G}_{col} = \mathbb{G}(J_1, ..., J_m)$, index M_z colors as $1, ..., M_z$, and use them to color $\mathbb{G}(J_1,..,J_m)$ according to the following procedure: (i) for each vertex $j \in J_{\text{grd}} \cap \mathcal{B}$, color vertex j by the $(j - M_v)$ -th color:

(ii) after (i), for each iteration, do the following operations, until there is no uncolored vertex in \mathbb{G}_{col} :

- · among all uncolored vertices, choose the one which is adjacent to the largest number of differently colored vertices, denoted by $v^*;$
- if vertex v^* has M_z differently colored neighbors, assign k^*_{\max} distinct colors to v^* , where

$$k_{\max}^* = \max\{M_{ri} : v^* \in J_i, i = 1, ..., m\},$$
(19)

and remove the edges between v^* and its neighbors from \mathbb{G}_{col} ; otherwise, assign v^* a color different from v^* 's colored neighbors, such that the number of already used colors is minimized;

10: Map \mathbb{G}_{col} to Φ : $\Phi_{ij} = *$ if vertex *i* is colored by color *j* in \mathbb{G}_{col} , $1 \leq i \leq M_v$, $1 \leq j \leq M_z$; the rest entries of Φ are zero.

¹This can be done efficiently in a simple greedy manner: initialize $J_i \leftarrow \emptyset$; in each iteration, choose an element s from \mathcal{B} and test rank $(Q_{2i,J_i \cup \{s\}})$ – $\operatorname{rank}(Q_{2i,J_i})$. If this value equals 1 then $J_i \leftarrow J_i \cup \{s\}$; if $\operatorname{rank}(Q_{2i,J_i \cup \{s\}}) \operatorname{rank}(Q_{2i,J_i})$ keeps zero for all $s \in \mathcal{B} \setminus J_i$, choose $s \in J_{\operatorname{grd}} \setminus \mathcal{B}$ and continue the above iteration until $\operatorname{rank}(Q_{2i,J_i}) = M_{ri}$.

1) Stage 1- FUM elimination: In this Stage, starting from N disconnected subsystems, we want to select the minimal number of subsystem links such that the obtained NDS $\Sigma(\Phi)$ does not have an FUM. To clarify the dependence of Q_1 of Proposition 5 on Φ , rewrite $Q_1(\Phi) \triangleq [\Phi^{\intercal} \ \hat{I}_{M_z}]$. Define a function $f(\Phi) : \{0,*\}^{M_v \times M_z} \to \mathbb{N}$ as

$$f(\Phi) = \sum_{i=1}^{m} \rho(\mathcal{M}(Q_1(\Phi)) \cap \mathcal{M}(Q_{2i})).$$
(20)

Suppose that the feasibility condition is satisfied. By Proposition 5, it suffices to see that the objective of the following Problem 3 is equivalent to that of Stage 1.

Problem 3:

$$\min_{\substack{\Phi \in \{0,*\}^{M_v \times M_z} \\ \text{s. t.} \quad f(\Phi) = \sum_{i=1}^m M_{ri}} \|\Phi\|_0 \tag{21}$$

Lemma 10: Problem 3 is NP-hard.

Unfortunately, Problem 3 is NP-hard. Besides, it can be directly validated that $f(\Phi)$ is in general not submodular w.r.t. the nonzero elements of Φ . The nonsubmodularity of $f(\Phi)$ might even prevent the existence of a nontrivial provable performance guarantee of using a simple greedy algorithm. Here, to seek for an algorithm

with a provable performance bound, we propose the following alternative algorithm. This algorithm composes of two steps. The first step is to approximate a lower bound of Problem 3, which can be formulated as a submodular function optimization problem.

To this end, let $J \subseteq [M_v]$ and denote by $\Omega(J) \triangleq$ diag{ $I_{M_v,J}, I_{M_z}$ }. Define a function g(J) as

$$g(J) = \sum_{i=1}^{m} \rho(\mathcal{M}(\Omega(J)) \cap \mathcal{M}(Q_{2i}))$$

It can be directly proven that $g(J) = \sum_{i=1}^{m} \operatorname{rank}([Y_{iJ} \ Z_i])$. We then introduce another related problem, which is Problem 4, as follows.

Problem 4:

$$\min_{\substack{J \subseteq [M_v] \\ \text{s. t.}}} \frac{|J|}{g(J)} = \sum_{i=1}^m M_{ri}$$

Proposition 7: g(J) is submodular on $J \subseteq [M_v]$. Moreover, denote the solution of Problem 4 returned by the greedy algorithm stated as Step 1 in Algorithm 1 by $J_{\rm grd}$, and the optimal solution to Problem 3 by Φ^* . Then, it holds that

$$\frac{|J_{\text{grd}}|}{\|\Phi^*\|_0} \le 1 + \log \frac{M_{\text{def}}}{\sum_{i=1}^m M_{ri} - g(J_{T-1})} \le 1 + \log M_x,$$

in which $M_{\text{def}} \triangleq \sum_{i=1}^{m} \sum_{j=1}^{N} (m_{xj} - \text{rank}([\lambda_i I - A_{xx}^{(j)} B_{xu}^{(j)}])), J_{T-1}$ is the return value of the second-to-last iteration of the greedy algorithm.

From its definition, M_{def} is obviously the total row rank deficiency of all subsystems at their uncontrollable modes.

The second step uses the greedy coloring techniques [32] to restore a feasible solution to Problem 3 from J_{grd} . Graph coloring is the problem of coloring vertices of a graph such that any two adjacent vertices do not share the same color. Greedy coloring is a heuristic method towards this problem that assigns to a vertex with the smallest available color among all colored vertices not used by its neighbours in a specific order, adding a new color if needed. The adoption of graph coloring is motivated by the following observations. Notice that for a given $\Phi, \rho(\mathcal{M}(Q_1(\Phi)) \cap \mathcal{M}(Q_{2i})) = M_{ri}$ implies that there are M_{ri} nonzero entries located in the columns of $Q_1(\Phi)$ indexed by J_i for some $J_i \subseteq [M_z + M_v]$ with $|J_i| = M_{ri}$ and $\operatorname{rank}(Q_{2i,J_i}) = M_{ri}$, such that any two of them are in different rows of $Q_1(\Phi)$. Regrading the column indices of these nonzero entries as vertices and their row indices as colors, an equivalent statement of the aforementioned condition on the SCM Φ is that, the clique formed by these M_{ri} vertices are colored such that any adjacent vertices do not share a common color, i.e., an M_{ri} -coloring [32]. It should be noted that a similar idea is also adopted in [39] for a different yet simpler problem.

To formulate the greedy coloring process, for a given collection $\{J_1, ..., J_m\}$ of subsets of $[M_v + M_z]$ with $|J_i| = M_{ri}$, define the coloring auxiliary graph as $\mathbb{G}(J_1, ..., J_m) = (\mathcal{V}_{col}, \mathcal{E}_{col})$, with $\mathcal{V}_{col} = \bigcup_{i=1}^m J_i$ and $\mathcal{E}_{col} = \{(j_1, j_2) : j_1, j_2 \in J_i, j_1 \neq j_2, i = 1, ..., m\}$. Equivalently, $\mathbb{G}(J_1,...,J_m)$ is the union of m individual cliques formed by vertices of J_i , i = 1, ..., m. A precise statement for this procedure is given in Algorithm 1. The greedy coloring procedure is in Substep 9 of Algorithm 1, where we adopt a dynamically updated ordering, and as stated in (19), permit one vertex to be assigned with more than one color. A bound for its performance is given in Theorem 2. An illustrative example is given in Section VII.

2) Stage 2-PDUM elimination: In this stage, the objective is to add minimal subsystem links to eliminate all PDUMs of the NDS obtained after Stage 1. The associated procedure is stated as Algorithm 2. In this procedure, an SCC is called inputunreachable source SCC, if in the associated n-ACG, this SCC is input-unreachable, and there is no incoming edge from any other SCCs to any of its vertices. Let p_{ius} be the number of inputunreachable source SCCs that contain a λ -edge in the n-ACG obtained after Stage 1, denoted by $\mathbb{T}_{\Sigma s1}$. Then, it can be seen that, at least p_{ius} subsystem links are needed to guarantee the input-reachability of all λ -cycles in $\mathbb{T}_{\Sigma s1}$. Meanwhile, Algorithm 2 provides a constructive procedure on how p_{ius} subsystem links are sufficient to do so. From Proposition 4, p_{ius} is the minimal number of subsystem links whose addition to $\mathbb{T}_{\Sigma s1}$ eliminates each PDUM of the NDS obtained after Stage 1.

The following theorem gives some approximation bounds for the two-stage topology design procedure.

Theorem 2: The two-stage topology design procedure overall returns an $O(2M_{\rm rmax}\log(M_{\rm def}))$ approximation for Problem 2, where $M_{\rm rmax} \triangleq \max_{1 \le i \le m} M_{ri}$. In Stage 1, Algorithm 1 returns an $O(M_{\rm rmax}\log(M_{\rm def}))$ approximation for Problem 3. In addition, if every vertex of $\mathbb{G}_{\rm col}$ in Substep 10 of Algorithm 1 is colored by only one color, then the approximation factor becomes $O(\log(M_{\rm def}))$ for Problem 3.

There are two promising features in the above topology design procedure. First, it has low computational complexity. To be specific, Step 1 of Stage 1 has complexity $O(NM_{def})$, which is no more than $O(M_r^2)$; particularly, the call of a matroid intersection subroutine is no longer needed. Step 2 of Stage 1 incurs at most an $O(M_z^3)$ complexity. Stage 2 has an $O(M_v M_z)$ complexity. Hence, the overall time complexity is $O(M_z^3 + M_x^2)$. Note that we usually have $M_z \ll M_x$ in actual applications [35]. This means that the time complexity of our approach usually increases quadratically with M_x in practice. Second, it has a provable approximation bound, while other possible heuristics might not. The approximation bound $2M_{\rm rmax}\log(M_{\rm def})$ might seem loose. However, when the subsystems have smaller dimensions of uncontrollable subspaces which leads to a smaller M_{def} , or have more heterogeneous eigenvalues which leads to a smaller $M_{\rm rmax}$, this bound becomes tighter. Moreover, if $M_z \gg M_{\rm rmax}$, the approximation bound becomes $2\log(M_{def})$, since in this case every vertex of \mathbb{G}_{col} will be colored by only one color. In fact, the proof of Proposition 6 indicates that approximating Problem 2 within a factor $clog(M_{def})$ is NP-hard for any constant c < 1. The numerical example in Section VII shows that our approach can sometimes return the optimal solution.

The above topology design procedure may also be applied in the following situation. Given a collection of disconnected subsystems, adding the minimal subsystem links to construct an NDS without unstable FUMs, i.e., the FUM with a nonnegative real part. This objective is closely related to constructing an NDS that can be stabilized by state feedback [13].⁵ To this end, only the unstable FUMs are needed to be considered. Hence, a slightly modified version of Algorithm 1 may be suitable for this problem. The numerical example in Section VII illustrates this capability.

VII. AN ILLUSTRATIVE EXAMPLE

In this section, a numerical example is given to illustrate the results obtained in the previous sections.

Consider an NDS consisting of 3 subsystems. The system matrices for these subsystems are respectively $\begin{bmatrix} 0 & 0 & 1 \\ 0 & 1 \end{bmatrix}$

$$Pa(\mathbf{\Sigma}_1) = \begin{bmatrix} 0 & 0 & 1 & 1 & 0 \\ 0 & -1 & 0 & 1 & 0 \\ 0 & 0 & 0 & 0 & 1 \\ 1 & 1 & 0 & 0 & 0 \end{bmatrix}, Pa(\mathbf{\Sigma}_2) = \begin{bmatrix} 1 & 0 & 0 & 1 & 0 \\ 2 & 0 & 0 & 1 & 0 \\ 1 & 0 & 0 & 1 & 0 \end{bmatrix}$$

⁵If there is no input-unreachable λ -cycle in the n-ACG of the obtained NDS, the NDS will have no PDUM. In this case, a sufficient condition for stabilization can be obtained.

Algorithm 2 Stage 2 of the topology design procedure: adding minimal subsystem links to eliminate PDUMs

Input: The associated n-ACG after Stage 1, denoted by $\mathbb{T}_{\Sigma_{s1}}$. **Output:** Approximated Φ for Problem 2

- **Output:** Approximated Ψ for Problem 2
- Identify the input-unreachable source SCCs of T_{Σs1}, and among them denote those that have a λ-edge by N̂₁,..., N̂_{pius}; T_Σ ← T_{Σs1};
- 2: for $i = 1, ..., p_{ius}$ do
- 3: Update \mathbb{T}_{Σ} by adding a link from z_l to v_j , where the internal input vertex v_j belongs to $\hat{\mathcal{N}}_i$, the internal output vertex z_l belongs to the input-reachable SCCs of \mathbb{T}_{Σ} updated in the previous step.
- 4: end for
- 5: Map \mathbb{T}_{Σ} to Φ according to the correspondence between \mathbb{T}_{Σ} and Φ .

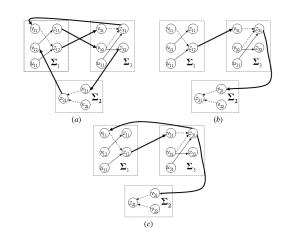


Fig. 3. Illustration of n-ACGs of the example in Section VII. The dotted edges represent λ -edges, while the bold ones represent subsystem links.

$$Pa(\Sigma_{3}) = \begin{bmatrix} -1 & 0 & 0 & 1 & 1 \\ 2 & 1 & 0 & 0 & 0 \\ 0 & 1 & 1 & 1 & 1 \\ 0 & 0 & 0 & 0 & 1 \end{bmatrix}, \text{ where } Pa(\Sigma_{i}) \triangleq \begin{bmatrix} A_{xx}^{(i)} & B_{xu}^{(i)} & A_{xv}^{(i)} \\ A_{zx}^{(i)} & B_{zu}^{(i)} & A_{zv}^{(i)} \end{bmatrix}. \text{ Let}$$

a structured SCM $\Phi_{a} = \begin{bmatrix} 0 & 0 & 0 & * & 0 \\ 0 & 0 & * & 0 & 0 \\ 0 & 0 & 0 & 0 & * \\ 0 & 0 & 0 & 0 & 0 \\ 0 & * & 0 & 0 &$

First, consider the SCM Φ_a . The corresponding n-ACG \mathbb{T}_{Σ} is given in Fig. 3(a). From Fig. 3(a), there is an input-unreachable λ -cycle in \mathbb{T}_{Σ} , which is $\{v_{12} \rightarrow z_{11} \rightarrow v_{32} \rightarrow z_{32} \rightarrow v_{21} \rightarrow z_{21} \rightarrow v_{12}\}$. Hence, by Proposition 4, the above NDS has at least one PDUM, which means that it is not controllable under the above structured SCM Φ_a with any specific link weights. This can be validated by some algebraic manipulations.

Second, we show the application of the modified version of Algorithm 1 in selecting the minimal subsystem links to construct

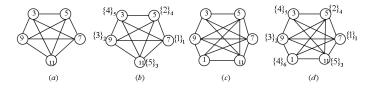


Fig. 4. The $\mathbb{G}(J_1, ..., J_l)$ ((a) and (c) are respectively for l = 2 and 3) before coloring and \mathbb{G}_{col} ((b) and (d)) after coloring. The number in the bracket near each vertex is the color assigned to this vertex, and the subscript number of the bracket is the order that this vertex is colored in Algorithm 1.

an NDS without unstable FUMs. Note that the matrix pair $(A_{xx}^{(i)}, B_{xu}^{(i)})$ has some unstable uncontrollable modes for i = 2, 3. This means that Subsystems Σ_2 and Σ_3 cannot be stabilized by state feedback when isolated. The set of subsystem eigenvalues is $\Lambda = \{1, 0, -1\}$, with unstable mode set being $\Lambda = \{1, 0\}$. Let $\lambda_1 = 1$, $\lambda_2 = 0$. Applying Algorithm 1 by letting m = 2, after Step 1, we get $J_{\text{grd}} = \{3, 5\}$. For Step 2 in Substep 7 of Algorithm 1, we have $J_1 = \{3, 5, 7, 11\}$ and $J_2 = \{3, 5, 7, 9, 11\}$. The coloring auxiliary graph $\mathbb{G}(J_1, J_2)$ is given in Fig. 4(a), with its associated colored graph $\mathbb{G}_{\mathrm{col}}$ being Fig. 4(b) obtained by executing Step 2 of Algorithm 1. According to the correspondence between coloring and the SCM, a structured Φ with its (3, 4)th and (5,2)-th entries being nonzero is obtained. That is, two subsystem links (z_{31}, v_{21}) and (z_{12}, v_{31}) , as illustrated in Fig. 3(b), are sufficient to eliminate these unstable FUMs. From Fig. 3(b), there does not exist an input-unreachable λ -cycle. Hence, there is no PDUM in the NDS associated with Fig. 3(b). Since any other FUM if there exists, is stable, for "almost each" numerical Φ_0 with the structure shown in Fig. 3(b), the associated NDS $\Sigma(\Phi_0)$ is stabilizable by a state feedback. To validate it, assign a random weight to each nonzero entry of the SCM Φ . Using the PBH test, it is observed that every uncontrollable mode of the obtained NDS is fixed at $\lambda = -1$, which means that the NDS can be stabilized.

Now suppose that our goal is to find the sparsest SCM to construct a structurally controllable NDS. Continuing the above procedure, let $\lambda_3 = -1$. Following a similar procedure described above, we get $J_{\text{grd}} = \{1,3,5\}$ in Step 1 of Algorithm 1 with $J_1 = \{3,5,7,11\}, J_2 = \{3,5,7,9,11\}, J_3 = \{1,5,7,9,11\}$ in Substep 7 of Algorithm 1. The associated graphs $\mathbb{G}(J_1, J_2, J_3)$ and \mathbb{G}_{col} before and after coloring are given respectively in Fig. 4(c) and Fig. 4(d). The corresponding interconnection topology is illustrated in Fig. 3(c), which shows that there does not exist an input-unreachable λ -cycle. Hence, the obtained SCM with its (5, 2)-th, (1, 4)-the and (3, 4)-th entries being nonzero, makes the NDS structurally controllable. Through an exhaustive search, it becomes clear that this interconnection topology is optimal in the sense that it has the minimal number of subsystem links making the associated NDS structurally controllable.

VIII. CONCLUSIONS

This paper investigates structural controllability of an NDS, in which unknown parameters are allowed to exist in both subsystem dynamics in an LFT parameterized way and in subsystem interconnections, and each subsystem may have highorder, heterogeneous dynamics. Some results are first obtained about structural controllability of an LFT parameterized plant under a diagonalization assumption, which further lead to some necessary and sufficient conditions respectively for the NDS to have an FUM, a PDUM, and to be structurally controllable. These conditions can be verified efficiently, and give some intuitive insights on how the network controllability is influenced by subsystem input-output relations, subsystem uncontrollable modes and subsystem interconnection topology. Based on them, a minimal design of subsystem interconnection topology is considered for an NDS to achieve structural controllability. A two-stage algorithm is proposed with some provable performance bounds. Further researches include studying more generic properties for an NDS with unknown parameters, like the generic dimension of controllable subspaces, structural controllability with a random switching topology, etc.

APPENDIX A

GENERAL COMPLEXITY AND HARDNESS OF STRUCTURAL CONTROLLABILITY VERIFICATION: HIGH-RANK CASE

In this appendix, we discuss the general computational complexity and hardness of structural controllability verification when the coefficient matrix of a variable in system matrices is not restricted to be rank-one. Specifically, for the pair in (9) we set $A_{zv} \equiv 0$ and equivalently write the following (A, B) as in [1]:

$$A = A_0 + \sum_{i=1}^{k} s_i A_i, B = B_0 + \sum_{i=1}^{k} s_i B_i, \quad (22)$$

where $A_i \in \mathbb{R}^{n \times n}$ and $B_i \in \mathbb{R}^{n \times q}$ are constant matrices, and s_1, \ldots, s_k are free parameters.

Definition 4 (RP, [3]): Randomized polynomial time (RP) is the complexity class of problems for which a random algorithm exists with: (i) it always runs in polynomial time in the input size; (ii) if the correct answer is YES, it returns YES with probability at least 1/2; if the correct answer is NO, then it always returns NO.

Lemma 11 ([28]): Let $f(s_1, ..., s_t)$ be a multivariate polynomial of variables $s_i|_{i=1}^t$ with real coefficients that is not identically zero. Let \mathbb{V} be an arbitrary subset of \mathbb{R} with a finite cardinality, d the total degree of $f(s_1, ..., s_t)$ (i.e., the highest degree of one monomial), and \mathbb{V}^t the set of all *t*-element arrays with each element chosen from \mathbb{V} . Then, if $d \leq |\mathbb{V}|$, $f(a) \neq 0$ for at least $(|\mathbb{V}| - d)|\mathbb{V}|^{t-1}$ elements out of all $a \in \mathbb{V}^t$.

From Lemma 11, the following proposition is obtained.

Proposition 8: Verifying the structural controllability of (A, B) in (22) is RP. More specifically, let $r_{\max} \triangleq \max_{1 \le i \le k} \operatorname{rank}([A_i \ B_i])$, and the set of real numbers $\mathbb{V} \subseteq \mathbb{R}$ satisfies $|\mathbb{V}| = \min\{2knr_{\max}, 2n^2\}$. If (A, B) is structurally controllable, then, randomly choose an element $(s_1, \dots, s_k) \in \mathbb{V}^k$, with probability at least 1/2, the obtained numerical (A, B) of (22) is controllable.

Proof: A numerical (A, B) is controllable if and only if the matrix C defined in (23) with dimension $n^2 \times n(n+q-1)$ is of FRR [13].

$$C \triangleq \begin{bmatrix} B & I & 0 & 0 & 0 & 0 & 0 \\ 0 & -A & B & I & 0 & 0 & 0 \\ \vdots & & \ddots & \ddots & \ddots & & \vdots \\ 0 & 0 & 0 & -A & B & I & 0 \\ 0 & 0 & 0 & 0 & 0 & -A & B \end{bmatrix}$$
(23)

If (A, B) in (22) is structurally controllable, there exists at least n^2 columns of C, the set of whose column indexes is denoted by \mathcal{K} , such that det $\mathcal{C}_{\mathcal{K}}$ cannot be identically zero. Let d be the total degree of det $\mathcal{C}_{\mathcal{K}}$. It's obvious that $d \leq n^2$. Notice that also, the degree of s_i in det $\mathcal{C}_{\mathcal{K}}$ is bounded by rank $(B_i) + (n-1)$ rank $([A_i \ B_i]) \leq nr_{\max}$, thus $d \leq knr_{\max}$. According to Lemma 11, choose randomly an element $(s_1, ..., s_k)$ from \mathbb{V}^k , then under the condition $|\mathbb{V}| \geq 2d$, the probability of det $\mathcal{C}_{\mathcal{K}} \neq 0$, denoted by **Pr**, satisfies

$$\mathbf{Pr} \ge \frac{\left(|\mathbb{V}| - d\right) |\mathbb{V}|^{k-1}}{|\mathbb{V}|^k} \ge \frac{1}{2}.$$
(24)

Note that verifying whether (A, B) in (22) for a given $(s_1, ..., s_k)$ is controllable can be done in polynomial time by testing the rank of the associated controllability matrix. By Definition 4, the result follows.

From Proposition 8, it can be seen that, if the cardinality of \mathbb{V} tends to be sufficiently large, the probability in (24) will tend to be 1. In other words, Proposition 8 quantifies the statement that controllability is a generic property by measuring the cardinality of the parameter space and the probability of controllability for a

randomly chosen system. On the other hand, under the generally believed conjectures [3] that RP=P and P \neq NP, it indicates that verifying the structural controllability of (A, B) of (22) should not be NP-hard, and there should be some derandomized algorithm that can do this efficiently. However, the following theorem reveals the hardness of finding such a deterministic algorithm. In this theorem, the definitions of complexity classes NEXP and P\poly, could be referred to e.g., [3] and [27], and Permanent of an $n \times n$ matrix M is the sum over all permutations of n columns, of a product of n terms, where the *i*-th term in the product is the term in the *i*-th row and the permutation of the *i*-th column.

Theorem 3: If one can deterministically verify whether the system in (22) is structural controllable in polynomial time (or even in sub-exponential time), then either (i) NEXP $\not\subset$ P\poly or (ii) Permanent is not computable by polynomial sized arithmetic circuits over \mathbb{Z} .

Theorem 3 means that finding a deterministic algorithm to verify structural controllability of (22) in polynomial time or even in sub-exponential time, is at least as hard as proving Statement (i) or (ii) in this theorem, which are two open problems in arithmetic circuits [27]. Although it is generally believed that NEXP $\not\subset$ P \ poly and Permanent requires super-polynomial sized circuits [3], it is also commonly agreed that we are far away from proving these lower bounds [27]. Nevertheless, for the case where [$A_i B_i$] has an arbitrary rank, some efficient random algorithms, or black-box polynomial identity testing algorithms [27, 28], could be adopted.

To prove Theorem 3, we leverage a special problem about arithmetic circuit complexity, called the symbolic determinant identity testing problem (SDIT) [12]. This problem can be stated as follows. For a square matrix M with its entries being either a constant integer or a variable, where each variable could appear more than once, determine whether or not its determinant is identically zero. By reducing the general SDIT to a special instance of structural controllability verification problem, we give the proof with the following Lemma 12. Notice that Theorem 3 is not contradictory to the main results of this paper, as SDIT for rank-one case is deterministically solvable in polynomial time [27], while is more challenging and still open for the general high-rank case.

Lemma 12 ([12], [27]): The following three statements cannot be simultaneously true: (i) SDIT can be solvable in polynomial time (or even in sub-exponential time); (ii) NEXP \subset P \ poly; (iii) Permanent is computable by polynomial sized arithmetic circuits over \mathbb{Z} .

Proof of Theorem 3: Let B be an $n \times n$ matrix, whose entries is either a constant integer or a variable. Let $A = I_n$. It's obvious that (A, B) has the form of (22), and all the coefficient matrices can be obtained in polynomial time. By the PBH test, (A, B) is structurally controllable, if and only if det B is not identically zero. This means that verifying the structural controllability of (A, B), is at least as hard as the SDIT on B. The result then follows from Lemma 12.

APPENDIX B

PROOFS OF SOME TECHNICAL RESULTS

Proof of Lemma 5: Without loss of generality, denote cycles C_1 and C_2 by $C_1 = \{i_1 \rightarrow i_2 \rightarrow \cdots \rightarrow i_p \rightarrow i_1\}$, $C_2 = \{i_1 \rightarrow i'_2 \rightarrow \cdots \rightarrow i'_p \rightarrow i_1\}$, where $\{i_1, i_2, \cdots, i_p\}$ and $\{i_1, i'_2, \cdots, i'_p\}$ are two distinct permutations of $\{1, \cdots, p\}$. Let $t = \min\{j \in \{2, \cdots, p\} : i_j \neq i'_j\}$. Then, there must exist some integer t' such that $i'_{t'} = i_t$ while $t < t' \leq p$. Notice that $(i_{t-1}, i'_{t'}) \in E(C_1)$. Hence, the cycle $C^* = \{i_1 \rightarrow i_2 \rightarrow \cdots \rightarrow i_{t-1} \rightarrow i'_{t'} \rightarrow i'_{t'+1} \rightarrow \cdots \rightarrow i'_p \rightarrow i_1\}$

contains edge (i_1, i_2) and has a length no more than p-1. Similar analysis on edge (i_1, i_2) can be applied to any other edge of C_1 .

Proof of Lemma 6: For the ease of notation and without loss of generality, let us consider $\mathcal{J} = \{1, ..., n_s\}$ and denote $S_{\mathcal{J}} = \{s_1, ..., s_{n_s}\}$. Define a weighted multigraph associated with the TFM $G_{zv}^{\mathcal{J}}(\lambda)P_{\mathcal{J}} - I$ as $\mathbb{D}^{\mathcal{J}} = (\mathcal{V}_{\mathcal{J}}, \mathcal{E}_{\mathcal{J}}, W_{\mathcal{J}})$, where the vertex set $\mathcal{V}_{\mathcal{J}} = \{1, ..., n_s\}$, the edge set $\mathcal{E}_{\mathcal{J}} = \mathcal{E}_{\mathcal{I}}^0 \bigcup \mathcal{E}_I$ in which $\mathcal{E}_{\mathcal{I}}^0 = \{(j, i) : [G_{zv}^{\mathcal{J}}(\lambda)]_{ij} \neq 0\}$ and $\mathcal{E}_I = \{(i, i) : i = 1, ..., n_s\}$, and the weight set $W_{\mathcal{J}} = \{w(e) : w(e) = [G_{zv}^{\mathcal{J}}(\lambda)]_{ij}s_j$ for $e = (j, i) \in \mathcal{E}_{\mathcal{I}}^0$, w(e) = -1 for $e \in \mathcal{E}_I\}$. Moreover, for an edge $e = (i, j) \in \mathcal{E}_{\mathcal{I}}^0$, define $\bar{w}(e) = [G_{zv}^{\mathcal{J}}(\lambda)]_{ij}$. From this definition, some vertices may have multiple self-loops, which leads to the term "multigraph". Let \tilde{S}_{n_s} be the collection of all matchings of $\mathbb{D}^{\mathcal{J}}$ with size n_s , and denote the *i*-th matching by C_i . It is well-known that each matching C_i corresponds to a collection of disjoint cycles that span $\mathbb{D}^{\mathcal{J}}$ [32]. From the definition of determinant [11], we have

$$\det(G_{zv}^{\mathcal{J}}(\lambda)P_{\mathcal{J}} - I) = \sum_{C_i \in \tilde{S}_{n_s}} \operatorname{sgn}(C_i) \prod_{e \in C_i} w(e), \quad (25)$$

where $sgn(C_i) \in \{-1, 1\}$ is the sign associated with C_i .

Notice that a nonzero term $\prod_{e \in C_i} w(e)$ in (25) could either be a monomial of $\{s_1, ..., s_{n_s}\}$ depending on λ , a monomial of $\{s_1, ..., s_{n_s}\}$ independent of λ , or the constant $(-1)^{n_s}$. The necessity is then obvious, since if there dose not exist a λ cycle in $\mathbb{L}^{\mathcal{J}}$ (therefore neither in $\mathbb{D}^{\mathcal{J}}$), there exists no term in $\det(G_{zv}^{\mathcal{J}}(\lambda)P_{\mathcal{J}}-I)$ that depends on the variable λ .

To show the sufficiency, notice that in the digraph $\mathbb{D}^{\mathcal{J}}$, all outgoing edges from a common vertex $i \in \mathcal{V}_{\mathcal{J}}$ have weights with the same factor s_i (excluding the self-loop with weight -1). This leads to the fact that for two distinct matchings C_i and C_j , their associated terms $\prod_{e \in C_i} w(e)$ and $\prod_{e \in C_j} w(e)$ could cancel each other out. Suppose that there exists at least one λ -cycle in $\mathbb{L}^{\mathcal{J}}$, and so does in $\mathbb{D}^{\mathcal{J}}$ by definition. Denote the λ -cycle which has the shortest length among all these λ -cycles in $\mathbb{D}^{\mathcal{J}}$ by $\overline{C}_{\min} = \{i_1 \rightarrow$ $\cdots \rightarrow i_{k_{\min}} \rightarrow i_1\}$, where k_{\min} is the length of \overline{C}_{\min} . Notice that \overline{C}_{\min} may not be unique. Denote by \widetilde{C}_{\min} the matching in $\mathbb{D}^{\mathcal{J}}$ constituted by \overline{C}_{\min} and the rest $n_s - k_{\min}$ self-loops with weights -1. We declare that the term associated with \widetilde{C}_{\min} , expressed in (26), where $k_{\min} + 1$ is defined to be 1 and the sign is ignored, cannot be varnished by other terms in $\det(G_{zv}^{\mathcal{J}}(\lambda)P_{\mathcal{J}} - I)$.

$$\prod_{j=1}^{k_{\min}} \bar{w}((i_j, i_{j+1})) \prod_{j=1}^{k_{\min}} s_{i_j}$$
(26)

To show this, first observe that there does not exist a set of vertices $\mathcal{Z}_s^c \subseteq \{1, ..., n_s\} \setminus \{i_1, ..., i_{k_{\min}}\}$, such that $\mathcal{Z}_s^c \cup \{i_1, ..., i_{k_{\min}}\}$ forms a larger cycle containing \bar{C}_{\min} and corresponds to a monomial of the form $f(\lambda) \prod_{j=1}^{k_{\min}} s_{i_j}$, where $f(\lambda) \in F(\lambda)$. That's because, if a new vertex $i^* \in \mathcal{Z}_s^c$ is included in this larger cycle, then the outgoing edge from i^* in this cycle has a weight with factor s_{i^*} , leading to a monomial containing factor $s_{i^*} \prod_{j=1}^{k_{\min}} s_{i_j}$. Next, in the subgraph of $\mathbb{D}^{\mathcal{J}}$ induced by $\{i_1, ..., i_{k_{\min}}\}$, denoted by $\mathbb{D}_{C_{\min}}^{\mathcal{J}}$, suppose that there exists another λ -cycle $\bar{C}' = \{i'_1 \rightarrow \cdots \rightarrow i'_{k_{\min}} \rightarrow i'_1\}$ which is distinct from \bar{C}_{\min} . Then, according to Lemma 5, for every edge e in $E(\bar{C}_{\min}) \bigcup E(\bar{C}')$, there exists a cycle in $\mathbb{D}_{\bar{C}_{\min}}^{\mathcal{J}}$ with length not exceeding $k_{\min} - 1$ that contains e. Consequently, a λ -cycle with length less than k_{\min} emerges in $\mathbb{D}^{\mathcal{J}}$, which is contrary to the shortest length assumption of \bar{C}_{\min} . Therefore, among all the terms $\prod_{e \in C_i} w(e)$ which has the form $f(\lambda) \prod_{j=1}^{k_{\min}} s_{i_j}$ where $f(\lambda) \in F(\lambda)$, there is only one term that corresponds to a matching containing a λ -edge, while all the rest correspond to matchings that consist of only constant-edges

(possibly including self-loops with weight -1). These terms have the form of $a \prod_{j=1}^{k_{\min}} s_{i_j}$ where $a \in \mathbb{R}$ is constant. Hence, the coefficient of monomial $\prod_{j=1}^{k_{\min}} s_{i_j}$ in $\det(G_{zv}^{\mathcal{J}}(\lambda)P_{\mathcal{J}}-I)$ has the form

$$\tilde{a} + \prod_{j=1}^{k_{\min}} \bar{w}((i_j, i_{j+1})),$$
 (27)

where the assocaited sign is ignored, and $\tilde{a} \in \mathbb{R}$ is the sum of all possible aforementioned constants a. From the definition of $G_{zv}(\lambda)$, $\bar{w}(e)$ for a λ -edge e has the form of $\alpha + f(\lambda)$ with $f(\lambda)$ being a nonzero strictly proper fraction, $\alpha \in \mathbb{R}$. Consequently, $\prod_{j=1}^{k_{\min}} \bar{w}((i_j, i_{j+1}))$ always has the form of $\hat{\alpha} + \hat{f}(\lambda)$, where $\hat{f}(\lambda)$ is a nonzero strictly proper fraction and $\hat{\alpha} \in \mathbb{R}$, which further leads to (27) equaling $\tilde{\alpha} + \hat{\alpha} + \hat{f}(\lambda)$. As a result, there is a term $\hat{f}(\lambda) \prod_{j=1}^{k_{\min}} s_{i_j}$ in det $(G_{zv}^{\mathcal{J}}(\lambda)P_{\mathcal{J}} - I)$ depending on both $S_{\mathcal{J}}$ and λ that cannot be cancelled out by other terms. It further leads to that $G_{zv}^{\mathcal{J}}(\lambda)P_{\mathcal{J}} - I$ has at least one zero depending on $S_{\mathcal{J}}.^{6}$

Proof of Lemma 7: Let $R_1 = \{1, ..., k\}$, $C_1 = \{1, ..., k\}$, and $C_2 = \{k + 1, ..., k + q\}$. It is obvious that $G_{zv}(\lambda)P - I$ is of FRGR, as $\det(G_{zv}(\lambda)P - I)$ contains a term $(-1)^k$ which cannot be zeroed out. Hence, for any $j \in C_2$, $[G_{zv}(\lambda)P - I, G_{zu}(\lambda)]_{R_1, C_1 \cup C_2 \setminus \{j\}}$ is of FRGR. It remains to prove the case where $j \in C_1$. For this

purpose, define the weighted multigraph $\mathbb D$ associated with $[G_{zv}(\lambda)P - I \ G_{zu}(\lambda)]$ in the same way stated in the proof of Lemma 6. Moreover, denote the vertex set of \mathbb{D} by $\mathcal{Z} \cup \mathcal{U}$ with $\mathcal{Z} = \{z_1, ..., z_k\}, \mathcal{U} = \{u_1, ..., u_q\}$. Then, it can be seen that for any $j \in C_1$, $[G_{zv}(\lambda)P - I \ G_{zu}(\lambda)]_{R_1, C_1 \cup C_2 \setminus \{j\}}$ corresponds to the digraph obtained by deleting all the outgoing edges from vertex z_j in \mathbb{D} . According to the reachability of z_j , there is a $u_i \in \mathcal{U}$ such that a path from u_i to z_j exists in \mathbb{D} . Denote $\mathbb{D}^{(i)}$ the subgraph of \mathbb{D} induced by vertices $\{u_i, z_1, ..., z_k\}$. Let the path $\mathcal{P} \triangleq \{u_i \rightarrow z_{i_1} \rightarrow \cdots \rightarrow z_{i_{d-1}} \rightarrow z_j\}$ be the shortest path from u_i to z_j in $\mathbb{D}^{(i)}$, whose length is d, where $\{i_1,...,i_{d-1}\} \subseteq [k]$. Let $\mathbb{D}_d^{(i)}$ be the subgraph of $\mathbb{D}^{(i)}$ induced by vertices $\{u_i, z_{i_1}, ..., z_{i_{d-1}}, z_j\}$. Similarly to the proof of Lemma 6, it can be seen that the path \mathcal{P} and all self-loops with weights -1 associated with each vertex of $\mathbb{Z} \setminus \{z_{i_1}, ..., z_{i_{d-1}}, z_j\}$ constitute a matching with size k, denoted by $C_{\mathcal{P}}$. This matching corresponds to a term with the monomial $s_{i_1}s_{i_2}...s_{i_{d-1}}$ in $\det([G_{zv}(\lambda)P - I \ G_{zu}(\lambda)]_{R_1,C_1 \setminus \{j\} \cup \{i+k\}})$. It is declared that among all matchings with size k in $\mathbb{D}^{(i)}$, except $C_{\mathcal{P}}$, none corresponds to a term with the monomial $s_{i_1}s_{i_2}...s_{i_{d-1}}$. We can demonstrate this by contradiction. If such matching exists, the only possible case is that, there is a path from u_i to z_j with length d in $\mathbb{D}_d^{(i)}$ other than \mathcal{P} . However, by Lemma 5, this means that a path from u_i to z_j exists with length no more than d-1, causing a contradiction to the shortest path assumption. To show this, one just needs to virtually add an edge (z_j, u_i) to $\mathbb{D}_d^{(i)}$. Then a path from u_i to z_j always corresponds to a

⁶This can be shown as follows. Let $d_*(\lambda) = \det(\lambda I - A_{xx})$, $\hat{f}(\lambda) = \frac{n_1(\lambda)}{d_1(\lambda)}$, where $n_1(\lambda)$ and $d_1(\lambda)$ are coprime and their degrees $\deg n_1(\lambda) < \deg d_1(\lambda)$. We have proven that $\det(G_{zv}^{\mathcal{J}}(\lambda)P_{\mathcal{J}} - I)$ has a nonvanished component $(\tilde{\alpha} + \hat{\alpha} + \hat{f}(\lambda))\prod_{j=1}^{k_{\min}} s_{i_j} + (-1)^{n_s} = \frac{[(\tilde{\alpha} + \hat{\alpha})d_*(\lambda) + \frac{n_1(\lambda)d_*(\lambda)}{d_1(\lambda)}]\prod_{j=1}^{k_{\min}} s_{i_j} + (-1)^{n_s}d_*(\lambda)}{d_*(\lambda)}$. Hence, $d_*(\lambda) \det(G_{zv}^{\mathcal{J}}(\lambda)P_{\mathcal{J}} - I)$ has n zeros, where n is the dimension of A_{xx} . Suppose that all zeros of $G_{zv}^{\mathcal{J}}(\lambda)P_{\mathcal{J}} - I$ are independent of $S_{\mathcal{J}}$. Then, the zero set of $d_*(\lambda) \det(G_{zv}^{\mathcal{J}}(\lambda)P_{\mathcal{J}} - I)$ must be $\sigma(A_{xx})$ by setting $s_i|_{i=1}^{n_s} = 0$. This further requires that $(\tilde{\alpha} + \hat{\alpha})d_*(\lambda) + \frac{n_1(\lambda)d_*(\lambda)}{d_1(\lambda)}$ has a zero set $\sigma(A_{xx})$. However, this is impossible, as deg $\frac{n_1(\lambda)d_*(\lambda)}{d_1(\lambda)} < \deg d_*(\lambda)$. This contradition shows that there exists at least one zero of $G_{zv}^{\mathcal{J}}(\lambda)P_{\mathcal{J}} - I$ not belonging to $\sigma(A_{xx})$ for almost every value of $S_{\mathcal{J}}$. That is, $G_{zv}^{\mathcal{J}}(\lambda)P_{\mathcal{J}} - I$ has at least one zero depending on $S_{\mathcal{J}}$.

cycle in Lemma 5. Hence, the monomial $s_{i_1}s_{i_2}...s_{i_{d-1}}$ cannot be canceled in det $([G_{zv}(\lambda)P - I \ G_{zu}(\lambda)]_{R_1,C_1 \setminus \{j\} \cup \{i+k\}})$, making $[G_{zv}(\lambda)P - I \ G_{zu}(\lambda)]_{R_1,C_1 \cup C_2 \setminus \{j\}}$ FRGR.

Proof of Lemma 8: The proof follows similar ideas to those of [20, Lemma 5.3]. Suppose that there exists a zero of $[G_{zv}(\lambda)P-I \ G_{zu}(\lambda)]$ depending on S, denoted by λ^* . Then, inspired by [20, Lemma 5.3], it suffices to see λ^* as a transcendental element over \mathbb{R} , since λ^* depends on the algebraically independent elements $s_1, ..., s_k$. Choosing the square submatrix $G_{zv}(\lambda)P - I$ of $[G_{zv}(\lambda)P - I \ G_{zu}(\lambda)]$, it holds that $\det(G_{zv}(\lambda^*)P - I) = 0$ since λ^* is the zero, which means that $\{\lambda^*\} \cup \{s_1, ..., s_k\}$ is algebraically dependent over \mathbb{R} . According to the property of algebraic independence [20, Lemma 2.1], there exists some $s_{i^*} \in \{s_1, ..., s_k\}$ such that $\{\lambda^*\} \cup \{s_1, ..., s_k\} \setminus \{s_{i^*}\}$ is algebraically independent over \mathbb{R} . On the other hand, by Lemma 7, for any $i^* \in [k]$, deleting the i^* -th column from $[G_{zv}(\lambda)P - I \ G_{zu}(\lambda)]$, the obtained matrix is of FRGR. This means that, at least one nonsingular $k \times k$ submatrix of $[G_{zv}(\lambda)P - I \ G_{zu}(\lambda)]$ does not contain s_{i^*} . Denote the determinant of such submatrix by $D(S \setminus \{s_{i^*}\}, \lambda^*)$, then $D(S \setminus \{s_{i^*}\}, \lambda^*) = 0$ holds. It follows that $\{\lambda^*\} \cup$ $\{s_1, ..., s_k\} \setminus \{s_{i^*}\}$ is algebraically dependent over \mathbb{R} , causing a contradiction.

Proof of Proposition 4: Define a digraph associated with $[PG_{zv}(\lambda) \ PG_{zu}(\lambda)]$ as $\hat{\mathbb{T}}_{\Sigma} = (\mathcal{V} \cup \mathcal{U}, \mathcal{E}_{\mathcal{V}\mathcal{V}} \cup \mathcal{E}_{\mathcal{U}\mathcal{V}})$, where $\mathcal{U} \triangleq \{u_1, ..., u_{M_u}\}, \ \mathcal{V} \triangleq \{v_1, ..., v_{M_v}\}, \ \mathcal{E}_{\mathcal{V}\mathcal{V}} = \{(v_i, v_j) : [PG_{zv}(\lambda)]_{ji} \neq 0\}$ and $\mathcal{E}_{\mathcal{U}\mathcal{V}} = \{(u_i, v_j) : [PG_{zu}(\lambda)]_{ji} \neq 0\}$. Noting that all nonzero entries of P are independent, it turns out that $[PG_{z\star}(\lambda)]_{ji} \neq 0$, if and only if there exists $l \in [M_z]$ such that $P_{jl} \neq 0$ and $[G_{z\star}(\lambda)]_{li} \neq 0$, where $\star = v$ or u. Relabel vertices in \mathbb{T}_{Σ} as $\bigcup_{i=1}^{N} \mathcal{U}_i \triangleq \{u_1, ..., u_{M_u}\}, \bigcup_{i=1}^{N} \mathcal{Z}_i \triangleq \{z_1, ..., z_{M_z}\}$ and $\bigcup_{i=1}^{N} \mathcal{V}_i \triangleq \{v_1, ..., v_{M_v}\}$ according to their correspondences in $\hat{\mathbb{T}}_{\Sigma}$. Then, \mathbb{T}_{Σ} and $\hat{\mathbb{T}}_{\Sigma}$ are related in the following way: $(v_i, v_j) \in \mathcal{E}_{\mathcal{V}\mathcal{V}}$ (resp. $(u_i, v_j) \in \mathcal{E}_{\mathcal{U}\mathcal{V}}$) in $\hat{\mathbb{T}}_{\Sigma}$, if and only if there is a triple (v_i, z_i^*, v_j) for some i^* , such that $(v_i, z_i^*), (z_i^*, v_j) \in \mathcal{E}_{\Sigma}$ (resp., a triple (u_i, z_i^*, v_j) with $(u_i, z_i^*), (z_i^*, v_j) \in \mathcal{E}_{\Sigma}$) in \mathbb{T}_{Σ} . It can further be validated that, there exists at least one input-unreachable λ -cycle in $\hat{\mathbb{T}}_{\Sigma}$.

Define $H(\lambda)$ and $G(\lambda)$ as $H(\lambda) \triangleq VG_{zu}(\lambda), G(\lambda) \triangleq$ $VG_{zv}(\lambda)$ respectively. Noting that $P = UP_d V$ and $P_d \triangleq$ $\operatorname{diag}\{s_i|_{i=1}^k\}$, it can be seen that $[PG_{zv}(\lambda)]_{ij} \neq 0$, i.e., $[UP_dVG_{zv}(\lambda)]_{ij} \neq 0$ (resp. $[PG_{zv}(\lambda)]_{ij}$ depends on λ), if and only if there exists an $l \in [k]$, such that $U_{il} \neq 0$ and $[P_d G(\lambda)]_{lj} \neq 0$ 0, where the latter is equivalent to $[G(\lambda)]_{lj} \neq 0$ (resp. $[G(\lambda)]_{lj}$ depends on λ). Similar analysis is valid for $PG_{zu}(\lambda)$. Hence, it turns out that $[PG_{zv}(\lambda) \ PG_{zu}(\lambda)]$ has the same sparsity pattern as $[U * G(\lambda) U * H(\lambda)]$, where the operation "*" is defined as the same as matrix multiplication except that the involved additions and multiplications between two scalar elements are logic operations OR and AND between binaries respectively (here binarity refers to whether an entry is zero or nonzero). Furthermore, since each column of U has only one nonzero entry from its definition, no cancellation occurs between two addends in obtaining $G(\lambda)U$. This means that $[VG_{zv}(\lambda)U VG_{zu}(\lambda)]$ has the same sparsity pattern as $[G(\lambda) * U H(\lambda)]$. With these observations, we will show that $\hat{\mathbb{T}}_{\Sigma}$ and \mathbb{L}_{Σ} have the same properties w.r.t. the existence of λ -cycles and their input-reachabilities by leveraging the correspondence in sparsity pattern between their associated matrices $[U * G(\lambda) U * H(\lambda)]$ and $[G(\lambda) * U H(\lambda)]$.

To this end, denote the set of vertices of \mathbb{L}_{Σ} by $\mathcal{W} \cup \mathcal{U}$ with $\mathcal{W} = \{w_1, ..., w_k\}$ and $\mathcal{U} = \{u_1, ..., u_{M_u}\}$. Suppose that there is a λ -cycle in \mathbb{L}_{Σ} , denoted by $\mathcal{C}_1 \triangleq \{w_{i_1} \to w_{i_2} \to$

 $\cdots \to w_{i_s} \to w_{i_1}$. Assume that (w_{i_1}, w_{i_2}) is a λ -edge without loss of generality. Moreover, suppose that there is a path from $u_{\overline{i}_0} \in \overline{\mathcal{U}}$ to $w_{\overline{i}_r} \in \{w_{i_1}, ..., w_{i_s}\}$, and denote such path by $\{u_{\overline{i}_0} \rightarrow w_{\overline{i}_1} \rightarrow \cdots \rightarrow w_{\overline{i}_r}\}$. This means that the $(\overline{i}_1, \overline{i}_0)$ -th entry of $H(\dot{\lambda})$, and the (\bar{i}_2, \bar{i}_1) -th,..., $(\bar{i}_r, \bar{i}_{r-1})$ -th,..., (i_2, i_1) -th,..., (i_s, i_{s-1}) th and (i_1, i_s) -th entries of $G(\lambda) * U$ are nonzeros. Note that $[G(\lambda) * U]_{ij} \neq 0$, if and only if there exists an $l \in [M_v]$ such that $[G(\lambda)]_{il} \neq 0$ and $U_{lj} \neq 0$. Hence, there exists a sequence of integers $\bar{k}_1, ..., \bar{k}_{r-1}, k_1, ..., k_s \in [M_v]$ (possibly with repeated values), such that $[G(\lambda)]_{i_{j+1},k_j} \neq 0$ and $U_{\bar{k}_j,\bar{i}_j} \neq 0$ for $j = 1, ..., r-1, [G(\lambda)]_{i_{j+1},k_j} \neq 0$ and $U_{k_j,i_j} \neq 0$ for j = 1, ..., s, where i_{s+1} is defined to be i_1 , and meanwhile $[G(\lambda)]_{i_2,k_1}$ depends on λ . Observe that whenever $[G(\lambda)]_{il} \neq 0$ and $U_{ji} \neq 0$, [U * $G(\lambda)]_{jl} \neq 0$. The above indicates that the (\bar{k}_2, \bar{k}_1) -th,..., $(k_{\bar{s}}, k_{r-1})$ th, (k_1, k_s) -th, $(k_2, k_1),...,(k_s, k_{s-1})$ -th entries of $U * G(\lambda)$ are nonzeros, where $\bar{s} \in [s]$, and $[U * H(\lambda)]_{\bar{k}_1,\bar{i}_0} \neq 0$. Then, there exists a sequence of edges $(u_{\bar{i}_0}, v_{\bar{k}_1}), ..., (v_{\bar{k}_{r-1}}, v_{k_{\bar{s}}}), ..., (v_{k_s}, v_{k_1}),$ $(v_{k_1}, v_{k_2}), ..., (v_{k_{s-1}}, v_{k_s})$ in $\hat{\mathbb{T}}_{\Sigma}$ (possibly with repeated edges) with (v_{k_1}, v_{k_2}) being a λ -edge. A λ -cycle containing edge (v_{k_1}, v_{k_2}) can always be found from these edges, and this λ -cycle is input-reachable.

Since every step of the above analysis is invertible, the direction that a (input-reachable) λ -cycle in $\hat{\mathbb{T}}_{\Sigma}$ indicates the existence of a (input-reachable) λ -cycle in \mathbb{L}_{Σ} follows a similar way. This further leads to Proposition 4.

Proof of Lemma 9: The necessity of (i) can be directly derived from Theorem 1 of [37], [36]. The necessity of (ii) can be validated by contradiction: if $M_z < \max_{1 \le i \le m} M_{ri}$, $\rho(\mathcal{M}(Q_1) \cap \mathcal{M}(Q_2)) \le M_z < \max_{1 \le i \le m} M_{ri}$, which never satisfies the condition of Proposition 5. The necessity of (iii) is a direct derivation of Condition (1) of Corollary 1 and the definition of \mathbb{T}_i .

To show the sufficiency, let Φ_{full} be the SCM with all of its entries being free parameters. Notice that if (i) of Lemma 9 is satisfied, $[Y_i^{(j)} Z_i^{(j)}]$ is of FRR whenever $m_{rij} > 0$ by using Lemma 3 inversely, which means that Q_{2i} is of FRR. Suppose $M_z \ge M_{ri}$ for all $i \in [m]$. Then, any M_{ri} columns of $Q_1 \triangleq [\Phi_{\text{full}}^{\mathsf{T}} I_{M_z}]$ are linearly independent. As Q_{2i} is of FRR, there exists M_{ri} columns of Q_{2i} which are linearly independent. As a result, $\rho(\mathcal{M}(Q_1) \cap \mathcal{M}(Q_{2i})) = M_{ri}$ per $i \in [m]$. If there is some $i \in [N]$ with $G_{zu}^{(i)}(\lambda) \neq 0$, it can be validated that Φ_{full} is sufficient to make all λ -edges in the associated n-ACG \mathbb{T}_{Σ} inputreachable. Therefore, Φ_{full} satisfies both conditions of Corollary 1, which is a feasible solution to Problem 2.

Proofs of Proposition 6 and Lemma 10 : We put both proofs together as they follow the same argument. The sketch is to find an instance of Problem 2 (resp. Problem 3) that is equivalent to the NP-hard minimal controllability problem in [23]. The latter problem is to determine the minimal number of states that need to be affected by an input to ensure controllability for a given state transition matrix [23]. Consider an NDS Σ with two subsystems Σ_1 and Σ_2 . The parameters are as follows: for a given $n \in \mathbb{N}$, let $A_{xx}^{(1)} \in \mathbb{R}^{n \times n}$ be a matrix with no repeated eigenvalues whose associated minimal controllability problem is NP-hard, whose construction can be referred to Theorem 1 of [23], $A_{xv}^{(1)} = I_n$, $A_{zv}^{(2)} = 0_{n \times n}$, $A_{zv}^{(2)} = I_n$, $B_{zu}^{(2)} = 0_{n \times 1}$, $B_{xu}^{(2)} = 0_{n \times 1}$, $A_{xv}^{(2)} = 1$, and the SCM to be determined $\Phi \in \{0, *\}^{(n+1) \times (n+1)}$. Then, it can be validated that, Problem 2 and Problem 3 are both equivalent to the minimal controllability problem associated with $A_{xx}^{(1)}$.

Proof of Proposition 7: Define functions $g_i(J) \triangleq \operatorname{rank}([Y_{iJ} \ Z_i])$ per $i \in [m]$. As $g_i(J)$ is a rank function

on the subset of column vectors of matrix $[Y_i \ Z_i]$, $g_i(J)$ is submodular and nondecreasing on $J \subseteq [M_v]$ [21]. Hence, $g(J) = \sum_{i=1}^m g_i(J)$ is submodular and nondecreasing. Denote the optimal solution to Problem 4 by J^* . From [31], it follows that $\sum_{i=1}^m M = \sum_{i=1}^m \operatorname{rank}(Z)$

$$\frac{|J_{\rm grd}|}{|J^*|} \le 1 + \log \frac{\sum_{i=1}^m M_{ri} - \sum_{i=1}^m \operatorname{rank}(Z_i)}{\sum_{i=1}^m M_{ri} - g(J_{T-1})}.$$
 (28)

Let $R_1^* \subseteq [M_v]$ be the set of indices of nonzero rows of Φ^* . Then, it is obvious that $||\Phi^*||_0 \ge |R_1^*|$. Let $\mathcal{B} \triangleq \{M_v + 1, ..., M_v + M_z\}$. Since Φ^* satisfies $f(\Phi^*) = \sum_{i=1}^m M_{ri}$, it means that $\rho(\mathcal{M}(Q_1(\Phi^*)) \cap \mathcal{M}(Q_{2i})) = M_{ri}$ per $i \in [m]$. That is, there is a collection $\{J_1, ..., J_m\}$ of subsets of $[M_v + M_z]$, such that $|J_i| = M_{ri}$, rank $(Q_{2i,J_i}) = M_{ri}$ and rank $(Q_1(\Phi^*)_{J_i}) = M_{ri}$. It further leads to that $J_i \setminus \mathcal{B} \subseteq R_1^*$, and $\rho(\mathcal{M}(\Omega(J_i \setminus \mathcal{B})) \cap \mathcal{M}(Q_{2i})) = M_{ri}$. Moreover, define $R_2^* \triangleq \bigcup_{i=1}^m (J_i \setminus \mathcal{B})$. Then, the above relations imply that $R_2^* \subseteq R_1^*$ and $g(R_2^*) = \sum_{i=1}^m M_{ri}$, i.e., R_2^* is feasible for Problem 4. Consequently, we have $|J^*| \leq |R_2^*| \leq |R_1^*| \leq ||\Phi^*||_0$.

By the definition of $Z_i^{(j)}$, per $i \in [m]$, $j \in [N]$, it holds $m_{rij} - \operatorname{rank}(Z_i^{(j)}) = m_{xj} - \operatorname{rank}([\lambda_i I - A_{xx}^{(j)} B_{xu}^{(j)}]) \le m_{xj} - \operatorname{rank}(\lambda_i I - A_{xx}^{(j)})$, where the last term is the geometric multiplicity of λ_i for $A_{xx}^{(j)}$. Combined with (28), summation of the above relations over [m] and [N] leads to the inequalities of Proposition 7.

Proof of Theorem 2: Let Φ^* denotes the optimal solution to Problem 3, Φ' the returned solution by Algorithm 1, and Φ_{opt} the optimal solution to Problem 2.

We first show the feasibility. For the obtained \mathbb{G}_{col} in the last iteration of Step 2 of Algorithm 1, we say a vertex is kcolored, if it is assigned with k different colors, $1 \leq k \leq k$ M_{rmax} . Let every vertex of $\mathbb{G}(J_1, ..., J_m)$ has the same colors as the corresponding vertex of \mathbb{G}_{col} . Considering the subgraph of $\mathbb{G}(J_1, ..., J_m)$ induced by J_i per $i \in [m]$, denoted by \mathbb{G}_{J_i} , each of its vertex is either 1-colored or k^+ -colored for some $k^+ > 1$. Recall that a vertex is k^+ -colored only if it has at least M_z differently 1-colored neighbors. Hence, all vertices in $J_i \cap \mathcal{B}$ are 1-colored. According to (19) in Algorithm 1, all those k^+ satisfies $k^+ \geq M_{ri}$. As a result, there always exists one combination of M_{ri} colors in \mathbb{G}_{J_i} , denoted by $J'_i \subseteq [M_z]$ with $|J'_i| = M_{ri}$, each color chosen from each vertex separately, such that \mathbb{G}_{J_i} is colored with the property that no two adjacent vertices share the same chosen color (for example, first choose the unique colors from those 1-colored vertices, then combinatorially choose one color from each of the k^+ -colored $(k^+ \geq M_{ri})$ vertices). By the relation between coloring and rank, it follows that $Q_1(\Phi')_{J'_i,J_i}$ has full generic rank. As $\operatorname{rank}(Q_{2i,J_i}) = M_{ri}$, we have $\rho(\mathcal{M}(Q_1(\Phi')) \cap \mathcal{M}(Q_{2i})) = M_{ri}$. This means that Φ' is feasible for Problem 3. The feasibility of the two-stage algorithm then follows from Propositions 4 and 5.

We then prove these approximation bounds. From the above analysis, it is clear that every vertex of \mathbb{G}_{col} is colored with no more than M_{rmax} colors. Combining Proposition 7, we have $||\Phi'||_0/||\Phi^*||_0 \leq M_{rmax}(\log(M_{def}) + 1)$. Moreover, if there does not exist a k^+ -colored vertex in \mathbb{G}_{col} for any $k^+ > 1$, then obviously $||\Phi'||_0/||\Phi^*||_0 \leq \log(M_{def}) + 1$. For the overall topology design procedure, by Corollary 1, it can be seen that subsystem links in an optimal solution Φ_{opt} to Problem 2 can be divided into two subsets. One subset functions as eliminating the FUMs, which is supposed to contain at least p_{ef}^* subsystem links, and the other functions as eliminating the input-unreachable λ edges, which is supposed to contain at least p_{eu}^* subsystem links (these two subsets may overlap). It turns out that both p_{ef}^* and p_{eu}^* do not increase with the addition of any set of subsystem links to the corresponding NDS. Hence, we have

$$p_{\text{ef}}^* + p_{\text{eu}}^* \le 2 ||\Phi_{\text{opt}}||_0, ||\Phi^*||_0 \le p_{\text{ef}}^*.$$

On the other hand, given a collection of disconnected subsystems $\Sigma_{1,...,\Sigma_N}$, it holds that $p_{ius} \leq p_{eu}^*$, recalling that p_{ius} is the number of input-unreachable source SCCs that contains an λ -edge in $\mathbb{T}_{\Sigma s1}$. This is obvious, as the existence of p_{ius} input-unreachable λ -edges in different source SCCs of $\mathbb{T}_{\Sigma s1}$, indicates that at least p_{ius} subsystem links should be added to $\bigcup_{i=1}^N \mathbb{T}_i$ to make the corresponding input-unreachable λ -edges therein input-reachable. Hence, the two-stage algorithm returns a Φ with sparsity $p_{ius} + ||\Phi'||_0 \leq p_{eu}^* + M_{rmax}(\log(M_{def}) + 1)p_{ef}^* \leq M_{rmax}(1 + \log(M_{def}))(p_{eu}^* + p_{ef}^*) \leq 2M_{rmax}(\log(M_{def}) + 1)||\Phi_{opt}||_0$. Therefore, the topology design procedure overall has an $O(2M_{rmax}\log(M_{def}))$ approximation.

REFERENCES

- B. D. O. Anderson and H. Hong, Structural controllability and matrix nets, Int. J. Contr., vol. 35, no. 3, pp. 397-416, 1982.
- [2] R. Amirreza, M. Ji, M. Mesbahi, and M. Egerstedt, controllability of multiagent systems from a graph-theoretic perspective, *SIAM J. Contr. Optim.*, vol. 48, no. 1, pp. 162-186, 2009.
- [3] S. Arora and B. Boaz, Computational Complexity: a Modern Approach, Cambridge University Press, 2009.
- [4] A. Chapman, M. N. Abdolyyousefi, and M. Mesbahi, Controllability and observability of network-of networks via cartesian products, *IEEE Trans. Automat. Contr.* vol. 59, no. 10, pp. 2668-2679, 2014.
- [5] A. Clark, B. Alomair, L. Bushnell, et al, Input selection for performance and controllability of structured linear descriptor systems, *SIAM J. Contr. Optim.*, vol. 55, no. 1, pp. 457-485, 2017.
- [6] J. Corfmat and A. S. Morse, Structurally controllable and structurally canonical systems, *IEEE Trans. Automat. Contr.*, vol. 21, no. 1, pp. 129-131, 1976.
- [7] J. Corfmat and A. S. Morse, Decentralized control of linear multivariable systems, *Automatica*, vol. 12, no. 5, pp. 479-495, 1976.
- [8] J. F. Carvalho, S. Pequito, A. P. Aguiar, et al., Composability and controllability of structural linear time-invariant systems: distributed verification, *Automatica*, vol. 78, pp. 123-134, 2017.
- [9] N. J. Cowan, E. J. Chastain, D. A. Vilhena, et al., Nodal dynamics, not degree distributions, determine the structural controllability of complex networks, *PloS One*, vol. 7, no. 6, e38398, 2012.
- [10] J. M. Dion, C. Commault, and J. Van DerWoude, Generic properties and control of linear structured systems: a survey, *Automatica*, vol. 39, pp. 1125-1144, 2003.
- [11] R. A. Horn and C. R. Johnson, *Topics in Matrix Analysis*, Cambridge University Press, 1991.
- [12] V. Kabanets and R. Impagliazzo, Derandomizing polynomial identity tests means proving circuit lower bounds, *Comp. Comple.*, vol. 13, pp. 1-46, 2004.
- [13] T. Kailath, Linear Systems, Englewood Cliffs, NJ: Prentice Hall, 1980.
- [14] S. Kruzick, S. Pequito, S. Kar, et al, Structurally observable distributed networks of agents under cost and robustness constraints, *IEEE Trans. Sig. Info. Pr. Netw.*, DOI: 10.1109/TSIPN.2017.2681208, 2017.
- [15] C. Langbort, R. S. Chandra, and R. D'Andrea, Distributed control design for systems interconnected over an arbitrary graph, *IEEE Trans. Automat. Contr.*, vol. 49, no. 9, pp. 1502-1519, 2004.
- [16] F. Liu and A. S. Morse, Structural controllability of linear time-invariant systems, arXiv preprint arXiv:1707.08243, 2017.
- [17] C. T. Lin, Structural controllability, *IEEE Trans. Automat. Contr.*, vol. 19, no. 3, pp. 201-208, 1974.
- [18] Y. Y. Liu, J. J. Slotine, and A. L. Barabasi, Controllability of complex networks, *Nature*, vol. 473, no.7346, pp.167-173, 2011.
- [19] K. S. Lu and J. N. Wei, Rational function matrices and structural controllability and observability, *IEE Proc. D*, vol. 138. no. 4, pp. 388-394, 1991.
- [20] K. Murota, Refined study on structural controllability of descriptor systems by means of matroids, *SIAM J. Contr. Optim.*, vol. 25, no. 4, pp. 967-989, 1987.
- [21] K. Murota, Matrices and Matroids for Systems Analysis, Springer Science Business Media, 2009.
- [22] H. Mayeda and T. Yamada, Strong structural controllability, SIAM J. Contr. Optim., vol. 17, no. 1, pp. 123-138, 1979.
- [23] A. Olshevsky, Minimal controllability problems, *IEEE Trans. Contr. Contr. Netw. Syst.*, vol.1, no.3, pp. 249-258, 2014.

- [24] K. Ogata and Y. Yang, *Modern Control Engineering*, India: Prentice Hall, 2002.
- [25] F. Pasqualetti, S. Zampieri, and F. Bullo, Controllability metrics, limitations and algorithms for complex networks, *IEEE Trans. Contr. Netw. Syst.*, vol.1, no.1, pp. 40-52, 2014.
- [26] F. Pasqualetti, F. Dorfler, and F. Bullo, Attack detection and identification in cyber-physical systems, *IEEE Trans. Automat. Contr.*, vol. 58, no. 11, 2013.
- [27] A. Shpilka and A. Yehudayoff, Arithmetic circuits: A survey of recent results and open questions, *Found. Tren. Theor. Comput. S.*, vol. 5, pp. 207-388, 2010.
- [28] J. T. Schwartz, Fast probabilistic algorithms for verification of polynomial identities, J. Assoc. Comput. Mach., vol. 27, pp. 701-717, 1980.
- [29] A. Tsopelakos, M. A. Belabbas, and B. Gharesifard, Classification of the structurally controllable zero-patterns for driftless bilinear control systems, *IEEE Trans. Contr. Netw. Syst.*, doi: 10.1109/TCNS.2018.2834822, 2018.
- [30] J. L. Willems, Structural controllability and observability, Syst. & Control Lett., vol. 8, no. 1, pp. 5-12, 1986.
- [31] L. A. Wolsey, An analysis of the greedy algorithm for the submodular set covering problem, *Combinatorica*, vol. 2, no. 4, pp. 385-393, 1982.
- [32] D. B. West, *Introduction to Graph Theory*, Upper Saddle River: Prentice Hall, 2001.
- [33] S. H. Wang and E. J. Davison, On the stabilization of decentralized control systems, *IEEE Trans. Automat. Contr.*, vol. 18, no. 5, pp. 473-478, 1973.
- [34] K. Zhou, J. C. Doyle, and K. Glover, *Robust and Optimal Control*, New Jersey: Prentice Hall, 1996.
- [35] T. Zhou, On the controllability and observability of networked dynamic systems, *Automatica*, vol. 52, pp. 63-75, 2015.
- [36] T. Zhou, Minimal inputs outputs for subsystems in a networked system, *Automatica*, vol. 94, pp. 161-169, 2018.
- [37] Y. Zhang and T. Zhou, Controllability analysis for a networked dynamic system with autonomous subsystems, *IEEE Trans. Automat. Contr.*, vol. 62, no. 7, pp. 3048-3415, 2017.
- [38] Y. Zhang and T. Zhou, On the edge insertion/deletion and controllability distance of linear structural systems, in *Proc. IEEE Conf. Dec. Control*, pp. 2300-2305, 2017.
- [39] Y. Zhang and T. Zhou, Input matrix construction and approximation using a graphic approach, *Int. J. Contr.*, doi: 10.1080/00207179.2018.1519600, 2018.