# **Querying Complex Networks in Vector Space**

William L. Hamilton Payal Bajaj Marinka Zitnik Dan Jurafsky<sup>†</sup> Jure Leskovec

{wleif, pbajaj, jurafsky}@stanford.edu, {jure, marinka}@cs.stanford.edu Stanford University, Department of Computer Science, †Department of Linguistics

# **Abstract**

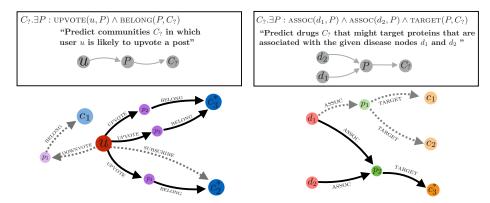
Learning vector embeddings of complex networks is a powerful approach used to predict missing or unobserved edges in network data. However, an open challenge in this area is developing techniques that can reason about *subgraphs* in network data, which can involve the logical conjunction of several edge relationships. Here we introduce a framework to make predictions about conjunctive logical queries i.e., subgraph relationships—on heterogeneous network data. In our approach, we embed network nodes in a low-dimensional space and represent logical operators as learned geometric operations (e.g., translation, rotation) in this embedding space. We prove that a small set of geometric operations are sufficient to represent conjunctive logical queries on a network, and we introduce a series of increasingly strong implementations of these operators. We demonstrate the utility of this framework in two application studies on networks with millions of edges: predicting unobserved subgraphs in a network of drug-gene-disease interactions and in a network of social interactions derived from a popular web forum. These experiments demonstrate how our framework can efficiently make logical predictions such as what drugs are likely to target proteins involved with both diseases X and Y? Together our results highlight how imposing logical structure can make network embeddings more useful for large-scale knowledge discovery.

## 1 Introduction

A wide variety of heterogeneous data can be naturally represented as networks of interactions between typed entities, and a fundamental task in machine learning is developing techniques to discover or predict unobserved edges using this network data. Link prediction [27, 28], recommender systems [11, 52], and knowledge base completion [6, 31] are all instances of this common task, where the goal is to predict unobserved edges between nodes in a network using an observed set of training edges. However, an open challenge in this domain is developing techniques to make predictions about unobserved network relationships that involve *set of edges*, or subgraphs, rather than just single edges. Formally, such predictions correspond to *conjunctive queries* on a network—i.e., the logical conjunction of a set of edge relationships—and they are relevant to a wide range of applications, including knowledge graph completion and social network analysis.

For example, given a biological interaction network—containing known interactions between drugs, diseases, and proteins—one might want to answer conjunctive queries, such as "what protein nodes are likely to be associated with diseases that have both symptoms X and Y?" Valid answers to such a query correspond to subgraphs in the network, but the challenge is that many edges in the network might be unobserved. Thus, the task is to develop a system that can infer unobserved edges in order to predict which nodes will satisfy a given conjunctive query.

This query prediction task is difficult because there are a combinatorial number of possible queries of interest, and any given conjunctive query can be satisfied by many (unobserved) subgraphs in a



**Figure 1:** Two example conjunctive queries on network data. In the boxes we show the query, its natural language interpretation, and the DAG that specifies this query's structure. Below these boxes we show subgraphs in the network that satisfy the query (solid lines), but note that in practice, some of these edges might be missing, and we need to predict these missing edges in order for the query to be answered. Dashed lines denote edges that are irrelevant to the query. The example on the left shows a path query on the Reddit data; note that there are multiple nodes that satisfy this query, as well as multiple paths that reach the same node. The example on the right shows a more complex query with a polytree structure on the biological interaction data.

network (Figure 1). For instance, a naive approach to make predictions about conjunctive queries would be the following: First, one would run an edge prediction model on all possible pairs of nodes, and—after obtaining these edge likelihoods—one would enumerate and score all candidate subgraphs that might satisfy a query. However, this would require computation time that is exponential in the number of query edges.

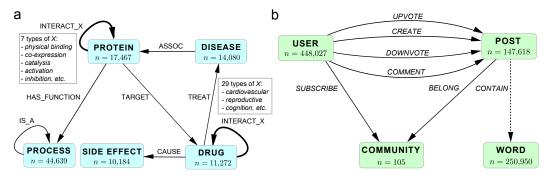
Here we address this challenge and develop network query embeddings (NQEs), an embedding-based framework that can efficiently make predictions about conjunctive queries on a network. The key idea behind NQEs is that we embed network nodes in a low-dimensional space and represent logical operators as learned geometric operations (e.g., translation, rotation) in this embedding space. After training, we can use the model to predict which nodes will satisfy any valid conjunctive query, even if the query involves unobserved subgraphs/edges in the network. Moreover, we can make this prediction *efficiently*, in time complexity that is linear in the number of edges in the query and constant with respect to the size of the input network. Formally, we prove that every valid conjunctive query can be faithfully represented as geometric operations in an embedding space. We demonstrate the utility of NQEs in two application studies involving networks with millions of edges: discovering new interactions in a biomedical drug interaction network (e.g., "predict drugs that might treat diseases associated with protein X") and predicting social interactions on the website Reddit (e.g., "recommend posts that user A is likely to downvote, but user B is likely to upvote").

# 2 Related Work

Our framework builds upon a wealth of previous research at the intersection of embedding methods, knowledge graph completion, and logical reasoning.

Logical reasoning and knowledge graphs. Recent years have seen significant progress in using machine learning to reason with relational data [18], especially within the context of knowledge graph embeddings [6, 20, 31, 32, 45, 48], probabilistic soft logic [3], and differentiable tensor-based logic [12, 17]. However, existing work in this area primarily focuses on using logical reasoning to improve edge prediction in knowledge graphs [15, 14, 30, 50], for example, by using logical rules as regularization [16, 23, 37, 39]. In contrast, we seek to directly make predictions about conjunctive logical queries. Another well-studied thread in this space involves leveraging knowledge graphs to improve natural language question answering (QA) [4, 5, 51]. However, the focus of these QA approaches is understanding natural language, whereas we focus on queries that are in logical form.

**Probabilistic databases**. Our research also draws inspiration from work on probabilistic databases [9, 13]. The primary distinction between our work and probabilistic databases is that we are attempting to use an observed set of interacting entities to predict new interactions. Whereas probabilistic databases seek to score existing predicates in a probabilistic fashion, we seek to use logical reasoning to discover *new* relationships from network data.



**Figure 2:** Schema diagrams for the biological interaction network and the Reddit data. Note that in the Reddit data words are only used as features for posts and are not used in any logical queries. Note also that for directed relationships, we add the inverses of these relationships to allow for a richer query space.

**Neural theorem proving**. Lastly, our work builds closely upon recent advancements in neural theorem proving [36, 46], which have demonstrated how neural networks can prove first-order logic statements in toy knowledge bases [38]. Our main contribution in this space is providing a highly efficient approach to embed a useful subset of first-order logic, demonstrating scalability to real-world network data with millions of edges.

# 3 Background and Preliminaries

We consider heterogeneous networks  $\mathcal{G}=(\mathcal{V},\mathcal{E})$  that consists of nodes  $v\in\mathcal{V}$  and directed edges  $e\in\mathcal{E}$  of various types. We will usually denote edges  $e\in\mathcal{E}$  as binary predicates  $e=\tau(u,v),\tau\in\mathcal{R}$ , where  $u,v\in\mathcal{V}$  are nodes with types  $\gamma_1,\gamma_2,\in\Gamma$ , respectively, and  $\tau:\gamma_1\times\gamma_2\to\{\mathtt{true},\mathtt{false}\}$  is the edge relation. When referring generically to nodes without considering their type we will generally use the letters u and v (with varying subscripts); however, in cases where type information is salient we will use distinct letters to denote nodes of different types (e.g., d for a disease node in a biological network and p for a protein node), and we omit subscripts whenever possible. Finally, we use lower-case script (e.g.,  $v_i$ ) for the actual nodes of a network and upper-case script for variables whose domain is the set of network nodes (e.g.,  $V_i$ ). Throughout this paper we use two real-world networks as running examples:

**Example 1:** A drug interaction network (Figure 2.a). This network is compiled from various public biomedical databases and consists of nodes corresponding to drugs, diseases, proteins, side effects, and biological processes (Appendix B). There are 42 different edge types in this network, including multiple edge types between proteins (e.g., co-expression, binding interactions), edges denoting known drug-disease treatment pairs, and edges denoting experimentally documented side-effects of drugs. In total this network contains over 8 million edges between 97,000 nodes.

**Example 2: Network of Reddit dynamics (Figure 2.b).** We also consider a network representation of Reddit, one of the most popular websites in the world. Reddit allows users to form topical communities, within which users can create and comment on posts (e.g., images, or links to news stories). We analyze all activity in 105 videogame related communities from May 1-5th, 2017 (Appendix B). In total this network contains over 4 million edges denoting interactions between users, communities and posts, with over 700,000 nodes in total (see Figure 2.b for the full schema).

#### 3.1 Conjunctive queries on a network

In this work we seek to make predictions about *conjunctive queries* over heterogeneous networks (Figure 1). Specifically, the queries  $q \in \mathcal{Q}(\mathcal{G})$  that we consider correspond to a conjunction of a set of binary edge relationships and can be written as:

$$q = V_? . \exists V_1, ..., V_m : e_1 \land e_2 \land ... \land e_n,$$

$$\text{where } e_i = \tau(v_j, V_k) \text{ for some } V_k \in \{V_?, V_1, ..., V_m\}, v_j \in \mathcal{V}, \tau \in \mathcal{R}$$

$$\text{or } e_i = \tau(V_j, V_k) \text{ for some } V_j, V_k \in \{V_?, V_1, ..., V_m\}, j \neq k, \tau \in \mathcal{R}.$$

In Equation (1),  $V_2$  denotes the *target variable* of the query, i.e., the node that we want the query to return, while  $V_1, ..., V_m$  are existentially quantified *bound variable nodes*. The edges  $e_i$  in the query

can involve these variable nodes as well as *anchor nodes*, i.e., non-variable/constant nodes that form the input to the query, denoted in lower-case as  $v_i$ .

To give a concrete example using the biological interaction network (Figure 2.a), consider the query "return all drug nodes that are likely to target proteins that are associated with a given disease node d." We would write this query as:

$$q = C_? . \exists P : \mathsf{ASSOC}(d, P) \land \mathsf{TARGET}(P, C_?),$$
 (2)

and we say that the answer or *denotation* of this query  $[\![q]\!]$  is the set of all drug nodes that are likely to be connected to node d on a length-two path following edges that have types TARGET and ASSOC, respectively. Note that d is an anchor node of the query: it is the input that we provide. In contrast, the upper-case nodes  $C_?$  and P, are variables defined within the query, with the P variable being existentially quantified. In terms of network structure, Equation (2) corresponds to a path. Figure 1 contains a visual illustration of this idea.

Beyond paths, queries of the form in Equation (1) can also represent more complex relationships. For example, the query "return all drug nodes that are likely to target proteins that are associated with the given disease nodes  $d_1$  and  $d_2$ " would be written as:

$$C_?$$
. $\exists P$ : ASSOC $(d_1, P) \land$  ASSOC $(d_2, P) \land$  TARGET $(P, C_?)$ .

In this query we have two anchor nodes  $d_1$  and  $d_2$ , and the query corresponds to a polytree (Figure 1).

In general, we define the dependency graph of a query q as the graph with edges  $\mathcal{E}_q = \{e_1, ..., e_n\}$  formed between the anchor nodes  $v_1, ..., v_k$  and the variable nodes  $V_7, V_1, ..., V_m$  (Figure 1). For a query to be valid, its dependency graph must be a directed acyclic graph (DAG), with the anchor nodes as the source nodes of the DAG and the query target as the unique sink node. The DAG structure ensures that there are no contradictions or redundancies.

Note that there is an important distinction between the query DAG, which contains variables, and a subgraph structure in the network that satisfies this query, i.e. a concrete assignment of the query variables (see Figure 1). For instance, it is possible for a query DAG to be satisfied by a subgraph in the network that contains cycles, e.g., by having two bound variables evaluate to the same node.

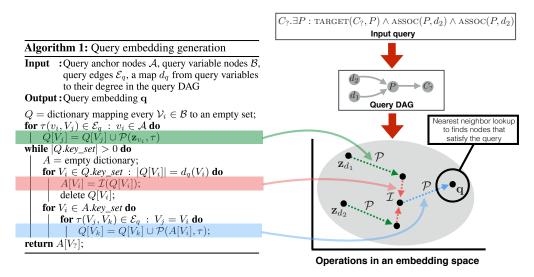
**Relation to standard conjunctive query languages**. If we view edge relations as binary predicates, the network queries defined by Equation (1) correspond to a standard conjunctive query language [1], with the restriction that we allow at most one free variable (i.e., the query target). However, unlike conjunctive queries on relational databases, we seek to discover or predict unobserved relationships in a complex network and not just answer queries that exactly satisfy a set of observed edges. In a formal sense, we assume that every query  $q \in \mathcal{Q}(\mathcal{G})$  has a some unobserved denotation set [q] that we are trying to predict, and we assume that [q] is not fully observed in our training data. To avoid confusion on this point, we also introduce the notion of the *observed denotation set* of a query, denoted [q]<sub>train</sub>, which corresponds to the set of nodes that exactly satisfy q according to our observed, training edges. Thus, our goal is to train using example query-answer pairs that are known in the training data, i.e.,  $(q, v^*), v^* \in [q]$ <sub>train</sub>, so that we can generalize to parts of the network that involve missing edges, i.e., so that we can make predictions for query-answer pairs that rely on edges which are unobserved in the training data  $(q, v^*), v^* \in [q] \setminus [q]$ <sub>train</sub>.

# 4 Proposed Approach

The key idea behind our approach is that we embed network nodes into a low-dimensional space while also optimizing geometric operators on this embedding space that correspond to logical operations on the original network. The core of our framework is Algorithm 1, which maps any conjunctive input query q to an embedding  $\mathbf{q} \in \mathbb{R}^d$  using two differentiable operators,  $\mathcal{P}$  and  $\mathcal{I}$ , described below. The goal is to optimize these operators—along with embeddings for all nodes in the network  $\mathbf{z}_v \in \mathbb{R}^d$ ,  $\forall v \in \mathcal{V}$ —so that a generated query embedding  $\mathbf{q}$  can be used to predict the likelihood that any node v satisfies the query q. In particular, we want to generate query embeddings  $\mathbf{q}$  and node embeddings  $\mathbf{z}_v$ , so that the likelihood or "score" that  $v \in [\![q]\!]$  is given by the distance between their respective embeddings:

$$score(\mathbf{q}, \mathbf{z}_v) = \frac{\mathbf{q} \cdot \mathbf{z}_v}{\|\mathbf{q}\| \|\mathbf{z}_v\|}.$$
 (3)

<sup>&</sup>lt;sup>1</sup>We use the cosine distance, but in general other distance measures could be used.



**Figure 3:** Overview of NQE framework. Given an input query q, we represent this query according to its DAG structure, then we use Algorithm 1 to generate an embedding of the query based on this DAG. Algorithm 1 starts with the embeddings of the query's anchor nodes and iteratively applies geometric operations  $\mathcal{P}$  and  $\mathcal{I}$  to generate an embedding  $\mathbf{q}$  that corresponds to the query. Finally, we can use the generated query embedding to predict the likelihood that a node satisfies the query, e.g., by nearest neighbor search in the embedding space.

In this view, our goal is to generate an embedding  $\mathbf{q}$  of a query that implicitly represents its denotation  $[\![q]\!]$ ; that is, we want to generate query embeddings so that  $\mathtt{score}(\mathbf{q}, \mathbf{z}_v) = 1, \forall v \in [\![q]\!]$  and  $\mathtt{score}(\mathbf{q}, \mathbf{z}_v) = 0, \forall v \notin [\![q]\!]$ . At inference time, we take a query q, generate its corresponding embedding  $\mathbf{q}$ , and then perform nearest neighbor search in the embedding space to find nodes that are likely to satisfy this query (Figure 3).

To generate the embedding  $\mathbf{q}$  for a query q using Algorithm 1, we (i) represent the query using its DAG dependency graph, (ii) start with the embeddings  $\mathbf{z}_{v_1},...,\mathbf{z}_{v_n}$  of its anchor nodes, and then (iii) we apply geometric operators,  $\mathcal{P}$  and  $\mathcal{I}$  (defined below) to these embeddings to obtain an embedding  $\mathbf{q}$  of the query. In particular, we introduce two key geometric operators, both of which can be interpreted as manipulating the denotation set associated with a query in the embedding space.

Geometric projection operator,  $\mathcal{P}$ : Given a query embedding  $\mathbf{q}$  and an edge type  $\tau$ , the projection operator  $\mathcal{P}$  outputs a new query embedding  $\mathbf{q}' = \mathcal{P}(\mathbf{q}, \tau)$  whose corresponding denotation is  $\llbracket q' \rrbracket = \cup_{v \in \llbracket q \rrbracket} N(v, \tau)$ , where  $N(v, \tau)$  denotes the set of nodes connected to v by edges of type  $\tau$ . Thus,  $\mathcal{P}$  takes an embedding corresponding to a set of nodes  $\llbracket q \rrbracket$  and produces a new embedding that corresponds to the union of all the neighbors of nodes in  $\llbracket q \rrbracket$ , by edges of type  $\tau$ . Following a long line of successful work on encoding edge and path relationships in networks [20, 31, 32], we implement  $\mathcal{P}$  as follows:

$$\mathcal{P}(\mathbf{q}, \tau) = \mathbf{R}_{\tau} \mathbf{q},\tag{4}$$

where  $\mathbf{R}_{\tau}^{d \times d}$  is a trainable parameter matrix for edge type  $\tau$ . In the base case, if  $\mathcal{P}$  is given a node embedding  $\mathbf{z}_v$  and edge type  $\tau$  as input, then it returns an embedding of the neighbor set  $N(v, \tau)$ .

Geometric intersection operator,  $\mathcal{I}$ : Suppose we are given a set of query embeddings  $\mathbf{q}_1, ..., \mathbf{q}_n$ , all of which correspond to queries with the same output node type  $\gamma$ . The geometric intersection operator  $\mathcal{I}$  takes this set of query embeddings and produces a new embedding  $\mathbf{q}'$  whose denotation corresponds to  $[\![q']\!] = \bigcap_{i=1,...,n} [\![q]\!]_i$ , i.e., it performs set intersection in the embedding space. While path projections of the form in Equation (4) have been considered in previous work on edge and path prediction, no previous work has considered such a geometric intersection operation. Motivated by recent advancements in deep learning on sets [35,49], we implement the intersection operator as:

$$\mathcal{I}(\{\mathbf{q}_1, ..., \mathbf{q}_n\}) = \mathbf{W}_{\gamma} \Psi \left( \{ \text{ReLU}(\mathbf{B}_{\gamma} \mathbf{q}_i), \forall i = 1, ... n \} \right), \tag{5}$$

where  $\Psi$  is a symmetric vector function (e.g., an elementwise mean or min of a set over vectors),  $\mathbf{W}_{\gamma}$ ,  $\mathbf{B}_{\gamma}$  are trainable transformation matrices for each node type  $\gamma \in \Gamma$ , and ReLU denotes a rectified linear unit. In principle, any sufficiently expressive neural network that operates on sets could be also employed as the intersection operator (e.g., a variant of Equation 5 with more hidden layers), as long as this network is permutation invariant on its inputs [49].

Query inference using  $\mathcal{P}$  and  $\mathcal{I}$ . Given the geometric projection operator  $\mathcal{P}$  (Equation 4) and the geometric intersection operator  $\mathcal{I}$  (Equation 5) we can use Algorithm 1 to efficiently generate an embedding  $\mathbf{q}$  that corresponds to any DAG-structured conjunctive query q on the network. To generate a query embedding, we start by projecting the anchor node embeddings according to their outgoing edges; then if a node has more than one incoming edge in the query DAG, we use the intersection operation to aggregate the incoming information, and we repeat this process as necessary until we reach the target variable of the query. In the end, Algorithm 1 generates an embedding  $\mathbf{q}$  of a query in  $O(d^2E)$  operations, where d is the embedding dimension and E is the number of edges in the query DAG. Using the generated embedding  $\mathbf{q}$  we can predict nodes that are likely to satisfy this query by doing a nearest neighbor search in the embedding space.

## 4.1 Theoretical analysis

Formally, we can show that in an ideal setting Algorithm 1 can exactly answer any conjunctive query on a network. This provides an equivalence between conjunctive queries on a network and sequences of geometric projection and intersection operations in an embedding space.

**Theorem 1.** Given a network  $\mathcal{G} = (\mathcal{V}, \mathcal{E})$ , there exists a set of node embeddings  $\mathbf{z}_v \in \mathbb{R}^d$ ,  $\forall v \in \mathcal{V}$ , geometric projection parameters  $\mathbf{R}_{\tau} \in \mathbb{R}^{d \times d}$ ,  $\forall \tau \in \mathcal{R}$ , and geometric intersection parameters  $\mathbf{W}_{\gamma}, \mathbf{B}_{\gamma} \in \mathbb{R}^{d \times d}, \forall \gamma \in \Gamma$  with d = O(|V|) such that for all DAG-structured queries  $q \in \mathcal{Q}(\mathcal{G})$  containing E edges the following holds: Algorithm 1 can compute an embedding  $\mathbf{q}$  of q using O(E) applications of the geometric operators  $\mathcal{P}$  and  $\mathcal{I}$  such that

$$\mathit{score}(\mathbf{q}, \mathbf{z}_v) = egin{cases} 0 & \mathit{if} \ v \notin \llbracket q 
rbracket_{\mathit{train}} \ \alpha > 0 & \mathit{if} \ v \in \llbracket q 
rbracket_{\mathit{train}} \end{cases},$$

i.e., the observed denotation set of the query  $[q]_{train}$  can be exactly computed in the embeddings space by Algorithm 1 using O(E) applications of the geometric operators  $\mathcal{P}$  and  $\mathcal{I}$ .

Theorem 1 is a consequence of the correspondence between tensor algebra and logic [12] combined with the efficiency of DAG-structured conjunctive queries [1], and the full proof is in Appendix A.

## 4.2 Node embeddings

In principle any efficient differentiable algorithm that generates node embeddings can be used as the base of our query embeddings. Here we use a standard "bag-of-features" approach [47]. We assume that every node of type  $\gamma$  has an associated binary feature vector  $\mathbf{x}_u \in \mathbb{Z}^{m_\gamma}$ , and we compute the node embedding as

$$\mathbf{z}_u = \frac{\mathbf{Z}_{\gamma} \mathbf{x}_u}{|\mathbf{x}_u|},\tag{6}$$

where  $\mathbf{Z}_{\gamma} \in \mathbb{R}^{d \times m_{\gamma}}$  is a trainable embedding matrix. In our experiments, the  $\mathbf{x}_u$  vectors are one-hot indicator vectors (e.g., each node gets its own embedding) except for posts in Reddit, where the features are binary indicators of what words occur in the post.

#### 4.3 Other variants of our framework

Above we outlined one concrete implementation of our NQE framework. However, in principle, our framework can be implemented with alternative geometric projection  $\mathcal{P}$  and intersection  $\mathcal{I}$  operators. In particular, the projection operator can be implemented using any composable, embedding-based edge prediction model, as defined in Guu et al., 2015 [20]. For instance, we also consider variants of the geometric projection operator based on DistMult [48] and TransE [6]. In the DistMult model the matrices in Equation (4) are restricted to be diagonal, whereas in the TransE variant we replace Equation (4) with a translation operation,  $\mathcal{P}_{\text{TransE}}(\mathbf{q},\tau) = \mathbf{q} + \mathbf{r}_{\tau}$ . Note, however, that our proof of Theorem 1 relies on specific properties of projection operator described in Equation (4).

## 4.4 Model training

The geometric projection operator  $\mathcal{P}$ , intersection operator  $\mathcal{I}$ , and node embedding parameters can be trained using stochastic gradient descent on a max-margin loss. To compute this loss given a

**Table 1:** Accuracy on test queries for different variants of our framework. Results are macro-averaged across queries with different DAG structures (Figure 4, bottom). For queries involving intersections, we evaluate both using standard negative examples as well as "hard" negative examples (Section 4.4), giving both measures equal weight in the macro-average. Figure 4 breaks down the performance of the best model by query type.

		Bio data			Reddit data		
		Bilinear	DistMult	TransE	Bilinear	DistMult	TransE
NQE training	AUC	91.0	90.7	88.7	76.4	73.3	75.9
	APR	91.5	91.3	89.9	78.7	74.7	78.4
Edge training	AUC	79.2	86.7	78.3	59.8	72.2	73.0
	APR	78.6	87.5	81.6	60.1	73.5	75.5

training query q, we uniformly sample a positive example node  $v^* \in [\![q]\!]_{\text{train}}$  and negative example node  $v_N \notin [\![q]\!]_{\text{train}}$  from the training data and compute:

$$\mathcal{L}(q) = \max(0, 1 - \mathsf{score}(\mathbf{q}, \mathbf{z}_{v^*}) + \mathsf{score}(\mathbf{q}, \mathbf{z}_{v_N})). \tag{7}$$

For queries involving intersection operations, we use two types of negative samples: "standard" negative samples are randomly sampled from the subset of nodes that have the correct type for a query; in contrast, "hard" negative samples correspond to nodes that satisfy the query if a logical conjunction is relaxed to a disjunction. For example, for the query "return all drugs that are likely to treat disease  $d_1$  and  $d_2$ ", a hard negative example would be diseases that treat  $d_1$  but not  $d_2$ .

# 5 Experiments

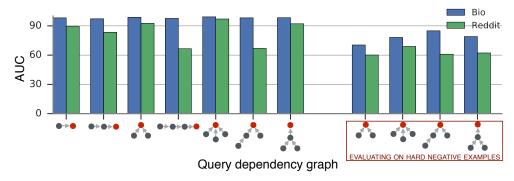
We run experiments on the biological interaction network (Bio) and Reddit datasets described in Section 3. Code and data is available at https://github.com/williamleif/netquery.

Query sampling. We use the following approach to sample example queries from a network, i.e., pairs  $(q, v^*)$ , where q is a query and  $v^*$  is a node that satisfies this query. In our sampling scheme, we sample a fixed number of example queries for each possible query DAG structure (Figure 4, bottom). In particular, given a DAG structure with E edges—specified by a vector  $\mathbf{d} = [d_1, d_2, ..., d_E]$  of node out degrees, which are sorted in topological order [44] —we sample edges using the following procedure: First we sample the query target node (i.e., the root of the DAG); next, we sample  $d_1$  out-edges from this node and we add each of these sampled nodes to a queue; we then iteratively pop nodes from the queue, sampling  $d_{i+1}$  neighbors from the ith node popped from the queue, and so on. We use simple rejection sampling to cope with cases where the sampled nodes cannot satisfy a particular DAG structure.

To sample training queries using the above approach, we first remove 10% of the edges uniformly at random from the network and then perform sampling on this downsampled network (which we call the training network). To sample test queries, we sample from the original network (i.e., the complete network without any removed edges), but we ensure that the test query examples are not directly answerable in the training network. In other words, we ensure that every test query relies on at least one deleted edge (i.e., that for every test query example  $(q, v^*), v^* \notin [\![q]\!]_{\text{train}}$ ). This train/test setup ensures that a trivial baseline—which simply tries to answer a query by template matching on the observed training edges—will have an accuracy that is no better random guessing on the test set.

**Training, validation, and test set details.** For training we sampled  $10^6$  queries with two edges and  $10^6$  queries with three edges, with equal numbers of samples for each different type of query DAG structure. For testing, we sampled 10,000 test queries for each DAG structure with two or three edges and ensured that these test queries involved missing edges (see above). We further sampled 1,000 test queries for each possible DAG structure to use as a validation set (e.g., for early stopping). We used all edges in the training network as training examples for size-1 queries (i.e., edge prediction), and we used a 90/10 split of the deleted edges to form the test and validation sets for size-1 queries.

**Model variants.** We consider variants of our framework using the exact projection operator in Equation 4 (which we term Bilinear), as well as variants using TransE and DistMult as the projection operators (Section 4.3). Since we are considering a novel task, there are no straightforward baselines for comparison. Thus, we consider a simplified version of our approach where we only train the projection operator  $\mathcal{P}$  on edge prediction (i.e., only using arity-1 queries) and where the intersection operator  $\mathcal{I}$  is just an elementwise mean or min. This tests how well Algorithm 1 can answer



**Figure 4:** AUC of the Bilinear NQE model on both datasets, broken down according to test queries with different dependency graph structures, as well as test queries using standard or hard negative examples.

conjunctive queries using standard node embeddings that are only trained to perform edge prediction. For all variants, we used PyTorch [33], the Adam optimizer, and experimented with learning rates  $\{0.1, 0.01, 0.001\}$ . All variants used an embedding dimension d = 128 and a batch size of 256.

**Evaluation metrics**. For a test query q we evaluate how well the model can rank a node  $v^*$  that does satisfy this query  $v^* \in \llbracket q \rrbracket$  compared to negative example nodes that do not satisfy it, i.e.,  $v_N \notin \llbracket q \rrbracket$ . We quantify this performance using the ROC AUC score and the average percentile rank (APR). For the APR computation, we rank the true node against  $\min(1000, |\{v \notin \llbracket q \rrbracket|))$  negative examples (that have the correct type for the query) and compute the percentile rank of the true node within this set. Finally, for queries containing intersections, we run both these metrics using both standard and "hard" negative examples (Section 4.4).

#### 5.1 Results and discussion

Table 1 contains the performance results for three variants of NQEs based on bilinear transformations (i.e., Equation 4), DistMult, and TransE. We also provide performance numbers for simplified models that are only trained on edge prediction (denoted Edge Training). We selected the best  $\Psi$  function and learning rate for each variant on the validation set. Overall, we can see that the full model described in Section 4 performs the best, with an AUC of 91.0 on the Bio data and an AUC of 76.4 on the Reddit data (macro-averaged across all query DAG structures of size 1-3). In Figure 4 we breakdown performance across different types query dependency graph structures, and we can see that its performance on complex queries is very strong (relative to its performance on simple edge prediction), with long paths being the most difficult type of query.

The importance of training on complex queries. We found that explicitly training the model to predict complex queries was necessary to achieve strong performance (Table 1). Averaging across all model variants, we observed an average AUC improvement of 13.3% on the Bio data and 13.9% on the Reddit data (both p < 0.001, Wilcoxon signed-rank test) when using full NQE training compared to edge training. Moreover, the benefit of full NQE training was most evident when the models were evaluated using hard negative examples; for instance, on the Bio data the relative improvement was  $3\times$  higher on average for hard negative examples (compared to the improvement for standard negative examples). This shows that training on complex queries is a useful way to impose a meaningful logical structure on an embedding space and that optimizing for edge prediction alone does not necessarily lead to embeddings that are useful for more complex predictions.

# 6 Conclusion

We proposed a framework to embed conjunctive logical queries on heterogeneous network data, demonstrating how to map a practical subset of logic to efficient geometric operations in an embedding space. Our experiments showed that our approach can make accurate predictions about logical queries on real-world network data with millions of edges. Of course, there are limitations of our framework: for instance, it cannot handle logical negation or disjunction, and we also do not consider features on edges. Natural future directions include generalizing the space of logical queries—for example, by learning a geometric negation operator—and using graph neural networks [7, 19, 21, 22, 26] to incorporate richer feature information on nodes and edges.

#### Acknowledgements

The authors thank Alex Ratner, Stephen Bach, and Michele Catasta for their helpful discussions and comments on early drafts. This research has been supported in part by NSF IIS-1149837, DARPA SIMPLEX, Stanford Data Science Initiative, Huawei, and Chan Zuckerberg Biohub. WLH was also supported by the SAP Stanford Graduate Fellowship and an NSERC PGS-D grant. The views and conclusions expressed in this material are those of the authors and should not be interpreted as necessarily representing the official policies or endorsements, either expressed or implied, of the above funding agencies, corporations, or the U.S. and Canadian governments.

# Appendix A: Proof of Theorem 1

We restate Theorem 1 for completeness:

**Theorem 2.** Given a network  $\mathcal{G} = (\mathcal{V}, \mathcal{E})$ , there exists a set of node embeddings  $\mathbf{z}_v \in \mathbb{R}^d$ ,  $\forall v \in \mathcal{V}$ , geometric projection parameters  $\mathbf{R}_{\tau} \in \mathbb{R}^{d \times d}$ ,  $\forall \tau \in \mathcal{R}$ , and geometric intersection parameters  $\mathbf{W}_{\gamma}, \mathbf{B}_{\gamma} \in \mathbb{R}^{d \times d}$ ,  $\forall \gamma \in \Gamma$  with d = O(|V|) such that for all DAG-structured queries  $q \in \mathcal{Q}(\mathcal{G})$  containing E edges the following holds: Algorithm 1 can compute an embedding  $\mathbf{q}$  of q using O(E) applications of the geometric operators  $\mathcal{P}$  and  $\mathcal{I}$  such that:

$$\textit{score}(\mathbf{q}, \mathbf{z}_v) = \begin{cases} 0 & \textit{if } v \notin \llbracket q \rrbracket_{\textit{train}} \\ \alpha > 0 & \textit{if } v \in \llbracket q \rrbracket_{\textit{train}} \end{cases},$$

i.e., the observed denotation set of the query  $[\![q]\!]_{train}$  can be exactly computed in the embeddings space by Algorithm 1 using O(E) applications of the geometric operators  $\mathcal P$  and  $\mathcal I$ .

The proof of this theorem follows directly from two lemmas:

- Lemma 1 shows that any conjunctive query can be exactly represented in an embedding space of dimension  $d = O(|\mathcal{V}|)$ .
- Lemma 2 notes that Algorithm 1 terminates in O(E) steps.

**Lemma 1.** Given a network  $\mathcal{G}=(\mathcal{V},\mathcal{E})$ , there exists a set of node embeddings  $\mathbf{z}_v\in\mathbb{R}^d, \forall v\in\mathcal{V}$ , geometric projection parameters  $\mathbf{R}_{\tau}\in\mathbb{R}^{d\times d}, \forall \tau\in\mathcal{R}$ , and geometric intersection parameters  $\mathbf{W}_{\gamma}, \mathbf{B}_{\gamma}\in\mathbb{R}^{d\times d}, \forall \gamma\in\Gamma$  with d=O(|V|) such that for any DAG-structured query  $q\in\mathcal{Q}(\mathcal{G})$  an embedding  $\mathbf{q}$  can be computed using  $\mathcal{P}$  and  $\mathcal{I}$  such that the following holds:

$$\mathit{score}(\mathbf{q}, \mathbf{z}_v) = \begin{cases} 0 & \mathit{if} \ v \notin \llbracket q \rrbracket_{\mathit{train}} \\ \alpha > 0 & \mathit{if} \ v \in \llbracket q \rrbracket_{\mathit{train}} \end{cases},$$

*Proof.* Without loss of generality, we order all nodes by integer labels from 1...|V|. Moreover, for simplicity, the subscript i in our notation for a node  $v_i$  will denote its index in this ordering. Next, we set the embedding for every node to be a one-hot indicator vector, i.e.,  $\mathbf{z}_{v_i}$  is a vector with all zeros except with a one at position i. Next, we set all the projection matrices  $\mathbf{R}_{\tau} \in R^{|V| \times |V|}$  to be binary adjacency matrices, i.e.,  $\mathbf{R}_{\tau}(i,j) = 1$  iff  $\tau(v_i, v_j) = \mathtt{true}$ . Finally, we set all the weight matrices in  $\mathcal{I}$  to be the identity and set  $\Psi = \min$ , i.e.,  $\mathcal{I}$  is just an elementwise min over the input vectors.

Now, by Lemma 3 the denotation set  $[\![q]\!]$  of a DAG-structured conjunctive query q can be computed in a sequence S of two kinds of set operations, applied to the initial input sets  $\{v_1\},...,\{v_n\}$ —where  $v_1,...,v_n$  are the anchor nodes of the query—and where the final output set is the query denotation:

- Set projections, with one defined for each edge type,  $\tau$  and which map a set of nodes  $\mathcal{S}$  to the set  $\bigcup_{v_i \in \mathcal{S}} N(\tau, v_i)$ .
- Set intersection (i.e., the basic set intersection operator) which takes a set of sets  $\{S_1, ..., S_n\}$  and returns  $S_1 \cap, ..., \cap, S_n$ .

And we can easily show that  $\mathcal{P}$  and  $\mathcal{I}$  perform exactly these operations, when using the parameter settings outlined above, and we can complete our proof by induction. In particular, our inductive assumption is that sets  $\mathcal{S}_i$  at step k of the sequence S are all represented as binary vectors  $\mathbf{z}_{\mathcal{S}}$  with non-zeroes in the entries corresponding to the nodes in this set. Under this assumption, we have two cases, corresponding to what our next operation is in the sequence S:

1. If the next operation is a projection on a set S using edge relation  $\tau$ , then we can compute it as  $\mathbf{R}_{\tau}\mathbf{z}_{S}$ , and by definition  $\mathbf{R}_{\tau}\mathbf{z}_{S}$  will have a non-zero entry at position j iff there is at least one non-zero entry i in  $\mathbf{z}_{S}$ . That is, we will have that:

$$\mathtt{score}(\mathbf{z}_u, \mathbf{R}_{\tau} \mathbf{z}_{\mathcal{S}}) = \begin{cases} 0 & \text{if } u \notin \cup_{v_i \in \mathcal{S}} N(\tau, v_i) \\ \alpha > 0 & \text{if } u \in \cup_{v_i \in \mathcal{S}} N(\tau, v_i). \end{cases}$$

2. If the next operation is an intersection of the set of sets  $\{S_1, ..., S_n\}$ , then we compute it as  $\mathbf{z}' = \min(\{\mathbf{z}_{S_1}, ..., \mathbf{z}_{S_n}\})$ , and by definition  $\mathbf{z}'$  will have non-zero entries only in positions where every one of the input vectors  $\mathbf{z}_{S_1}, ..., \mathbf{z}_{S_n}$  has a non-zero. That is,

$$\mathtt{score}(\mathbf{z}_{v_i}, \mathcal{I}(\{\mathbf{z}_{\mathcal{S}_1}, ..., \mathbf{z}_{\mathcal{S}_n}\})) = \begin{cases} 0 & \text{if } v_i \notin \mathcal{S}_1 \cap, ..., \cap, \mathcal{S}_n \\ \alpha > 0 & \text{if } v_i \in \mathcal{S}_1 \cap, ..., \cap, \mathcal{S}_n. \end{cases}$$

Finally, for the base case we have that the input anchor embeddings  $\mathbf{z}_{v_1},...,\mathbf{z}_{v_n}$  represent the sets  $\{v_1\},...,\{v_n\}$  by definition.

**Lemma 2.** Algorithm 1 terminates in O(E) operations, where E is the number of edges in the query DAG.

*Proof.* Algorithm 1 is identical to Kahn's algorithm for topologically sorting a DAG [24], with the addition that we (i) apply  $\mathcal{P}$  whenever we remove an edge from the DAG and (ii) run  $\mathcal{I}$  whenever we pop a node from the queue. Thus, by direct analogy to Kahn's algorithm we require exactly E applications of  $\mathcal{P}$  and V applications of  $\mathcal{I}$ , where V is the number of nodes in the query DAG. Since V is always less than E, we have O(E) overall.

**Lemma 3.** The denotation of any DAG-structured conjunctive query on a network can be obtained in a sequence of O(E) applications of the following two operations:

- Set projections, with one defined for each edge type,  $\tau$  and which map a set of nodes S to the set  $\cup_{v_i \in S} N(\tau, v_i)$ .
- Set intersection (i.e., the basic set intersection operator) which takes a set of sets  $\{S_1, ..., S_n\}$  and returns  $S_1 \cap, ..., \cap, S_n$ .

*Proof.* Consider the two following simple cases:

- 1. For a query  $C_?: \tau(v, C_?)$  the denotation is  $N(v, \tau)$  by definition. This is simply a set projection.
- 2. For a query  $C_?: \tau(v_1,C_?) \wedge \tau(v_2,C_?) \wedge .... \tau(v_n,C_?)$  the denotation is  $\bigcap_{v_i \in \{v_1,...,v_n\}} N(v_i,\tau)$  by definition. This is a sequence of n set projections followed by a set intersection.

Now, suppose we process the query variables in a topological order and we perform induction on this ordering. Our inductive assumption is that after processing k nodes in this ordering, for every variable  $V_j$ ,  $j \leq k$  in the query, we have a set  $\mathcal{S}(V_j)$  of possible nodes that could be assigned to this variable.

Now, when we process the node  $V_i$ , we consider all of its incoming edges, and we have that:

$$S(V_i) = \bigcap_{\tau_l(V_j, V_k) \in \mathcal{E}_q: V_k = V_i} \left( \bigcup_{v \in S(V_j)} N(v, \tau) \right), \tag{8}$$

by definition. Moreover, by the inductive assumption the set  $S(V_j)$  for all nodes that have an outgoing edge to  $V_i$  is known (because they must be earlier in the topological ordering). And Equation (8) requires only set projection and intersection operations, as defined above.

Finally, for the base case the set of possible assignments for the anchor nodes is given, and these nodes are guaranteed to be first in the DAG's topological ordering, by definition.

# **Appendix B: Further dataset details**

#### Bio data

The biological interaction network contains interactions between five types of biological entities (proteins, diseases, biological processes, side effects, and drugs). The network records 42 distinct types of biologically relevant molecular interactions between these entities, which we describe below.

Protein-protein interaction links describe relationships between proteins. We used the human protein-protein interaction (PPI) network compiled by [29] and [10], integrated with additional PPI information from [42], and [40]. The network contains physical interactions experimentally documented in humans, such as metabolic enzyme-coupled interactions and signaling interactions.

Drug-protein links describe the proteins targeted by a given drug. We obtained relationships between proteins and drugs from the STITCH database, which integrates various chemical and protein networks [41]. Drug-drug interaction network contains 29 different types of edges (one for each type of polypharmacy side effects) and describes which drug pairs lead to which side effects [53]. We also pulled from databases detailing side effects (e.g., nausea, vomiting, headache, diarrhoea, and dermatitis) of individual drugs. The SIDER database contains drug-side effect associations [25] obtained by mining adverse events from drug label text. We integrated it with the OFFSIDES database, which details off-label associations between drugs and side effects [43].

Disease-protein links describe proteins that, when mutated or otherwise genomically altered, lead to the development of a given disease. We obtained relationships between proteins and diseases from the DisGeNET database [34], which integrates data from expert-curated repositories. Drug-disease links describe diseases that a given drug treats. We used the RepoDB database [8] to obtain drug-disease links for all FDA-approved drugs in the U.S.

Finally, protein-process links describe biological processes (e.g., intracellular transport of molecules) that each protein is involved in. We obtained these links from the Gene Ontology database [2] and we only considered experimentally verified links. Process-process links describe relationships between biological processes and were retrieved from the Gene Ontology graph.

We ignore in experiments any relation/edge-type with less than 1000 edges. Preprocessed versions of all datasets will be publicly released prior to publication.

## Reddit data

Reddit is one of the largest websites in the world. As described in the main text we analyzed all activity (posts, comments, upvotes, downvotes, and user subscriptions) in 105 videogame related communities from May 1-5th, 2017. For the word features in the posts, we did not use a frequency threshold and included any word that occurred at least once in the data. We selected the subset of videogame communities by crawling the list of communities from the subreddit "/r/ListOfSubreddits", which contains volunteer curated lists of communities that have at least 50,000 subscribers. We selected all communities that were listed as being about specific videogames. All usernames were hashed prior to our analyses. This dataset cannot be made publicly available at this time.

# **Appendix C: Further details on empirical evaluation**

As noted in the main text, the code for our model is available at https://github.com/williamleif/netquery.

#### Hyperparameter tuning

As noted in the main text, we tested all models using different learning rates and symmetric vector aggregation functions  $\Psi$ , selecting the best performing model on the validation set. The other important hyperparameter for the methods is the embedding dimension d, which was set to d=128 in all experiments. We chose d=128 based upon early validation datasets on a subset of the Bio data. We tested embedding dimensions of 16, 64, 128, and 256; in these tests, we found performance increased until the dimension of 128 and then plateaued.

#### **Further training details**

During training of the full NQE framework, we first trained the model to convergence on edge prediction, and then trained on more complex queries, as we found that this led to better convergence. After training on edge prediction, in every batch of size B we trained on B queries of each type using standard negative samples and B queries using hard negative samples. We weighted the contribution of path queries to the loss function with a factor of 0.01 and intersection queries with a factor of 0.005, as we found this was necessary to prevent exploding/diverging gradient estimates. We performed validation every 5000 batches to test for convergence. All of these settings were determined in early validation studies on a subset of the Bio data. Note that in order to effectively batch on the GPU, in every batch we only select queries that have the same edges/relations and DAG structure. This means that for some query types batches can be smaller than B on occasion.

#### Compute resources

We trained the models on a server with 16 x Intel(R) Xeon(R) CPU E5-2623 v4 @ 2.60GHz processors, 512 GB RAM, and four NVIDIA Titan X Pascal GPUs with 12 GB of memory. This was a shared resource environment. Each model takes approximately three hours and two models could be concurrently run on a single GPU without significant slowdown. We expect our experiments could be replicated 100 hours of compute time on a single consumer GPU, with sufficient RAM.

## **Inverse edges**

Note that following [20], we explicitly parameterize every edge as both the original edge and the inverse edge. For instance, if there is an edge  ${\tt TARGET}(u,v)$  in the network then we also add an edge  ${\tt TARGET}^{-1}(v,u)$  and the two relations  ${\tt TARGET}$  and  ${\tt TARGET}^{-1}$  have separate parameterizations in the projection operator  ${\cal P}$ . This is necessary to obtain high performance on path queries because relations can be many-to-one and not necessarily perfect inverses.

## References

- [1] S. Abiteboul, R. Hull, and V. Vianu. *Foundations of databases: the logical level*. Addison-Wesley Longman Publishing Co., Inc., 1995.
- [2] M. Ashburner, C. Ball, J. Blake, D. Botstein, H. Butler, J. Cherry, A. Davis, K. Dolinski, S. Dwight, J. Eppig, et al. Gene Ontology: tool for the unification of biology. *Nature Genetics*, 25(1):25, 2000.
- [3] S. Bach, M. Broecheler, B. Huang, and L. Getoor. Hinge-loss markov random fields and probabilistic soft logic. *Journal of Machine Learning Research*, 18(109):1–67, 2017.
- [4] J. Berant, A. Chou, R. Frostig, and P. Liang. Semantic parsing on freebase from question-answer pairs. In *EMNLP*, 2013.
- [5] A. Bordes, S. Chopra, and J. Weston. Question answering with subgraph embeddings. In EMNLP, 2014.
- [6] A. Bordes, N. Usunier, A. Garcia-Duran, J. Weston, and O. Yakhnenko. Translating embeddings for modeling multi-relational data. In *NIPS*, pages 2787–2795, 2013.
- [7] M. M. Bronstein, J. Bruna, Y. LeCun, A. Szlam, and P. Vandergheynst. Geometric deep learning: Going beyond euclidean data. *IEEE Signal Processing Magazine*, 34(4):18–42, 2017.
- [8] A. Brown and C. Patel. A standard database for drug repositioning. *Scientific Data*, 4:170029, 2017.
- [9] R. Cavallo and M. Pittarelli. The theory of probabilistic databases. In VLDB, 1987.
- [10] A. Chatr-Aryamontri et al. The BioGRID interaction database: 2015 update. *Nucleic Acids Res.*, 43(D1):D470–D478, 2015.
- [11] H. Chen, X. Li, and Z. Huang. Link prediction approach to collaborative filtering. In *ACM/IEEE-CS Joint Conference on Digial Libraries*. IEEE, 2005.
- [12] W. Cohen. Tensorlog: A differentiable deductive database. arXiv:1605.06523, 2016.
- [13] N. Dalvi and D. Suciu. Efficient query evaluation on probabilistic databases. In VLDB, 2007.

- [14] R. Das, S. Dhuliawala, M. Zaheer, L. Vilnis, I. Durugkar, A. Krishnamurthy, A. Smola, and A. McCallum. Go for a walk and arrive at the answer: Reasoning over paths in knowledge bases using reinforcement learning. *ICLR*, 2018.
- [15] R. Das, A. Neelakantan, D. Belanger, and A. McCallum. Chains of reasoning over entities, relations, and text using recurrent neural networks. In *EACL*, 2016.
- [16] T. Demeester, T. Rocktäschel, and S. Riedel. Lifted rule injection for relation embeddings. In EMNLP, 2016.
- [17] Ramanathan G. Towards a model theory for distributed representations. In 2015 AAAI Spring Symposium Series, 2015.
- [18] L. Getoor and B. Taskar. Introduction to Statistical Relational Learning. MIT press, 2007.
- [19] J. Gilmer, S. Schoenholz, P. F. Riley, O. Vinyals, and G. E. Dahl. Neural message passing for quantum chemistry. *ICML*, 2017.
- [20] K. Guu, J. Miller, and P. Liang. Traversing knowledge graphs in vector space. EMNLP, 2015.
- [21] W. Hamilton, R. Ying, and J. Leskovec. Inductive representation learning on large graphs. In NIPS, 2017.
- [22] W. Hamilton, R. Ying, and J. Leskovec. Representation learning on graphs: Methods and applications. *IEEE Data Engineering Bulletin*, 2017.
- [23] Z. Hu, X. Ma, Z. Liu, E. Hovy, and E. Xing. Harnessing deep neural networks with logic rules. In *ACL*, 2016.
- [24] A. Kahn. Topological sorting of large networks. *Communications of the ACM*, 5(11):558–562, 1962.
- [25] M. Kuhn et al. The SIDER database of drugs and side effects. *Nucleic Acids Res.*, 44(D1):D1075–D1079, 2015.
- [26] Y. Li, D. Tarlow, M. Brockschmidt, and R. Zemel. Gated graph sequence neural networks. In ICLR, 2015.
- [27] D. Liben-Nowell and J. Kleinberg. The link-prediction problem for social networks. *Journal of the Association for Information Science and Technology*, 58(7):1019–1031, 2007.
- [28] L. Lü and T. Zhou. Link prediction in complex networks: A survey. *Physica A: statistical mechanics and its applications*, 390(6):1150–1170, 2011.
- [29] J. Menche et al. Uncovering disease-disease relationships through the incomplete interactome. *Science*, 347(6224):1257601, 2015.
- [30] A. Neelakantan, B. Roth, and A. McCallum. Compositional vector space models for knowledge base inference. In AAAI, 2015.
- [31] M. Nickel, K. Murphy, V. Tresp, and E. Gabrilovich. A review of relational machine learning for knowledge graphs. *Proceedings of the IEEE*, 104(1):11–33, 2016.
- [32] M. Nickel, V. Tresp, and H. Kriegel. A three-way model for collective learning on multirelational data. In *ICML*, 2011.
- [33] A. Paszke, S. Gross, S. Chintala, G. Chanan, E. Yang, Z. DeVito, Z. Lin, A. Desmaison, L. Antiga, and A. Lerer. Automatic differentiation in pytorch. In NIPS Autodiff Workshop, 2017.
- [34] Ja. Piñero, N. Queralt-Rosinach, À. Bravo, J. Deu-Pons, A. Bauer-Mehren, M. Baron, F. Sanz, and L. Furlong. DisGeNET: a discovery platform for the dynamical exploration of human diseases and their genes. *Database*, 2015, 2015.
- [35] C. Qi, H. Su, K. Mo, and L. Guibas. Pointnet: Deep learning on point sets for 3d classification and segmentation. In *CVPR*, 2017.
- [36] T. Rocktäschel. Combining representation learning with logic for language processing. arXiv:1712.09687, 2017.
- [37] T. Rocktäschel, M. Bošnjak, S. Singh, and S. Riedel. Low-dimensional embeddings of logic. In *ACL Semantic Parsing*, pages 45–49, 2014.
- [38] T. Rocktäschel and S. Riedel. End-to-end differentiable proving. In NIPS, 2017.
- [39] T. Rocktäschel, S. Singh, and S. Riedel. Injecting logical background knowledge into embeddings for relation extraction. In *NAACL HLT*, pages 1119–1129, 2015.

- [40] T. Rolland et al. A proteome-scale map of the human interactome network. *Cell*, 159(5):1212–1226, 2014.
- [41] D. Szklarczyk et al. STITCH 5: augmenting protein–chemical interaction networks with tissue and affinity data. *Nucleic Acids Res.*, 44(D1):D380–D384, 2015.
- [42] D. Szklarczyk et al. The STRING database in 2017: quality-controlled protein-protein association networks, made broadly accessible. *Nucleic Acids Res.*, 45(D1):D362–D368, 2017.
- [43] N. Tatonetti et al. Data-driven prediction of drug effects and interactions. *Science Translational Medicine*, 4(125):12531, 2012.
- [44] K. Thulasiraman and Madisetti N. Swamy. Graphs: theory and algorithms. John Wiley & Sons, 2011.
- [45] K. Toutanova, V. Lin, W. Yih, H. Poon, and C. Quirk. Compositional learning of embeddings for relation paths in knowledge base and text. In *ACL*, 2016.
- [46] M. Wang, Y. Tang, J. Wang, and J. Deng. Premise selection for theorem proving by deep graph embedding. In NIPS, 2017.
- [47] L. Wu, A. Fisch, S. Chopra, K. Adams, A. Bordes, and J. Weston. Starspace: Embed all the things! In AAAI, 2017.
- [48] Bi. Yang, W. Yih, X. He, J. Gao, and L. Deng. Embedding entities and relations for learning and inference in knowledge bases. *ICLR*, 2015.
- [49] M. Zaheer, S. Kottur, S. Ravanbakhsh, B. Poczos, R> Salakhutdinov, and A. J. Smola. Deep sets. In NIPS, 2017.
- [50] W. Zeng, Y. Lin, Z. Liu, and M. Sun. Incorporating relation paths in neural relation extraction. arXiv:1609.07479, 2016.
- [51] Y. Zhang, H. Dai, Z. Kozareva, A. Smola, and L. Song. Variational reasoning for question answering with knowledge graph. *AAAI*, 2018.
- [52] T. Zhou, J. Ren, M. Medo, and Y. Zhang. Bipartite network projection and personal recommendation. *Physical Review E*, 76(4):046115, 2007.
- [53] M. Zitnik, M. Agrawal, and J. Leskovec. Modeling polypharmacy side effects with graph convolutional networks. *Bioinformatics*, 2018.