# Non-convergence of proportions of types in a preferential attachment graph with three co-existing types

John Haslegrave\*

Jonathan Jordan

June 1, 2022

Dedicated to the memory of Chris Cannings

#### Abstract

We consider the preferential attachment model with multiple vertex types introduced by Antunović, Mossel and Rácz. We give an example with three types, based on the game of rock-paper-scissors, where the proportions of vertices of the different types almost surely do not converge to a limit, giving a counterexample to a conjecture of Antunović, Mossel and Rácz. We also consider another family of examples where we show that the conjecture does hold.

**Keywords:** preferential attachment; stochastic approximation; social networks; competing types.

## 1 Introduction

We consider a model for randomly growing networks of agents having different types, which are not innate but are chosen based on what they see when they join the network. These types might represent social groups, opinions, or survival strategies of organisms. This model was introduced

<sup>\*</sup>Research supported by the European Research Council (ERC) under the European Union's Horizon 2020 research and innovation programme (grant agreement No. 639046).

by Antunović, Mossel and Rácz [1], who define a family of preferential attachment random graphs where each new vertex receives one of a fixed number of types according to a probability distribution which depends on the types of its neighbours. Using stochastic approximation methods, they fully deal with the case where there are two types of vertex, and show that the proportions of the vertices which are of each type almost surely converge to a (possibly random) limit which is a stable fixed point of a certain one-dimensional differential equation.

The case where there are more than two types is discussed in Section 3 of [1]. They conjecture (Conjecture 3.2) that the behaviour is always similar to the two-type model in that there is almost sure convergence to a limit which is a stationary point of what is now a multi-dimensional vector field. They confirm this for the case they call the linear model, where the probability each type is chosen is proportional to the number of neighbours of that type the new vertex has. However, the difficulties of a general analysis of the class of vector fields associated to models of this type make it hard for more general results to be proved.

In this note, we give a model with three types which is a counterexample to Conjecture 3.2 of [1]. The type assignment mechanism in this model is inspired by the well-known game of "rock-paper-scissors", and we show that in this model the associated vector field does not have attractive stationary points and that the proportions of the types do not converge to a limit, but approach a limit cycle of the associated vector field, so that each type in turn will have the largest proportion of the edges.

We also give a family of examples where we can show that Conjecture 3.2 of [1] does hold. This is where the new vertex chooses uniformly at random from those types represented among vertices which it connects to. In this case, we will show that there is a single stable stationary point of the vector field, which corresponds to the proportions of each type being equal, and that almost surely the proportions of the types will converge to this point as  $n \to \infty$ .

## 2 The Antunović-Mossel-Rácz framework

The framework introduced by Antunović, Mossel and Rácz in [1] considers a standard preferential attachment graph where the new vertex connects to m existing vertices as originally suggested by Barabási and Albert in [2], with the different vertices chosen independently as in the "independent model" of [4]. Each vertex is one of N types  $\{1, \ldots, N\}$ , often referred to in [1] as colours; once it has been assigned, the type of a vertex is fixed for all time.

When a new vertex joins the graph, it takes a type based on the types of its neighbours in the

following general way, where the notation follows section 3 of [1]. The types of the *m* neighbours induce a vector  $\mathbf{u} \in \mathbb{N}_0^N$  whose elements sum to *m* and whose *i*th element is the number of neighbours of type *i*. For each possible  $\mathbf{u}$ , we will have a probability distribution on  $\{1, \ldots, N\}$ , which we will describe by a vector  $p_{\mathbf{u}} \in \Delta^{N-1}$ , whose *i*th element gives the probability that the new vertex is of type *i* given that  $\mathbf{u}$  is the vector giving the numbers of its neighbours of each type. Here  $\Delta^{N-1}$  denotes the (N-1)-dimensional simplex.

The special case where  $p_{\mathbf{u}} = \mathbf{u}/m$  is referred to in [1] as the linear model. For other cases, they show (Lemma 3.4) that the sequence of vectors  $\mathbf{x}_n$  giving the normalised total degrees of the vertices of each type is a stochastic approximation process driven by a vector field which depends on the  $p_{\mathbf{u}}$ . As a result, understanding the vector field is an important step towards understanding the behaviour of the stochastic process.

All of the results in [1] hold provided that both types are represented in the starting graph, though their model does not in general require this. In this paper, the models we consider all have the property that a new vertex can only take types which are represented in its neighbourhood, and so we will assume throughout that all types are represented in the starting graph, since otherwise the missing types never appear and the model reduces to a simpler case.

## 3 Rock-paper-scissors model

We introduce a model in the framework of [1] where the type assignment mechanism is based on the game of rock-paper-scissors. Cyclic dominance systems of this basic form have been shown to naturally occur in a variety of organisms and ecosystems, ranging from colour morphisms of the side-blotched lizard [10] to strains of *Escherichia coli* [8]. Such patterns of dominance can explain biodiversity. Whereas simpler transitive relations necessarily have a single fittest phenotype which, in the absence of other factors, should eventually dominate, cyclic dominance allows for situations where no phenotype has an evolutionary advantage over all others and thus multiple phenotypes may persist.

Itoh [7] investigated a simple Moran process based on the rock-paper-scissors game. A population of fixed size consists of rock-type, scissors-type and paper-type individuals. At each time step two individuals meet and play rock-paper-scissors; the loser is removed and replaced with a clone of the winner. The population is assumed to be well-mixed, so meetings occur uniformly at random; in such a system one type must eventually take over the whole population. Similar processes have also been studied in a more structured environment, such as sessile individuals interacting on the 2-dimensional lattice (see e.g. [11]). Here the limited range of interactions allows coexistence of types [8]. While a lattice model may closely approximate the interactions between bacteria growing *in vitro*, neither a lattice nor a well-mixed model is a good representation of the heterogeneous social interaction networks that arise among more complex organisms; here a model incorporating preferential attachment is more realistic.

Our model has N = 3 types and m = 2, the types 1, 2 and 3 corresponding to "rock", "paper" and "scissors" respectively. If the two sampled vertices are of the same type, the new vertex takes that type, whereas if they are of different types they play a game of rock-paper-scissors, playing their type, and the new vertex takes the type of the winner. In the notation above, we have

$$\begin{split} p_{(1,1,0)} &= (0,1,0), \quad p_{(0,1,1)} = (0,0,1), \quad p_{(1,0,1)} = (1,0,0), \\ p_{(2,0,0)} &= (1,0,0), \quad p_{(0,2,0)} = (0,1,0), \quad p_{(0,0,2)} = (0,0,1), \end{split}$$

and the vector field P, defined by (3.1) of [1], on the triangle  $\Delta^2$  is given by the components

$$P_1(x, y, z) = \frac{x}{2}(z - y)$$

$$P_2(x, y, z) = \frac{y}{2}(x - z)$$

$$P_3(x, y, z) = \frac{z}{2}(y - x).$$

#### 3.1 Limiting behaviour of the model

Let  $X_n$ ,  $Y_n$  and  $Z_n$  denote the total degrees of vertices of types 1, 2 and 3 respectively, normalised to sum to 1. By Lemma 3.4 of [1],  $(X_n, Y_n, Z_n)$  follows a stochastic approximation process on the triangle  $\Delta^2$  driven by the vector field P with bounded noise term.

Lemma 1. The product xyz is constant on trajectories of P.

Proof. We have

$$\frac{d}{dt}(xyz) = xyP_3(x, y, z) + xzP_2(x, y, z) + yzP_1(x, y, z) = 0.$$

The vector field has four stationary points: the corners of the simplex, which are saddle points, and (1/3, 1/3, 1/3), which has eigenvalues  $\pm \frac{i}{\sqrt{27}}$ , making it an elliptic fixed point. Together with Lemma 1 we can see that trajectories of P circle the centre of the simplex on loops of constant xyz; some of these are shown in Figure 1.

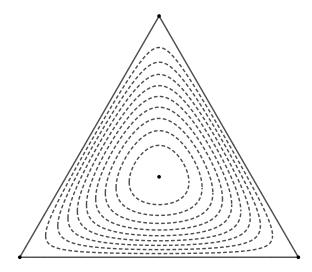


Figure 1: Trajectories on which 27xyz is constant (ranging from 0.1 to 0.9).

Let  $M_n = X_n Y_n Z_n$ . Our main result is the following.

**Theorem 2.** The process  $(M_n)_{n \in \mathbb{N}}$  almost surely converges to a limit  $M \in (0, 1/27)$ , and the distribution of M has full support on (0, 1/27). Furthermore, almost surely  $(X_n, Y_n, Z_n)$  fails to converge; rather its limit set is the set  $\{(x, y, z) \in \Delta^2 : xyz = M\}$ .

*Remark.* The failure to converge means that this model provides a counterexample to Conjecture 3.2 of [1].

Theorem 2 follows from the following three propositions, together with standard results on stochastic approximation processes.

**Proposition 3.** The process  $(M_n)_{n \in \mathbb{N}}$  almost surely converges to a limit  $M \in [0, 1/27]$ , and the distribution of M has full support on (0, 1/27).

**Proposition 4.** Almost surely  $M = \lim_{n \to \infty} M_n < 1/27$ .

**Proposition 5.** Almost surely  $M = \lim_{n \to \infty} M_n > 0$ .

*Proof.* [Proof of Proposition 3] Let  $\gamma_n = 4n + 2e_0$ , that is the total degree in  $G_n$ ; here  $e_0$  is the number of edges in the initial graph  $G_0$ . Then, if the two sampled vertices are both "rock", which has probability  $X_n^2$ , we have that

$$M_{n+1}\gamma_{n+1}^{3} = (X_{n}\gamma_{n}+4)Y_{n}Z_{n}\gamma_{n}^{2} = M_{n}\gamma_{n}^{3}+4Y_{n}Z_{n}\gamma_{n}^{2},$$

while if one sampled vertex is "rock" and the other is "paper", which has probability  $2X_nY_n$ , we have that

$$M_{n+1}\gamma_{n+1}^{3} = (X_n\gamma_n + 1)(Y_n\gamma_n + 3)Z_n\gamma_n = M_n\gamma_n^{3} + 3X_nZ_n\gamma_n^{2} + Y_nZ_n\gamma_n^{2} + 3Z_n\gamma_n,$$

with analogous expressions for the other possibilities. Hence

$$\mathbb{E}(M_{n+1} \mid \mathcal{F}_n) = \gamma_{n+1}^{-3} (M_n \gamma_n^3 + (4+6+2)M_n \gamma_n^2 + (6+6+6)M_n \gamma_n) = M_n (\gamma_n + 4)^{-3} (\gamma_n^3 + 12\gamma_n^2 + 18\gamma_n) = M_n \left( 1 - \frac{30}{\gamma_{n+1}^2} - \frac{56}{\gamma_{n+1}^3} \right),$$
(1)

showing that  $(M_n)_{n \in \mathbb{N}}$  is a supermartingale. It takes values in [0, 1/27].

If we let  $R_{n+1} = M_n \left(\frac{30}{\gamma_{n+1}^2} + \frac{64}{\gamma_{n+1}^3}\right)$  and  $\tilde{M}_n = M_n + \sum_{k=1}^n R_k$  then  $(\tilde{M})_{n \in \mathbb{N}}$  is a martingale. The difference  $\tilde{M}_n - M_n$  is bounded, so  $\tilde{M}_n \to \tilde{M}$  almost surely, where  $\tilde{M}$  is a random limit.

There exist positive constants  $c_1, c_2$  such that  $-\frac{c_1}{\gamma_n} \leq M_{n+1} - M_n \leq \frac{c_2}{\gamma_n}$ . Hence there exists c such that  $\operatorname{Var}(\tilde{M}_{n+1} - \tilde{M}_n \mid \mathcal{F}_n) \leq \frac{c}{\gamma_n^2}$  and thus  $\operatorname{Var}(\tilde{M} \mid \mathcal{F}_n) \to 0$  as  $n \to \infty$ .

Given an interval  $(r, r + \epsilon) \in (0, 1/27)$ , for *n* large enough there will be positive probability of  $M_n \in (r + \epsilon/3, r + 2\epsilon/3)$ . That  $\operatorname{Var}(\tilde{M} \mid \mathcal{F}_n) \to 0$  and that  $\sum_{k=n+1}^{\infty} R_k \to 0$  as  $n \to \infty$  ensures that if *n* is large enough there is then positive probability of  $M \in (r, r + \epsilon)$ .

In order to prove Proposition 4, we will need better control on the variation of  $M_{n+1}$  if  $M_n$  is close to 1/27.

**Lemma 6.** If  $M_n > \frac{1}{27} - \frac{c}{\gamma_n}$  then  $|M_{n+1} - \mathbb{E}(M_{n+1} | \mathcal{F}_n)| < \frac{C}{\gamma_n^{3/2}}$  for some C which depends only on c and for sufficiently large n.

*Proof.* Note that if  $|X_n - \frac{1}{3}| \ge \frac{c'}{\sqrt{\gamma_n}}$  then  $M_n \le \frac{1}{27} - \frac{c'^2}{4\gamma_n} + \frac{c'^3}{4\gamma_n^{3/2}}$ . Consequently, for a suitable choice of c' and sufficiently large n we have  $|X_n - \frac{1}{3}|, |Y_n - \frac{1}{3}|, |Z_n - \frac{1}{3}| < \frac{c'}{\sqrt{\gamma_n}}$ . In turn this means

that

$$\begin{aligned} \frac{1}{X_n} &< \frac{3}{1 - \frac{3c'}{\sqrt{\gamma_n}}} \\ &= 3 + \frac{9c'}{\sqrt{\gamma_n}} + \frac{27c'^2}{\gamma_n - 3c'\sqrt{\gamma_n}} \\ &< 3 + \frac{c''}{\sqrt{\gamma_n}} \end{aligned}$$

for some c'' and n sufficiently large. Similarly we have  $\frac{1}{X_n} > 3 - \frac{c''}{\sqrt{\gamma_n}}$ , and the same bounds apply to  $Y_n, Z_n$ .

Write  $\mu_{n+1}$  for  $\mathbb{E}(M_{n+1}\gamma_{n+1}^3 \mid \mathcal{F}_n)$ ; by (1), since  $\gamma_{n+1} = \gamma_n + 4$ , we have

$$\mu_{n+1} = M_n \gamma_{n+1}^3 - 30M_n \gamma_{n+1} - 56M_n$$
  
=  $M_n \gamma_n^3 + 12M_n \gamma_n^2 + 18M_n \gamma_n - 112M_n$ 

With probability  $X_n^2$  we have  $M_{n+1}\gamma_{n+1}^3 = M_n\gamma_n^3 + 4Y_nZ_n\gamma_n^2$ , giving

$$|M_{n+1}\gamma_{n+1}^3 - \mu_{n+1}| \le \left|\frac{4}{X_n} - 12\right| M_n \gamma_n^2 + 18M_n \gamma_n + 112M_n$$
$$< \frac{4c''}{27} \gamma_n^{3/2} + \frac{2}{3} \gamma_n + \frac{112}{27} < C\gamma_n^{3/2}$$

for some C and sufficiently large n. With probability  $2X_nY_n$  we have  $M_{n+1}\gamma_{n+1}^3 = M_n\gamma_n^3 + 3X_nZ_n\gamma_n^2 + Y_nZ_n\gamma_n^2 + 3Z_n\gamma_n$ , giving

$$|M_{n+1}\gamma_{n+1}^3 - \mu_{n+1}| \le \left|\frac{3}{Y_n} - 9 + \frac{1}{X_n} - 3\right| M_n \gamma_n^2 + |3Z_n - 18M_n|\gamma_n + 112M_n < \frac{4c''}{27} \gamma_n^{3/2} + 3\gamma_n + \frac{2}{3}\gamma_n + \frac{112}{27} < C\gamma_n^{3/2},$$

and similar bounds apply in other cases. Thus we have

$$|M_{n+1} - \mathbb{E}(M_{n+1} | \mathcal{F}_n)| < \frac{C\gamma_n^{3/2}}{\gamma_{n+1}^3} < \frac{C}{\gamma_n^{3/2}}.$$

We are now ready to show that almost surely  $M_n$  does not tend to 1/27.

Proof. [Proof of Proposition 4] Suppose for the sake of contradiction that  $\mathbb{P}(M = \frac{1}{27}) > 0$ . Then for  $n_0$  sufficiently large there will be an event  $\mathcal{A} \in \mathcal{F}_{n_0}$  such that  $\mathbb{P}(M = \frac{1}{27} | \mathcal{A}) \geq 1 - \varepsilon$ . Fix  $c_1 > c_2 > 0$  to be chosen later, and let  $\mathcal{B}$  be the event that for some  $n \in [n_0, 2n_0]$  we have  $M_n \in (\frac{1}{27} - \frac{c_1}{n}, \frac{1}{27} - \frac{c_2}{n})$ . We claim that, for suitable  $c_1, c_2$  which do not depend on  $n_0$ , we have  $\mathbb{P}(\mathcal{B} | \mathcal{F}_{n_0})$  is bounded away from 0 for  $n_0$  sufficiently large. To see this, stop the process if  $M_n < \frac{1}{27} - \frac{c_2}{n_0}$  or if  $n = 2n_0$ ; write  $\tau$  for the stopping time. By choice of  $\tau$ , it follows from (1) that  $M_{n+1}^{(\tau)} + \sum_{k=n_0}^{\min(n,\tau)} \frac{1}{\gamma_k^2}$  is a supermartingale, since  $30M_n^{(\tau)} \geq 30(\frac{1}{27} - \frac{c_1}{n_0}) > 1$ .

If  $\mathcal{B}$  fails, we must have  $\tau = 2n_0$  and  $M_{2n_0} > \frac{1}{27} - \frac{c_2}{2n_0}$ , i.e.

$$M_{2n_0}^{(\tau)} + \sum_{k=n_0}^{2n_0-1} \frac{1}{\gamma_k^2} > \frac{1}{27} + \frac{a}{n_0}$$

for some constant a, which is positive for suitable choice of  $c_2$ . Applying Azuma–Hoeffding, using Lemma 6, this occurs with probability bounded away from 1.

Suppose  $\mathcal{B}$  occurs, with  $\tau = n_1$ . Let  $\mathcal{C}$  be the event that  $M_n \in \left(\frac{1}{27} - \frac{2c_1}{n_1}, \frac{1}{27} - \frac{c_2}{2n_1}\right)$  for every  $n \ge n_1$ . We claim that  $\mathbb{P}(\mathcal{C} \mid \mathcal{F}_{n_1})$  is bounded away from 0. The proof is similar: fix  $n_2 > n_1$  and stop the process if it leaves the interval or if  $n = n_2$ , with stopping time  $\tau'$ . If  $\mathcal{C}$  fails to hold before  $n_2$  then we have, evaluated at  $n = n_2$ , either

$$M_n^{(\tau')} > M_{n_1} - \frac{c_2}{2n_1} \tag{2}$$

or

$$M_n^{(\tau')} - \sum_{k=n_1}^{n-1} \frac{2}{\gamma_k^2} < M_{n_1} - \frac{c_1}{n_1}.$$
(3)

Since the left-hand sides of (2) and (3) are respectively a supermartingale and submartingale, with variations bounded by Lemma 6, again by Azuma–Hoeffding this has probability bounded away from 1, where the bound is independent of  $n_1$  and  $n_2$ .

Finally, we show that almost surely the limit M is positive.

Proof. [Proof of Proposition 5] First we claim that almost surely  $M_n = \Omega(\gamma_n^{-1})$ . Indeed, in a standard preferential attachment process the degree of a fixed vertex  $v_i$  satisfies  $d_n(v_i) = (1 + o(1))\xi_i\sqrt{\gamma_n}$ , where  $\xi_i$  is a random variable which is almost surely positive: see Theorem 8.2, Lemma 8.17 and Exercise 8.13 of [6]. Thus the contribution of the starting vertices alone ensures that  $\min(X_n, Y_n, Z_n) = \Omega(\gamma_n^{-1/2})$  and so  $X_n Y_n Z_n = \Omega(\gamma_n^{-1})$ . As in the proof of Lemma 6, with probability  $X_n^2$  we have

$$M_{n+1}\gamma_{n+1}^3 - \mu_{n+1} = (4Y_nZ_n - 12M_n)\gamma_n^2 - 18M_n\gamma_n - 112M_n;$$

note that

$$X_n^2 ((4Y_n Z_n - 12M_n)\gamma_n^2 - 18M_n\gamma_n - 112M_n)^2 = O(M_n^2\gamma_n^4).$$

With probability  $2X_nY_n$  we have

$$M_{n+1}\gamma_{n+1}^3 - \mu_{n+1} = (3X_nZ_n + Y_nZ_n - 12M_n)\gamma_n^2 + (3Z_n - 18M_n)\gamma_n - 112M_n,$$

and

$$2X_nY_n((3X_nZ_n + Y_nZ_n - 12M_n)\gamma_n^2 + (3Z_n - 18M_n)\gamma_n - 112M_n)^2 = O(M_n\gamma_n^4).$$

Similar expressions hold for the other possibilities, giving  $\operatorname{Var}(M_{n+1}\gamma_{n+1}^3 \mid \mathcal{F}_n) = O(M_n\gamma_n^4)$ , i.e.  $\operatorname{Var}(M_{n+1} \mid \mathcal{F}_n) = O(M_n\gamma_n^{-2})$ .

Suppose  $M_{n'} < 2M_n$  for all  $n' \ge n$ . Then we have  $\operatorname{Var}(M_{n'+1} | \mathcal{F}_{n'}) = O(M_n \gamma_n^{-2})$  for each  $n' \ge n$ , giving  $\operatorname{Var}(M | \mathcal{F}_n) = O(M_n \gamma_n) = O(M_n^2)$ . Thus there is a probability bounded away from 0 as  $n \to \infty$  that M is in the interval  $(M_n/2, 3M_n/2)$  conditional on  $\mathcal{F}_n$ , but if M = 0 has positive probability then for any  $\varepsilon > 0$  and n sufficiently large there is an event  $\mathcal{A} \in \mathcal{F}_n$  with  $P(M = 0 | \mathcal{A}) > 1 - \varepsilon$ , giving a contradiction.

We can now complete the proof of our main result.

Proof. [Proof of Theorem 2] Propositions 3, 4 and 5 show that the limit set L(X, Y, Z) is, almost surely, contained within  $\{(x, y, z) \in \Delta^2 : xyz = M\}$ , where  $M \in (0, 1/27)$  is the random variable defined in Proposition 3. By Theorem 5.7 of Benaïm [3], L(X, Y, Z) is almost surely a chain transitive set for the flow, and for  $M \in (0, 1/27)$  the only chain transitive set which is a subset of  $\{(x, y, z) \in \Delta^2 : xyz = M\}$  is the whole set.  $\Box$ 

The distribution of M will naturally depend critically on the starting graph  $G_0$ . Figure 2 shows approximate distributions for two particular choices of  $G_0$ , being the complete graphs on 3 and 6 vertices respectively, each with equal numbers of rock, paper and scissors vertices. These distributions were taken from simulations to time 10000.

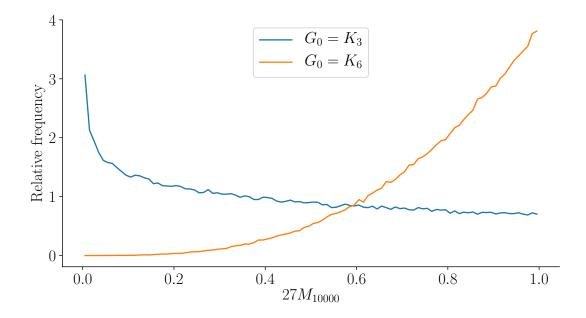


Figure 2: Distributions of the value of  $27M_{10000}$  from two different starting graphs.

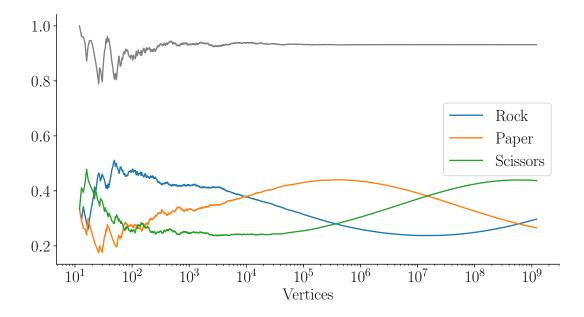


Figure 3: Evolution of  $X_n, Y_n, Z_n$  from a simulation, together with  $27M_n$  (grey curve).

#### 3.2 Rate of circling

In this section we show that circling around the limiting cycle occurs on a logarithmic scale as  $n \to \infty$ , at a rate which depends only on the limit parameter M; this is consistent with the behaviour seen in Figure 3.

**Theorem 7.** For  $n_0$  sufficiently large depending on  $M = \lim_{n \to \infty} M_n$ , with high probability the process completes a circuit approximating the trajectory  $M_n = M$  at time  $(A + o(1))n_0$ , where A > 1 is a parameter which depends only on M.

*Proof.* For  $(x, y, z) \in \Delta^2$ , write f(x, y, z) for  $\left\|\frac{x(z-y)}{2}, \frac{y(x-z)}{2}, \frac{z(y-x)}{2}\right\|$ . For any  $\delta > 0$ , f(x, y, z) is bounded away from 0 whenever  $\min(x, y, z) \in (\delta, 1/3 - 2\delta)$ , since assuming without loss of generality that x is the median value we have  $|x(z - y)| > \delta/3$ , and trivially f is also bounded above. Similarly we may bound all partial derivatives of f(x, y, z) away from 0 when  $\min(x, y, z) \in (\delta, 1/3 - 2\delta)$ .

Let  $C_M$  be the curve  $\{(x, y, z) \in \Delta^2 : xyz = M\}$ , and let  $L_M$  be its length (in the Euclidean metric). Fix  $\delta > 0$  such that  $M \in (\delta, 1/27 - \delta)$ . Let  $\varepsilon \in (0, \delta^2)$  be arbitrary, and suppose  $n_0$  is sufficiently large that  $|M_n - M| < \varepsilon^2$  for all  $n > n_0$  with high probability. Note that, conditioned on this event, we must have  $\min(X_n, Y_n, Z_n) \in (\delta, 1/3 - 2\delta)$  for all  $n > n_0$  and so  $f(X_n, Y_n, Z_n)$  is bounded away from 0.

Write  $n_{i+1} = \lfloor (1+\varepsilon)n_i \rfloor$  for  $i \ge 0$  and consider the process  $(X_n, Y_n, Z_n)$  for  $n \in [n_0, n_1]$ . Think of this as an urn process, where balls represent edge-ends; for each vertex we draw two balls from the urn, replace them and add four new balls depending on the draw. For the moment, only reveal the information of whether each ball drawn was in the urn at time  $n_0$  or not; call a vertex "typical" if both balls drawn for that vertex were in at time  $n_0$ . The number of atypical vertices is dominated by a binomial  $(\lfloor \varepsilon n_0 \rfloor, 2\varepsilon)$  random variable, so we have at least  $(\varepsilon - 3\varepsilon^2)n_0$  typical vertices with high probability. Now the type of new balls added for each typical vertex are independent and identically distributed, contributing on average  $4\varepsilon n_0 X_{n_0} \left(1 + \frac{Z_{n_0} - Y_{n_0}}{2}\right) \operatorname{rock}, 4\varepsilon n_0 Y_{n_0} \left(1 + \frac{X_{n_0} - Z_{n_0}}{2}\right)$  paper and  $4\varepsilon n_0 Z_{n_0} \left(1 + \frac{Y_{n_0} - X_{n_0}}{2}\right)$  scissors to the urn, so the variance of numbers of each type contributed by typical vertices is  $O(\varepsilon n) = o(\varepsilon^2 n^2)$ . Consequently with high probability at time  $n_1$  the number of balls of type rock is at least  $4n_0 X_{n_0} + 4\varepsilon n X_{n_0} \left(1 + \frac{Z_{n_0} - Y_{n_0}}{2}\right) - 4\varepsilon^2 n$  and at most  $4n_0 X_{n_0} + 4\varepsilon n X_{n_0} \left(1 + \frac{Z_{n_0} - Y_{n_0}}{2}\right) + 4\varepsilon^2 n_0$ , and similarly for paper and scissors.

It follows that with high probability the distance from  $(X_{n_0}, Y_{n_0}, Z_{n_0})$  to  $(X_{n_1}, Y_{n_1}, Z_{n_1})$  is within  $12\varepsilon^2$  of  $\frac{\varepsilon}{2(1+\varepsilon)}f(X_{n_0}, Y_{n_0}, Z_{n_0})$ , and similarly with high probability the distance from  $(X_{n_i}, Y_{n_i}, Z_{n_i})$  to  $(X_{n_{i+1}}, Y_{n_{i+1}}, Z_{n_{i+1}})$  is within  $12\varepsilon^2$  of  $\frac{\varepsilon}{2(1+\varepsilon)}f(X_{n_i}, Y_{n_i}, Z_{n_i})$  for each *i*. Note that, since partial derivatives of f are bounded away from 0,  $f(X_{n_i}, Y_{n_i}, Z_{n_i})^{-1}$  is within  $O(\varepsilon^2)$  of  $f(x_i, y_i, z_i)^{-1}$ , where we define  $(x_i, y_i, z_i)$  to be the closest point to  $(X_{n_i}, Y_{n_i}, Z_{n_i})$  on  $\mathcal{C}_M$ .

There exist values b < B such that after at least  $b/\varepsilon$  and at most  $B/\varepsilon$  steps of this form the process has completed a circuit. The time at which this occurs is therefore in the interval  $[(1 + \varepsilon)^{b/\varepsilon} n_0, (1 + \varepsilon)^{B/\varepsilon} n_0]$ , i.e. in  $[e^b n_0, e^B n_0]$ .

Letting 
$$\varepsilon \to 0$$
 gives the required result with  $A = \exp\left(2L_M \int_{t \in \mathcal{C}_M} f(t)^{-1} dt\right)$ .

#### 3.3 Affine preferential attachment

A natural extension of the model of [1], considered briefly in that paper, is where we have affine preferential attachment so that a vertex v is chosen for attachment with probability proportional to  $d(v) + \alpha$  for some  $\alpha > -2$ . Affine preferential attachment was introduced by Dorogovtsev, Mendes and Samukhin in [5]. It turns out that the behaviour of the rock-paper-scissors model is similar in this modified setting. Let  $X_n, Y_n, Z_n$  be the probabilities of selecting rock, paper and scissors vertices respectively by a single preferential choice at time n, let  $M_n = X_n Y_n Z_n$ , and write  $\gamma_n = \sum_v (d_n(v) + \alpha)$ . Now we have  $\gamma_{n+1}^3 M_{n+1} = (\gamma_n X_n + 4 + \alpha) \gamma_n Y_n \gamma_n Z_n$  with probability  $X_n^2, \gamma_{n+1}^3 M_{n+1} = (\gamma_n X_n + 1)(\gamma_n Y_n + 3 + \alpha) \gamma_n Z_n$  with probability  $2X_n Y_n$ , and so on, giving

$$\mathbb{E}(M_{n+1} \mid \mathcal{F}_n) = \gamma_{n+1}^{-3} (M_n \gamma_n^3 + (12 + 3\alpha) M_n \gamma_n^2 + (18 + 6\alpha) M_n \gamma_n)$$
  
=  $M_n (\gamma_n + 4 + \alpha)^{-3} (\gamma_n^3 + (12 + 3\alpha) \gamma_n^2 + (18 + 6\alpha) \gamma_n)$   
=  $M_n \left( 1 - \frac{(30 + 18\alpha + 3\alpha^2) \gamma_n}{\gamma_{n+1}^3} - \frac{(4 + \alpha)^3}{\gamma_{n+1}^3} \right).$ 

As in the proof of Proposition 3, noting that  $30 + 18\alpha + 3\alpha^2 \ge 3$ , we have that  $(M_n)_{n \in \mathbb{N}}$  is a supermartingale with the appropriate variance properties, meaning that Propositions 3 and 4 apply as in the standard model. For  $\alpha > 0$ , however, the proof of Proposition 5 does not translate to this setting, since the degree of a given vertex grows as  $\gamma_n^{1/(2+\alpha/2)}$ .

If M = 0 then  $\{(x, y, z) \in \Delta^2 : xyz = 0\}$  is a chain transitive set, but the stationary points at the corners of the triangle are also chain transitive sets. However, we can prove that the corners are limits with probability zero. Without loss of generality, assume  $(X_n, Y_n, Z_n) \to (1, 0, 0)$ . Then, for n sufficiently large  $X_n > 1/2$ , meaning that conditional on  $\mathcal{F}_n$  the probability that vertex n + 1 is of type 2 (paper),  $Y_n^2 + 2X_nY_n > Y_n$ . Consequently we can bound  $Y_n$  below by the proportion of black balls in a coupled standard Pólya urn process, showing that  $\mathbb{P}(Y_n \to 0) = 0$  on the event  $X_n > 1/2$  for n large enough. Hence  $\mathbb{P}(L(X, Y, Z) = (1, 0, 0)) = 0$ . Thus we have the following slight weakening of Theorem 2 for this setting.

**Theorem 8.** For affine preferential attachment, the process  $(M_n)_{n \in \mathbb{N}}$  almost surely converges to a limit  $M \in [0, 1/27)$ , and the distribution of M has full support on (0, 1/27). Furthermore, almost surely  $(X_n, Y_n, Z_n)$  fails to converge; rather its limit set is  $\{(x, y, z) \in \Delta^2 : xyz = M\}$ .

## 4 Pick random visible type

We now consider another natural, simple rule for choosing types; instead of copying the type of a random neighbour, as in the linear model, we choose uniformly at random between types present in the neighbourhood. This method gives common types slightly less advantage than the linear model, and instead of almost sure convergence to a random limit, here we obtain almost sure convergence to a deterministic limit.

**Theorem 9.** Suppose we have  $N \ge 2$  types and each new vertex chooses  $m \ge 3$  neighbours, and adopts a type chosen uniformly at random from those present among its neighbours. Then the proportion of each type converges almost surely to 1/N.

*Remark.* If m = 2 then this model reduces to the linear model of [1].

*Proof.* Write  $X_n^{(i)}$  for the proportion of edge-ends from vertices of type *i*. It is sufficient to show that  $\liminf_{n\to\infty} X_n^{(N)} \ge 1/N$  almost surely, since by symmetry of the model the same will apply to all other types, implying that  $X_n^{(i)} \to 1/N$ ; convergence of the proportions of vertices follows by considering the vertices added once  $|X_n^{(i)} - 1/N| < \varepsilon$  for each *i*.

We couple the process with a two-type process as follows. Treat all types other than type N as indistinguishable, forming a single supertype \*, and let  $Y_n$  be the proportion of edge-ends of type N at time n. Join each new vertex to m vertices as before. If each of the chosen vertices has the same type, assign that type to the new vertex. Otherwise, if k vertices are chosen from type \* and m-k from type N with 0 < k < m, sample k independent variables from the uniform distribution on  $\{1, \ldots, n-1\}$  and let Z(k) be the number of different values seen; now assign type N to the new vertex with probability  $\frac{1}{Z(k)+1}$ .

By Lemma 10 below, for every k and j we have

 $\mathbb{P}(Z(k) \ge j) \ge \mathbb{P}(A_{n+1} \ge j \mid B_{n+1} = k, \mathcal{F}_n),$ 

where  $A_{n+1}$  is the number of types other than N among neighbours of  $v_{n+1}$  in the original process, and  $B_{n+1}$  is the number of neighbours not of type N; it follows that

$$\mathbb{E}\left(\frac{1}{Z(k)+1}\right) \le \mathbb{E}\left(\frac{1}{A_{n+1}+1} \mid B_{n+1}=k, \mathcal{F}_n\right).$$

Provided  $X_n^{(N)} \ge Y_n$ , we have

$$\mathbb{P}(v_{n+1} \text{ has type } N \mid \mathcal{F}_n) = \sum_{k=0}^{m-1} \mathbb{P}(B_{n+1}=k) \mathbb{E}\left(\frac{1}{A_{n+1}+1} \mid B_{n+1}=k, \mathcal{F}_n\right)$$
$$\leq \sum_{k=0}^{m-1} \binom{m}{k} (1-Y_n)^k (Y_n)^{m-k} \mathbb{E}\left(\frac{1}{Z(k)+1}\right),$$

and so it is possible to couple the two processes such that  $X_n^{(N)} \ge Y_n$ . Writing

$$f(y) = \sum_{k=0}^{m-1} \binom{m}{k} (1-y)^k y^{m-k} \mathbb{E}\left(\frac{1}{Z(k)+1}\right) - y,$$

we have

$$Y_{n+1} - Y_n = \frac{f(Y_n) + \xi_{n+1}}{\gamma_{n+1}},$$

where  $\gamma_n$  is the number of edge-ends at time n and  $\xi_n$  is a random variable satisfying  $|\xi_n| < m+1$ and  $\mathbb{E}(\xi_n \mid \mathcal{F}_n) = 0$ . It is straightforward to check that this is a stochastic approximation satisfying the conditions of [9], Section 2.4, and hence Corollary 2.7 of [9] implies that  $Y_n$ converges to a zero of f.

We claim that f(y) > 0 for 0 < y < 1/N. To see this, note that f(y) is the difference in probability of the new vertex selecting type N in the linear model (copying the type of a random neighbour) over this model, assuming that the proportion of type-N edge ends is y, and proportions of other types are equal. We condition on the types represented in the neighbourhood; the only cases which contribute are those where N is represented. Given that type N and k specified other types are represented, the expected number of neighbours of type N is at most that of each other type, so is at most  $\frac{m}{k+1}$ . Thus the probability of selecting type N, given which types are represented, is no greater in the linear model than in this model. This inequality is strict provided 0 < k < m-1 (if k = m-1 then necessarily each type is represented exactly once). Since  $m \ge 3$  and  $N \ge 2$ , the inequality is strict in at least one case with positive probability of occurring, and so f(y) > 0.

Thus  $Y_n \to 0$  or  $\lim Y_n \ge 1/N$ , so it suffices to show that  $Y_n \not\to 0$ . This follows since if  $Y_n \to 0$  then we have  $Y_n < 1/N$  for *n* sufficiently large, and since  $f(y) \ge 0$  if  $y \le 1/N$  we can couple to a standard Pólya urn.

We conclude by proving the inequality required for the two-type coupling.

**Lemma 10.** Fix  $n \ge 1$ ,  $m \ge 0$  and  $k \ge 0$ , and let  $\mathbf{p}$  be a probability distribution on [n]. Then the probability  $p_{n,m,k}(\mathbf{p})$  that a sample of m independent variables with distribution  $\mathbf{p}$  includes at least k different elements of [n] is maximised when  $\mathbf{p} = (1/n, \ldots, 1/n)$ , and moreover when  $n, m \ge k \ge 2$  that is the unique maximiser.

Proof. The statement is trivial unless  $n, m \ge k \ge 2$  since if  $\min(n, m) < k$  then  $p_{n,m,k}(\mathbf{p}) \equiv 0$ and if  $n, m \ge k < 2$  then  $p_{n,m,k}(\mathbf{p}) \equiv 1$ . When  $n, m \ge k \ge 2$ , we prove that if  $\mathbf{p} = p_1, \ldots, p_n$  is a non-uniform probability distribution then it does not maximise  $p_{n,m,k}(\mathbf{p})$  by induction on n, with base case n = 2; in this case we have  $p_{n,m,k}(\mathbf{p}) = 1 - p_1^m - (1 - p_1)^m$  and it is easy to see (e.g. by calculus) that this is uniquely maximised when  $p_1 = 1/2$ .

Suppose n > 2 but the result holds for smaller values of n; note that any distribution with full support gives  $p_{n,m,k}(\mathbf{p}) > 0$ , and so we may assume that  $p_i \neq 1$  for each i. If additionally  $\mathbf{p}$ is non-uniform, there exists some i for which  $p_i > 0$  and the other probabilities are not all the same; without loss of generality, assume i = n. We condition on the number of times n appears in the sample, so that

$$p_{n,m,k}(\mathbf{p}) = (1 - p_n)^m p_{n-1,m,k}(\mathbf{q}) + \sum_{j=1}^m \binom{m}{j} p_n^j (1 - p_n)^{m-j} p_{n-1,m-j,k-1}(\mathbf{q}),$$

where  $\mathbf{q} = \left(\frac{p_1}{1-p_n}, \dots, \frac{p_{n-1}}{1-p_n}\right)$  is the conditional distribution if n is not selected. Applying the induction hypothesis to  $\mathbf{q}$ , equalising  $p_1, \dots, p_{n-1}$  will not decrease any term, and will strictly increase at least one term (the initial term if n > k or the j = 1 term otherwise), so  $\mathbf{p}$  does not maximise  $p_{n,m,k}(\mathbf{p})$ .

## References

- T. Antunović, E. Mossel, and M. Rácz, Coexistence in preferential attachment networks, Combinatorics, Probability and Computing 25 (2016), 797–822.
- [2] A.-L. Barabási and R. Albert, Emergence of scaling in random networks, Science 286 (1999), 509–512.
- [3] Michel Benaïm, Dynamics of stochastic approximation algorithms, Séminaire de Probabilités, XXXIII 1709 (1999), 1–68.
- [4] N. Berger, C. Borgs, J. Chayes, and A. Saberi, Asymptotic behaviour and distributional limits of preferential attachment graphs, Annals of Probability 42 (2014), 1–40.

- [5] S. N. Dorogovtsev, J. F. F. Mendes, and A. N. Samukhin, *Structure of growing networks with preferential linking*, Phys. Rev. Lett. **85** (2000), 4633–4636.
- [6] R. van der Hofstad, Random graphs and complex networks. Vol. 1, Cambridge University Press, 2017.
- [7] Y. Itoh, On a ruin problem with interaction, Ann. Instit. Statst. Math. 25 (1973), 635–641.
- [8] B. Kerr, M. A. Riley, M. W. Feldman, and B. J. M. Bohanna, Local dispersal promotes biodiversity in a real-life game of rock-paper-scissors, Nature 418 (2002), 171–174.
- [9] R. Pemantle, A survey of random processes with reinforcement, Probability Surveys 4 (2007), 1–79.
- [10] B. Sinervo and C. M. Lively, The rock-paper-scissors game and the evolution of alternative male strategies, Nature 380 (1996), 240–243.
- [11] G. Szabó, A. Szolnoki, and R. Izsák, Rock-scissors-paper game on regular small-world networks, J. Physics A 37 (2004), 2599–2609.