An Adaptive Population Size Differential Evolution with Novel Mutation Strategy for Constrained Optimization

Yuan Fu, Hu Wang, and Meng-Zhu Yang

Abstract—Differential evolution (DE) has competitive performance on constrained optimization problems (COPs), which targets at searching for global optimal solution without violating the constraints. Generally, researchers pay more attention on avoiding violating the constraints than better objective function value. To achieve the aim of searching the feasible solutions accurately, an adaptive population size method and an adaptive mutation strategy are proposed in the paper. The adaptive population method is similar to a state switch which controls the exploring state and exploiting state according to the situation of feasible solution search. The novel mutation strategy is designed to enhance the effect of status switch based on adaptive population size, which is useful to reduce the constraint violations. Moreover, a mechanism based on multipopulation competition and a more precise method of constraint control are adopted in the proposed algorithm. The proposed differential evolution algorithm, APDE-NS, is evaluated on the benchmark problems from CEC2017 constrained real parameter optimization. The experimental results show the effectiveness of the proposed method is competitive compared to other state-of-the-art algorithms.

Index Terms—Differential evolution (DE), population size, mutation strategy, constrained optimization.

I. INTRODUCTION

DIFFERENTIAL evolutions (DE) attracts lots of researchers attention because of its competitive performance on constrained optimization problems over the past decades [1]-[4]. Moreover, many optimization problems in the real world are regarded as constrained optimization problems (COPs), which may lead to more strict convergence conditions. The core of studying constrained optimization lies in how to search for feasible solutions accurately. Since DE is proposed by Storn and Price [6], many efforts have been designed to enhance the effect of DE on constrained problem, which mainly focused on the setting of control parameters such as scaling factor (F), crossover rate (Cr), selection mechanism, mutation strategies, and population size (Np).

Many experiments and analysis have proved DE is a parameter-dependence algorithm, therefore, the most suitable

parameter setting may vary when solving different problems, however, the specific interaction between performance and parameter is still intricate. It also means that tuning the parameter manually might need expensive computation. This consideration motivated researchers to design the adaptive parameter setting method such as SaDE [7], JADE [8], jDE [9], SHADE [10], IDE [40], and JADE_sort [11]. The core of the above adaptive parameter control techniques is tuning the current generation parameters according to feedbacks collected in the previous evolutionary process. The targets of adaptive controlling are Cr and F in most studies, the quantity of study on the adaptive population size is relatively small. In the literatures, another parameter setting technique is also widely used such as EPSDE [12], Adaptive DE [13], CoDE [14], and UDE [36] which select the parameters from a pool contains sets of discrete candidate values. The methods mentioned above have been proved to significantly improve the performance of the algorithm.

Selection mechanism is also important to the effect of algorithm, which is a mechanism based on greedy choice in the traditional DE. This greedy feature accelerates the convergence speed. Whether the target or the trail (offspring) survives during the evolution process is determined by the selection mechanism, which is described as

$$x_{i}^{(t+1)} = \begin{cases} u^{(t)} & \text{if } f(u^{(t)}) \le f(x_{i}^{(t)}) \\ x_{i}^{(t)} & \text{otherwise} \end{cases}$$
(1)

where f(.) is the objective function to be optimization. $u^{(t)}$ is the *i*th individual trail vector in t^{th} generation. $x_i^{(t)}$ is the *i*th individual target vector, The " \leq " is helpful to guide the DE population to a fitness landscape and reduce the probability of evolutionary process becoming stagnated [2]. In constrained optimization problems, both the constraint violations and the objective function value should be considered, however, the classical selection mechanism only focuses on the objective function value. Many researchers have modified the classical mechanism in order to enhance algorithm adaptability for the special requirements of constrained optimization solution properties, such as superiority of feasible solutions (SF) [15, 16].

Manuscript received ... This work has been supported by Project of the Program of National Natural Science Foundation of China under the Grant Numbers 11572120, and the National Key Research and Development Program of China under the Grant Number 2017YFB0203701. (*Corresponding author: Hu Wang*)

Y. Fu, H. Wang, and M.-Z. Yang are with the State Key Laboratory of Advanced Design and Manufacturing for Vehicle Body, School of Mechanical and Vehicle Engineering, Hunan University, Changsha 410082, China. (E-mail: wanghu@hnu.edu.cn; fuy@hnu.edu.cn)

Mutation strategies directly affect the balance of exploration and exploitation during the evolutionary process, some most frequently referred mutation strategies are listed below:

"DE/rand/1":

$$v_i^{(t)} = x_{R_1^i}^{(t)} + F\left(x_{R_2^i}^{(t)} - x_{R_3^i}^{(t)}\right)$$
"DE/best/1":
(2)

1/10

$$v_i^{(t)} = x_{best}^{(t)} + F\left(x_{R_1^i}^{(t)} - x_{R_2^i}^{(t)}\right)$$
(3)
"DE/current-to-best/1":

$$v_i^{(t)} = x_i^{(t)} + F\left(x_{best}^{(t)} - x_i^{(t)}\right) + F\left(x_{R_2^i}^{(t)} - x_{R_2^i}^{(t)}\right)$$
(4)

Where the indices R_1^i , R_2^i , and R_3^i are exclusive integers randomly chosen from the range [1, Np], (Np is population size in t^{th} generation). *F* is the scaling factor which usually lies in [0, 1] for scaling the difference vectors. $x_{best}^{(t)}$ is the best individual in the poulation at iteration t. In general, mutation strategies can be divided into two categories: exploring biased, exploiting biased and balance mode. For example, the DE/rand/1 belongs to the type of exploring biased, the DE/best/1 belongs to the type of exploiting biased, moreover, DE/current-to-best/1 is balance mode because the diversity is enhanced by adding a difference vector composed of random individuals and the use of best individual. The suitable balance point of exploration and exploitation is changing dynamically in the evolutionary process, thence, an adaptive mutation strategy based on feasible rate is proposed in the paper to switch state between exploring biased and exploiting biased in order to keep the algorithm in an efficient state. In the proposed algorithm (APDE-NS), the mutation strategy will switch to the highly exploiting biased when the current state is unable to find a feasible solution accurately, which will switch back to the initial balance mode status after finding enough feasible solutions. Despite the highly exploiting biased mutation strategy might increase the probability of premature convergence, it is efficient in finding feasible solutions. Therefore, it is suitable to use the highly exploiting biased status at a particular stage of the evolutionary process by adaptive method.

As is mentioned above, the adaptation of F and Cr is the main research object. Compared to this, relatively fewer works have been allocated to the adaptation of population size [2]. In this part, several adaptive or non-adaptive population size control methods have been proposed and achieved competitive performance. Zamuda and Brest [17] controlled the population size based on increasing number of FEs, moreover, a set of novel mutation strategies which depend on population size were adopted. This method shows its superior performance on the CEC2011 real life problems. Tanabe and Fukunaga [18] employed the linear population size reduction to improve the SHADE algorithm, the population size is continually reduced with the increasing of FEs and called this variant as L-SHADE. This reduction will stop if the population size reaches the preset minimum (Np_{\min}) . The FEs is the current number of function evaluations. L-SHADE ranked 1st at the CEC2014 competition on real parameter single-objective optimization. The population size controlling-method called Linear Population Size Reduction (LPSR) requires only one parameter (initial population size). Another similar approach Dynamic

Population Size Reduction (DPSR) [19] reduces the population by half at preset intervals. These non-adaptive methods can increase or decrease (decrease in most cases) the population size according to preset conditions and significantly simplifies the method of controlling population size. Instead of reducing the population size by fixed formula or predetermined path, several adaptive population size techniques were proposed in recent past. Zhu at al. [20] proposed a novel technique which varies the population size in a predetermined range. The algorithm will detect the current state and decrease or increase the current population size according to the feedbacks from previous iterations. The population size will be expanded by introducing more solutions when the algorithm is unable to find a better solution within a preset number of consequent generations. On the contrary, if the algorithm updates the best solution successfully in successive generations, the population size will reduce in order to purge the redundant solutions. Many experiments and studies have proved the effectiveness of the population size control method.

The proposed algorithm APDE-NS will be evaluated by 28 benchmark functions from CEC2017 constrained real parameter optimization. The performance of APDE-NS is better than, or at least competitive to the state-of-the-art constraint optimization algorithms, showing the competitiveness relative to the other excellent algorithm.

The rest of the paper is organized as follows. We review the classical DE algorithm and several constraint handling methods for constrained optimization in Section II, Section III gives the detailed description of the proposed APDE-NS, computational results of benchmark functions and comparison with other state-of-the-art algorithms are shown in Section IV. Finally, Section V summarizes the conclusions and discusses the direction of future work.

II. CLASSICAL DE ALGORITHM AND CONSTRAINT HANDLING METHODS

A. Classical DE Algorithm

The evolutionary process of DE consists of three main operators: mutation operation, crossover operation and selection operation. Similar to other evolutionary algorithms for optimization problems, DE is an algorithm based on population, a DE population consists of Np individual vectors $x_{i,t} = (x_{1,t}, ..., x_{D,t}), i = 1, ..., Np$, where D is the variable dimension of the optimization target, and Np is the population size in the current generation, the population individual vectors are generated from survived population individual by mutation operation and crossover operation in each generation t until some termination criteria are reached. The detailed evolutionary process will be discussed according to the scheme of Storn and Price [6] as follows.

Mutation Operation: After initialization, DE adopts the mutation operation which is based on the difference of other individuals to generate mutant vector $V_{i,t}$ with respect to each target vector $x_{i,t}$, in the current generation. The mutation operation used in classical DE is called DE/rand/1/bin, the formula is represented as

"DE/rand/1":

$$v_i^{(t)} = x_{R_1^i}^{(t)} + F\left(x_{R_2^i}^{(t)} - x_{R_3^i}^{(t)}\right)$$
(5)

Crossover Operation: After the mutation, Crossover operation is used to generate trail vector $u_{i,t}$ by replacing the components between the target vector $x_{i,t}$ and the mutation vector $v_{i,t}$ with probability. Binomial crossover, which is the most frequently employed crossover operator in the DE implemented as follows:

$$u_{i,t}^{j} = \begin{cases} v_{i,t}^{j} & \text{if } rand[0,1) \le CR_{i} \text{or } j = j_{rand} \\ x_{i,t}^{j} & \text{otherwise} \end{cases}$$
(6)

Where the j_{rand} is a decision variable index selected from [1, D] randomly. D is the dimension of decision variable.

Selection Operation: The selection operation based on greedy selection method chooses survived vector from the trail vector and the target vector and can be represented as

$$x_{i,t+1} = \begin{cases} u_{i,t} & \text{if } f(u_{i,t}) \le f(x_{i,t}) \\ x_{i,t} & \text{otherwise} \end{cases}$$
(7)

The selection operation in the classical DE compares each target vector $x_{i,t}$ against corresponding trial vector $u_{i,t}$ based on the objective function value, keeping the evolution continuing.

B. Constraint Handling Techniques

In the real world, constraints exist in most optimization problems. Constraints can be classified as inequality constraints and equality constraints according to their features. In order to solve the COPs by using EAs, the constraint-handling methods are necessary [41]. A constrained optimization problem with D variable dimensions is usually represented as a nonlinear programming of the following form [22]

Minimize:
$$f(x), x = (x_1, x_2, ..., x_n) \text{ and } x \in \psi$$

Subject to: $g_i(x) \le 0, i = 1, ..., q$
 $h_j(x) = 0, j = q + 1, ..., m$
(8)

 ψ is the search space, $g_i(x)$ is the inequality constraint, and $h_j(x)$ is the equality constraint. The number of inequality constraints is q, (m-q) is the number of the equality constraints. In general, if the global optimum satisfies the constraints $g_i(x) = 0$, the inequality constraints are called active constraints. Similarly, Active constraints contain all the equality constraints. For convenience, we can transform equality constraints into the form of inequality constraints. The inequality constraints and equality constraints can be integrated into a combined form as

$$G_i(x) = \begin{cases} max\{g_i(x), 0\} & i = 1, \dots, p\\ max\{|h_i(x)| - \delta, 0\} & i = p + 1, \dots, m \end{cases}$$
(9)

Where δ is a tolerance parameter which is usually set as 1e-4. The overall constraint violation for a solution is expressed as

$$\nu(x) = \frac{\sum_{i=1}^{m} G_i(x)}{m} \tag{10}$$

v(x) is zero for feasible solution and positive when at least one constraint is violated [22], and the overall constraint violation is an important parameter in order to guide the evolutionary process towards feasible areas. In this paper, three popular constraint handling techniques will be introduced as follows

Superiority of Feasible Solution (SF): Two individual x_1 and x_2 are compared in SF [15, 16]. x_1 is considered as superior to x_2 if the following conditions are satisfied

1) x_1 is a feasible solution but x_2 is an unfeasible solution.

2) Both of x_1 and x_2 are feasible solutions and the objective function value of x_1 is smaller than x_2 .

3) Both of x_1 and x_2 are infeasible solutions, and the overall constraint violation v(x) of x_1 is smaller than x_2 .

 ε -Constraint (EC): The method of Constraint violation and ε level comparisons was proposed in [23]. The core of ε -Constraint handling technique is the balance between the constraint violation and the objective function value. A parameter ε was employed to adjust the balance, and the constraint violation $\theta(x)$ was defined as a form based on the maximum of all constraint violations.

$$\theta(x) = \max\{\max\{0, g_1(x), \dots, g_q(x)\}, \max|h_{q+1}(x), \dots, h_m(x)|\}(11)$$

Where q is the number of inequality constraints and (m-q) is the number of equality constraints.

In constrained optimization problems, an individual is regarded as infeasible solution and its precedence is low if the constraint violation is greater than 0, This precedence is controlled by the parameter ε . When the target vector and the trail vector are compared based on ε -Constraint method, a set of objective function value and constraint violation $(f(x), \theta(x))$ will be evaluated according to the ε -level precedence. x_a is considered as superior to x_b when the following conditions are reached

$$\begin{pmatrix} f(x_a), \theta(x_a) \end{pmatrix} \leq_{\varepsilon} (f(x_b), \theta(x_b)) \text{ if:} \\ \begin{cases} f(x_a) \leq f(x_b), & \text{if } \theta(x_a), \theta(x_b) \leq \varepsilon \\ f(x_a) \leq f(x_b), & \text{if } \theta(x_a) = \theta(x_b) \\ \theta(x_a) < \theta(x_b), & \text{otherwise} \end{cases}$$
(12)

The \leq_{ε} between the individual x_a and x_b means x_a is superior to x_b according the ε -level precedence. When ε is set as ∞ , the value of objective function is the only criterion for judging superiority of two individuals. The property of the ε -Constraint method is the flexibility. We can adjust the parameter ε according to the features of optimization problem in order to obtain the suitable balance between lower objective function value and lower constraint violation, however, how to determine the suitable balance point in different problems is also a challenge and a drawback in this method.

Self-Adaptive Penalty (SP): Penalty functions method can keep the efficient performance even after obtaining enough

Algorithm 1: Adaptive population partitioning	
Start	

- 1.Calculate successful rates of each subpopulation in previous generation
- 2. Obtain the size of each subpopulation as shown in Eq.20
- 3. For each subpopulation $[m_1^G, m_2^G, ..., m_k^G]$ do
- 4. **Assign** individuals to each population randomly based on their sizes obtained in the step 2
- 5. End for
- End

Fig. 1. Pseudo-cod	e of adaptive	population	nartitioning
115. 1. 1 Seduce cou	or adaptive	population	purutuoning

feasible individuals with simple structure [24]. Static penalty functions method is popular in constrained optimization due to the simplicity. However, a major drawback of static penalty functions method is that it is difficult to choose the suitable penalty coefficients. Despite this, many methods based on penalty functions provide very competitive results [39]. In general, the penalty coefficients are problem-dependent, we need a prior experience of the solved problem to tune the penalty coefficients. Adaptive penalty functions [25] are proposed in order to improve this defect. The penalty coefficients can be adjusted adaptively according to the information gathered from previous iterations in evolution.

In constrained optimization, it is important to extract useful information from infeasible individual whose worth is low but can guide the evolutionary path to feasible region. The main difference is their precedence of distinct types of infeasible individuals [26]. An adaptive penalty functions method based on distance value and two penalties was proposed in [26]. The amount of added penalties is affected by the feasible rate of population individuals. A greater penalty will be added to infeasible individuals if the feasible rate is low. In contrast, if there are enough feasible individuals, then the infeasible individuals with high-fitness values will obtain relatively small penalties. It means that the algorithm can change the status between seeking the optimal solution and finding feasible solutions without presetting parameters. The details of this method is represented as follows

$$F(x) = d(x) + p(x)$$
 (13)

$$d(x) = \begin{cases} v(x), & \text{if } pfeas = 0\\ \sqrt{f''(x)^2 + v(x)^2}, & \text{otherwise} \end{cases}$$
(14)

$$p(x) = (1 - pfeas) \times M(x) + pfeas \times N(x)$$
(15)

$$pfeas = \frac{population size}{population size}$$
(16)

$$M(x) = \begin{cases} 0, & \text{if } p \text{f eas} = 0\\ v(x), & \text{otherwise} \end{cases}$$
(17)

$$N(x) = \begin{cases} 0, & \text{if } x \text{ is a feasible solution} \\ f''(x), & \text{if } x \text{ is an infeasible solution} \end{cases}$$
(18)

$$f''(x) = \frac{(f(x) - f_{min})}{(f_{max} - f_{min})}$$
(19)

Where *pfeas* is the feasible rate, v(x) is the overall constrain violation, f''(x) is the normalized fitness value, f_{max} and f_{min} are the maximum and minimum values of the objective function in current generation. p(x) is the penalty

value. Thus, the individual with lower overall constraint

violation and high fitness can beat the feasible individual with low fitness value in some cases.

III. ADAPTIVE POPULATION SIZE DE WITH NOVEL MUTATION STRATEGY

As we known, DE is a problem-dependent algorithm which has different suitable parameter ranges when dealing with different problems. Except for parameters like Cr, F, Np, mutation strategies employed in evolution have a significant influence on the performance in searching process. In fact, even for a single problem which has been determined its characteristics, the suitable ranges of parameters like Cr, F, Np are changing following the switch of evolutionary stages. In the meanwhile, the requirements for the mutation strategies is changing especially in constrained optimization. To overcome these difficulty, parameter adaptation method for Cr, F based on Success-History is employed in many algorithm like SaDE [7], SHADE [10], JADE [8], sTDE-dR [27], Population size controlling methods for Np are used on L-SHADE [18], sTDEdR [27]. Adaptive Multipopulation method and competing strategies method are popular due to the greater amount of computation can be assigned to the most suitable strategy. Despite the adaptive method based on success improve the robustness of algorithms and the optimized performance, when solving constrained problems, there are still some drawbacks as follows:

1) The parameter adaptation method based on Success-History has update latency, the reason for this update latency is a parameter called Learning-Period which controls the learning generations of the referred value of Cr and F. In other words, the values of Cr and F used in the current generation computed by this adaptive method are generated based on the previous information. Therefore, some more rapid phase changes may not employ the appropriate parameters in constrained optimization. This leads to the latency of algorithms switching between exploitation and exploration flexibly.

2) In constrained optimization, an important reference indicator in most adaptive parameter control mechanisms commonly not considered. The state which matches algorithm is different after finding the first feasible solution successfully. When the algorithm has not found any feasible solution, the state the algorithm need is the highly exploration biased, on the contrary, the balance state is suitable for the algorithm. When the number of function evaluations (*FEs*) is close to the *FEs*_{max}, the exploiting biased status can improve the effect of convergence. In order to utilize the feasible rate (*pfeas*) effectively, an adaptive population size method and a set of novel mutation strategies based on *pfeas* are proposed in the paper.

The proposed algorithm APDE-NS will be described more detailed in the rest of this section.

A. Adaptive Population Partitioning Mechanism

For controlling the state switch efficiently, adaptive population partitioning mechanism is employed in the proposed algorithm. The mechanism divides the whole population $M(G) = [x_1^G, x_2^G, ..., x_{Np}^G]$ into k subpopulation $[m_1^G, m_2^G, ..., m_k^G]$, m_k^G is the kth subpopulation of G generation. Each subpopulation has own mutation strategy and adaptive

~	
Э.	
~	

Algorithm 2:	Adaptive	population	size based	on <i>pfeas</i>

Start

- 1. If $EFs < 0.5 \times FEs_{max}$
- 2. **Calculate** the population size as Eq.21, and the population size control method enter the exploring state
- 3. Else
- 4. If $pfeas > 0.5\&\&EFs < 0.9 \times FEs_{max}$
- 6. **Calculate** the population size as Eq.21
- 7. Else
- 8. record the Npfix and FEsfix
- 9. End if
- 10. If $pfeas = 0\&\&EFs > 0.9 \times FEs_{max}$
- 11. Calculate the population size as Eq.21
- 12. Else
- 13. Calculate the population size as Eq.22
- 14. End if
- 15. End if
- 16. If EFs > 0.9 × FEs_{max}&&pesek==0&&Np< Np_{max}/6 &&pfeas<0.6</p>
- 17. Set population size as $Np_{max}/6$ and set pesek as 1
- 18. End if

End

Fig. 2. Pseudo-code of the mechanism of adaptive population size

parameter archive. The size of subpopulations initializes to equal value in the first generation. In the preceding steps of evolution, the size of the subpopulations will change according to the success rate of evolution. If the trail vector generated from individual $x_{i,G}^s$ is better than its parent in terms of the fitness value, we can consider the evolution process of the *i*th individual in *s*th subpopulation as a successful one. The pseudocode of the adaptive population partitioning mechanism is shown in Fig. 1, and the size of each subpopulation is calculated as

$$Sp^{s} = \frac{Se_{s} + Se_{0}}{\sum_{i=1}^{k} (Se_{i} + Se_{0})} \times Np_{G}$$
(20)

where Se_s is the current count of the successful evolutions in s^{th} subpopulation. Se_0 is a small positive constant in order to avoid zero denominator when the algorithm is close to convergence. Np_G is the entire population size in the G^{th} generation.

The size of each subpopulation is determined based on its historical success information. It guarantees that the subpopulation with more suitable features obtains the larger population size.

B. Adaptive Population Size Based On pfeas

The population size is an important parameter for improving the effectiveness of the algorithm, some population size control techniques showed competitive performance in [18], [28]-[29]. For the purpose of adapting to the special requirements of constrained optimization, an adaptive population size method based on *pfeas* is proposed in this study. The method divides the evolutionary process into three stages namely, exploring

Algorithm 3: Parameter adaptation based on success-history Start

- 1. For each subpopulation $[m_1^G, m_2^G, ..., m_k^G]$ do
- Calculate mean_{WL}(Tp_{CR}) and mean_{WA}(Tp_F) according to Eq.23-28
- 3. **Obtain** μ_{CR} and μ_F based on the results of step 2
- 4. Generate a random index $H(1 \le H \le S_{size})$
- 5. Update the corresponding archive S_j of current subpopulation according to H, μ_{CR} and μ_F
- 6. End for
- 7. For each subpopulation $[m_1^G, m_2^G, ..., m_k^G]$ do
- 8. Generate a random index c to select Cr and F from S_i
- 9. Calculate Cr and F used in current generation as Eq.29-30

10.End for

End

Fig. 3. Pseudo-code of the parameter adaptation mechanism

biased state, balance search state, and exploiting biased state. The detailed description with respect to these states is present in below

The exploring biased state: The algorithm enters the exploring state before the *FEs* exceeds the $0.5*FEs_{max}$. At this stage, the control method of population size is linear reduction. The population size in this stage is computed according to the formula as follows

$$Np(G+1) = Round \left[Np_{max} - \left(\frac{Np_{max} - Np_{min}}{FEs_{max}}\right) \times FEs \right]$$
(21)

Where Np_{min} is the preset minimum population size, Np_{max} is the initial population size. Before the *FEs* exceeds the $0.5*FEs_{max}$, the population is large enough to keep powerful exploration and population diversity. The minimum of the population size is $0.5*Np_{max}$. It is a suitable choice for the algorithm to enter the exploring state when we do not know whether the constraints are loose.

The balance search state: The algorithm will enters the balance search state if no feasible solution is found when *FEs* reaches $0.5*FEs_{max}$. In this state, the population size will keep the same size $(0.5*Np_{max})$ at the end of the previous state to ensure a high-level diversity. In the meanwhile, the mutation strategies will switch to highly exploiting biased state to enhance the search efficiency. Once the first feasible is successfully found, the population size will be adaptively reduced based on the feasible rate (*pfeas*) which can be formulated as

$$NP(G + 1) = Round \left[Npfix - \frac{(Npfix - Np_{min})}{(FEs_{max} - FEsfix)} \times (FEs - FEsfix) \times pfeas \right]$$
(22)

Where Npfix is the population size in the generation when the algorithm enter to the exploiting biased state, FEsfix is the number of function evaluations when the algorithm enter the exploiting biased state. If *pfeas* is 0, the population size will suspend reduction for keeping enough diversity. When *pfeas* exceeds 0.5, the population size will be calculated as Eq.22. If

Algorithm 4: State-switch DE/current-to-pbest/1
Start
1. For $i=1$ to Sp^s do
2. Generate CR and F using algorithm 3
3. Select x_{r1} , x_{pbest} from m_n^G and select x_{r2} from $m_n^G \cup$ Fa
4. If $feas > 0$
Choose the balance search state as described in Eq.31
5. Else if $pfeas = 0\&\&0.08 * FEs_{max} < FEs < 0.5 * FEs_{max}$
&& <i>rand</i> < 0.12
6. Choose the exploitation biased state as given in Eq.32
7. Else if $pfeas = 0\&\&0.5 * FEs_{max} < FEs < 0.9 * FEs_{max}$
8. Choose the highly exploitation biased state as Eq.33
9. End if
10. Generate the corresponding trail vector u_i^s using crossover
operator
11. If $u_i^s(G)$ is better than $x_i^s(G)$
12. $x_i^s(G+1) = u_i^s(G)$
13. Else
14. $x_i^s(G+1) = x_i^s(G)$ and insert $u_i^s(G)$ to Fa
15. End if
16.End for
End
Fig. 4. Pseudo-code of State-switch DE/current-to-pbest/1
ofeas has reached 0.5 before the second stage begins. The

pfeas has reached 0.5 before the second stage begins, The method based on linear reduction will be employed continuously.

The exploiting biased state: The algorithm will enter the exploiting biased state when *FEs* reaches $0.9*FEs_{max}$. The population linear reduction method will be employed at this stage. The population will initialize as $Np_{max}/6$ if the population size is greater than $Np_{max}/6$ (*pfeas* remains low or no feasible solution can be found in the first two stages). The mutation strategies will switch to balance mode to enhance the effect.

The pseudo-code of the complete population size controlling mechanism is given as Fig.2.

C. Parameter Adaptation Based On Success-History

The choice of parameter *F* and *Cr* is crucial to the performance of the algorithm. In the APDE-NS, a parameter adaptation method based on success-history is employed to control *F* and *Cr*. Each subpopulation has an independent archive S_j (j = 1, 2, ..., k) to store suitable means of *Cr* and *F* (μ_{CR} and μ_F). The size of archive S_{size} is a preset constant. The values of *F* and *Cr* used by successful individuals in current generation are stored in temporary archives Tp_{Cr} and $\mu_{F,l}$ ($l = 1, 2, ..., S_{size}$) are initialized to 0.5. In each generation, An index *H* ($1 \le H \le S_{size}$) is generated to update the archive *S*. The value located in the *H*th position is replaced by the new μ_{CR} or μ_F . *H* is set to 1 at the beginning and incremented when a new element is inserted into the archive *S*. The contents of the mechanism are showed as follows

$$\mu_{CR} = mean_{WL}(Tp_{CR}) \quad if \ Tp_{Cr} \neq \emptyset$$
(23)

Algorithm 5: State-switch DE/randr1/1

Start 1. For i=1 to Sp^s do

- Generate Cr and F using algorithm 3
- 3. Select x_{r1} , x_{r2} and x_{r3} from m_s^G
- 4. Rank x_{r1} , x_{r2} and x_{r3} based on their suitable value, the best point is \dot{x}_{r1} , \dot{x}_{r2} and \dot{x}_{r3} are selected from remaining points.

6

- 5. If feas = 0&&rand<0.5
 Choose the exploration biased state as described in Eq.35
- 6. Else
- 7. Choose the balance search state as shown in Eq.36
- 8. End if
- 10. Generate the corresponding trail vector u_i^s using crossover operator
- 11. If $u_i^s(G)$ is better than $x_i^s(G)$
- 12. $x_i^s(G+1) = u_i^s(G)$
- 13. Else
- 14. $x_i^s(G+1) = x_i^s(G)$
- 15. End if
- 16.End for



```
Fig. 5. Pseudo-code of State-switch DE/randr1/1
```

 $\mu_F = mean_{WA}(Tp_F) \quad if \ Tp_F \neq \emptyset \tag{24}$

$$mean_{WA}(Tp_{Cr}) = \sum_{m=1}^{|Tp_{Cr}|} w_m \ Tp_{Cr,m}$$
(25)

 $mean_{WA}(Tp_F) = \sum_{m=1}^{|Tp_F|} w_m \, Tp_{F,m}$ (26)

$$w_m = \frac{J_m}{\sum_{r=1}^{|Tp_F|} \epsilon_r}$$
(27)

$$f_m = |f(x_m) - f(u_m)|$$
(28)

Where $f(x_m)$ is the objective function value of the individual which employs the $m^{\text{th}} F$ stored in Tp_F . $f(u_m)$ is the objective value of the trail vector of the individual. The pseudo-code of the parameter adaptation mechanism is shown as Fig.3.

When the population partitioning is completed, each individual in subpopulations selects an associated *F* and *Cr* from the corresponding archive S_j . A random index $c \in [1, S_{size}]$ is generated to assign the *Cr* and *F* stored in the location to the individual. The final values of *Cr* and *F* are calculated as follows

$$Cr = randn(\mu_{CR}, 0.1)$$

$$F = randn(\mu_{F}, 0.1)$$
(29)
(30)

The final values of *Cr* and *F* are generated based on normal distributions.

D. A Set of Novel Mutation Strategies for Constrained Optimization

In constrained optimization, the algorithm's requirements for search characteristics will change after enough feasible solutions have been found. However, most mutation strategies are employed in a fixed manner during evolution and it makes sense to develop novel mutation strategies [21]. A set of novel mutation strategies are proposed for solving constrained

7

	T1	T2	(T2 – T1)/T1
D = 10	0.71s	1.26s	0.77
D = 30	0.74s	1.49s	1.01
D = 50	0.76s	2.21s	1.91

TABLE I. ALGORITHM COMPUTATIONAL COMPLEXITY

problems efficiently. Each subpopulation has a different mutation strategy. These mutation strategies will be described as follows.

State-switch DE/current-to-pbest/1: The prototype of our proposed mutation strategy is the DE/current-to-pbest/1/bin introduced in JADE algorithm. The State-switch DE/current-to-pbest/1 has three states: highly exploitation biased state, exploitation biased state and balance search state. The state is switched based on *pfeas* and *FEs*.

Fig. 4 shows the pseudo-code of the state-switch DE/currentto-pbest/1/bin strategies. The specific formula of each state is represented as follows

1) The balance search state:

$$v = x_i + F \cdot (x_{pbest} - x_i) + F \cdot (x_{r1} - x_{r2}) \text{ if } feas > 0 (31)$$

2) The exploitation biased state:

$$v = x_i + F \cdot (x_{pbest} - x_i)$$

$$pfeas = 0$$

$$if \begin{cases} 0.08 * FEs_{max} < FEs < 0.5 * FEs_{max} \\ rand < 0.12 \end{cases}$$
(32)

3) The highly exploitation biased state:

$$v = x_i + F \cdot (x_{pbest} - x_i)$$

if
$$\begin{cases} pfeas = 0\\ 0.5 * FEs_{max} < FEs < 0.9 * FEs_{max} \end{cases}$$
(33)

Where x_{pbest} is one of the top-p individuals ranked according to the overall constraint violations and objective function values. x_i is the current individual, x_{r1} is selected from the subpopulation m_n^G which contains x_i . x_{r2} is randomly selected from $m_n^G \cup$ Fa. Fa is an archive to store individuals failed in evolution. The size of Fa is defined as Fa_{size} = 2 * Np. Randomly selected elements in Fa are deleted for newly inserted elements. When neither of the three conditions are satisfied, the formula of the strategy is $v = x_i + F \cdot (x_{pbest} - x_i) + F \cdot (x_{r1} - x_{r2})$.

State-switch DE/randr1/1: The prototype of our proposed mutation strategy is DE/randr1/1 proposed in [30], the mutation strategy is a modified version based on popular rand/1. The details in regard to the rand/1 can be obtained in [30]. It has been proved that the DE/randr1/1 mutation strategy can significantly increase search speed compared to the classical rand/1. A further modification on DE/randr1/1 is made in the paper to enhance the efficiency of optimizing constrained problems and a state-switch mechanism is employed in the State-switch DE/randr1/1 is showed in Fig. 5.

The State-switch DE/randr1/1 strategy has two states: exploration biased state and balance search state. The state is switched based on *pfeas* and diversity index (*rdiv*) calculated as (34). The detailed description of each strategy is showed as follows

$$rdiv_G = \frac{rdivf_G}{rdivf_{init}}$$
(34a)

$$rdivf_{G} = \sqrt{\frac{\sum_{i=1}^{Np_{G}} \sum_{j=1}^{D} x_{i,j}^{G} - \overline{x_{j}^{G}}}{Np_{G}}}$$
(34b)

Where Np_G is the population size in the G^{th} generation, D is the dimension of variable. $\overline{x_j^G}$ is the mean of j^{th} component in the G^{th} generation. $rdivf_{init}$ is the diverity of the initial population. $rdiv_G$ is 1 at the beginning and continues to decline during the evolution. Therefore, a small rdiv corresponds to a poor diversity. When rdiv reaches 0, the algorithm can be regarded as convergence.

1) The exploration biased state:

$$v = \dot{x}_{r1} + F \cdot (\dot{x}_{r2} - \dot{x}_{r3}) + cc \cdot rdiv \cdot (\dot{x}_{r1} - \dot{x}_{r2})$$

if pfeas = 0&&rand < 0.5 (35)

2) The balance search state:

$$v = \dot{x}_{r1} + F \cdot (\dot{x}_{r2} - \dot{x}_{r3})$$

else the conditons in (35) (36)

 x_{r1} , x_{r2} and x_{r3} are randomly selected from current population, points x_{r1} , x_{r2} and x_{r3} are distinct and not equal to x_i . \dot{x}_{r1} is the tournament best among the three points, \dot{x}_{r2} and \dot{x}_{r3} is remaining points. *cc* is a preset constant called influence coefficient.

E. Choice of Mutation Strategies for Subpopulation

In the proposed APDE-NS algorithm, the entire population is divided into four subpopulations. Each subpopulation, which is assigned a distinct strategy and a set of novel mutation strategies are utilized as follows

- 1) State-switch DE/current-to-pbest/1/bin
- 2) State-switch DE/current-to-pbest/1/exp
- 3) State-switch DE/randr1/1/bin
- 4) State-switch DE/randr1/1/exp

Where *bin* is crossover operator binomial, and exp is crossover operator exponential. The detailed information with regard to the above two crossover operators can be found in [31]. Whenever *FEs* reaches $0.9 * FEs_{max}$, the subpopulation employing the third and fourth strategies should be turned to employ the first and the second strategies.

F. Modified algorithm of APDE-NS for low-dimensional problems

The APDE-NS algorithm has a competitive performance on high-dimensional problems. However, when solving lowdimensional problems, its performance is not good enough. The inefficiency on low-dimensional problems is caused by two major reasons. Detailed discussion respecting the reasons is as follows

1) The delay of parameters (*F*, *Cr*) adaptive mechanism The parameters adaptive mechanism of *F* and *Cr* is based on

Dimension		10D						
Algorithm	APDE-NS-L	CAL-SHADE	L-SHADE44	SaDE	SajDE	DEbin	L-S44+IDE	UDE
SR	78.57%	71.42%	71.42%	64.29%	35.71%	67.86%	75%	75%
Failure(f)	6	8	8	10	18	9	7	7
Dimension				30	D			
Algorithm	APDE-NS	CAL-SHADE	L-SHADE44	SaDE	SajDE	DEbin	L-S44+IDE	UDE
SR	78.57%	71.42%	75%	60.71%	32.14%	67.86%	75%	75%
Failure(f)	6	8	7	11	19	9	7	7
Dimension				50	D			
Algorithm	APDE-NS	CAL-SHADE	L-SHADE44	SaDE	SajDE	DEbin	L-S44+IDE	UDE
SR	78.57%	67.86%	75%	57.14%	28.57%	60.71%	75%	75%
Failure(f)	6	9	7	12	20	11	7	7

TABLE II. SUCCESSFUL OPTIMIZATION RATE FOR BENCHMARK FUNCTIONS

success-history, this means F and Cr employed in next generation are calculated from the F and Cr of successful individuals in past generations. Simultaneously, the archive Sis only updated one location per generation. The suitable ranges of F and Cr are changing in evolutionary process. In lowdimensional problems, the space complexity is low, the changes of suitable range are not active as changes in high-dimensional problems. Therefore, the negative impact of this delay on lowdimensional problems will be more serious than that on highdimensional problems.

2) The negative effects of highly constraint control state

In our proposed mutation strategies, the highly exploitation biased state is efficient for control constraints. However, in the low-dimensional problems, constraint control is easier than that of high-dimensional problems, The mechanism of adaptive population size based on *pfeas* and other constraint control mechanism employed in the APDE-NS are enough to control constraints. State switching used in mutation strategies becomes a bit redundant. Keeping a balance search state is better in low-dimensional problems.

In order to improve the effectiveness of the algorithm in lowdimensional problems. The parameter adaptive mechanism of F and Cr and mutation strategies is modified, termed as APDE-NS-L. A parameter pool P replaces the original mechanism based on success-history. Each subpopulation will update the probability of choosing different parameter pair in the pool. The probability of choosing parameter pair evaluated over the previous learning period LP. The mutation strategies used in four subpopulation are modified as follows

a) $v = x_i + F \cdot (x_{pbest} - x_i) + cc \cdot (1 - rdiv) \cdot (x_{r1} - x_{r2})$ b) DE/current-to-pbest/1/bin

c) State-switch DE/current-to-pbest/1/bin

d) DE/randr1/1/bin

IV. EXPERIMENTAL ANALYSIS

The proposed APDE-NS is tested on 28 widely used benchmark functions from the IEEE CEC2017 benchmarks on constrained real-parameter optimization [32] on 10-D, 30-D and 50-D. More details about these functions can be found in [32], the algorithm was run 25 times for each test function with a number of function evaluations equals to $20000 \times D$ according to the guidelines of CEC2017 [32]. The evaluation criteria employed to evaluate the performance of APDE-NS is the method described in [32] and includes feasibility rate of all runs (*FR*), mean violation amounts (\overline{vto}) and mean of objective function value (*mean*). the priority level of the evaluation criteria is as follows [32]

(1) First, evaluate the algorithms based on feasible rate.

(2) Then, evaluate the algorithm according to the mean violation amounts.

(3) At last, evaluate the algorithm in terms of the mean objective function value.

When different algorithm are compared under the same test function, we first compare the feasibility rate (FR) of them. Higher feasibility rate means better performance. If the feasibility rate of them is equal, the algorithm with smaller mean violation is better. If both feasibility rate and mean violation are equal, the algorithm with smaller objective function value is better. Pairwise comparisons method the sign test [38] is also employed to compare APDE-NS with other state-of-the-art algorithm.

A. Parameters Setting

The pre-set parameters is showed as follows

- 1) The initial population size Np_{max} was set to 24*D in 10-
- D problems, 19*D in 30-D and 16*D in 50-D problems.
- 2) The minimum population size Np_{min} was set to 6.
- 3) The number of subpopulation was set to 4.
- 4) The size of archive S_j (j = 1, 2, ..., k) was set to 6.
- 5) The influence coefficient *cc* was set to 0.3.
- 6) The parameter pool: [0.9 0.9; 0.5 0.5; 0.9 0.2; 0.6 0.8]

B. Algorithm Computational Complexity

The algorithm was run 25 times for each benchmark function with a number of function evaluations equals to 20000*D. The computational complexity of APDE-NS is calculated as the method described in [32] and is shown in Table I. T1 is the computing time of 10000 evaluations for all benchmark functions. T2 is the complete computing time for the algorithm with 10000 evaluations for all benchmark functions, and $(T2 - T1)/_{T1}$ is the algorithm computational complexity.

C. Comparisons with State-of-Art Algorithms

In order to evaluate the performance of the proposed APDE-NS algorithm, the following state-of-the-art algorithms including the top four algorithms for constrained optimization in CEC2017 are compared with the APDE-NS.

1) Adaptive constraint handling and success history

Func	APDE-NS-L	CAL-SHADE	L-SHADE44	SaDE	SajDE	DEbin	ONS 1-28. 10-D L-S44+IDE	UDE
Func	0	6.43e-30	0	0	6.18e-30	2.72e-29	0	5.03e-15
F1	1	1	1	1	1	1	1	1
	0	0 9.10e-17	0	0	0 2.69e-29	0 1.21e-28	0	0 6.44e-15
F2	1	1	1	1	1	1.210-28	1	1
	0	0	0	0	0	0	0	0
F3	26340.2	119673 0.48	81998.4 0.92	104988 0.08	1.19e-29	103441 0.28	3.26e+05	77.3859 0.96
15	0	6.26e-05	9.26e-06	0.00019	0	0.000126	0	4.30e-06
	13.7605	13.8012	13.6285	13.5728	0.1194	14.7929	14.42	25.1168
F4	1 0	1 0	1 0	1	0.0501	1 0	1 0	0
	0	0.3189	0	0	0.0301	1.2541	0	1.6827
F5	1	1	1	ı 1	1	1	1	1
	0	0	0	0	0	0	0	0
F6	167.412	882.993 0	720.49 0.04	795.119	0	428.253 0.16	808.3605	8.71e+01 0.44
10	0	0.1462	0.03195	0.1827	0	0.1418	0.03766	0.0204
	-25.4179	17.9934	-6.5994	21.918	-522.473	30.6191	-34.0032	-6.4624
F7	1 0	0.68 0.0001	0.76 3.25e-05	0.1144	0 1021.63	0.08 0.001215	0.8 3.19e-05	0.72 0.07061
	-0.00135	-0.00135	-0.00135	-0.00135	-90.3668	-0.00029	-0.00135	-0.00134
F8	1	1	1	1	0	1	1	1
	0	0	0	0	476500	0	0	0
F9	<u>-0.00498</u> 1	1.0032 0.52	-0.00498 1	<u>-0.00498</u> 1	-0.6092	0.0991	-0.00498 1	-0.00498 1
	0	0.0409	0	0	253.304	0	0	0
D (0	-0.00051	-0.00051	-0.00051	-0.00051	-59.754	-0.00045	-0.00051	-0.00051
F10	<u>1</u> 0	1 0	1 0	<u>1</u> 0	0 1.11e+06	1 0	1 0	0
	-0.1525	-0.1595	-0.1688	0.0857	-986.103	-0.06452	-0.1688	-5.9955
F11	1	0.88	1	0.68	0	0.88	1	0
	0	0.00018	0	1.85e-07	4.25e+19	7.72e-15	0	3.00e-03
F12	3.9880	4.0037	3.9932	3.9934	0.1990	3.9879 1	3.9879 1	<u>3.9879</u> 1
112	0	0	0	0	1.9005	0	0	0
	0	0.1867	1.97e-31	0	0.4784	0.02578	0	11.1236
F13	1	1	1	1	1	1	1	1
	0 2.85696	0 3.2745	0 2.8391	0 2.8478	0 1.42e-16	0 3.1894	0 3.00001	0 2.7362
F14	1	1	1	1	0	1	1	1
	0	0	0	0	2.5	0	0	0
F15	13.6659	14.925 0	14.2941 0.28	12.5349 0.92	2.20e-15 0	14.7968	11.2783	<u>6.7549</u> 0.92
F15	0	0.0047	0.28	4.30e-06	0.5	0	0	0.00037
	37.4477	49.0088	40.9035	51.2708	0	47.7522	40.4009	6.2830
F16	1	0.96	1	1	1	1	1	0.96
	0 1.05208	2.09e-06 0.9213	0.91933	0 0.9152	0.00128	0 1.0273	0 0.8824	1.11e-05 1.0460
F17	0	0.9213	0.91933	0.9132	0.00128	0	0.8824	0
	4.66	5.5	5.26	4.5	22.9388	4.94	5.22	5.42
F10	382.044	797.597	3048.86	774.891	0.08	625.308	3166.311	2359.1321
F18	0 13542.5	0 115.852	0 1.71e+06	0 57.4051	0 7.4797	0 114.367	0 8.23e+06	0 1.51e+07
	0	2.39e-06	1.58e-06	0	-9.2521	1.12e-06	0	0.00272
F19	0	0	0	0	0	0	0	0
	6633.59 0.4511	6633.59 0.2490	6633.59 0.1801	6633.59 0.4580	6646.37 0.6089	6633.59 0.4279	6633.59 0.4156	6633.59 1.6464
F20	0.4311	0.2490	0.1801	1	1	0.4279	0.4130	1.0404
	0	0	0 0	0	0	0	0	0
EDI	3.9879	3.9901	3.9884	3.988	10.7765	3.9879	3.9879	6.2436
F21	<u>1</u> 0	1 0	1 0	1 0	0 1.2066	1 0	1 0	0
	0.3186	110.109	0.3189	0.4784	19.3128	8.3719	0.1595	12.5042
F22	1	1	1	1	0.84	1	1	1
	0	0	0	0	237.55	0	0	0
F23	2.70887	3.3359	2.5320	3.3042	20.4959 0	3.0997	3.0212	2.7456
	0	0	0	0	40873.7	0	0	0
	13.2889	10.0216	8.1367	20.4519	1.41e-16	11.7809	8.7650	6.0006
F24	1 0	1	1 0	0 111.955	0	1	1 0	0.96 0.000152
	46.2441	0 46.3070	37.0080	68.3611	0.5 7.15e-15	0 47.6265	37.6991	6.3459
F25	1	1	1	0.92	1	1	1	1
	0	0	0	8.11e-06	0	0	0	0
F26	1.05465	0.9509	1.0059	<u>1.1173</u> 0	0.02058	1.0636	0.9374	1.0217
1 20	4.7	5.46	5.1	4.5	29.8164	4.9	5.0526	5.4611
	438.689	3176.41	2607.86	731.712	31.8064	5860.64	7944.1523	6717.898
F27	0	0	0	0	0	0	0	0
	21841.5 21.1034	86412.9 35.9246	357097 25.7495	177.42 10.4185	1858.54 -0.08029	264709 23.984	4.05e+07 10.7630	2.23e+08 9.7567
								9.7307
F28	0	0	0	0	0	0	0	0
	0 6647.99	6660.36	6652.22	6639.56	6647.53	6649.59	6640.886	6640.993
F28 +/=/- +/=/-	0							

TABLE III. EXPERIMENTIAL RESULTS IN MEAN, FR AND VIO ON FUNCTIONS 1-28. 10-D

9

differential evolution for CEC2017 constrained real-parameter optimization (CAL-SHADE) [33].

application of L-SHADE44 and IDE (L-SHADE44+IDE) [34]. *3*) L-SHADE with competing strategies applied to constrained optimization (L-SHADE44) [35].

2) A simple framework for constrained problems with

				LIS IN MEAN				
Func	APDE-NS	CAL-SHADE	L-SHADE44	SaDE	SajDE	DEbin	L-S44+IDE	UDE
F1	5.75e-30	9.63e-29	7.23e-30	1.16e-07	4.69e-27	1.01e-11	0	7.34e-29
ГI	1 0	0	0	1 0	0	1 0	1 0	0
	2.67e-30	8.66e-29	4.74e-30	6.31e-08	1.17e-26	7.17e-12	0	7.39e-29
F2	1	1	1	1	1.170-20	1	1	1
	0	0	0	0	0	0	0	0
	342799	369122	317283	960694	7.42e-27	1.16e+06	6.70e+06	73.254
F3	1	1	1	0.44	1	0.44	1	1
	0	0	0	0.0001	0	0.00012	0	0
	13.5728	13.8334	13.5728	13.5729	0.3582	13.6667	13.8544	82.4219
F4	1	1	1	1	0	1	1	1
	0	0	0	0	0.1502	0	0	0
56	0	0.1595	3.65e-31	1.47e-07	5.4837	1.01567	0	2.32e-17
F5	1 0	0	0	0	0	0	1 0	0
	4453.81	3910.24	3733.02	4262.81	0.4776	3729.59	5526.359	303.62
F6	0.32	0	0	4202.81	0.56	0	0	1
10	0.01306	0.0208	0.01780	0.2925	0.2914	0.3108	0.02567	0
	-93.038	-150.464	-108.879	-35.9309	-1546	25.5352	-81.0877	-598.1343
F7	1	1	0.96	0.12	0	0.16	0.96	1
	0	0	5.51e-06	0.0011	2905.53	0.00168	4.06e-06	0
	-0.00028	-0.00028	-0.00028	-0.00018	-63.808	-0.00021	-0.00026	-0.00028
F8	1	1	1	1	0	1	1	1
	0	0	0	0	7.80e+06	0	0	0
E.	-0.00267	-0.00267	-0.00267	-0.00267	-0.5871	0.03425	-0.00267	-0.00267
F9	1	1	1	1	0	1	1	1
	0	0	0	0	12748.6	0	0	0
E10	-0.0001	-0.0001	-0.0001	-9.98e-05	-50.4385	-0.0001	-9.80e-05	-0.0001
F10		1	1	0	0 2.95e+07		0	1
	0 -0.8536	0 -0.4539	0 -0.8623	1.9375	-2968.71	0 -20.5126	-0.8651	0 -28,348
F11	-0.8550	0.88	-0.0023	0	-2968.71	-20.3126	-0.8651	-28.348
	0	1.0e-19	0	1.16e+22	3.47e+59	1.5547	0	0.0207
	3.9856	21.1864	3.9856	3.9963	0.9950	3.9826	6.0679	18.679
F12	1	1	1	1	0	1	1	1
	0	0	0	0	1.6219	0	0	0
	6.9248	15.0401	4.8409	13.4271	5.9520	23.1947	26.0108	81.4897
F13	1	1	1	1	1	1	1	1
	0	0	0	0	0	0	0	0
	1.8808	2.0530	1.8330	1.8373	0.03725	2.1033	1.9086	1.5258
F14	1	1	1	1	0	1	1	1
	0	0	0	0	2.4701	0	0	0
F15	18.6925	19.4466	18.8181	16.3049	15.3211	18.5668	12.9119	9.142
F15	0.96	0.16	0.84	1	0	1	1	0.88
	3.23e-06	0.00043	1.86e-05	0 194.339	357.848	0	0	2.62e-05
F16	146.524	160.724	148.534	194.339	4.97e-16	178.505	143.0053	8.4193
110	0	0	0	0	0	0	0	0
	1.0019	1.0141	0.9984	1.0221	0.00256	1.02634	1.0128	1.0214
F17	0	0	0	0	0.00250	0	0	0
	15.5	15.5	15.5	15.5	70.3902	15.5	15.5	15.5
	827.291	4831.74	1583.02	589.272	0.68	6170.07	4009.6169	3568.1866
F18	0	0	0	0	0	0	0	0
	253662	1.11e+06	15793.5	2052.77	47.2879	2.04e+06	1.33e+06	3.36e+07
	5.35e-06	7.33e-06	6.29e-06	0	-27.7475	7.81e-06	0	3.6576
F19	0	0	0	0	0	0	0	0
	21374.9	21374.9	21374.9	21374.9	21416	21374.9	21374.9	21378.9
E20	1.4602	1.1764	1.4034	3.0345	1.8854	3.1429	2.2476	4.5816
F20	1	1	1	1	0.96		1	0
	0 22.9321	0 19.4655	0 18.6949	0 9.5185	0.00331 85.7652	0 18.2165	0 27.4671	11.9103
F21	1	19.4055	18.0949	9.5185	0	18.2105	1	0.92
	0	0	0	0	40.6659	0	0	1.48e-12
	213.539	33571.2	3064.06	26707.3	121.355	3669.25	844.0106	94.1472
F22	1	0.88	1	0.36	0.72	0.92	1	1
	0	0.4042	0	3.2106	291.938	0.05175	0	0
	1.7837	2.0591	1.6560	1.9966	21.0515	2.0072	1.8564	1.4349
F23	1	1	1	1	0	1	1	1
	0	0	0	0	252239	0	0	0
-	12.0322	15.0482	12.1579	59.0278	1.4898	17.0588	13.9172	8.3879
F24	1	1	1	0	0	1	1	1
	0	0	0	8652.35	0.5315	0	0	0
F25	139.361	166.441	141.434	318.937	14.7717	177.123	140.6177	15.9592
г23	1 0	1 0	0	0 1151.98	0.6795	1 0	1 0	1
	1.0062	1.0176	1.0056	1.0264	0.008572	1.0277	1.0123	0 1.0194
F26	0	0	1.0056	0	0.008572	0	0	0
1 20	15.5	15.5	15.5	15.5	58.3465	15.5	15.5	15.5
	2337.63	12675.4	9544.44	500.718	198.896	24305.3	52293.45	11876.39
F27	0	0	0	0	0	0	0	0
	4.98e+06	3.83e+07	1.00e+07	16451.1	57097.8	2.08e+08	1.08e+08	3.41e+08
	111.853	159.71	136.058	146.273	38.1999	108.069	152.8521	64.323
F28	0	0	0	0	0	0	0	0
	21459.4	21492.3	21477.6	21491.2	21465.6	21462	21481.66	21446.29
+/=/-	Criterion I	22/3/3	13/5/10	20/1/7	22/0/6	24/1/3	20/2/6	16/3/9
+/=/-	Criterion II	16/11/1	4/21/3	20/5/3	20/4/4	21/5/2	NA	NA

TABLE IV. EXPERIMENTIAL RESULTS IN MEAN, FR AND VIO ON FUNCTIONS 1-28. 30-D

4) A unified differential evolution algorithm for constrained optimization problems (UDE) [36].

constrained real-parameter optimization (SaDE) [37].

5) Self-adaptive differential evolution algorithm for

6) An Improved Self-adaptive Differential Evolution Algorithm in Single Objective Constrained Real-Parameter

Page APDE-KS CALSHADE L-SHADE4 SUDE DEba L-SHADE4 LIBE-ID 1 0 <th>$\begin{array}{ c c c c c c c c c c c c c c c c c c c$</th> <th></th> <th>IADLE</th> <th>V. LAPEKINI</th> <th>ENTIAL RESU</th> <th></th> <th>, IK AND VIO</th> <th>ONTONCIO</th> <th>JNS 1-28. 30-D</th> <th></th>	$ \begin{array}{ c c c c c c c c c c c c c c c c c c c$		IADLE	V. LAPEKINI	ENTIAL RESU		, IK AND VIO	ONTONCIO	JNS 1-28. 30-D	
P1 1 1 1 1 1 1 1 1 P2 0<	$ \begin{array}{ c c c c c c c c c c c c c c c c c c c$	Func	APDE-NS	CAL-SHADE	L-SHADE44	SaDE		DEbin	L-S44+IDE	UDE
$ \begin{array}{ c c c c c c c c c c c c c c c c c c c$	$ \begin{array}{ c c c c c c c c c c c c c c c c c c c$		8.57e-29	6.38e-28	7.75e-29	0.02424	5.10e-15	0.1425	1.49e-08	1.16e-10
ρ 6.97e.29 7.99e.28 7.99e.24 0.1425 3.58e.15 0.1455 0 1 1 1 1 1 1 1 1 1 1 1 1 1 1 1 1 1 1 1 0	$ \begin{array}{ c c c c c c c c c c c c c c c c c c c$	F1	1	1	1	1	1	1	1	1
P2 1	$ \begin{array}{ c c c c c c c c c c c c c c c c c c c$		0	0	0	0	0	0	0	0
$\begin{array}{ c c c c c c c c c c c c c c c c c c c$	$ \begin{array}{ c c c c c c c c c c c c c c c c c c c$		6.97e-29	7.49-28	7.96e-29	0.01425	3.58e-15	0.0455	0	3.24e-11
$\begin{array}{c c c c c c c c c c c c c c c c c c c $	$ \begin{array}{ c c c c c c c c c c c c c c c c c c c$	F2	1	1	1	1	1	1	1	1
F1 1 1 0.48 1 0.44 1 1 P4 0 0 0 237:26 0 537:28 10:713 10:5728 0.98 0.98 P3 13:5728 0.97:78 0.97:78 10:5728 10:553 10:553 10:553 10:553 10:553 10:553 10:553 10:556 0.0	$ \begin{array}{ c c c c c c c c c c c c c c c c c c c$		0	0	0	0	0	0	0	0
β3 1 1 0.48 1 0.44 1 1 F4 1 1.5715 10 23728 12718 12578 12578 12578 F4 0 0 0 0 0.571 0 0 0 0 F5 1.5715 0	$ \begin{array}{ c c c c c c c c c c c c c c c c c c c$		885090	725750	946043	6.49e+06	1.96e-15	5.06e+06	2.65e+07	90.6979
$ \begin{array}{ c c c c c c c c c c c c c c c c c c c$	$ \begin{array}{ c c c c c c c c c c c c c c c c c c c$	F3	1	1	1			0.44	1	1
Ha 13.728 13.738 13.738 13.738 13.738 13.738 13.838 15.848 H 1 1 0 0 0 1 1 1 F1 0 0 0 0 1 1 1 0 1 1 1 1 0 1 1 1 0 0 0 0 0 0 0 0 0 0 0 0 1 1 1 0 1 <td>$\begin{array}{ c c c c c c c c c c c c c c c c c c c$</td> <td></td> <td>0</td> <td>0</td> <td>0</td> <td></td> <td>0</td> <td></td> <td>0</td> <td>0</td>	$ \begin{array}{ c c c c c c c c c c c c c c c c c c c$		0	0	0		0		0	0
P4 1 1 0 1 1 1 0 <th0< th=""> 0 0 0</th0<>	$ \begin{array}{ c c c c c c c c c c c c c c c c c c c$		13.5728							
$ \begin{array}{ c c c c c c c c c c c c c c c c c c c$	$ \begin{array}{ c c c c c c c c c c c c c c c c c c c$	F4	1	1		1			1	1
$\begin{array}{c c c c c c c c c c c c c c c c c c c $			0	0	0	0		Ô	0	0
F5 D 1 <th1< th=""> 1 1 1</th1<>	$ \begin{array}{ c c c c c c c c c c c c c c c c c c c$									
$\begin{array}{ c c c c c c c c c c c c c c c c c c c$	$ \begin{array}{ c c c c c c c c c c c c c c c c c c c$	F5								
$ \begin{array}{c c c c c c c c c c c c c c c c c c c $	$\begin{array}{ c c c c c c c c c c c c c c c c c c c$				-					
F6 0.4 0 0 0 0 0 0 0 0.95 F7 1 0 0.116 0.0124 0.2375 0.9132 0.318 0.0155 558-66 F8 1 1 0 0.0101 0.014 0.0157 0.0128 0.00286 0.0128 0.00286 0.0128 0.00286 0.0128 0.00286 0.0128 0.00286 0.0016 0.0016 0.0016	$ \begin{array}{ c c c c c c c c c c c c c c c c c c c$				÷	÷		÷	*	÷
$\begin{array}{ c c c c c c c c c c c c c c c c c c c$	$ \begin{array}{ c c c c c c c c c c c c c c c c c c c$	F6								
$\begin{array}{c c c c c c c c c c c c c c c c c c c $	$ \begin{array}{ c c c c c c c c c c c c c c c c c c c$	10								
F7 1 1 0.04 0 0 1 0.88 F8 1 1 1 0.0012 501144 0.00155 0 1.66e.35 F8 1 1 1 0.00266 -1.40387 0.00228 0.000286 0.0002 F9 1 1 1 0.00264 -0.00284 -0.00286 0.000255 F10 1 1 1 0 0 1 1 1 6.00 0 0 0 0 0 0 0 0 0 710 1.688.05 4.88e.05 507.05 1.67283 3.24e.05 9.12e.05 5.81e.05 711 0.2 0.44 1 0 0 0 1.1 0 0 0.88e.07 711 0.2 0.42e.03 2.70e.99 2.4313 0 0.888 1 1 1 1 1 1 1 1 1 1	$ \begin{array}{ c c c c c c c c c c c c c c c c c c c$									
$\begin{array}{ c c c c c c c c c c c c c c c c c c c$	$ \begin{array}{ c c c c c c c c c c c c c c c c c c c$	F7								
θ -0.00013 -0.000136 -14.9387 0.04298 0.000236 0.0002 pp -0.00014 -0.00014 -0.00023 -0.054 -0.00244 -0.00238 0.0002 pp -0.00244 -0.00244 -0.00238 0.054 -0.00244 -0.00238 -0.0 -0 pp -0.00244 -0.00238 0.054 -0.00244 -0.0168 -0.0 -0	$ \begin{array}{ c c c c c c c c c c c c c c c c c c c$	1.1							•	
F8 1 1 1 0.96 0 0 1 1 P9 1 1 1 0.0023 0.00238 0.00238 0.00238 0.00238 0.00238 0.00238 0.00238 0.00168 4.00204 0.00238 0.00128 4.00204 0.00128 4.00204 0.00238 0.00128 0.00128 0.00128 0.00128 0.00128 0.00128 0.01128 1.01128 1.01128 0.01128 0.01128 0.01128 0.01128 0.01128 0.01128 0.01128 0.01128 0.01128 0.01128 0.01128 0.01128 0.01128 0.01128 0.01128 0.0128 0.01128 0.0128 0.01128 0.0128 0.01128 0.0128 0.01128 0.0128 0.01128 0.0128 0.01128 0.0128 0.0111 0.0111 0.0111 0.0111 0.0111 0.0111 0.0111 0.0111 0.0111 0.0111 0.0111 0.0111 0.0111 0.0111 0.0111 0.0111 0.0111 0.0111 0.0	$ \begin{array}{ c c c c c c c c c c c c c c c c c c c$									
$ \begin{array}{ c c c c c c c c c c c c c c c c c c c$	$ \begin{array}{ c c c c c c c c c c c c c c c c c c c$	E0							0.000280	
$\begin{array}{c c c c c c c c c c c c c c c c c c c $	$ \begin{array}{ c c c c c c c c c c c c c c c c c c c$	го	•	· ·	-				1	
$\begin{array}{c c c c c c c c c c c c c c c c c c c $	$ \begin{array}{ c c c c c c c c c c c c c c c c c c c$								× .	
$\begin{array}{ c c c c c c c c c c c c c c c c c c c$	$ \begin{array}{ c c c c c c c c c c c c c c c c c c c$	EO							-0.00168	
$\begin{array}{c c c c c c c c c c c c c c c c c c c $	$\begin{array}{ c c c c c c c c c c c c c c c c c c c$	F9							1	
$\begin{array}{ c c c c c c c c c c c c c c c c c c c$	$\begin{array}{ c c c c c c c c c c c c c c c c c c c$					÷				
$\begin{array}{ c c c c c c c c c c c c c c c c c c c$	$ \begin{array}{ c c c c c c c c c c c c c c c c c c c$	TIC				5.07e-05		-3.24e-05	9.12e-05	
$\begin{array}{c c c c c c c c c c c c c c c c c c c $	$\begin{array}{ c c c c c c c c c c c c c c c c c c c$	F10	•	•	•	1		1	1	
$\begin{array}{c c c c c c c c c c c c c c c c c c c $	$\begin{array}{ c c c c c c c c c c c c c c c c c c c$					÷		÷		
$\begin{array}{ c c c c c c c c c c c c c c c c c c c$	$\begin{array}{ c c c c c c c c c c c c c c c c c c c$				-1.6628		.,	65.2575	-1.9254	-160.1565
$\begin{array}{c c c c c c c c c c c c c c c c c c c $	$\begin{array}{c c c c c c c c c c c c c c c c c c c $	F11			1				1	
$\begin{array}{c c c c c c c c c c c c c c c c c c c $	$\begin{array}{c c c c c c c c c c c c c c c c c c c $									
$\begin{array}{ c c c c c c c c c c c c c c c c c c c$	$ \begin{array}{ c c c c c c c c c c c c c c c c c c c$		51.6255	27.5311	53.3338	4.0002	11.3024	4.1081	7.3566	12.9012
$\begin{array}{c c c c c c c c c c c c c c c c c c c $	$\begin{array}{c c c c c c c c c c c c c c c c c c c $	F12	1	1	1	1	0	1	1	1
$\begin{array}{c c c c c c c c c c c c c c c c c c c $	$\begin{array}{c c c c c c c c c c c c c c c c c c c $		0	0	0	0	4.5132	0	0	0
$\begin{array}{c c c c c c c c c c c c c c c c c c c $	$\begin{array}{c c c c c c c c c c c c c c c c c c c $		23.2901	51,9073	26.824	126.221		70,7797	73,6353	1293,788
$\begin{array}{ c c c c c c c c c c c c c c c c c c c$	$ \begin{array}{ c c c c c c c c c c c c c c c c c c c$	F13		1	1	1		1	1	1
$\begin{array}{c c c c c c c c c c c c c c c c c c c $	$\begin{array}{c c c c c c c c c c c c c c c c c c c $	-	Ô	0	0	0		0	0	0
$\begin{array}{c c c c c c c c c c c c c c c c c c c $	$\begin{array}{c c c c c c c c c c c c c c c c c c c $									
$\begin{array}{ c c c c c c c c c c c c c c c c c c c$	$ \begin{array}{ c c c c c c c c c c c c c c c c c c c$	F14	1.1550	1.5750	1	1		1.0520	1	1.1040
$\begin{array}{c c c c c c c c c c c c c c c c c c c $	$\begin{array}{c c c c c c c c c c c c c c c c c c c $		0	0	0	0		0	0	0
$\begin{array}{c c c c c c c c c c c c c c c c c c c $	$\begin{array}{c c c c c c c c c c c c c c c c c c c $									
$\begin{array}{c c c c c c c c c c c c c c c c c c c $	$\begin{array}{ c c c c c c c c c c c c c c c c c c c$	E15								
$\begin{array}{c c c c c c c c c c c c c c c c c c c $	$\begin{array}{c ccccccccccccccccccccccccccccccccccc$	115			1	-				
$\begin{array}{c c c c c c c c c c c c c c c c c c c $	$ \begin{array}{c c c c c c c c c c c c c c c c c c c $					÷				
$\begin{array}{ c c c c c c c c c c c c c c c c c c c$	$\begin{array}{ c c c c c c c c c c c c c c c c c c c$	E16		281./38	200.124		4./00-15	302.83	231.4331	
$\begin{array}{c c c c c c c c c c c c c c c c c c c $	$ \begin{array}{ c c c c c c c c c c c c c c c c c c c$	г10		1	1		1	1	1	1
$\begin{array}{c c c c c c c c c c c c c c c c c c c $	$\begin{array}{ c c c c c c c c c c c c c c c c c c c$							÷		÷
$\begin{array}{ c c c c c c c c c c c c c c c c c c c$	$\begin{array}{ c c c c c c c c c c c c c c c c c c c$	D17								
$ \begin{array}{c c c c c c c c c c c c c c c c c c c $	$\begin{array}{c c c c c c c c c c c c c c c c c c c $	FI/								
$\begin{array}{c c c c c c c c c c c c c c c c c c c $	$\begin{array}{c c c c c c c c c c c c c c c c c c c $									
$\begin{array}{ c c c c c c c c c c c c c c c c c c c$	$ \begin{array}{ c c c c c c c c c c c c c c c c c c c$									
$\begin{array}{c c c c c c c c c c c c c c c c c c c $	$\begin{array}{c c c c c c c c c c c c c c c c c c c $	F18		*	*	÷		÷		*
$\begin{array}{c c c c c c c c c c c c c c c c c c c $	$ \begin{array}{c c c c c c c c c c c c c c c c c c c $									
$\begin{array}{c c c c c c c c c c c c c c c c c c c $	$\begin{array}{ c c c c c c c c c c c c c c c c c c c$	E10								
$ \begin{array}{c c c c c c c c c c c c c c c c c c c $	$\begin{array}{ c c c c c c c c c c c c c c c c c c c$	F19								
$\begin{array}{c c c c c c c c c c c c c c c c c c c $	$\begin{array}{ c c c c c c c c c c c c c c c c c c c$									
$\begin{array}{ c c c c c c c c c c c c c c c c c c c$	$ \begin{array}{ c c c c c c c c c c c c c c c c c c c$		3.1344	2.5485	3.2117	6.2603		7.7770	4.5789	6.8396
$\begin{array}{c c c c c c c c c c c c c c c c c c c $	$\begin{array}{ c c c c c c c c c c c c c c c c c c c$	F20	1	1	1	1		1	1	1
$\begin{array}{c c c c c c c c c c c c c c c c c c c $	$\begin{array}{ c c c c c c c c c c c c c c c c c c c$					÷		÷	*	
$\begin{array}{ c c c c c c c c c c c c c c c c c c c$	$ \begin{array}{ c c c c c c c c c c c c c c c c c c c$		62.1813	12.2582	63.3177	25.4192	235.007	57.1599	62.1685	6.8466
$\begin{array}{c c c c c c c c c c c c c c c c c c c $	$\begin{array}{c c c c c c c c c c c c c c c c c c c $	F21	1		1	1		-	1	1
$\begin{array}{c c c c c c c c c c c c c c c c c c c $	$\begin{array}{c c c c c c c c c c c c c c c c c c c $		0	0	0	0	114.908	0	0	
$\begin{array}{c c c c c c c c c c c c c c c c c c c $	$\begin{array}{c c c c c c c c c c c c c c c c c c c $		2997.47	64028.9	8051.21	74216.5	85.3516	40693	7838.53	3186.796
$ \begin{array}{ c c c c c c c c c c c c c c c c c c c$	$ \begin{array}{ c c c c c c c c c c c c c c c c c c c$	F22			0.96			0		
$\begin{array}{c c c c c c c c c c c c c c c c c c c $	$\begin{array}{c ccccccccccccccccccccccccccccccccccc$		0	3.0501		51.4983	217.017	43.6401	0	0.2074
$\begin{array}{c c c c c c c c c c c c c c c c c c c $	$\begin{array}{c ccccccccccccccccccccccccccccccccccc$									
$ \begin{array}{c c c c c c c c c c c c c c c c c c c $	$ \begin{array}{ c c c c c c c c c c c c c c c c c c c$	F23								
$ \begin{array}{c ccccccccccccccccccccccccccccccccccc$	$\begin{array}{c ccccccccccccccccccccccccccccccccccc$		-							
$\begin{array}{c c c c c c c c c c c c c c c c c c c $	$\begin{array}{c c c c c c c c c c c c c c c c c c c $									
$ \begin{array}{ c c c c c c c c c c c c c c c c c c c$	$ \begin{array}{ c c c c c c c c c c c c c c c c c c c$	F24								
$\begin{array}{c c c c c c c c c c c c c c c c c c c $	$ \begin{array}{c ccccccccccccccccccccccccccccccccccc$	· - ·						1	1	-
$\begin{array}{c c c c c c c c c c c c c c c c c c c $	$ \begin{array}{c ccccccccccccccccccccccccccccccccccc$									
$ \begin{array}{c c c c c c c c c c c c c c c c c c c $	$ \begin{array}{ c c c c c c c c c c c c c c c c c c c$	F25								
$ \begin{array}{c ccccccccccccccccccccccccccccccccccc$	$ \begin{array}{ c c c c c c c c c c c c c c c c c c c$	120								
$ \begin{array}{c ccccccccccccccccccccccccccccccccccc$	$ \begin{array}{c ccccccccccccccccccccccccccccccccccc$									
$ \begin{array}{c c c c c c c c c c c c c c c c c c c $	$ \begin{array}{ c c c c c c c c c c c c c c c c c c c$	E24								
$ \begin{array}{c ccccccccccccccccccccccccccccccccccc$	$\begin{array}{ c c c c c c c c c c c c c c c c c c c$	г∠о								
$\begin{array}{c ccccccccccccccccccccccccccccccccccc$	$ \begin{array}{c ccccccccccccccccccccccccccccccccccc$									
$ \begin{array}{ c c c c c c c c c c c c c c c c c c c$	1.53e+07 2.33e+08 2.00e+07 69432 149219 1.84e+09 2.00e+08 6.52e+09 213.915 268.093 269.195 275.074 91.0368 248.88 267.1889 129.11 0 0 0 0 0 0 0 0 0 36273 36324 36316.3 36328 36294.1 36321.5 36317.4 36258.2 '- Criterion I 20/3/5 14/5/9 21/0/7 24/0/4 23/2/3 18/0/10 16/1/11									
213.915 268.093 269.195 275.074 91.0368 248.88 267.1889 129.11 60 0 <td< td=""><td>213.915 268.093 269.195 275.074 91.0368 248.88 267.1889 129.11 0</td><td></td><td></td><td></td><td></td><td></td><td></td><td></td><td></td><td></td></td<>	213.915 268.093 269.195 275.074 91.0368 248.88 267.1889 129.11 0									
F28 0	8 0	F27			2.00e+07	69432	149219		2.00e+08	
36273 36324 36316.3 36328 36294.1 36321.5 36317.4 36258.2 +/=/- Criterion I 20/3/5 14/5/9 21/0/7 24/0/4 23/2/3 18/0/10 16/1/11	36273 36324 36316.3 36328 36294.1 36321.5 36317.4 36258.2 /- Criterion I 20/3/5 14/5/9 21/0/7 24/0/4 23/2/3 18/0/10 16/1/11	F27	1.53e+07							
36273 36324 36316.3 36328 36294.1 36321.5 36317.4 36258.2 +/=/- Criterion I 20/3/5 14/5/9 21/0/7 24/0/4 23/2/3 18/0/10 16/1/11	36273 36324 36316.3 36328 36294.1 36321.5 36317.4 36258.2 /- Criterion I 20/3/5 14/5/9 21/0/7 24/0/4 23/2/3 18/0/10 16/1/11	F27	1.53e+07			275.074	91.0368	248.88	267.1889	129.11
+/=/- Criterion I 20/3/5 14/5/9 21/0/7 24/0/4 23/2/3 18/0/10 16/1/11	/- Criterion I 20/3/5 14/5/9 21/0/7 24/0/4 23/2/3 18/0/10 16/1/11		1.53e+07 213.915	268.093	269.195					
			1.53e+07 213.915 0	268.093 0	269.195 0	0	0	0	0	0
		F28	1.53e+07 213.915 0 36273	268.093 0 36324	269.195 0 36316.3	0 36328	0 36294.1	0 36321.5	0 36317.4	0 36258.2

TABLE V. EXPERIMENTIAL RESULTS IN MEAN, FR AND $\overline{\textit{V10}}$ on Functions 1-28. 50-d

Optimization (SajDE) [39].

7) The standard differential evolution algorithm (DEbin) [6]. Two evaluation criteria are used for performance comparison for more accurate evaluation. The first evaluation criterion is referenced in the guidelines of CEC2017 [32] and employed in results of all comparison algorithms. The detailed description

TABLE VI. COMPARISON RESULTS OF APDE-NS AND ITS VARIANTS WITH SINGLE MUTATION STRATEGY ON 30-D

Func/30D	PROBLEM	APDE-NS-B
F1	+	+
F2	+	+
F3	=	+
F4	=	=
F5	=	+
F6	=	+
F7	=	+
F8	=	+
F9	=	=
F10	=	+
F11	=	=
F12	+	=
F13	=	=
F14	-	+
F15	=	=
F16	=	+
F17	-	+
F18	+	+
F19	+	+
F20	=	+
F21	=	-
F22	+	+
F23	=	-
F24	=	+
F25	=	+
F26	-	+
F27	+	+
F28	+	+
+	8	20
=	17	6
-	3	2

of the evaluation criterion is showed at the beginning of Section IV. The sign test [38] is also used to judge the significance of the results (CAL-SHADE, L-SHADE44, SaDE, SajDE and DEbin versus APDE-NS and APDE- NS-L) at the 0.05 significance. The symbols "+", "-", "=" are employed to indicate APDE-NS perform significantly better (+), no significantly difference (=), significantly worse (-) than the algorithms in comparison. Tables III-V show the comparison results using the two evaluation criteria. The comparison results using the two evaluation criteria in 10-D problems are presented in Table III in terms of SR, \overline{vio} and mean, the comparison in 30-D problems is listed in Table IV, the comparison results in 50-D problems are showed in Table V. For clarity, the best evaluation indicator is highlighted in **boldface**. The data in these tables show the mean, FR and \overline{vio} from top to bottom. The results of L-SHADE44+IDE and UDE are from [34] [36]. Moreover, in order to make the algorithm comparison results intuitive and fairly compared with other algorithms, successful optimization rate (SR) of each algorithm for the entire benchmark functions set is listed in Table I. When an algorithm can obtain a reliable feasibility rate (FR>0.3) in one benchmark function, we consider that the benchmark function is optimized successfully by the algorithms. From Table I, it can be seen that APDE-NSs perform better than other algorithms and it can successfully search for the feasible solution with a high reliability. APDE-NSs only fail on f_{17} , f_{18} , f_{19} , f_{26} , f_{27} and f_{28} . All mentioned algorithms in the paper also fail to search for the feasible solution to the above seven benchmark functions. For f_6 , only APDE-NSs and UDE can find feasible solution steadily. UDE is invalid when optimizing f_{11} , however, APDE-NSs can solve the function efficiently.

From Table III-V, the performance of our proposed APDE-NSs is superior to or at least competitive with other algorithms: 1) Under the first evaluation criterion

For the comparison result with 10-D, as demonstrated in Table III, APDE-NS-L is superior to or at least as good as the other algorithms. APDE-NS-L performs better than the ranked first algorithm of the CEC2017 constrained optimization (L-SHADE-44). APDE-NS-L performs better than L-SHADE-44 on 15 functions, while beaten by L-SHADE-44 on 7 functions. Moreover, our proposed APDE-NS-L is efficient at solving f_6 , while L-SHADE-44 performs poor on the function. On 30-D problems, as shown in Table IV, APDE-NS performs better than or at least equal to the other algorithms and keep the ability to solve f_6 . APDE-NS-L is superior to L-SHADE-44 in 13 functions. For 50-D problems, as presented in Table V, APDE-NS outperforms the other algorithms in most benchmark functions. APDE-NS get competitive results that are equal or better than L-SHADE-44 in 28 benchmark functions. In summary, APDE-NSs demonstrate comprehensiveness in constrained optimization superior to the other algorithms. Except f_{17} , f_{18} , f_{19} , f_{26} , f_{27} , f_{28} (all mentioned algorithm in the paper is invalid for these functions), APDE-NS can optimize all other functions. The other algorithms are inefficient for it. In addition, in the comparison algorithm, UDE is also effective in optimizing f_6 , however, it fails to optimize f_{11} . As a result, our proposed algorithm has an excellent constraint control capability and can follow the suitable balance point between exploration and exploitation during evolutionary process through state switching mechanism and population size adaptive mechanism.

2) Under the second evaluation criterion

When we employ the sign test method at α =0.05 to evaluate the statistical significance of the comparison results between APDE-NSs and other state-of-the-art algorithms, if APDE-NSs can win more than 18 independent runs in all 25 independent runs with respect to one benchmark function, we consider APDE-NSs perform significantly better than the corresponding comparison algorithm. From the Table III-V, as we can see, for 10-D problems, APDE-NS-L performs better than or at least equal to the other algorithms. For the comparison result with 30-D, the result of APDE-NS is statistically superior to L-SHADE-44 in 4 functions and it is beaten in 3 functions, while APDE-NS is statistically equal to or better than L-SHADE-44 on all 50-D benchmark functions. APDE-NS outperforms in 8 functions and equal in 20 functions, APDE-NS is not beaten by L-SHADE-44 in any function. The increase in problem dimension does not affect the performance of APDE-NS, even the performance of APDE-NS is better than that of 30-D problems compared to the other comparison algorithms.

In general, we can conclude that the performance of APDE-NSs is superior to or at least competitive with other state-of-theart algorithms in comparison under both evaluation criteria. Besides, the experimental result shows that APDE-NSs can follow the changing suitable balance point between exploration and exploitation and have stronger constraint control capabilities.

D. Effects of APDE-NS Mechanisms

In this part, two core mechanisms (combination mechanism of State-switch DE/current-to-pbest/1 strategy and State-switch

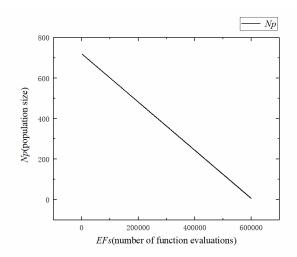


Fig. 6. Population size adaptive process when solving low strict level constraints $f_{1,}$ 30-D

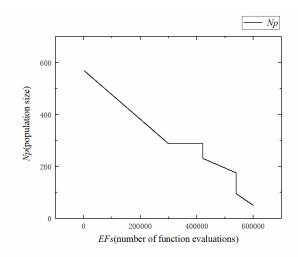


Fig. 7. Population size adaptive process when solving medium strict level constraints *f* 7, 30-D

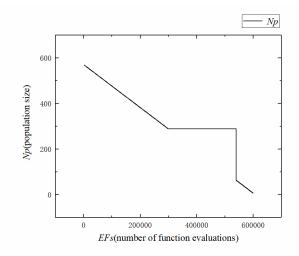


Fig. 8. Population size adaptive process when solving high strict level constraints f_{17} , 30-D

DE/randr1/1 strategy and adaptive population size mechanism

based on *pfeas*) of our proposed APDE-NS are segmented and run separately. For space limitations, we chose 30-D problems to analyze the effects of each mechanisms. The detailed analysis of the experiment are as follows:

1) The analysis of the former mechanism

We consider two APDE-NS variants with single DE/currentto-pbest/1 strategy or DE/randr1/1 strategy and call algorithms modified in the above manner as APDE-NS-A and APDE-NS-B. APDE-NS-A only use the DE/current-to-pbest/1 strategy and APDE-NS-B only use DE/randr1/1 strategy. The rest components of these two are consistent with APDE-NS. The evaluation criteria employ the first method. The comparison results are reported in Table VI. The symbol "+", " – ", "=", respectively, denotes the performance of APDE-NS statistically superior to, equal to, worse than the compared algorithm.

From comparison results listed in Table VI, we can see our proposed combination mechanism of State-switch DE/currentto-pbest/1 strategy and State-switch DE/randr1/1 strategy improves the algorithm performance compared to the ordinary single strategy without state switching technique significantly. It affirms the effectiveness of the proposed mechanism.

2) The analysis of the latter mechanism

APDE-NS employs adaptive population size mechanism is based on feasible rate. In order to discuss the effect of this mechanism on the performance of the algorithm. First, we analyze population size adaptive process when dealing with different strict level constraints. Details as shown in Fig. 6-8.

As we can see from Fig. 6, population size keep linear reduction in optimization process when solving low strict level constraints. Population size reduction linearly is suitable for solving low strict level constraints like f_1 . The feasible rate is large enough in the early stage of evolution and population size reduction linearly can provide high exploitation in the middle and late stages of evolution to avoid premature and speed up convergence. When solving medium strict level constraints like f_{7} , as Fig. 7 depicts, the algorithm fails to find a feasible solution during the exploring biased state, so population size stops decreasing and constant. It provides high diversity to search for feasible solution. When first feasible solution is found, population size continues decreasing to get higher exploitation and the rate of decline is based on pfeas. As Fig. 8 shows, for high strict level constraints, our algorithm fails to find feasible solution until end of the balance search state. Algorithm reduces population size directly to a low-level to get high exploration for better objective function value.

In this part, in order to evaluate the effectiveness of the novel mechanism, the APDE-NS variants with constant population size are compared with APDE-NS on 30-D problems. The results are presented in Table VII in detail. The meaning of symbol "+", " - ", "=" is the same as the former mechanism. From the results listed in Table VII, we can see adaptive population size mechanism based on feasible rate improves the performance of the algorithm significantly.

V. CONCLUSION

This paper proposes an adaptive population size differential evolution with novel mutation strategy for constrained optimization problem. The proposed algorithm, namely, APDE-NSs achieve adaptive adjustment of the balance between

Func/30D	APDE-NS-5NP	APDE-NS-10NP	APDE-NS-15NP	APDE-NS-20NP
F1	=	=	=	+
F2	+	=	=	+
F3	=	=	=	=
F4	+	=	+	+
F5	=	=	+	+
F6	+	+	+	=
F7	=	=	=	=
F8	=	=	=	=
F9	=	=	=	=
F10	=	=	=	-
F11	=	=	=	=
F12	+	=	_	=
F13	=	+	+	+
F14	=	=	=	=
F15	+	=	=	=
F16	=	=	=	=
F17	=	=	=	=
F18	=	+	+	+
F19	+	+	=	-
F20	+	+	+	+
F21	=	=	=	=
F22	+	+	=	+
F23	=	=	+	+
F24	=	=	=	=
F25	=	=	=	=
F26	=	=	=	=
F27	=	+	+	+
F28	+	+	=	=
+	9	8	8	10
=	19	20	19	17
-	0	0	1	1

TABLE VII. COMPARISON RESULTS OF APDE-NS AND ITS VARIANTS WITH CONSTANT POPULATION SIZE

exploration and exploitation. In order to follow the change of suitable balance point between exploration and exploitation, two novel mechanism are proposed in the paper: 1) a set of state-switch mutation strategies; 2) adaptive population size based on *feas* (feasible rate). The state-switching mechanism can strengthen constraint control ability and improve the adaptability to solve different types of problems.

From the results of comparison with other state-of-the-art algorithms, APDE-NSs show a better or at least competitive performance compared to other algorithms. The experimental results also indicate that the state-switching mechanism can improve the performance of the algorithm. However, APDE-NSs can not solve f_{17} , f_{18} , f_{19} , f_{26} , f_{27} , f_{28} , but other algorithms in this paper also fail to search feasible solutions. Moreover, the number of benchmark functions APDE-NSs can find feasible solution is most compared to other algorithms.

In this paper, our main aim is to improve the algorithm's control over constraints. Therefore, the optimization of the objective function value is the weakness of our algorithm. For future work, we will extend the APDE-NSs to keep a suitable balance between constraint control and objective function values. It can improve the performance of the algorithm in solving real-world applications.

REFERENCES

- V. L. Huang, A. K. Qin, and P. N. Suganthan, "Self-adaptive differential evolution algorithm for constrained real-parameter optimization," in *Proc. IEEE Congr. Evol. Comput.*, Vancouver, BC, Canada, Jul. 2006,pp. 17– 24.
- [2] S. Das, S. S. Mullick, and P. N. Suganthan, "Recent advances in differential evolution—An updated survey," *Swarm Evol. Comput.*, vol. 27, pp. 1–30, Apr. 2016.
- [3] N. M. Hamza, R. A. Sarker, and D. L. Essam, "Differential evolution with multi-constraint consensus methods for constrained optimization," J.

Global Optim., vol. 57, pp. 583-611, Oct. 2013.

- [4] M. Azad and M. Fernandes, "Modified constrained differential evolution for solving nonlinear global optimization problems," in *Comput Intell*, ser. Studies in Computational Intelligence, K. Madani, A. Dourado, A. Rosa, and J. Filipe, Eds. Springer Berlin Heidelberg, 2013, vol. 465, pp. 85–100.
- [5] F. Neri and V. Tirronen, "Recent advances in differential evolution: A survey and experimental analysis," *Artif. Intell. Rev.*, vol. 33, no. 1, pp. 61–106, Feb. 2010.
- [6] R. Storn and K. Price, "Differential evolution—A simple and efficient heuristic for global optimization over continuous spaces," J. Glob. Optim., vol. 11, no. 4, pp. 341–359, Dec. 1997.
- [7] A. K. Qin, V. L. Huang, and P. N. Suganthan, "Differential evolution algorithm with strategy adaptation for global numerical optimization," *IEEE Trans. Evol. Comput.*, vol. 13, no. 2, pp. 398–417, Apr. 2009.
- [8] J. Q. Zhang and A. C. Sanderson, "JADE: Adaptive differential evolution with optional external archive," *IEEE Trans. Evol. Comput.*, vol. 13, no. 5, pp. 945–958, Oct. 2009.
- [9] J. Brest, S. Greiner, B. Boskovic, M. Mernik, and V. Zumer, "Selfadapting control parameters in differential evolution: A comparative study on numerical benchmark problems," *IEEE Trans. Evol. Comput.*, vol. 10, no. 6, pp. 646–657, Dec. 2006.
- [10] R. Tanabe and A. Fukunaga, "Success-history based parameter adaptation for differential evolution," in *Proc. IEEE Congr. Evol. Comput.*, Cancun, Mexico, Jun. 2013, pp. 71–78.
- [11] Y.-Z. Zhou, W.-C. Yi, L. Gao, X.-Y. Li, "Adaptive differential evolution with sorting crossover rate for continuous optimization problems," *IEEE Trans. Cybern.*, vol. 47, no. 9, pp. 2742-2753, Sep. 2017.
- [12] R. Mallipeddi, P. N. Suganthan, Q. K. Pan, and M. F. Tasgetiren, "Differential evolution algorithm with ensemble of parameters and mutation strategies," *Appl. Soft Comput.*, vol. 11, no. 2, pp. 1679–1696, Mar. 2011.
- [13] P. Bujok, J. Tvrdik, and R. Polakova, "Differential evolution with rotation-invariant mutation and competing-strategies adaptation," in *Proc. IEEE Congr. Evol. Comput.*, Beijing, China, Jul. 2014, pp. 2253–2258.
- [14] Y. Wang, Z. Cai, and Q. Zhang, "Differential evolution with composite trial vector generation strategies and control parameters," *IEEE Trans. Evol. Comput.*, vol. 15, no. 1, pp. 55–66, Feb. 2011.
- [15] K. Deb, "An efficient constraint handling method for genetic algorithms," *Comput. Methods Appl. Mech. Eng.*, vol. 186, no. 2-4, pp. 311-338, Jun. 2000.
- [16] D. Powell, M. M. Skolnick, "Using genetic algorithms in engineering

design optimization with nonlinear constraints," in *Proc. 5th Int. Conf. Genetic Algorithms (ICGA-93).*, San Francisco, CA, USA, Jul. 1993, pp. 424-431.

- [17] A. Zamuda and J. Brest, "Population Reduction Differential Evolution with Multiple Mutation Strategies in Real World Industry Challenges," in *Swarm and Evolutionary Computation*, ser. Lecture Notes in Computer Science, Rutkowski, L and Korytkowski, M and Scherer, R and Tadeusiewicz, R and Zadeh, LA and Zurada, JM, Ed., vol. 7269, 2012, Proceedings Paper, pp. 154-161.
- [18] R. Tanabe and A. S. Fukunaga, "Improving the search performance of SHADE using linear population size reduction," in *Proc. IEEE Congr. Evol. Comput.*, Beijing, China, Jul. 2014, pp. 1658–1665.
- [19] J. Brest and M. S. Mauèec, "Population size reduction for the differential evolution algorithm," *Appl. Intell.*, vol. 29, no. 3, pp. 228–247, Dec. 2008
- [20] Z. Yang, K. Tang, and X. Yao, "Self-adaptive differential evolution with neighborhood search," in *Proc. IEEE Congr. Evol. Comput.*, Hong Kong, Jun. 2008, pp. 1110–1116.
- [21] N. M. Hamza, D. L. Essam, R. A. Sarker, "Constraint consensus mutationbased differential evolution for constrained optimization," *IEEE Trans. Evol. Comput.*, vol. 20, no. 3, pp. 447-459, Jun. 2016.
- [22] J. Brest, B. Boškovič, and V. Žumer, "An improved self-adaptive differential evolution algorithm in single objective constrained realparameter optimization," in *Proc. IEEE Congr. Evol. Comput.*, Barcelona, Spain, 2010, pp. 1–8.
- [23] T. Takahama and S. Sakai, "Constrained optimization by the *e* constrained differential evolution with gradient-based mutation and feasible elites," in *Proc. IEEE Congr. Evol. Comput.*, Vancouver, BC, Canada, Jul. 2006, pp. 308–315.
- [24] R. Mallipeddi and P. N. Suganthan, "Ensemble of constraint handling techniques," *IEEE Trans. Evol. Comput.*, vol. 14, no. 4, pp. 561–579, Aug. 2010.
- [25] R. Farmani, J. Wright, "Self-adaptive fitness formulation for constrained optimization," *IEEE Trans. Evol. Comput.*, vol. 7, no. 5, pp. 445-455, Oct. 2003.
- [26] B. Tessema, G. G. Yen, "A self-adaptive penalty function based algorithm for constrained optimization," in *Proc. IEEE Congr. Evol. Comput.*, Vancouver, BC, Canada, Jul. 2006, pp. 246-253.
- [27] M. Z. Ali, N. H. Awad, P. N. Suganthan, R. G. Reynolds, "An adaptive multipopulation differential evolution with dynamic population reduction," *IEEE Trans. Cybern.*, vol. 47, no. 9, pp. 2768-2779, Sep. 2017.
- [28] M. Yang, Z. Cai, C. Li, J. Guan, "An improved adaptive differential evolution algorithm with population adaptation," *Proc. 15th Annu. Conf. Genet. Evol. Comput. (GECCO).*, New York, NY, USA, Jul. 2013, pp. 145-152.
- [29] A. Zamuda, J. Brest, E. Mezura-Montes, "Structured population size reduction differential evolution with multiple mutation strategies on CEC 2013 real parameter optimization," in *Proc. IEEE Congr. Evol. Comput.*, Cancun, Mexico, Jun. 2013, pp. 1925-1931.
- [30] P. Kaelo, M. Ali, "A numerical study of some modified differential evolution algorithms," *Eur. J. Oper. Res.*, vol. 169, no. 3, pp. 1176-1184, 2006.
- [31] S. Das and P. N. Suganthan, "Differential evolution: A survey of the stateof-the-art," *IEEE Trans. Evol. Comput.*, vol. 15, no. 1, pp. 4–31, Feb. 2011.
- [32] G. Wu, R. Mallipeddi, P. N. Suganthan, "Problem definitions and evaluation criteria for the CEC'2017 competition on constrained realparameter optimization", *Nanyang Technological University Singapore Technical Report*, Jan. 2017.
- [33] A. Zamuda. "Adaptive constraint handling and Success History Differential Evolution for CEC 2017 Constrained Real-Parameter Optimization," in *Proc. IEEE Congr. Evol. Comput.*, San Sebastian, Spain, Jul, 2017, pp. 2443-2450.
- [34] J. Tvrdík, R. Poláková, "A simple framework for constrained problems with application of L-SHADE44 and IDE," in *Proc. IEEE Congr. Evol. Comput.*, San Sebastian, Spain, Jul, 2017, pp. 1436-1443.
- [35] R. Poláková, "L-SHADE with competing strategies applied to constrained optimization," in *Proc. IEEE Congr. Evol. Comput.*, San Sebastian, Spain, Jul, 2017, pp. 1683-1689.
- [36] A. Trivedi, "A unified differential evolution algorithm for constrained optimization problems," in *Proc. IEEE Congr. Evol. Comput.*, San Sebastian, Spain, Jul, 2017, pp. 1231-1238.
- [37] V. L. Huang, A. K. Qin, and P. N. Suganthan, "Self-adaptive differential evolution algorithm for constrained real-parameter optimization," in *Proc. IEEE Congr. Evol. Comput.*, Jul. 2006, pp. 324–331.
- [38] J. Derrac, S. García, D. Molina, and F. Herrera, "A practical tutorial on the use of nonparametric statistical tests as a methodology for comparing

evolutionary and swarm intelligence algorithms," Swarm Evol. Comput., vol. 1, no. 1, pp. 3-18, Mar. 2011.

- [39] E. Mezura-Montes and C. A. C. Coello, "Constraint-handling in natureinspired numerical optimization: Past, present and future," *Swarm Evol. Comput.*, vol. 1, no. 1, pp. 173–194, Oct. 2011.
- [40] T. Lixin, D. Yun, and L. Jiyin, "Differential evolution with an individualdependent mechanism," *IEEE Trans. Evol. Comput.*, vol. 19, no. 4, pp. 560–574, Aug. 2015.
- [41] W. Gong, Z. Cai, and D. Liang, "Adaptive ranking mutation operator based differential evolution for constrained optimization," *IEEE Trans. Cybern.*, vol. 45, no. 4, pp. 716–727, Apr. 2015.