SPG-Net: Segmentation Prediction and Guidance Network for Image Inpainting

yuhang Song¹
yuhangso@usc.edu
Chao Yang¹
chaoy@usc.edu
Yeji Shen¹

vejishen@usc.edu

Peng Wang² √angpeng54@baidu.com

Qin Huang¹
dinhuang@usc.edu
C.-C. Jay Kuo¹
Cckuo@sipi.usc.edu

¹ University of Southern California 3740 McClintock Ave Los Angeles, USA

² Baidu Research 1195 Bordeaux Dr., Sunnyvale, USA

Abstract

In this paper, we focus on image inpainting task, aiming at recovering the missing area of an incomplete image given the context information. Recent development in deep generative models enables an efficient end-to-end framework for image synthesis and inpainting tasks, but existing methods based on generative models don't exploit the segmentation information to constrain the object shapes, which usually lead to blurry results on the boundary. To tackle this problem, we propose to introduce the semantic segmentation information, which disentangles the inter-class difference and intra-class variation for image inpainting. This leads to much clearer recovered boundary between semantically different regions and better texture within semantically consistent segments. Our model factorizes the image inpainting process into segmentation prediction (SP-Net) and segmentation guidance (SG-Net) as two steps, which predict the segmentation labels in the missing area first, and then generate segmentation guided inpainting results. Experiments on multiple public datasets show that our approach outperforms existing methods in optimizing the image inpainting quality, and the interactive segmentation guidance provides possibilities for multi-modal predictions of image inpainting.

1 Introduction

Image inpainting is the task to reconstruct the missing region in an image with plausible contents based on its surrounding context, which is a common topic of low-level computer vision [12], [13]. Making use of this technique, people could restore damaged images or remove unwanted objects from images or videos. In this task, our goal is to not only fill in the plausible contexts with realistic details but also make the inpainted area coherent with the contexts as well as the boundaries.




Figure 1: Comparison of our intermediate and final result with GL inpainting [. (a) Input image with missing hole. (b) Deeplabv3+ [] output. (c) SP-Net result. (d) SG-Net result. (e) Inpainting result given by GL inpainting [. The size of images are 256x256.

Traditional image inpainting methods mostly use image-level features to address the problem of filling in the hole. A typical method is Patch-Match [1], in which Barnes *et al.* which proposes to search for the best matching patches to reconstruct the missing area. Another example is [13], which further optimizes the search areas and find the most fitting patches. These methods could provide realistic texture by its nature, however, they only make use of the low-level features of the given context and lack the ability to predict the high-level features in the missing hole. On the other hand, instead of capturing the global structure of the images, they propagate the texture from outside into the hole. This often leads to semantically inconsistent inpainting results which are unwanted by humans.

Recent developments of deep generative models have enabled the generation of realistic images either from noise vectors or conditioned on some prior knowledge, such as images, labels, or word embeddings. In this way, we could regard the image inpainting task as an image generation task conditioned on the given context of images [12], 21, 21, 11]. One of the earliest works that apply the deep generative model to image inpainting task is Context-encoder [22], where Pathak *et al.* trains an encoder-decoder architecture to predict the complete image directly from the input image with a hole. Adding the adversarial loss has enabled large improvement on the image inpainting quality, but the results still lack high-frequency details and contain notable artifacts.

To handle higher resolution inpainting problems, Iizuka *et al.* [12] proposes to add dilation convolution layers to increase the receptive field and use a joint global and local discriminator to improve the consistency of the image completion result. However, their results often contain noise patterns and artifacts which need to be reduced by a post-processing step (*e.g.* Poisson image editing [12]). Meanwhile, the training of their method is very time-consuming, which takes around 2 months in total. Another line of work in high-resolution inpainting is trying to apply style transfer methods to refine the inpainting texture. More specifically, Yang *et al.* [12] proposes to optimize the inpainting result by finding the best matching neural patches between the inpainting area and the given context, and then a multi-scale structure is applied to refine the texture in an iterative way to achieve the high-resolution performance. It could predict photo-realistic results but the inference takes much more time than other methods.

Another limitation of many recent approaches is that they usually predict the complete images directly and don't exploit the segmentation information from the images. We find that this limitation usually leads to blurry boundaries between different objects in the inpainting area. To address this problem, we propose to use segmentation mask as an intermediate bridge for the incomplete image and the complete image prediction. We decouple the inpainting process into two steps: segmentation prediction (SP-Net) and segmentation guidance (SG-Net). We first use a state-of-the-art image segmentation method [\blacksquare] to gener-

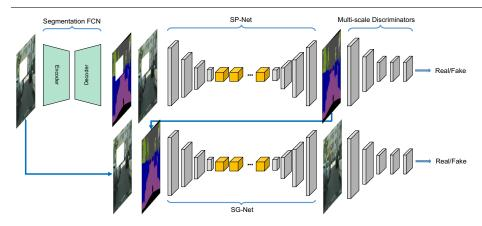


Figure 2: Overview of our network architecture. We firstly use Deeplabv3+ for the image segmentation initialization, and then use SP-Net to predict the segmentation mask. Finally, the segmentation mask is combined with the original input image to go through the SG-Net which generates the complete image prediction.

ate the segmentation labels for the input image. Then we predict the segmentation label in the missing area directly, which gives us a prior knowledge of predicted object localization and shape details in the hole. Finally we combine this complete segmentation mask with the input image together and pass them into the segmentation guidance network to make the complete prediction. This formulates the segmentation guided semantic segmentation process (see Fig. 1), and the whole system is able to combine the strength of deep generative models as well as the segmentation information, which can guide the architecture to make a more realistic prediction, especially for boundaries between different objects. On the other hand, as compared with other methods which could only make a single prediction given the input image, our method provides the possibility of interactive and multi-modal predictions. More specifically, users could edit the segmentation mask in the missing hole interactively, and the predictions could be different according to assigned segmentation labels in the hole.

We evaluate the performance of the proposed framework on a variety of datasets based on both qualitative and quantitative evaluations. We also provide a thorough analysis and ablation study about different steps in our architecture. The experimental results demonstrate that the segmentation map offers useful information in generating texture details, which leads to better image inpainting quality.

The rest of this paper is organized as follows. The related work is reviewed in Section 2. The full architecture and the approach are proposed in Section 3. The experimental results and evaluations are presented in Section 4. Finally, the conclusion is given in Section 5.

2 Related Work

Traditional image inpainting approaches make use of the image-level features to propagate the texture from the surrounding context to the missing hole [3, 5]. These methods can only tackle small holes and would lead to obvious artifacts and noise patterns for large holes. Later works using patch-based methods [4, 5] could optimize the inpainting performance by searching the best matching patches. However, while these methods could provide plausible

texture generation in the hole, they are not aware of the semantic structure of the image and cannot make reasonable inference for object completion and structure prediction.

Deep learning base methods benefit a lot from recent developments of deep generative models, especially the generative adversarial networks (GANs) [111], which implicitly model the density, and show promising performance to generate visually realistic images. However, it is quite difficult to make the training of GANs stable and to generate high resolution images. To this end, extensive works are proposed to stabilize the training process, such as DC-GAN [121], Wasserstein GAN (WGAN) [11], [111], WGAN-GP [111], LSGAN [121] and Progressive GANs [111]. These methods provide practical techniques for training GANs and enable photo-realistic high-resolution image generation and synthesis.

With the rapid development of adversarial training, Context-encoder [22] introduces adversarial loss to the image inpainting task, which encodes the 128x128 incomplete image to low dimension feature and then decodes it back to the image space using a joint loss of reconstruction loss and adversarial loss. In [122], Yeh et al. proposes to search for the closest matching of the corrupted image in the feature space to reconstruct the missing area. Iizuka et al. [4] improves the work by defining both global and local discriminators with a postprocessing step, which achieves good performance but is hard to train. In [55], Ulyanov et al. points out that the structure of a generator network itself is sufficient to capture the lowlevel image statistics and could restore images based on the image prior without additional training. In [11], Yang et al. designs a block-wise procedural traingin scheme and an adversarial loss annealing strategy to stabilize the training. In [13], Yu et al. adds a contextual attention layer to match the feature patches from given surronding backgrounds. In [24], Liu et al. proposes to use a partial convolution layer with an automatic mask updating mechanism to reduce artifacts for irregular tasks. Another class of methods focuses on guiding the texture synthesis procedure with a prior content initialization. In [111], Yang et al. proposes to predict an initial low-resolution result first and then optimize the synthesized texture by propagating the fine texture from surrounding context to the inside of the hole. In [52] Song et al. adds a texture refinement network to iteratively optimize the texture by matching the closest patches in the latent space.

In comparison with previous related work, we propose a multi-network system that addresses the inpainting of segmentation labels and images simultaneously. The topic of semantic segmentation has been extensively researched since the emerging of Fully Convolutional Networks (FCNs) [23, 62]. The encoder-decoder models [2, 23, 60] could reduce the spatial dimension first to capture the global information and then recover the object details. In [61, 62], they propose to incorporate an extra Conditional Random Fields module to encode long-range context. In [61, 62], they propose to use atrous convolutional layers to capture multi-scale context. In this paper, we propose to regard the semantic segmentation labels as the latent variables and use them as the hint to guide the image inpainting task. It is shown that this strategy could produce sharper and clearer texture especially between boundaries of different objects. Meanwhile, an interactive segmentation guidance could be made by users to generate multi-modal inpainting results.

3 Approach

Our proposed model uses segmentation labels as additional information to perform the image inpainting. Suppose we are given an incomplete input image I_0 , our goal is to predict the complete image I, which is composed of two parts, I_0 and I_R , where I_R is the reconstructed

area of the missing hole. Here we also model the segmentation label map S as the latent variable, which is similarly composed of S_0 and S_R , where R represents the missing hole. Our whole framework contains three steps as depicted in Fig. 2. First, we estimate S_0 from I_0 using the state-of-the-art algorithm. Then the Segmentation Prediction Network (SP-Net) is used to predict S_R from I_0 and S_0 . Lastly S_R is passed to the Segmentation Guidance Network (SG-Net) as the input to predict the final result I.

3.1 Segmentation Prediction Network (SP-Net)

Network architecture The goal of SP-Net is to predict the segmentation label map in the missing hole. The input to SP-Net is the 256x256xC incomplete label map S_0 as well as the 256x256x3 incomplete image I_0 , where C is the number of label categories, and the output is the prediction of segmentation label map S of size 256x256xC. Existing works have proposed different architectures of the generator, such as the encoder-decoder structure [22] and FCN structure [12]. Similar to [12], the generator of SP-Net is based on FCN but replaces the dilation convolution layer with residual blocks, which could provide better learning capacity. Progressive dilated factors are applied to increase the receptive field and provide a wider view of input to capture the global structure of the image. To be more specific, our generator consists of four down-sampling convolution layers, nine residual blocks, and four up-sampling convolution layers. The kernel sizes are 7 in the first layer and last layer, and are 3 in other layers. The dilation factors of 9 residual blocks are 2 for the first three blocks, then 4 for another three blocks, and 8 for the last ones. The output channel for down-sampling layers and up-sampling layers are respectively 64, 128, 256, 512 and 512, 256, 128, 64, while they're all 512 for residual blocks. ReLU and Batch normalization layer is used between each convolution layer except the last layer which produces the final result. The last layer uses a softmax function to produce a probability map, which predicts the probability of the segmentation label for each pixel.

Loss Functions Adversarial losses are given by discriminator networks to judge whether an image is real or fake and have been widely used since the emerging of GANs [III]. However, a single GAN discriminator design is not good enough to produce a clear and realistic result as it needs to take both global view and local view into consideration. To address this problem, we use the multi-scale discriminators similar to [III] which have same network structure but operate at three different scales of image resolutions. Each discriminator is a fully convolutional PatchGAN [IIII] with 4 down-sampling layers followed by a sigmoid function to produce a vector of reak/fake predictions, where each value corresponds to a local patch in the original image. By the multi-scale application, the discriminators, i.e. $\{D_1, D_2, D_3\}$, take corresponding inputs that are down-sampled from the original image by a factor of 1, 2, 4 respectively, and are able to classify the global and local patches at different scales, which enable the generator to capture both global structure and local texture. More formally, the adversarial loss is defined as:

$$\min_{G} \max_{D_{1},D_{2},D_{3}} \sum_{k=1,2,3} L_{GAN}(G,D_{k})
= \sum_{k=1,2,3} E[\log(D_{k}((S_{0})_{k},(S_{gt})_{k}) + \log(1 - D_{k}((S_{0})_{k},(G(S_{0})_{k}))].$$
(1)

Here $(S_0)_k$ and $(S_{gt})_k$ refer to the k^{th} image scale of the input label map and ground truth respectively.

Instead of the common reconstruction loss for image inpainting, we improve the loss by defining a perceptual loss, which is introduced by Gatys *et al.* [4], and then widely used in many tasks aiming to improve the perceptual evaluation performance [4]. As the input image is a label map with C channels, we cannot apply the perceptual loss function on a pre-trained model, which usually takes an image as input. Therefore, a more reasonable way is to extract feature maps from multiple layers of both the generator and the discriminator to match the intermediate representations. Specifically, the perceptual loss is written as:

$$L_{perceptual}(G) = \sum_{l=0}^{n} \frac{1}{H_{l}W_{l}} \sum_{h,w} ||M_{l} \odot (D_{k}(S_{0}, S_{gt})_{hw}^{l} - D_{k}(S_{0}, G(S_{0}))_{hw}^{l})||_{1}.$$
 (2)

Here l refers to the feature layers, and \odot refers to the pixelwise multiplication. M_l is the mask of the missing hole at layer l. Using the feature matching loss has been proposed in the image translation task [\square]. Here we extend the design to incorporate the mask weight, which helps to emphasize more on the generation in the missing area. Another benefit comes from l starting from 0 where the layer 0 is the input of the discriminator, which contains a reconstruction loss function in nature.

Our full objective is then defined to combine both adversarial loss and perceptual loss:

$$\min_{G}(\lambda_{adv}(\max_{D_1,D_2,D_3}\sum_{k=1,2,3}L_{GAN}(G,D_k)) + \lambda_{perceptual}\sum_{k=1,2,3}L_{perceptual}(G)), \tag{3}$$

where λ_{adv} and $\lambda_{perceptual}$ control the rate of two terms. In our experiment, we set $\lambda_{adv} = 1$ and $\lambda_{perceptual} = 10$ as used in [22, 53].

3.2 Segmentation Guidance Network (SG-Net)

Network architecture The goal of SG-Net is to predict the image inpainting result I of size 256x256x3 in the missing hole. It takes a 256x256x3 incomplete image I_0 jointly with the segmentation label map S predicted by SP-Net as input. The SG-Net shares a similar architecture with SP-Net, with four down-sampling convolution layers, nine residual blocks and four up-sampling layers. Different from SP-Net, the last convolution layer uses a tanh function to produce an image with pixel value ranged at [-1,1], which is then rescaled to the normal image value.

Loss Functions Besides the loss functions in SP-Net, SG-Net introduces an additional perceptual loss to stabilize the training process. Traditional perceptual losses typically use VGG-Net and compute the ℓ_2 distance on different feature layers. Recently [12] proposes to train a perceptual network based on AlexNet to measure the perceptual differences between two image patches and shows that AlexNet performs better to reflect human perceptual judgements. Here we extend the loss function by considering the local hole patch. The perceptual network computes the activations of the hole patches and sums up the ℓ_2 distances across all feature layers, each scaled by a learned weight, which finally provides a perceptual real/fake prediction. Formally, the new perceptual loss based on AlexNet is defined as:

$$L_{Alex}(G) = \sum_{l} \frac{1}{H_l W_l} \sum_{h,w} ||w_l \circ (\Psi(G(I_0)_p)_{hw}^l - \Psi((I_{gt})_p)_{hw}^l)||_2^2.$$
 (4)

Here p refers to the local hole patch, and I_0 , I_{gt} are the incompulete image and ground truth respectively. Ψ is the AlexNet and l is the feature layer. w_l is the layer-wise learnt weight.

With the benifit of this extra perceptual loss, the full loss function of SG-Net is defined as:

$$\min_{G} (\lambda_{adv} \max_{D_1, D_2, D_3} \sum_{k=1,2,3} L_{GAN}(G, D_k) + \lambda_{perceptual} \sum_{k=1,2,3} L_{perceptual}(G) + \lambda_{Alex} L_{Alex}(G)), \tag{5}$$

where we set $\lambda_{adv} = 1$, $\lambda_{perceptual} = 10$ and $\lambda_{Alex} = 10$ in our experiment.

4 Experiments

4.1 Experiment Setup

We conduct extensive comparisons on two public datasets: Cityscapes dataset [21] and Helen Face dataset [21]. Cityscapes dataset has 2,975 street view images for training and we use the validation set for testing, which consists of 500 images. Helen Face dataset has 2,000 face images for training and 100 images for testing. The fine annotations of the segmentation labels for both datasets are also provided for training. Cityscapes and Helen Face dataset are annotated with 35 and 11 categories respectively. To better capture the global structure of the street view, we map the 35 categories to 8 categories, which are road, building, sign, vegetation, sky, person, vehicle, and unlabeled otherwise.

To make fair comparisons with existing methods, we train images of size 256x256. For each image, we apply a mask with a single hole at random locations. The sizes of holes are between 1/8 and 1/2 of the image's size. To train the whole networks, we firstly use the state-of-the-art semantic segmentation method Deeplabv3+ [1] and fix its model parameters. Then we train the SP-Net and SG-Net separately for 200 epochs with linear learning rate decay in the last 100 epochs. Finally, we train the whole architecture in an end-to-end manner for additional 100 epochs. We train all our models on an NVIDIA Titan X GPU. The total training time for the two steps is around 2 days, and the inference is real-time.

4.2 Comparisons

For Cityscapes, We compare our method with 2 methods: PatchMatch [1] and Globally-Locally consistent inpainting (GL) [13]. PatchMatch is the state-of-the-art non-learning based approach, and GL is the recent work proposed by Iizuka *et al*. We make the comparison in a random hole setting, and only GL applies Poisson Image Editing as post-processing as stated in [13]. For Helen Face dataset, we compare our method with Generative Face Completion (GFC) [23].

Qualitative Comparisons Fig. 3 shows the comparisons on Cityscapes dataset where images are randomly drawn from the test set. Cityscapes is a dataset of traffic view images with highly complicated global structures. We can see that PatchMatch could generate realistic details by patch propagation, but they often fail to capture the global structure or synthesize new contents in most scenarios. While GL could provide plausible textures which is coherent with the surrounding area, it could not handle the object shapes well and often predict unreasonable structures. As compared with GL, our SP-Net could focus on the task of shape prediction, and then pass the high-level semantic information as guidance for the generation step of SG-Net. This factorizes the inpainting task in a reasonable way, which enables the completion of different object shapes. For example, the masks in the second and third rows

of Fig. 3 contain an interaction of multiple object boundaries, such as the car, building, and tree. While GL only propagates the texture from the neighborhood of the holes and gives very blurry results, our SP-Net makes a more reasonable layout prediction and SG-Net recovers boundaries of the car and building very clearly. Furthermore, our method could also infer a part of a car even from a very small segmentation shape in the input and complete the wheel of the car in the first example of Fig. 3. Fig. 4 shows the comparisons on Helen Face dataset. Since [21]'s model deals with images of 128x128, we directly up-sample the results to 256x256 for comparison. For our results, the prediction of SP-Net is also shown at lower left corners. It can be seen that our method could also generate more realistic face inpainting results than GFC [21] which is specifically designed and trained for face completion, and this indicates the strong generalization ability of our segmentation based inpainting framework.




Figure 3: Visual comparisons of Cityscapes results with random hole. Each example from left to right: input image, PatchMatch [\square], GL [\square 3], SP-Net output, and SG-Net output (our final result). All images have size 256 × 256. Zoom in for better visual quality.

Quantitative Comparisons We make the quantitative comparisons between PatchMatch, GL, and our method. Here we report four image quality assessment metrics: ℓ_1 , ℓ_2 , SSIM [\boxtimes], and PSNR following works of [\boxtimes]. Table 1 shows the comparison results. It can be seen that our method outperforms the other methods on three out of the four metrics. For ℓ_2 , GL has slightly smaller errors than ours, but ℓ_2 error is less capable to assess the perceptual quality than SSIM and PSNR, as it tends to average pixel values and award blurry outputs. **User Study** To better evaluate our methods from the perceptual view of people, we conduct




Figure 4: Visual comparisons of Helen Face Dataset results with random hole. Each example from left to right: input image, GFC [\square], and our result. All images have size 256 × 256.

Method	ℓ_1 Error	ℓ_2 Error	SSIM	PSNR
PatchMatch [□]	641.3	169.3	0.9419	30.34
GL [□]	598.0	94.78	0.9576	33.57
Ours	392.4	98.95	0.9591	34.26

Table 1: Numerical comparison on 200 test images of Cityscapes.

a user study on the Cityscapes dataset to make comparisons. We ask 30 users for perceptual evaluation, each with 20 subjective tests. At every test, users are shown the input incomplete image and are asked to compare the results of PatchMatch, GL, and ours. Among 600 total comparisons, the user study shows that our results receive the highest score 70.8% of the time. As compared with PatchMatch, our results are overwhelmingly better 96.2% of the time. Comparing with GL, our results are perceptually better 71.3% of the time, and are ranked the same 16.3% of the time.

4.3 Analysis

Ablation Study Our main motivation is to introduce segmentation label map as intermediate guidance to provide high-quality inpainting results. To justify this framework, we show the intermediate results of our method at each step and compare our result to the baseline result. Here the baseline result refers to the single SG-Net, which only takes the incomplete image as input and doesn't have any other conditions. We train both methods in the same setting with 200 epochs, and show the comparison in Fig. 5. We can see that Deeplabv3+ provides an accurate segmentation label map, and SP-Net could make a reasonable prediction. SG-Net then inpaints the missing area based on the output of SP-Net, which generates sharp and realistic details. Comparing with our method, the baseline result is very blurred, especially along the boundaries of the vegetation and the car.

Interactive Editing Our segmentation based framework allows us to perform interactive editing on the inpainting task to give multi-modal predictions for each single input image. Specifically, when we are given an incomplete image as input, we don't know the ground truth layout in the missing hole. However, we could make interactive editing on the segmentation map in the mask, such as following the ground truth label to guide the inpainting (Fig. 6c), or add more components to the hole, *e.g.* a car (Fig. 6e). While both label maps are reasonable, SG-Net could provide multi-modal outputs based on different conditions (Fig. 6df).

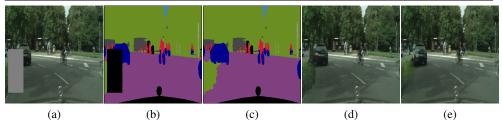


Figure 5: Ablation study. (a) Input image with missing hole. (b) Deeplabv3+ [output. (c) SP-Net result. (d) SG-Net result. (e) Baseline result. The size of images are 256x256.




Figure 6: Interactive Editing. (a) Input image with missing hole. (b) Ground truth. (c) First label map. (d) Inpainting result based on (c). (e) Second label map. (f) Inpainting result based on (e). The size of images are 256x256.

5 Conclusion

In this work, we propose a novel end-to-end learning framework for image inpainting. It is composed of two distinct networks to provide segmentation information and generate realistic and sharp details. We have observed that segmentation label maps could be predicted directly from the incomplete input image, and provide important guidance for the texture generation in the missing hole. Our method also allows an interactive editing to manipulate the segmentation maps and predict multi-modal outputs. We expect that these contributions broaden the possibilities for image inpainting task and could be applied to more image editing and manipulation applications.

References

- [1] Martin Arjovsky, Soumith Chintala, and Léon Bottou. Wasserstein gan. *arXiv preprint arXiv:1701.07875*, 2017.
- [2] Vijay Badrinarayanan, Alex Kendall, and Roberto Cipolla. Segnet: A deep convolutional encoder-decoder architecture for image segmentation. *IEEE transactions on pattern analysis and machine intelligence*, 39(12):2481–2495, 2017.
- [3] Coloma Ballester, Marcelo Bertalmio, Vicent Caselles, Guillermo Sapiro, and Joan Verdera. Filling-in by joint interpolation of vector fields and gray levels. *IEEE transactions on image processing*, 10(8):1200–1211, 2001.
- [4] Connelly Barnes, Eli Shechtman, Adam Finkelstein, and Dan B Goldman. Patchmatch: A randomized correspondence algorithm for structural image editing. *ACM Trans. Graph.*, 28(3):24–1, 2009.
- [5] Marcelo Bertalmio, Guillermo Sapiro, Vincent Caselles, and Coloma Ballester. Image inpainting. In *Proceedings of the 27th annual conference on Computer graphics and*

- interactive techniques, pages 417–424. ACM Press/Addison-Wesley Publishing Co., 2000.
- [6] Liang-Chieh Chen, Yukun Zhu, George Papandreou, Florian Schroff, and Hartwig Adam. Encoder-decoder with atrous separable convolution for semantic image segmentation. *arXiv*:1802.02611, 2018.
- [7] Marius Cordts, Mohamed Omran, Sebastian Ramos, Timo Rehfeld, Markus Enzweiler, Rodrigo Benenson, Uwe Franke, Stefan Roth, and Bernt Schiele. The cityscapes dataset for semantic urban scene understanding. In *Proceedings of the IEEE conference on computer vision and pattern recognition*, pages 3213–3223, 2016.
- [8] Alexey Dosovitskiy and Thomas Brox. Generating images with perceptual similarity metrics based on deep networks. In *Advances in Neural Information Processing Systems*, pages 658–666, 2016.
- [9] Leon A Gatys, Alexander S Ecker, and Matthias Bethge. A neural algorithm of artistic style. *arXiv preprint arXiv:1508.06576*, 2015.
- [10] Ian Goodfellow, Jean Pouget-Abadie, Mehdi Mirza, Bing Xu, David Warde-Farley, Sherjil Ozair, Aaron Courville, and Yoshua Bengio. Generative adversarial nets. In *Advances in neural information processing systems*, pages 2672–2680, 2014.
- [11] Ishaan Gulrajani, Faruk Ahmed, Martin Arjovsky, Vincent Dumoulin, and Aaron Courville. Improved training of wasserstein gans. *arXiv preprint arXiv:1704.00028*, 2017.
- [12] James Hays and Alexei A Efros. Scene completion using millions of photographs. In *ACM Transactions on Graphics (TOG)*, volume 26, page 4. ACM, 2007.
- [13] Satoshi Iizuka, Edgar Simo-Serra, and Hiroshi Ishikawa. Globally and Locally Consistent Image Completion. *ACM Transactions on Graphics (Proc. of SIGGRAPH 2017)*, 36(4):107:1–107:14, 2017.
- [14] Satoshi Iizuka, Edgar Simo-Serra, and Hiroshi Ishikawa. Globally and locally consistent image completion. *ACM Transactions on Graphics (TOG)*, 36(4):107, 2017.
- [15] Phillip Isola, Jun-Yan Zhu, Tinghui Zhou, and Alexei A Efros. Image-to-image translation with conditional adversarial networks. *arXiv preprint arXiv:1611.07004*, 2016.
- [16] Justin Johnson, Alexandre Alahi, and Li Fei-Fei. Perceptual losses for real-time style transfer and super-resolution. In *European Conference on Computer Vision*, pages 694–711. Springer, 2016.
- [17] Tero Karras, Timo Aila, Samuli Laine, and Jaakko Lehtinen. Progressive growing of gans for improved quality, stability, and variation. *arXiv preprint arXiv:1710.10196*, 2017.
- [18] Nikos Komodakis. Image completion using global optimization. In *Computer Vision and Pattern Recognition*, 2006 IEEE Computer Society Conference on, volume 1, pages 442–452. IEEE, 2006.

- [19] Vivek Kwatra, Irfan Essa, Aaron Bobick, and Nipun Kwatra. Texture optimization for example-based synthesis. In *ACM Transactions on Graphics (ToG)*, volume 24, pages 795–802. ACM, 2005.
- [20] Vuong Le, Jonathan Brandt, Zhe Lin, Lubomir Bourdev, and Thomas S Huang. Interactive facial feature localization. In *European Conference on Computer Vision*, pages 679–692. Springer, 2012.
- [21] Yijun Li, Sifei Liu, Jimei Yang, and Ming-Hsuan Yang. Generative face completion. In *Proceedings of the IEEE Conference on Computer Vision and Pattern Recognition*, volume 1, page 6, 2017.
- [22] Chen Liang-Chieh, George Papandreou, Iasonas Kokkinos, Kevin Murphy, and Alan Yuille. Semantic image segmentation with deep convolutional nets and fully connected crfs. In *International Conference on Learning Representations*, 2015.
- [23] Guosheng Lin, Anton Milan, Chunhua Shen, and Ian Reid. Refinenet: Multi-path refinement networks for high-resolution semantic segmentation. In *IEEE Conference on Computer Vision and Pattern Recognition (CVPR)*, 2017.
- [24] Guilin Liu, Fitsum A Reda, Kevin J Shih, Ting-Chun Wang, Andrew Tao, and Bryan Catanzaro. Image inpainting for irregular holes using partial convolutions. *arXiv* preprint arXiv:1804.07723, 2018.
- [25] Jonathan Long, Evan Shelhamer, and Trevor Darrell. Fully convolutional networks for semantic segmentation. In *Proceedings of the IEEE conference on computer vision and pattern recognition*, pages 3431–3440, 2015.
- [26] Xudong Mao, Qing Li, Haoran Xie, Raymond YK Lau, Zhen Wang, and Stephen Paul Smolley. Least squares generative adversarial networks. *arXiv* preprint *ArXiv*:1611.04076, 2016.
- [27] Deepak Pathak, Philipp Krahenbuhl, Jeff Donahue, Trevor Darrell, and Alexei A Efros. Context encoders: Feature learning by inpainting. In *Proceedings of the IEEE Conference on Computer Vision and Pattern Recognition*, pages 2536–2544, 2016.
- [28] Patrick Pérez, Michel Gangnet, and Andrew Blake. Poisson image editing. *ACM Transactions on graphics (TOG)*, 22(3):313–318, 2003.
- [29] Alec Radford, Luke Metz, and Soumith Chintala. Unsupervised representation learning with deep convolutional generative adversarial networks. *arXiv preprint arXiv:1511.06434*, 2015.
- [30] Olaf Ronneberger, Philipp Fischer, and Thomas Brox. U-net: Convolutional networks for biomedical image segmentation. In *International Conference on Medical image computing and computer-assisted intervention*, pages 234–241. Springer, 2015.
- [31] Tim Salimans, Ian Goodfellow, Wojciech Zaremba, Vicki Cheung, Alec Radford, and Xi Chen. Improved techniques for training gans. In *Advances in Neural Information Processing Systems*, pages 2234–2242, 2016.

- [32] Pierre Sermanet, David Eigen, Xiang Zhang, Michaël Mathieu, Rob Fergus, and Yann LeCun. Overfeat: Integrated recognition, localization and detection using convolutional networks. *arXiv preprint arXiv:1312.6229*, 2013.
- [33] Brandon M Smith, Li Zhang, Jonathan Brandt, Zhe Lin, and Jianchao Yang. Exemplar-based face parsing. In *Computer Vision and Pattern Recognition (CVPR)*, 2013 IEEE Conference on, pages 3484–3491. IEEE, 2013.
- [34] Yuhang Song, Chao Yang, Zhe Lin, Hao Li, Qin Huang, and C-C Jay Kuo. Image inpainting using multi-scale feature image translation. *arXiv preprint arXiv:1711.08590*, 2017.
- [35] Dmitry Ulyanov, Andrea Vedaldi, and Victor Lempitsky. Deep image prior. *arXiv* preprint arXiv:1711.10925, 2017.
- [36] Raviteja Vemulapalli, Oncel Tuzel, Ming-Yu Liu, and Rama Chellapa. Gaussian conditional random field network for semantic segmentation. In *Proceedings of the IEEE Conference on Computer Vision and Pattern Recognition*, pages 3224–3233, 2016.
- [37] Ting-Chun Wang, Ming-Yu Liu, Jun-Yan Zhu, Andrew Tao, Jan Kautz, and Bryan Catanzaro. High-resolution image synthesis and semantic manipulation with conditional gans. *arXiv* preprint arXiv:1711.11585, 2017.
- [38] Zhou Wang, Alan C Bovik, Hamid R Sheikh, and Eero P Simoncelli. Image quality assessment: from error visibility to structural similarity. *IEEE transactions on image processing*, 13(4):600–612, 2004.
- [39] Marta Wilczkowiak, Gabriel J Brostow, Ben Tordoff, and Roberto Cipolla. Hole filling through photomontage. In *BMVC 2005-Proceedings of the British Machine Vision Conference 2005*, 2005.
- [40] Chao Yang, Xin Lu, Zhe Lin, Eli Shechtman, Oliver Wang, and Hao Li. High-resolution image inpainting using multi-scale neural patch synthesis. In *The IEEE Conference on Computer Vision and Pattern Recognition (CVPR)*, volume 1, page 3, 2017.
- [41] Chao Yang, Yuhang Song, Xiaofeng Liu, Qingming Tang, and C-C Jay Kuo. Image inpainting using block-wise procedural training with annealed adversarial counterpar. *arXiv* preprint arXiv:1803.08943, 2018.
- [42] Raymond A Yeh, Chen Chen, Teck Yian Lim, Alexander G Schwing, Mark Hasegawa-Johnson, and Minh N Do. Semantic image inpainting with deep generative models. In *Proceedings of the IEEE Conference on Computer Vision and Pattern Recognition*, pages 5485–5493, 2017.
- [43] Jiahui Yu, Zhe Lin, Jimei Yang, Xiaohui Shen, Xin Lu, and Thomas S Huang. Generative image inpainting with contextual attention. *arXiv* preprint, 2018.
- [44] Richard Zhang, Phillip Isola, Alexei A Efros, Eli Shechtman, and Oliver Wang. The unreasonable effectiveness of deep features as a perceptual metric. *arXiv preprint arXiv:1801.03924*, 2018.

[45] Shuai Zheng, Sadeep Jayasumana, Bernardino Romera-Paredes, Vibhav Vineet, Zhizhong Su, Dalong Du, Chang Huang, and Philip HS Torr. Conditional random fields as recurrent neural networks. In *Proceedings of the IEEE International Conference on Computer Vision*, pages 1529–1537, 2015.