ON THE DUAL GEOMETRY OF LAPLACIAN EIGENFUNCTIONS

ALEXANDER CLONINGER AND STEFAN STEINERBERGER

ABSTRACT. We discuss the geometry of Laplacian eigenfunctions $-\Delta \phi = \lambda \phi$ on compact manifolds (M, g) and combinatorial graphs G = (V, E). The 'dual' geometry of Laplacian eigenfunctions is well understood on \mathbb{T}^d (identified with \mathbb{Z}^d) and \mathbb{R}^n (which is self-dual). The dual geometry is of tremendous role in various fields of pure and applied mathematics. The purpose of our paper is to point out a notion of similarity between eigenfunctions that allows to reconstruct that geometry. Our measure of 'similarity' $\alpha(\phi_{\lambda}, \phi_{\mu})$ between eigenfunctions ϕ_{λ} and ϕ_{μ} is given by a global average of local correlations

$$\alpha(\phi_{\lambda},\phi_{\mu})^{2} = \|\phi_{\lambda}\phi_{\mu}\|_{L^{2}}^{-2} \int_{M} \left(\int_{M} p(t,x,y)(\phi_{\lambda}(y) - \phi_{\lambda}(x))(\phi_{\mu}(y) - \phi_{\mu}(x))dy\right)^{2} dx,$$

where p(t, x, y) is the classical heat kernel and $e^{-t\lambda} + e^{-t\mu} = 1$. This notion recovers all classical notions of duality but is equally applicable to other (rough) geometries and graphs; many numerical examples in different continuous and discrete settings illustrate the result.

1. INTRODUCTION

1.1. Introduction. The Laplacian eigenfunctions on \mathbb{T}^2 are easily determined and given by $\phi_k = e^{i\langle k,x\rangle}$, where $k \in \mathbb{Z}^2$ is a lattice point. They are orthogonal in L^2 and allow for a representation of a function $f \in L^2(\mathbb{T}^2)$. However, it becomes very quickly apparent that the geometry of \mathbb{Z}^2 is not only a convenient enumeration but plays a fairly fundamental role itself. Examples include

(1) a beautiful inequality of Zygmund [34] stating that for any r > 0

$$\sum_{\|k\|=r} |\widehat{f}(k)|^2 \le 5^{1/2} \|f\|_{L^{4/3}(\mathbb{T}^2)}^2$$

and, more generally, restriction phenomena in Harmonic Analysis.

(2) the analysis of the nonlinear Schrödinger equation (see e.g. [33])

$$iu_t + \Delta u = |u|^{p-1}u$$

as well as other general nonlinear dispersive equations,

- (3) the structure of pseudo-differential operators [13],
- (4) the operations of wavelets and spectral filters on images [14]
- (5) or, a personal example [31], an inequality for $f \in C^1(\mathbb{T}^2)$ with mean value 0

$$\|\nabla f\|_{L^2(\mathbb{T}^2)} \left\| \partial_x f + \sqrt{2} \partial_y f \right\|_{L^2(\mathbb{T}^2)} \ge c \|\nabla f\|_{L^2(\mathbb{T}^2)}^2.$$

It is clear that the torus \mathbb{T}^d is a special case. The same is true for \mathbb{R}^d whose eigenfunctions (now understood in a distributional sense) satisfy the same additive relationship

$$e^{i\langle m,x\rangle}e^{i\langle n,x\rangle} = e^{i\langle m+n,x\rangle}$$

This is one of the reasons why so much mathematical analysis is possible on \mathbb{T}^d and \mathbb{R}^d that cannot be easily generalized. A somewhat philosophical question, intentionally put vaguely, is

whether or not, for a given manifold (M, g) or Graph G = (V, E), there is additional structure in the eigenfunctions beyond orthogonality and the eigenvalue.

²⁰¹⁰ Mathematics Subject Classification. 35J05, 35P05, 42C10, 65T60, 81Q50, 94A11.

Key words and phrases. Laplacian eigenfunctions, Dual Geometry, Product formulas, Triple product, Quantum Chaos, Harmonic Analysis on Graphs.

1.2. Graph Signal Processing. This question has turned out to be of increasing importance in modern problems of data science for rather obvious reasons: if we are interested in either selecting or filtering out certain types of substructures and if those substructures tend to be connected to certain types of eigenvectors or eigenfunctions, then one needs to understand that interplay. Conversely, 'proximity' of eigenvectors should be indicative of capturing the same kind of phenomenon. This is easily observed on \mathbb{T}^d and \mathbb{R}^d where eigenvectors $e^{i\langle m,x\rangle}$, $e^{i\langle n,x\rangle}$ are 'close' if ||m-n|| is small and this corresponds to having oscillations point in roughly the same direction. The importance of this elementary observation is difficult to overstate; take, for example, $f \in L^2(\mathbb{R}^2)$ and define $g \in L^2(\mathbb{R}^2)$ via restricting the Fourier transform

$$\widehat{g}(\xi_1,\xi_2) = \chi_{\xi_1 + \xi_2 \ge 0}(\xi_1,\xi_2) f(\xi_1,\xi_2),$$

then this corresponds to a filter with an obvious geometric interpretation. More precisely, the very notion of a Fourier multiplier (and, correspondingly entire branches of mathematics) is intimately entangled with this underlying geometry of the eigenfunctions of the Laplacian.

Challenge (Graph Signal Processing). Given a Graph G = (V, E), define, if possible, an analogous geometry on its eigenvectors.

This is an absolutely fundamental problem, we refer to [1, 2, 5, 7, 8, 9, 10, 12, 15, 17, 18, 23, 25, 28, 29, 30] for recent examples. Moreover, it is not expected that this is always (or even generically) possible – even in Euclidean space, one would expect that eigenfunctions on generic domains do not have any distinguishing features except for their eigenvalue; this vague statement is made precise in different ways in the study of quantum chaos [16, 21].

1.3. Our contribution. The purpose of this paper is to present a somewhat curious definition of a notion of affinity or similarity between two eigenfunctions (or eigenvectors). This notion is identical on manifolds and graphs and results in a number in [0, 1] with 1 indicating strong similarity and 0 denoting weak similarity. This then allows us to take a finite set of eigenfunctions $\{\phi_1, \ldots, \phi_n\}$ and compute an $n \times n$ matrix $A \in [0, 1]^{n \times n}$ where A_{ij} denotes the similarity of ϕ_i and ϕ_j . This is then interpreted as the weighted affinity matrix of a complete weighted Graph on $\{\phi_1, \ldots, \phi_n\}$ that we hope encodes the underlying geometry of the eigenfunctions. We then use a fairly standard visualization technique that embeds complete weighted graphs into Euclidean space in a geometry-preserving manner; there is some flexibility in this step and one could use any number of visualization techniques. The main purpose of this paper is to discuss this algorithm in detail and show that it recovers the geometry of the eigenfunctions in all classical cases where such a geometry exists. This has substantial theoretical and practical applications.

- (1) Practically, this allows us to group eigenvectors of a Laplacian into various natural geometric substructures beyond just ordering by their eigenvalue. This is of obvious significance in Graph Signal Processing, as well as in the choice of eigenvectors used to visualize a number of non-linear dimensionality reduction embeddings.
- (2) Theoretically, it raises a curious connection between the geometry of eigenfunctions, how the pointwise product $\phi_i \phi_j$ spreads over the spectrum (i.e. what $\langle \phi_i \phi_j, \phi_k \rangle$ looks like as a sequence in k, see also [32]) and, through its definition as a local corellation, the local structure. This gives rise to a number of fascinating theoretical prolems.

2. A NOTION OF SIMILARITY

2.1. Similarity. We define a quantitative notion of similarity $0 \le \alpha(\phi_{\lambda}, \phi_{\mu}) \le 1$ between two eigenfunctions. We first define it on compact manifolds (M, g) without boundary (this assumption can be dropped but simplifies exposition). We denote the solution of the heat equation

$$(\partial_t - \Delta)u(t, x) = 0$$
$$u(0, x) = f(x)$$

by $e^{t\Delta}f$. This induces a heat kernel p(t, x, y) satisfying

$$\left[e^{t\Delta}f\right](x) = \int_{M} p(t,x,y)f(y)dy.$$

We have p(t, x, y) = p(t, y, x) and conservation of the L^1 -mass implies that $p(t, x, \cdot)$ is a probability distribution. Moreover, Varadhan's short-time asymptotic implies that for t small, $p(t, x, \cdot)$ is essentially a Gaussian centered at x and scale $\sim \sqrt{t}$. We introduce the following measure of similarity between two eigenfunctions

$$\alpha(\phi_{\lambda},\phi_{\mu})^{2} = \|\phi_{\lambda}\phi_{\mu}\|_{L^{2}}^{-2} \int_{M} \left(\int_{M} p(t,x,y)(\phi_{\lambda}(y)-\phi_{\lambda}(x))(\phi_{\mu}(y)-\phi_{\mu}(x))dy\right)^{2} dx$$

where t is the unique solution of

 $e^{-t\lambda} + e^{-t\mu} = 1.$

This is *not* a metric. The main motivation for this quantity is that

- (1) it can be interpreted as an average over local correlations: eigenfunctions that behave similar should look locally similar in lots of places and
- (2) that it appeared somewhat naturally in studies on products of eigenfunctions [32] where it was shown to satisfy the identity

$$\alpha(\phi_{\lambda}, \phi_{\mu}) = \frac{\|e^{t\Delta}(\phi_{\lambda}\phi_{\mu})\|}{\|\phi_{\lambda}\phi_{\mu}\|_{L^{2}}}$$

for exactly $e^{-t\lambda} + e^{-t\mu} = 1$.

The second property immediately shows

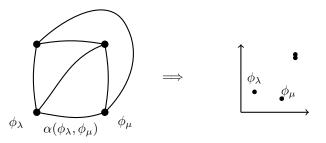
$$0 \le \alpha(\phi_{\mu}, \phi_{\lambda}) \le 1.$$

Both local correlations as well as the diffusion under the heat equation (and thus, implicitly, the distribution in the spectrum) is measured by the same quantity α . It being large implies strong local correlations and frequency transport to lower frequencies (meaning that the expansion of the product $\phi_{\lambda}\phi_{\mu}$ into eigenfunctions contains some low-frequency contributions) and, conversely, it being small implies frequency transport to higher frequencies (see [32] for details). This motivated it as an interesting object worthy of further study and the investigations reported on in this paper.

2.2. Creating a Landscape. We observe that the definition $\alpha(\phi_{\mu}, \phi_{\lambda})$ only gives rise to a weighted graph, however, we would very much like to understand its intrinsic structure. This leads to an a very substantial problem that is currently receiving a great deal of interest: how to 'accurately' map vertices of a weighted graph to \mathbb{R}^d in such a way that vertices that are 'close to each other' are also close in the embedding and, conversely, vertices that are far away are will be mapped to different regions in space (see Figure 1). We often want $d \in \{2,3\}$ for visualization purposes.

FIGURE 1. The problem of finding a mapping from the vertices of a weighted graph to \mathbb{R}^d in such a way that 'nearby' vertices get mapped to 'nearby' vertices is of substantial interest in data science and also occurs in our context.

There are a number of methods for creating a low dimensional embedding of points given some notion of distance or similarity between points [4, 11, 19, 20, 22, 26]. Ultimately, if the structure is well encoded in the mutual distances, then it does not matter very much which method is



4

used. Throughout this paper, we only use one of the very simplest methods: let us enumerate the eigenfunctions under consideration by $\{1, \ldots, n\}$ and let

$$A_{ij} = \alpha(\phi_i, \phi_j)$$

be the $n \times n$ -matrix containing all mutual affinities. We then map

$$\phi_i \to (v_{1,i}, v_{2,i}, v_{3,i}),$$

where v_1, v_2, v_3 are the three eigenvectors corresponding to the three largest (in absolute value) eigenvalues of the matrix A. The subscript denotes the *i*-th entry of the vector; in particular, for every eigenfunction ϕ_i we use the *i*-th entry in the first, second and third largest eigenvectors as (x, y, z)-coordinates for a point in \mathbb{R}^3 . Sometimes it may be advantageous to not use the first three eigenvectors but the best result is usually obtained by picking three eigenvectors associated to the lowest eigenvalues. We will also sometimes use

$$A_{ij} = \alpha(\phi_i, \phi_j)^p$$
 for some $p \ge 1$

which has the effect of making strong existing affinities even more pronounced by disproportionately weakening smaller affinities. We recall that

$$\alpha(\phi_i, \phi_j) = \frac{\|e^{t\Delta}(\phi_i \phi_j)\|_{L^2}}{\|\phi_i \phi_j\|_{L^2}}$$

requires the computation of a suitable t depending on the eigenvalues of ϕ_i and ϕ_j . We emphasize that the value depends smoothly on t and is not very sensitive. Sometimes we will even use a fixed value t_0 , independently of the eigenvalues, for all computations to demonstrate robustness. Finally, at points in this section, we also deal with eigenvectors of the normalized graph Laplacian \mathcal{L} defined on a finite collection of points $\{x_1, \ldots, x_n\} \subset \mathbb{R}^d$. This would correspond to a numerical computation of eigenvectors of a discretization of a continuous manifold. We follow standard procedure and define neighbors of points via the matrix

$$K_{i,j} = \exp\left(-\|x_i - x_j\|_2^2/\sigma^2\right)$$

where $\sigma > 0$ is a parameter that fixes a scale. The normalized graph Laplacian is then denoted

$$L = \mathrm{Id}_{n \times n} - D^{-1/2} K D^{-1/2}, \text{ where } D_{i,j} = \begin{cases} \sum_{j=1}^{n} K_{i,j}, & \text{ for } i = j \\ 0, & \text{ for } i \neq j \end{cases}.$$

This normalized Laplacian has an eigendecomposition which satisfies properties similar to those of the manifold Laplacian eigenfunctions; if the points are actually sampled from an underlying manifold, then this construction is known to converge to the continuous Laplacian [3]. We will use this notion of Graph Laplacian throughout the paper when constructing affinities of eigenvectors.

3. Numerical Examples

The remainder of the paper is devoted to the study of dual landscapes of Laplacian eigenfunctions and eigenvectors obtained by the method outlined above. More precisely, we will consider

- (1) The one-dimensional Torus \mathbb{T} (with endpoints identified) discretized to a cycle graph C_n , the eigenfunctions are given by discrete approximations of $\sin(kx)$ and $\cos(kx)$.
- (2) Spherical harmonics ϕ_{ℓ}^m as eigenfunctions of \mathbb{S}^2 ; we recover both indices ℓ and m.
- (3) A standard rectangle $[0,4] \times [0,1] \subset \mathbb{R}^2$. Eigenfunctions of the Laplacian are grouped by specifying the number of oscillations in each direction; the method recovers this perfectly.
- (4) We then study more general cartesian products; the Laplacian eigenfunction of $A \times B$ is merely the product of eigenfunctions on A and eigenfunctions on B. The underlying cartesian structure is perfectly recovered even if A, B are rather structure-less objects.
- (5) On the other end of the spectrum, we consider Erdős-Renyi random graphs. Laplacian eigenfunctions on these objects should not exhibit any particular structure nor any distinguishing features. We recover an ordering with respect to the eigenvalue.
- (6) We conclude by demonstrating several surprising eigenfunctions landscapes, and discuss this method's uses in exploratory spectral graph theory.

We emphasize that, while most examples were computed on the known eigenfunctions, equivalent landscapes are discovered for the empirical eigenvectors of the graph Laplacian on the domain.

3.1. The one-dimensional Torus. We begin with the Laplacian eigenfunctions of the torus restricted to a uniform grid consisting of n = 100 equispaced points (resulting in *n* eigenvectors with at least low-frequency eigenvectors approximating the classical trigonometric functions). We emphasize that especially at high frequencies, we only have one sampling point for a wavelength (which is very little). The method nonetheless remains functional (but the effect can be seen in the affinity matrix). Figure 2 shows the distance matrix A, Figure 3 shows the spectral embedding.

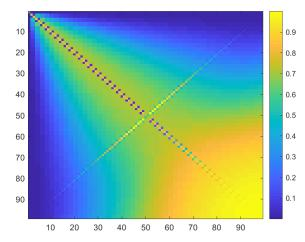


FIGURE 2. Affinity Matrix of the Eigenfunctions on a discretized Torus.

The method clearly recovers the linear dual structure of the eigenfunctions. It also clearly states that eigenvectors approximating $\sin kx$ and $\cos kx$ are quite different functions but orders them in nearby points in the landscape because they behave similarly with respect to other eigenfunctions. Finally, the identity

$$\exp\left(i\left[\frac{n}{2}-k\right]\frac{j}{n}\right)\exp\left(i\left[\frac{n}{2}+k\right]\frac{j}{n}\right) = e^{2\pi i j} = 1$$

is automatically discovered. The embedding of the fourth (pointwise) power of the affinity matrix (i.e. p = 4 as described above) shows a linear structure underlying the eigenvectors.

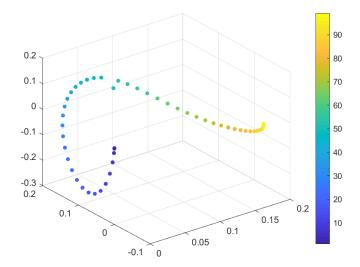


FIGURE 3. Embedding of the distance matrix A^4

3.2. Spherical Harmonics. We now describe the process on spherical harmonics, i.e. the eigenfunctions of the Laplacian on \mathbb{S}^2 . They can be separated into levels ϕ_{ℓ}^m , where $-\ell \leq m \leq \ell$, with corresponding eigenvalue $\ell(\ell + 1)$. We generate these eigenfunctions by taking linear spacing of 181 points in both spherical coordinate angles (α, β) , which makes the eigenfunctions satisfy the orthogonality relation

$$\int_0^{\pi} \int_0^{2\pi} \phi_{\ell}^m(\alpha,\beta) \phi_{\ell'}^{m'}(\alpha,\beta) \sin(\alpha) d\beta d\alpha = \delta_{\ell,\ell'} \delta_{m,m'}.$$

Figure 4 describes an embedding of the 256 lowest frequency spherical harmonic functions ($\ell \leq 14$).

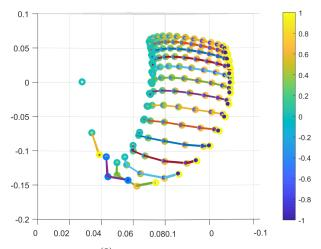


FIGURE 4. Embedding of $A^{(2)}$ for the low frequency spherical harmonics. For the spectral embedding, each point corresponds to a specific spherical harmonic. Lines are drawn to connect all ϕ_{ℓ}^{m} for a fixed ℓ , and the color of the node corresponds to m/ℓ . ϕ_{ℓ}^{m} and ϕ_{ℓ}^{-m} are effectively on top of one another in the embedding, ϕ_{ℓ}^{m} for m < 0 are represented by dots and ϕ_{ℓ}^{m} for $m \geq 0$ are circles.

The method clearly recovers the level ℓ of the spherical harmonics. It also recovers the relative ordering of the degree m of the spherical harmonic, with ϕ_{ℓ}^{m} and ϕ_{ℓ}^{-m} being found to be quite different functions. Despite this, ϕ_{ℓ}^{m} and ϕ_{ℓ}^{-m} are ordered into nearby points in the landscape as they behave similarly with respect to the rest of the spherical harmonics.

3.3. Cartesian Product Structure. We consider the rectangle $[0,4] \times [0,1] \subset \mathbb{R}^2$. The eigenfunctions of the Laplacian with Dirichlet boundary conditions are given by

$$\phi_{mn} = \sin\left(\frac{mx}{4}\right)\sin\left(\frac{nx}{1}\right)$$
 with corresponding eigenvalue $\lambda_{mn} = \frac{m^2}{16} + \frac{n^2}{1^2}$.

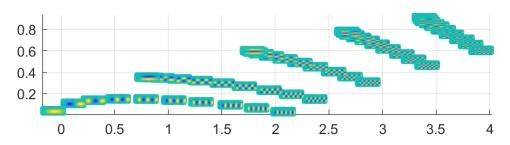


FIGURE 5. Low frequency eigenfunctions of the Laplacian on a rectangular grid, with images of each eigenvector displayed in their respective positions.

The precise geometric structure, how many times an eigenfunction oscillates in the x-direction vs. how many times it oscillates in the y-direction cannot be understood by eigenvalue alone (especially in the high-frequency limit, these points are equally spaced on an ellipse). Our method clearly recovers the underlying oscillation structure and orders eigenfunctions accordingly.

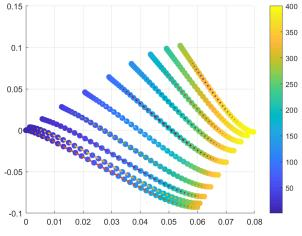


FIGURE 6. Embedding of eigenfunctions on $[0, 4] \times [0, 1]$.

We restricted the exact eigenfunctions to n = 400 grid points arranged as a 40×10 rectangle. The spectral embedding reflects the separable relationship between eigenfunctions oscillating in differing directions, with the 10 lines of 40 eigenfunctions perfectly grouping ϕ_{mn} . Figure 6 displays the full landscape of the 400 eigenfunctions. Figure 5 also displays the the embedding for $1 \leq m \leq 5$ and $1 \leq n \leq 10$ with each point being the image of the respective ϕ_{mn} , in order to demonstrate that the spectral embedding does in fact organize the eigenfunctions correctly.

3.4. More General Cartesian Products. The reconstruction of tensor product geometry and separable eigenfunctions holds at a much greater level of generality. We sample a set X of 100

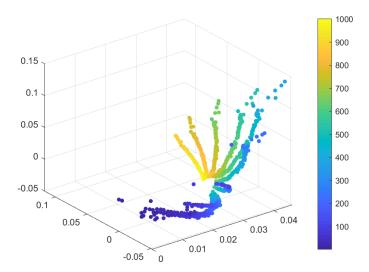


FIGURE 7. Embedding of eigenvectors recovers $X \times Y$ with $x_i \sim \mathcal{N}(0, \sigma^2)$.

points in \mathbb{R}^2 from a Gaussian distribution $X \sim \mathcal{N}(0, \sigma^2 I_d)$, where $\sigma^2 = 0.01$, then take the set Y of 10 equispaced points from [0, 1] and consider the set $X \times Y$. The Cartesian Product Structure is perfectly recovered, the result is shown in Figure 7. The method clearly recovers the

frequency of oscillation in the Y direction, and separates the eigenfunctions into different groups that constructively interfere with one another. In particular, the point at the tail of the k^{th} line corresponds to the eigenfunction that is constant on X and varies k times in the Y direction.

3.5. **Objects without Structure.** We now consider an Erdős-Renyi Graph G(1000, 0.2). This is a random object on n = 1000 vertices with likelihood of two vertices being connected being p = 0.2. We expect this object to be completely random and eigenfunctions to all behave in a fairly uniform manner. Results of this flavor have been of great interest recently. We refer, for example, to a rather general result of Rudelson & Vershynin [24] who prove that eigenvectors of graphs with i.i.d. random entries are uniformly flat in the sense of not having any entries substantially larger than $\sim n^{-1/2}$ (up to logarithmic factors).

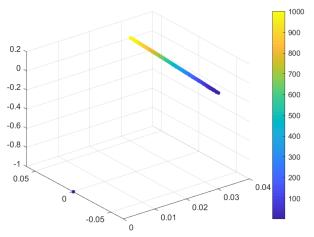


FIGURE 8. Embedding of eigenvectors of the normalized graph Laplacian on Erdős-Renyi graph.

The result of the embedding is shown in Figure 8. We clearly observe that the first eigenvector (which does not change sign) is separated from the rest but the remaining eigenvectors are fairly structureless and clearly ordered with respect to their eigenvalue.

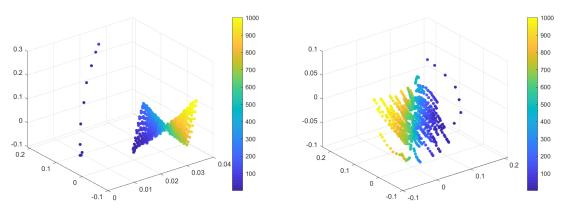


FIGURE 9. Embedding of eigenvectors recovers $X \times Y$ for cartesian product graph. (Left) first three coordinates of embedding, (Right) second, third, and forth coordinates of embedding.

3.6. Exploratory Spectral Graph Theory. This technique can be used to discover interesting structures in the eigenspace that are either not obvious or even previously unknown. We return to

the example of separable eigenfunctions: take K_1 to be the adjacency matrix of an Erdős-Renyi random graph G(100, 0.2), and

$$K_2(x_i, x_j) = e^{-\|x_i - x_j\|^2 / \sigma^2}$$

for uniformly sampled points $x_i \in [0, 1]$. We take the final kernel K to be the Kronecker product $K = K_2 \otimes K_1$, which corresponds to the Cartesian product of Erdős-Renyi grap across 10 points on a uniformly spaced grid, and build the normalized Laplacian from K. Spectral Theory of cartesian product graphs implies that the eigenfunctions are separable across each dimension [27]. Figure 9 shows the landscape of the eigenfunctions as displayed by the three largest eigenvectors of the eigenfunctions affinity matrix, as well as for the second, third, and forth largest eigenvectors. The method clearly recovers a very interesting structure to the eigenfunctions, with the lowest frequency eigenfunctions exhibiting a different structure from the majority that are organized in a two-dimensional grid. Moreover, this landscape can be used to find interesting connections between eigenfunctions that are otherwise non-obvious. To demonstrate this, we look at the

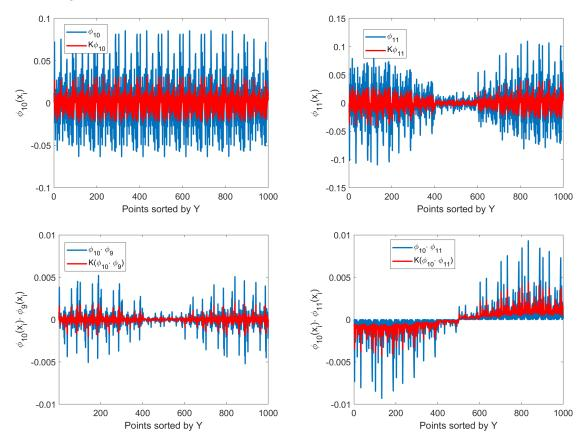


FIGURE 10. ϕ_{10} and ϕ_{11} eigenvectors of the cartesian product graph. In the landscape, the nearest neighbor of ϕ_{10} is ϕ_{11} . ϕ_9 is significantly further away in the landscape despite being equally spaced in the spectrum.

nearest neighbors of ϕ_{10} in the landscape, and examine their Hadamard product with ϕ_{10} . ϕ_{11} is the nearest neighbor of ϕ_{10} in the landscape, and is 75 times closer to ϕ_{10} than ϕ_9 is to ϕ_{10} despite the fact that they are about equidistant in the spectrum. Figure 10 shows these eigenfunctions and their Hadamard product: we discover that despite ϕ_{10} and ϕ_{11} being chaotic, their product perfect cuts Y in half.

We also use this technique to look at the differences between the normalized and unnormalized graph Laplacian for and Erdős-Renyi random graph G(1000, 0.2). Figure 11 shows the landscape of

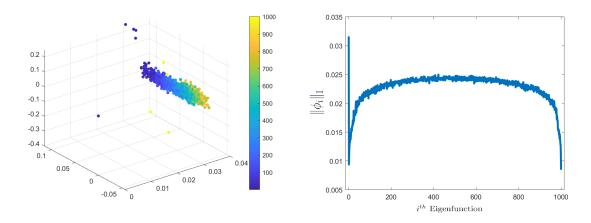


FIGURE 11. Landscape of the eigenfunctions of the unnormalized graph Laplacian on a random graph, and the ℓ^1 norm of these (ℓ^2 -normalized) eigenfunctions.

the eigenfunctions of the unnormalized graph Laplacian. Notice that, in contrast to the normalized Laplacian where only ϕ_0 stands out, in the unnormalized Laplacian there are several low-frequency and high-frequency eigenfunctions that are clearly separated from the vast majority. This was of curiousity to the authors, and upon further investigation, it was discovered that this deviation corresponded to the fact that some eigenfunctions of the unnormalized Laplacian have slightly smaller ℓ^1 norm than the vast majority. Indeed, as can be seen in Figure 11, we observe that the ℓ_1 seems to have a nontrivial limiting distribution over the spectrum. We are not aware of any results in that direction.

References

- [1] J. Ankenmann, Geometry and Analysis of Dual Networks on Questionnaires, PhD thesis, Yale, 2014
- [2] J. Ankenmann and W. Leeb, Mixed Hölder matrix discovery via wavelet shrinkage and Calderon-Zygmund decompositions, to appear in Appl. Comp. Harm. Anal.
- [3] M. Belkin and P. Niyogi, Convergence of Laplacian eigenmaps. Advances in Neural Information Processing Systems. 2007.
- M. Belkin and P. Niyogi, Laplacian eigenmaps for dimensionality reduction and data representation. Neural computation 15.6 (2003): 1373–1396.
- [5] M. Bronstein, J. Bruna, Y. LeCun, A. Szlam, P. Vandergheynst, Geometric deep learning: going beyond euclidean data, IEEE Signal Processing Magazine 34 (4), 18–42, (2017).
- [6] F. R. Chung, Spectral graph theory. CBMS Regional Conference Series in Mathematics, 92. Published for the Conference Board of the Mathematical Sciences, Washington, DC; by the American Mathematical Society, Providence, RI, 1997.
- [7] R. Coifman and M. Gavish, Harmonic analysis of digital data bases. in:Wavelets and multiscale analysis, 161–197, Appl. Numer. Harmon. Anal., Birkhuser/Springer, New York, 2011.
- [8] R. Coifman and M. Gavish, Sampling, denoising and compression of matrices by coherent matrix organization. Appl. Comput. Harmon. Anal. 33 (2012), no. 3, 354–369.
- R. Coifman and M. Gavish, Harmonic analysis of databases and matrices. Excursions in harmonic analysis. Volume 1, 297–310, Appl. Numer. Harmon. Anal., Birkhuser/Springer, New York, 2013.
- [10] R. Coifman and M. Gavish, Information integration, organization, and numerical harmonic analysis. Mathematical and computational modeling, 254–271, Pure Appl. Math. (Hoboken), Wiley, Hoboken, NJ, 2015.
- [11] R. Coifman and S. Lafon, Diffusion maps. Applied and computational harmonic analysis 21.1 (2006): 5–30.
- [12] R. Coifman and W. Leeb. Hölder-Lipschitz norms and their duals on spaces with semigroups, with applications to Earth Movers Distance. Journal of Fourier Analysis and Applications, 22(4) (2016) 910–953.
- [13] R. Coifman and Y. Meyer, Au dela des operateurs pseudo-differentiels. With an English summary. Asterisque, 57. Societe Mathematique de France, Paris, 1978.
- [14] Wavelets. Calderon-Zygmund and multilinear operators. Translated from the 1990 and 1991 French originals by David Salinger. Cambridge Studies in Advanced Mathematics, 48. Cambridge University Press, 1997.
- [15] S. Constantin, Diffusion Harmonics and Dual Geometry on Carnot Manifolds, PhD thesis, Yale, 2015.
- [16] F. Haake, Quantum signatures of chaos. With a foreword by H. Haken. Second edition. Springer Series in Synergetics. Springer-Verlag, Berlin, 2001

- [17] D. Hammond, P. Vandergheynst, R. Gribonval, Wavelets on graphs via spectral graph theory, Applied and Computational Harmonic Analysis 30 (2), 129–150
- [18] J. Irion, N. Saito, Hierarchical graph Laplacian eigen transforms. JSIAM Lett. 6 (2014), 21-24.
- [19] J. Kruskal, and M. Wish, Multidimensional scaling. Vol. 11. Sage, 1978.
- [20] I. Jolliffe, Principal component analysis. New York:Springer-Verlag, 1986.
- [21] S. Nonnenmacher, Anatomy of quantum chaotic eigenstates. (English summary) Chaos, 193–238, Prog. Math. Phys., 66, Birkhuser/Springer, Basel, 2013.
- [22] K. Pearson, On lines and planes of closest fit to systems of points in space. The London, Edinburgh, and Dublin Philosophical Magazine and Journal of Science 2.11 (1901): 559–572.
- [23] N. Perraudin, P. Vandergheynst, Stationary signal processing on graphs, IEEE Transactions on Signal Processing 65 (13), 3462–3477, (2017).
- [24] M. Rudelson and R. Vershynin, Delocalization of eigenvectors of random matrices with independent entries. Duke Math. J. 164 (2015), no. 13, 2507–2538.
- [25] N. Saito, How can we naturally order and organize graph Laplacian eigenvectors?, arXiv:1801.06782
- [26] L. Saul and S. Roweis, Think globally, fit locally: unsupervised learning of low dimensional manifolds. Journal of Machine Learning Research 4, p. 119–155 (2003).
- [27] A. Seary, W. Richards, Spectral methods for analyzing and visualizing networks: an introduction. 2003.
- [28] D. Shuman, S. Narang, P. Frossard, A. Ortega, P. Vandergheynst, The emerging field of signal processing on graphs: Extending high-dimensional data analysis to networks and other irregular domains, IEEE Signal Processing Magazine 30 (3), 83–98.
- [29] D. Shuman, B. Ricaud, P. Vandergheynst, A windowed graph Fourier transform, Statistical Signal Processing Workshop (SSP), 2012 IEEE, 133–136, (2012).
- [30] D. Shuman, M. Faraji, P. Vandergheynst, multiscale pyramid transform for graph signals, IEEE Transactions on Signal Processing 64 (8), 2119–2134, (2016).
- [31] S. Steinerberger, Directional Poincare Inequalities along Mixing Flows, Arkiv f
 ör Matematik 54, 555–569, 2016
- [32] S. Steinerberger, On the Spectral Resolution of Products of Laplacian Eigenfunctions, arXiv:1711.09826
- [33] T. Tao, Nonlinear dispersive equations. Local and global analysis. CBMS Regional Conference Series in Mathematics, 106. Published for the Conference Board of the Mathematical Sciences, Washington, DC; by the American Mathematical Society, Providence, RI, 2006.
- [34] A. Zygmund, On Fourier coefficients and transforms of functions of two variables. Studia Math. 50 (1974), 189–201.

Department of Mathematics, University of California, San Diego, CA 92093, USA $E\text{-}mail\ address:\ \texttt{acloningerQucsd.edu}$

Department of Mathematics, Yale University, New Haven, CT 06511, USA E-mail address: stefan.steinerberger@yale.edu