Strong-Coupling and Finite Temperature Effects on p-wave Contacts

Daisuke Inotani¹ and Yoji Ohashi¹¹

¹¹Department of Physics, Keio University, 3-14-1 Hiyoshi, Kohoku-ku, Yokohama 223-8522, Japan

(Dated: April 20, 2018)

Abstract

We theoretically investigate strong-coupling and finite temperature effects on the p-wave contacts, as well as the asymptotic behavior of the momentum distribution in large momentum region in a one-component Fermi gas with a tunable p-wave interaction. Including p-wave pairing fluctuations within a strong-coupling theory, we calculate the p-wave contacts above the superfluid transition temperature T_c from the adiabatic energy relations. We show that while the p-wave contacts related to the scattering volume monotonically increases with increasing the interaction strength, one related to the effective range non-monotonically depends on interaction strength and its sign changes in the intermediate-coupling regime. The non-monotonic interaction dependence of these quantities is shown to originate from the competition between the increase of the cutoff momentum and the decrease of the coupling constant of the p-wave interaction with increasing the effective range. We also analyze the asymptotic form of the momentum distribution in large momentum region. In contrast to the conventional s-wave case, we show that the asymptotic behavior cannot be completely described by only the p-wave contacts, and the extra terms, which is not related to the thermodynamic properties, appear. Furthermore, in high temperature region, we find that the extra terms dominate the sub-leading term of the large-momentum distribution. We also directly compare our results with the recent experimental measurement, by including the effects of a harmonic trap potential within the local density approximation. We show that our model explains the dependence on the interaction strength of the p-wave contacts. Since the p-wave contacts connect the macroscopic properties to the thermodynamic properties of the system, our results would be helpful for further understanding many-body properties of this anisotropic interacting Fermi gas in the normal phase.

PACS numbers: 03.75.Ss,05.30.Fk,67.85.-d

I. INTRODUCTION

One of the most crucial features of ultra cold Fermi gas is a tunability of the interaction strength between Fermi atoms, realized by Feshbach resonance[1, 2]. Since, by using the tunable s-wave interaction, the BCS-BEC crossover, in which the superfluid properties change from the weak-coupling BCS-like one to the Bose Einstein condensation of strongly binding molecular boson as increasing the interaction strength[3–7], has been realized in the ultracold Fermi gas[8, 9], strong-coupling effects on various physical quantities have been extensively investigated both experimentally[10–17] and theoretically[18–30]. In addition to the s-wave interaction, in cold atom physics, a tunable p-wave interaction has already been realized[31–41] and the p-wave pair formation has also been detected [32, 34, 37–39]. However the p-wave superfuidity has not been realized yet in this system. The main experimental difficulty of this system is a very short life time of the p-wave molecules, caused by three-body loss[42, 43], as well as dipolar relaxations[37]. In view of this current experimental status in this research field, it is helpful to start from understanding the many-body properties of this system in the normal phase above the superfluid transition temperature T_c .

In this regard, the p-wave contacts have recently been measured in a polarized 40 K Fermi gas with the p-wave interaction from the weak-coupling regime to the strong-coupling regime[44]. The concept of the contact was first introduced for a two-component Fermi gas with a contact-type s-wave interaction by S. Tan[45–47]. In these works, the contact is originally defined as the coefficient of the leading term of the asymptotic behavior of the momentum distribution at large p. Surprisingly, it has found that this quantity completely describes how the total energy of the system changes when one increases the interaction strength. Furthermore, the contact is also related not only to the total energy but also to various thermodynamic quantities. These relations between the contact and the thermodynamic properties are known as the Tan's universal relations, which have been experimentally and theoretically verified in the cold atom Fermi gas[48–55] . In this sense, the contact connects the microscopic properties to the macroscopic (or thermodynamic) properties of the system.

The concept of the contact has been recently extended to the case with the p-wave interaction[56–61]. One of the most remarkable difference from the s-wave contact is that in the p-wave case, the contacts consist of 6 components, in principle, because the p-wave interaction consist of three components and each component is characterized by two parameters, the p-wave

scattering volume and the effective range. In Ref. [44], by estimating the p-wave contacts from two different quantities, the momentum distribution and the spectral weight of the excitations, a part of the universal relations in the p-wave interacting Fermi gas has been experimentally proved. However, the observed p-wave contact C_R which is related to the effective range cannot be explained by a simple model. Thus, for further understanding of these experimental results, more precise theoretical analysis is necessary. Especially, the strong-coupling and the finite temperature effects might be important because the measurement of the p-wave contacts has been done in the normal phase above T_c and for a wide range of the interaction strength. In addition, more recently, it has been theoretically pointed out that, in the sub-leading term of the asymptotic form of the momentum distribution, there is an extra term, which are not related to the thermodynamic properties but comes from the center-of-mass motion of the pair molecules[61]. Unfortunately, the existence of this extra term was not considered in the experiment. Thus, in order to describe the experimental results, it is necessary to calculate not only the p-wave contacts but also the extra term.

In this paper, we theoretically clarify the strong-coupling and the finite temperature effects on the p-wave contacts, defined from the adiabatic energy relations, as well as the asymptotic behavior of the large momentum distribution of a one-component Fermi gas with a tunable p-wave interaction. Including p-wave pairing fluctuations within the strong-coupling theory developed by Nozières and Schmitt-Rink (NSR)[5, 62–65], we numerically evaluate the temperature dependence of these quantities in the entire coupling regime above the superfluid transition temperature T_c . By comparing the p-wave contacts with the asymptotic behavior we show that the contribution from the extra terms becomes remarkable in high temperature region. Including the effects of the harmonic trap potential within the local density approximation (LDA)[66], we calculate these quantities in the trapped system, which are compared with the recent experimental measurement[44].

This paper is organized as follows. In Sec. II, we explain our strong-coupling theory for an ultracold Fermi gas with a p-wave interaction. In Sec. III, we show our numerical results on T_c . Here we clarify how p-wave pairing fluctuations affects the p-wave contacts in uniform case. In Sec. IV, we determine the temperature dependence of the p-wave contacts and the asymptotic behavior of the momentum distribution. We show that the extra terms in the asymptotic form becomes remarkable in high temperature region. In Sec. V, we extend our theory to the trapped system and we directly compare our numerical results with the resent experiment on 40 K Fermi

gas[44]. Throughout this paper, we take $\hbar = k_{\rm B} = 1$, and the system volume V is taken to be unity, for simplicity.

II. FORMULATION

We consider a one-component Fermi gas with a tunable p-wave interaction $V_p(\mathbf{p}, \mathbf{p}')$, described by a Hamiltonian [62–65, 67–73],

$$H = \sum_{p} \xi_{p} c_{p}^{\dagger} c_{p} + \frac{1}{2} \sum_{p,p',q} V_{p}(p,p') c_{p+q/2}^{\dagger} c_{-p+q/2}^{\dagger} c_{-p'+q/2} c_{p'+q/2}.$$
(1)

Here c_p is an annihilation operator of a Fermi atom with a kinetic energy $\xi_p = p^2/(2m) - \mu$ measured from the chemical potential μ (where m is the mass of Fermi atom). In Eq. (1) the p-wave interaction $V_p(p, p')$ is assumed to have a separable form as

$$V_p(\mathbf{p}, \mathbf{p}') = -\sum_{i=x,y,z} \gamma_i(\mathbf{p}) U_i \gamma_i(\mathbf{p}'), \tag{2}$$

with tunable interaction strength U_i in the p_i -wave Cooper channel (i = x, y, z). Here $\gamma_i(\mathbf{p})$ is the basis function of the p_i -wave interaction given by

$$\gamma_i(\mathbf{p}) = p_i F_c^{(i)}(\mathbf{p}). \tag{3}$$

In Eq. (3), to eliminate the well-known ultraviolet divergence, we introduce a componentdependent cutoff function

$$F_c^{(i)}(p) = \frac{1}{1 + \left(p_c^{(i)}/p\right)^{2n}},\tag{4}$$

where $p_c^{(i)}$ is a cutoff momentum of the p_i -wave interaction. Throughout this paper, we take n=3 in Eq. (4). However, the physical properties are not remarkably affected by the detail of the high-momentum structure of the p-wave interaction in the normal phase discussed in this paper[70].

In cold atom physics the *p*-wave interaction is conveniently characterized in terms of the scattering volume v_i and the effective range R_i , which are respectively related to U_i and $F_c^{(i)}(p)$ as

$$\frac{4\pi v_i}{m} = -\frac{U_i}{3} \frac{1}{1 - \frac{U_i}{3} \sum_{\boldsymbol{p}} \frac{\boldsymbol{p}^2}{2\varepsilon_{\boldsymbol{p}}} \left[F_c^{(i)}(\boldsymbol{p}) \right]^2},\tag{5}$$

$$R_i^{-1} = \frac{2\pi}{m^2} \sum_{p} \frac{p^2}{2\varepsilon_p^2} \left[F_c^{(i)}(p) \right]^2.$$
 (6)

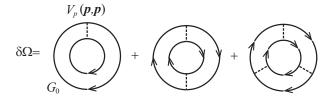


FIG. 1: Feynman diagrams describing the strong-coupling correction $\delta\Omega$ to the thermodynamic potential Ω within the NSR theory. The solid and dashed line describe the bare single-particle Green's function $G_0(p, i\omega_m) = (i\omega_m - \xi_p)^{-1}$ and the *p*-wave interaction $V_p(p, p')$, respectively.

In ⁴⁰K Fermi gas, due to the magnetic dipole-dipole interaction between p-wave Feshbach molecules, the p_z -wave Feshbach resonance splits from the other degenerate p_x and p_y -wave Feshbach resonance splits from the other degenerate p_x hbach resonances[33] where z-axis is taken to be parallel to an external magnetic field. As a result, the realized p-wave interaction $V_p(\mathbf{p}, \mathbf{p}')$ essentially has uniaxial anisotropy, leading componentdependence of v_i and R_i . However, for the effective range R_i the anisotropy, as well as the fielddependence is not remarkable as reported from the experiment on 40 K Fermi gas[33]. Thus we simply assume the effective range is channel-independent as $R_x = R_y = R_z = R$ and we take $R = 0.02 p_{\rm F}^{-1}$ following the experimental situation in Ref. [44]. In this assumption, the anisotropy of the p-wave interaction is described by the difference of the inverse scattering volume between the stronger p_z -wave component and the weaker p_x and p_y -component as $v_z^{-1} \ge v_x^{-1} = v_y^{-1}$. Thus we introduce a parameter $\delta v^{-1} = v_z^{-1} - v_x^{-1} = v_z^{-1} - v_y^{-1} > 0$ describing the strength of the anisotropy. We briefly note that in our model we only consider the case near the p_z -wave resonance. Although, near the p_x and p_y -wave resonances in 40 K Fermi gas, the p_z -wave interaction is expected to be weakly repulsive, this situation cannot be described in our model where all p-wave interaction is assumed to be attractive. In addition, we mention that the p-wave Feshbach resonance has also been observed in ⁶Li Fermi gas[35–41], where, in contrast to ⁴⁰K case, the splitting of the p-wave Feshbach resonances has not been reported, that means in this system the anisotropy of the p-wave interaction is weak compared to 40 K Fermi gas. Thus we also treat δv^{-1} as a tunable parameter, and we clarify how the anisotropy affects the p-wave contacts. In this scale, the interaction strength is described by only v_z^{-1} for given δv^{-1} , and the weak-coupling BCS regime and the strong-coupling BEC regime are characterized as $(v_z k_F^3)^{-1} < 0$ and $(v_z k_F^3)^{-1} > 0$, respectively (where k_F is the Fermi momentum).

To investigate strong-coupling and finite temperature effects on the p-wave contacts above the

p-wave superfluid transition temperature T_c , we include fluctuations in the p-wave Cooper channel within a strong-coupling theory developed by Nozières and Schmitt-Rink (NSR theory)[5, 62–65]. In this approximation, the total thermodynamic potential is given by

$$\Omega = \Omega_0 + \delta\Omega,\tag{7}$$

where

$$\Omega_0 = T \sum_{p} \ln\left[1 + e^{-\xi_p/T}\right] \tag{8}$$

is the non-interacting part and the strong-coupling correction $\delta\Omega$ is diagramatically shown in Fig. 1. Summing up these diagrams, we obtain

$$\delta\Omega = T \sum_{\mathbf{q}, \nu_n} \text{Tr} \ln \left[-\hat{\Gamma}^{-1}(\mathbf{q}, i\nu_n) \right]. \tag{9}$$

Here $\hat{\Gamma} = \{\Gamma_{i,j}\}\ (i,j=x,y,z)$ is a 3×3 particle-particle scattering matrix in the *p*-wave Cooper channel given by

$$\hat{\Gamma}(\boldsymbol{q}, i\nu_n) = \frac{-\hat{U}_p}{1 - \hat{U}_p \hat{\Pi}(\boldsymbol{q}, i\nu_n)},\tag{10}$$

where, $\hat{U}_P = \text{diag}[U_x, U_y, U_z]$, and

$$\Pi_{i,j}(\boldsymbol{q}, i\nu_n) = \frac{1}{2} \sum_{\boldsymbol{p}} \gamma_i(\boldsymbol{p}) \frac{\tanh\left(\frac{\xi_{\boldsymbol{p}+\frac{\boldsymbol{q}}{2}}}{2T}\right) + \tanh\left(\frac{\xi_{-\boldsymbol{p}+\frac{\boldsymbol{q}}{2}}}{2T}\right)}{\xi_{\boldsymbol{p}+\frac{\boldsymbol{q}}{2}} + \xi_{-\boldsymbol{p}+\frac{\boldsymbol{q}}{2}} - i\nu_n} \gamma_j(\boldsymbol{p})$$
(11)

is the 3×3 -matrix lowest-order pair-correlation function.

Before moving on to the calculation of the p-wave contacts, we briefly summarize the Tan's contact in an s-wave interacting Fermi gas. In this case, the Tan's contact C_s is originally defined from the asymptotic behavior of the large-momentum distribution n_p as

$$n_p \to \frac{C_s}{p^4}, \quad (s\text{-wave})$$
 (12)

where high momentum limit $k_F \ll p$ is taken. C_s is also proportional to the derivative of the total energy of the system with respect to the inverse s-wave scattering length a_s^{-1} as

$$C_s = -4\pi m \frac{\partial E}{\partial a_s^{-1}}.$$
 (s-wave) (13)

This equation is known as the adiabatic energy relation.

In the *p*-wave case, due to the momentum dependence of the *p*-wave interaction $V_p(\boldsymbol{p}, \boldsymbol{p}')$, the asymptotic form of the momentum distribution consists of two terms as

$$n_p \to \frac{C_2(\hat{p})}{p^2} + \frac{C_4(\hat{p})}{p^4}, \quad (p-\text{wave})$$
 (14)

where $\hat{p} = p/|p|$. On the other hand, the adiabatic energy relation Eq. (13) is straightforwardly extended to the *p*-wave case as

$$C_{\nu}^{(i)} = -2m \left(\frac{\partial \Omega}{\partial v_i^{-1}}\right)_{T,\mu},\tag{15}$$

$$C_R^{(i)} = -2m \left(\frac{\partial \Omega}{\partial R_i^{-1}}\right)_{T,u}.$$
 (16)

We note that since the p-wave interaction is characterized by 6 parameters (v_i and R_i for i = x, y, z), the p-wave contacts also consist of 6 components, in principle. For the leading term in Eq. (14) ($\propto p^{-2}$), $C_v^{(i)}$ defined from Eq. (15) completely capture the coefficient C_2 as $C_2(\hat{p}) \propto \sum_i C_v^{(i)} \hat{p}_i^2$. However, as first mentioned in [61], C_4 in the sub-leading term cannot be written by only $C_R^{(i)}$ and the extra terms appear. These extra terms also exist within our theoretical framework. To clearly see this, although in the original Tan's work[45–47] the contact is defined from the momentum distribution, here, we first define the p-wave contacts $C_v^{(i)}$ and $C_R^{(i)}$ from the adiabatic energy relations Eq. (15) and Eq. (16), respectively. Substituting the thermodynamic potential Ω Eq. (7) into Eqs. (15) and (16), and using Eqs. (5) and (6) to eliminate U_i and $F_c^{(i)}$, we obtain the expressions for the p-wave contacts $C_v^{(i)}$ and $C_R^{(i)}$ within the NSR theory as

$$C_{\nu}^{(i)} = -\frac{m^2}{6\pi\beta} \sum_{\boldsymbol{q},\nu_n} \Gamma_{i,i}(\boldsymbol{q}, i\nu_n), \qquad (17)$$

$$C_R^{(i)} = \frac{m^3}{6\pi\beta} \sum_{\boldsymbol{q}, \boldsymbol{\nu}_n} \left(\varepsilon_q^{\mathrm{B}} - i\boldsymbol{\nu}_n - 2\mu \right) \Gamma_{i,i} \left(\boldsymbol{q}, i\boldsymbol{\nu}_n \right), \tag{18}$$

where $\varepsilon_q^{\rm B}=q^2/(4m)$ is a kinetic energy of a pair molecule with center-of-mass momentum q and $\nu_n=2\pi nT$ is boson Matsubara frequency. On the other hand, the momentum distribution n_p is conveniently calculated from the single-particle Green's function $G(p,i\omega_m)$ as

$$n_{p} = \frac{1}{\beta} \sum_{\omega_{m}} G(p, i\omega_{m}), \qquad (19)$$

where $\omega_m = (2m + 1)\pi T$ is fermion Matsubara frequency. $G(p, i\omega_m)$ being consistent with the thermodynamic potential Eq. (7) is given by [63–65]

$$G(\mathbf{p}, i\omega_m) = G_0(\mathbf{p}, i\omega_m) + G_0(\mathbf{p}, i\omega_m) \Sigma(\mathbf{p}, i\omega_m) G_0(\mathbf{p}, i\omega_m), \qquad (20)$$

where

$$\Sigma(\boldsymbol{p}, i\omega_m) = \frac{2}{\beta} \sum_{\boldsymbol{q}, \nu_n} \sum_{i, j = x, y, z} \gamma_i \left(\boldsymbol{p} - \frac{\boldsymbol{q}}{2} \right) \Gamma_{i, j} \left(\boldsymbol{q}, i\nu_n \right) \gamma_j \left(\boldsymbol{p} - \frac{\boldsymbol{q}}{2} \right) G_0 \left(-\boldsymbol{p} + \boldsymbol{q}, -i\omega_m + i\nu_n \right)$$
(21)

is the strong-coupling self-energy correction. In the large momentum region $p_F \ll p \ll R^{-1}$, n_p becomes

$$n_{p} \to 12\pi \sum_{i} C_{v}^{(i)} \frac{\hat{p}_{i}^{2}}{p^{2}} + \left[24\pi \sum_{i} \left(C_{R}^{(i)} + \eta_{i} \right) \hat{p}_{i}^{2} + 6\pi\zeta + 48\pi \sum_{i,j} \kappa_{i,j} \hat{p}_{i}^{2} \hat{p}_{j}^{2} \right] \frac{1}{p^{4}}, \tag{22}$$

where $\hat{p}_i = p_i/|p|$. Indeed, we find that the extra terms ζ , η_i and κ_{ij} appear in the sub-leading term in Eq. (22). The coefficients of these extra terms, ζ , η_i and κ_{ij} are given by

$$\zeta = -\frac{m^2}{12\pi\beta} \sum_{\mathbf{q}, \mathbf{v}_n} \sum_{i,j} q_i q_j \Gamma_{i,j}(\mathbf{q}, i \mathbf{v}_n), \tag{23}$$

$$\eta_i = \frac{m^2}{12\pi\beta} \sum_{\boldsymbol{q},\nu_n} \left[\left(\frac{q^2}{2} + 2q_i^2 \right) \Gamma_{i,i}(\boldsymbol{q}, i\nu_n) + q_i \sum_{j \neq i} q_j \left(\Gamma_{i,j}(\boldsymbol{q}, i\nu_n) + \Gamma_{j,i}(\boldsymbol{q}, i\nu_n) \right) \right], \tag{24}$$

$$\kappa_{i,j} = \begin{cases}
-\frac{m^2}{8\pi\beta} \sum_{\boldsymbol{q},\nu_n} q_i^2 \Gamma_{i,i}(\boldsymbol{q}, i\nu_n), & (i = j) \\
-\frac{m^2}{16\pi\beta} \sum_{\boldsymbol{q},\nu_n} \left[q_i^2 \Gamma_{j,j}(\boldsymbol{q}, i\nu_n) + q_j^2 \Gamma_{i,i}(\boldsymbol{q}, i\nu_n) + 2q_i q_j \left(\Gamma_{i,j}(\boldsymbol{q}, i\nu_n) + \Gamma_{j,i}(\boldsymbol{q}, i\nu_n) \right) \right]. & (i \neq j)
\end{cases}$$
(25)

From Eqs. (23)-(25), we find that ζ , η , and κ result from the center-of-mass motion of the pairs as discussed in Ref. (Note that $\Gamma_{i,j}(q,i\nu_n)$ physically describes the pair propagation.) At T=0, since the thermal excitations of pairs are completely suppressed, the extra terms are expected to be negligible. However, in the normal phase above T_c , the preformed Cooper pairs with finite momentum $q \neq 0$ might exist. As we will show in Sec. IV, in fact, the contribution from ζ , η_i and $\kappa_{i,j}$ to the sub-leading term of n_p becomes more dominant than $C_R^{(i)}$ in a high temperature regime. We will also discuss in Sec. V how strong the effects of them are in the experimental situation in Ref.[44]. We briefly note that, using the rotational symmetry around z-axis of $V_p(p, p')$ in Eq. (1), we obtain $C_v^{(x)} = C_v^{(y)}$, $C_R^{(x)} = C_R^{(y)}$, $\eta_x = \eta_y$, $\kappa_{x,z} = \kappa_{y,z}$, and $\kappa_{x,x} = \kappa_{y,y} = \kappa_{x,y} = \kappa_{y,x}$

To calculate $C_v^{(i)}$ and $C_R^{(i)}$, as well as ζ , η_i and κ_{ij} , in the normal phase, we need to determine the suprefluid transition temperature T_c and the chemical potential $\mu(T)$. In the present uniaxially anisotropic case $(U_z \ge U_x = U_y)$, the p-wave superfluid transition from the normal phase always occurs in the stronger p_z -wave Cooper channel. Thus the equation for T_c is obtained from the

Thouless criterion in the p_z -wave channel $\Gamma_{zz}^{-1}(0,0) = 0$ [63–65, 70], leading

$$1 = U_z \sum_{\mathbf{p}} \frac{\gamma_z^2(\mathbf{p})}{2\xi_p} \tanh\left(\frac{\xi_p}{2T}\right). \tag{26}$$

By solving Eq. (26) together with the particle number equation obtained from the thermodynamic potential Ω as

$$N = -\left(\frac{\partial\Omega}{\partial\mu}\right)_{T}$$

$$= \sum_{p} n_{F}(\xi_{p}) + T \sum_{q,\nu_{n}} \text{Tr}\left[\hat{\Gamma}(q, i\nu_{n}) \left(\frac{\partial\hat{\Pi}(q, i\nu_{n})}{\partial\mu}\right)_{T}\right],$$
(27)

we determine T_c and $\mu(T = T_c)$. After that, the chemical potential above T_c is simply obtained by solving only Eq. (27) for given $T > T_c$, v_z^{-1} and δv^{-1} .

For the comparison with the recent experiment, here, we summarize how to measure the p-wave contacts from the momentum distribution. Experimentally, the momentum distribution is observed by taking absorption image after time-of-flight with an imaging beam. The imaging beam used in Ref. [44] propagates along z-direction parallel to the Feshbach magnetic field. Then one obtains the 2-dimensional momentum distribution $\bar{n}(p_x, p_y)$ which is the averaged n_p over the p_z direction as $\bar{n}(p_x, p_y) = \int \frac{dp_z}{2\pi} n_p$. When we ignore the extra terms from Eq. (22), we obtain a formula

$$\bar{n}\left(p_x, p_y\right) \to \frac{3\pi \bar{C}_v}{\rho} + \frac{3\pi \bar{C}_R}{2\rho^3},$$
 (28)

where $\rho = \sqrt{p_x^2 + p_y^2}$ and

$$\bar{C}_{\nu} = C_{\nu}^{(z)} + \frac{1}{2} \sum_{i=x} C_{\nu}^{(i)}, \tag{29}$$

$$\bar{C}_R = C_R^{(z)} + \frac{3}{2} \sum_{i=x,y} C_R^{(i)}.$$
 (30)

We briefly note that the coefficients 1/2 in Eq. (29) and 3/2 in Eq. (30) for the p_x - and p_y component of the p-wave contacts are due to the anisotropy of the momentum distribution. They
also assume that $C_v^x = C_v^y$ and $C_R^x = C_R^y$ can be negligible near the p_z -wave resonance field because
the p_z -wave resonance and the p_x and p_y -wave resonance are well-separated in 40 K Fermi gas.
Finally, they obtain $C_v^{(z)}$ and $C_R^{(z)}$ near the p_z -wave resonance by fitting.

The effects from the extra terms do not considered in Eq. (28), but they actually modify Eq. (28) as

$$\bar{n}(\rho) \to \frac{3\pi\bar{C}_{\nu}}{\rho} + \frac{3\pi\left(\bar{C}_R + \delta\right)}{2\rho^3}.$$
 (31)

where

$$\delta = \zeta + \eta_z + \frac{3}{2} \sum_{i=x,y} \eta_i + \kappa_{z,z} + \sum_{i=x,j} (\kappa_{i,z} + \kappa_{z,i}) + \frac{5}{3} \sum_{i,j=x,y} \kappa_{i,j}$$
 (32)

is the correction, coming from the extra terms, to the coefficient of the sub-leading term ($\propto \rho^{-3}$) of $\bar{n}(p_x, p_y)$. Thus, the experimental result for $C_R^{(z)}$ should be compared not with \bar{C}_R but with $\bar{C}_R + \delta$

Since the measurement has been done under the trap potential for confining the atoms, the measured $\bar{n}(p_x, p_y)$ is also spatially averaged over the gas cloud. Thus we also need to consider the effects of the trap potential to directly compare with the experiment. Using the local density approximation (LDA)[66], this is simply achieved by replacing μ by the position dependent chemical potential $\mu(r) = \mu - V(r)$ where $V(r) = m\omega^2 r^2/2$ is a harmonic potential at the position r measured from the trap center (r = 0) with the trap frequency ω . Then, Eqs. (7)-(11) become position dependent. From the total thermodynamic potential $\int dr \Omega(r)$, the LDA particle number equation is given by

$$N = -\int d\mathbf{r} \left(\frac{\partial \Omega(\mathbf{r})}{\partial \mu(\mathbf{r})}\right)_{T},\tag{33}$$

and the equation for T_c is derived from the Thouless criterion at the trap center r=0. $C_v^{(i)}$ and $C_R^{(i)}$, as well as ζ , η_i and $\kappa_{i,j}$ in the trapped system are obtained by replacing μ by $\mu(r)$ and carrying out the r integral. For example,

$$C_{\nu}^{(i)} = -2m \int d\mathbf{r} \left(\frac{\partial \Omega(r)}{\partial \nu_i^{-1}} \right)_{T,\mu}, \tag{34}$$

$$C_R^{(i)} = -2m \int d\mathbf{r} \left(\frac{\partial \Omega(r)}{\partial R_i^{-1}} \right)_{T,\mu}.$$
 (35)

In Sec. III and IV, we first focus on the *p*-wave contacts and the extra terms in the uniform system and we will discuss how strong pairing fluctuations and finite temperature affect these quantities. After that, including the effects of the harmonic trap potential, we directly compare our results with the recent measurement in Sec. V.

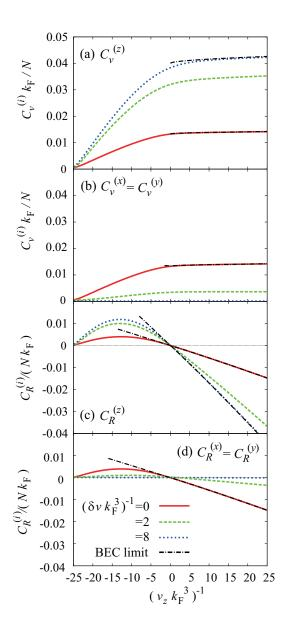


FIG. 2: (Color online) calculated p-wave contacts $C_{\nu}^{(i)}$ and $C_{R}^{(i)}$ (i=x,y,z) at the superfluid transition temperature $T_{\rm c}$ as a function of the strength of the p_z -wave interaction $(v_z k_{\rm F}^3)^{-1}$ for three typical anisotropic parameter $[(\delta \nu k_{\rm F}^3)^{-1}=0,2,8]$. The chain lines in each panel shows $C_{\nu}^{(i)}$ and $C_{R}^{(i)}$ in the BEC limit in the isotropic case and the anisotropic limit.

III. p-WAVE CONTACTS AT THE SUPERFLUID TRANSITION TEMPERATURE IN UNIFORM SYSTEM

Figure 2 shows the *p*-wave contacts (a), (b) $C_v^{(i)}$ and (c), (d) $C_R^{(i)}$ for i=x,y,z in a uniform one-component Fermi gas with a tunable *p*-wave interaction with a uniaxial anisotropy at $T=T_c$ as a function of the interaction strength $(v_z k_F^3)^{-1}$ for $(\delta v k_F^3)^{-1}=0,2,8$. As shown in Fig. 2 (a) and

(b), $C_v^{(i)}$ monotonically increases as a function of $(v_z k_{\rm F}^3)^{-1}$ from the weak-coupling regime to the strong-coupling regime. On the other hand, from Fig. 2 (c) and (d), we find that although $C_R^{(i)}$ first increases in the weak-coupling regime $[(v_z k_{\rm F}^3)^{-1} \lesssim 12]$, as further increasing $(v_z k_{\rm F}^3)^{-1}$, $C_R^{(i)}$ decreases and vanishes around $(v_z k_{\rm F}^3)^{-1} = 0$. Eventually, $C_R^{(i)}$ becomes negative in the strong-coupling regime $(v_z k_{\rm F}^3)^{-1} > 0$.

To explain the different interaction-dependence between $C_{\nu}^{(i)}$ and $C_{R}^{(i)}$, we start from the strong-coupling BEC limit. Noting that, in this limit, $\hat{\Gamma}(q, i\nu_n)$ is reduced to the single-particle Bose Green's function as

$$\Gamma_{i,j}(\boldsymbol{q}, i\nu_n) = \frac{1}{\alpha(\mu) \left[i\nu_n - \left(\varepsilon_q^B - \mu_B^{(i)}\right) \right]} \delta_{i,j}. \tag{36}$$

Here

$$\alpha(\mu) = \sum_{p} \frac{F_{c}^{2}(p)}{12\xi_{p}} \simeq \frac{m^{2}}{12\pi} \left(R^{-1} - \frac{3}{2} \sqrt{2m|\mu|} \right), \tag{37}$$

and

$$\mu_R^{(z)} = 0, (38)$$

$$\mu_B^{(x)} = \mu_B^{(y)} = -\frac{m\delta v^{-1}}{12\pi\alpha (\mu)},\tag{39}$$

is the chemical potential of the p_i -wave molecular Boson. In deriving Eq. (36), we use the fact that $|\mu| \gg T_c$ in this limit. Substituting Eq. (36) into Eqs. (17) and (18), we obtain the strong-coupling expressions for $C_v^{(i)}$ and $C_R^{(i)}$ as

$$C_{\nu}^{(i)} \simeq \frac{2}{R^{-1} - 3\sqrt{2m|\mu|}/2} N_{\rm B}^{(i)} \simeq -2m \frac{\partial E_{\rm bind}^{(i)}}{\partial v_i^{-1}} N_{\rm B}^{(i)},$$
 (40)

$$C_R^{(i)} \simeq \frac{4m\mu N}{R^{-1} - 3\sqrt{2m|\mu|}/2} N_B^{(i)} \simeq -2m \frac{\partial E_{\text{bind}}^{(i)}}{\partial R_i^{-1}} N_B^{(i)},$$
 (41)

where $N_{\rm B}^{(i)} = \sum_q n_{\rm B} \left(\varepsilon_q^{\rm B} - \mu_{\rm B}^{(i)} \right)$ and $E_{\rm bind}^{(i)} = -R/(mv_i)$ are, respectively, the number and the two-body binding energy of the p_i -wave molecular Boson $[n_{\rm B}(\varepsilon)]$ is the Bose distribution function]. In figure 2, Eqs. (40) and (41) in the isotropic limit $[(\delta v k_{\rm F}^3)^{-1} = 0]$ and in the anisotropic limit $[(\delta v k_{\rm F}^3)^{-1} = \infty]$ are also shown (see the chain lines in each panel) and we find these expressions well-describe the behavior of $C_v^{(i)}$ and $C_R^{(i)}$ in the strong-coupling regime $[(v_z k_{\rm F}^3)^{-1} \gtrsim 0]$.

Physical meaning of these strong-coupling expressions can be understood as follows. In the BEC limit, because all Fermi atoms form molecular Boson due to the strong attractive interaction, the total energy of the system is given by $\sum_i E_{\text{bind}}^{(i)} N_{\text{B}}^{(i)}$. Furthermore, the number of the molecules

does not change even when v_i and R_i are varied as far as $|E_{\text{bind}}| \ll T$. Thus, the last expression of Eqs. (40) and (41) are, indeed, proportional to the derivative of the total energy with respect to v_i^{-1} and R_i^{-1} , respectively. That is consistent with the adiabatic energy relations.

From the relation between v_i , R_i and U_i , $p_c^{(i)}$ [Eqs. (5) and (6)], when one increases v_i^{-1} with fixing R, only U_i increases, but $p_c^{(i)}$ does not change. Thus the increase of v_i^{-1} simply means the increase of the coupling constant U_i . Thus $E_{\text{bind}} < 0$ is an decreasing function of v_i^{-1} , leading the positive value of $C_v^{(i)}$ in the whole interaction region. On the other hand, when one increases R^{-1} with fixing v_i^{-1} , we find that $p_c^{(i)}$ increases, but U_i decreases at the same time to fix v_i^{-1} [see Eq. (5)]. Thus there is a competition between the increase of $p_c^{(i)}$ which enhances the interaction and the decrease of U_i which suppresses the interaction with increasing R^{-1} . In the BEC limit, the latter is more dominant than the former. As a result, $C_R^{(i)}$ has negative value in this regime.

To consider the binding energy $E_{\rm bind}^{(i)}$ of the p_i -wave pair state in the weak-coupling BCS regime, we need to include the effects of the Fermi surface, which support the pairing phenomenon. Here, we estimate, $E_{\rm bind}^{(i)}$ in the BCS regime by applying the Cooper problem to the p-wave case, where the equation for $E_{\rm bind}^{(i)}$ is given as

$$\frac{1}{U_i} = \sum_{|\mathbf{p}| \ge p_F} \frac{\gamma_i^2(\mathbf{p})}{2\left(\varepsilon_p - \varepsilon_F\right) - E_{\text{bind}}^{(i)}}.$$
(42)

Using $\varepsilon_{\rm F}\gg E_{\rm bind}^{(i)}$ in the weak-coupling limit, we obtain

$$E_{\text{bind}}^{(i)} = -8\varepsilon_{\text{F}} \exp\left[\pi \left(\frac{1}{k_{\text{F}}R} + \frac{1}{k_{\text{F}}^3 v_i}\right) - \frac{8}{3}\right]. \tag{43}$$

We find that, in contrast to the strong-coupling regime, $E_{\rm bind}^{(i)}$ is a decreasing function of not only v_i^{-1} but also R^{-1} . That means the increase of $p_c^{(i)}$ is more significant for $E_{\rm bind}^{(i)}$ than the decreases of U_i with increasing R^{-1} and $C_R^{(i)}$ becomes positive. We briefly comment on the effects of the anisotropy. As shown in Fig. 2, $C_v^{(z)}$ and $C_R^{(z)}$ become remarkable when the anisotropy becomes strong, as expected. However, the $(v_z k_{\rm F}^3)^{-1}$ -dependence of $C_v^{(i)}$ and $C_R^{(i)}$ are not significantly affected by the anisotropy.

The coefficients of the leading term ($\propto \rho^{-1}$) \bar{C}_v and the sub-leading term ($\propto \rho^{-3}$) $\bar{C}_R + \delta$ of $\bar{n}\left(p_x,p_y\right)$ [Eq. (31)] at T_c and $(\delta v k_F^3)^{-1}=8$ are shown in Fig. 3. The interaction dependence of \bar{C}_v and $\bar{C}_R + \delta$ seems to be similar to one of $C_v^{(i)}$ and $C_R^{(i)}$ shown in Fig. 2. We also note that, at $T=T_c$, the contribution from the extra terms δ does not remarkably affects the results over the entire interaction region [see the dotted line in Fig. 3 (b)]. This means the thermal excitations of the pair molecules are sufficiently suppressed, at least at T_c .

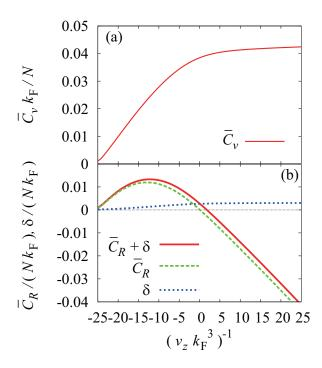


FIG. 3: (Color online) coefficient of (a) the leading term \bar{C}_v and (b) the sub-leading term $\bar{C}_R + \delta$ of the asymptotic form of $\bar{n}(p_x, p_y)$ at T_c and $(\delta v k_F^3)^{-1} = 8$, as a function of the interaction strength $(v_z k_F^3)^{-1}$. The dashed line and the dotted line in panel (b) show \bar{C}_R and δ , respectively.

IV. TEMPERATURE DEPENDENCE OF THE p-WAVE CONTACTS IN UNIFORM SYSTEM

Figure 4 and 5 show the temperature dependence of the *p*-wave contacts $C_v^{(i)}$, \bar{C}_v (in Fig. 4) and $C_R^{(i)}$, \bar{C}_R (in Fig. 5) in the weak-coupling regime $(v_z k_F^3)^{-1} = -20$ [Fig. 4 (a) and 5 (a)] and in the strong-coupling region $(v_z k_F^3)^{-1} = 20$ [Fig. 4(b) and 5(b)] with $(\delta v k_F^3)^{-1} = 8$. For \bar{C}_v and \bar{C}_R , while in the strong-coupling regime, both \bar{C}_v and \bar{C}_R gradually vanish as increasing T, in the weak-coupling regime, we find a non-monotonic temperature dependence of \bar{C}_v and \bar{C}_R . The key to understand this non-monotonic behavior is a competition between two finite temperature effects on the *p*-wave contacts. To more clearly see this, we rewrite Eqs. (17) and (18) by using the spectral representation as

$$C_{\nu}^{(i)} = -\frac{m^2}{6\pi^2} \sum_{\mathbf{q}} \int dz \operatorname{Im} \left[\Gamma_{i,i} \left(\mathbf{q}, i \nu_n \to z + i \delta \right) \right] n_{\mathrm{B}}(z) \tag{44}$$

$$C_R^{(i)} = \frac{m^3}{6\pi^2} \sum_{q} \int dz \left(\varepsilon_q^{\rm B} - z - 2\mu \right) \operatorname{Im} \left[\Gamma_{i,i} \left(\boldsymbol{q}, i \boldsymbol{v}_n \to z + i \delta \right) \right] n_{\rm B}(z) \tag{45}$$

Here, $\Gamma_{i,i}(q,i\nu_n \to z+i\delta)$ is the analytic continued particle-particle scattering matrix, of which the imaginary part physically describes the spectrum of the collective mode. One of the im-

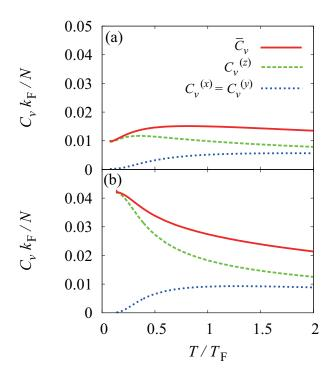


FIG. 4: (Color online) Temperature dependence of the *p*-wave contacts related to the scattering volume \bar{C}_{ν} in Eq. (29), $C_{\nu}^{(z)}$ and $C_{\nu}^{(x)} = C_{\nu}^{(y)}$ in (a) the weak-coupling regime $(\nu_z k_{\rm F}^3)^{-1} = -20$ and in (b) the strong-coupling regime $(\nu_z k_{\rm F}^3)^{-1} = -20$. In this figure we take $(\delta \nu k_{\rm F}^3)^{-1} = 8$.

portant finite temperature effects is the change of the structure of $\operatorname{Im}\left[\Gamma_{i,i}\left(q,iv_n\to z+i\delta\right)\right]$ with increasing T. In Fig. 6(a), (c), and (e), the temperature dependence of $\operatorname{Im}\left[\Gamma_{z,z}\left(q,iv_n\to z+i\delta\right)\right]$ in the weak-coupling regime is shown. At $T=T_c$, because of the Thouless criterion Eq. (26) the collective excitation is gapless. However, as increasing T from T_c , the peak structure in $\operatorname{Im}\left[\Gamma_{z,z}\left(q,iv_n\to z+i\delta\right)\right]$ is gradually shifted to higher energy region, that suppresses \bar{C}_v and \bar{C}_R . The other finite temperature effect is included $n_B(z)$ in Eqs. (44) and (45), which describes the occupancy of the collective excitations with energy z. As increasing T, since the thermal excitations become remarkable and the collective mode with high energy $(z\lesssim T)$ starts to be occupied, leading the enhancement of \bar{C}_v and \bar{C}_R . Fig. 6 (b), (d) and (f) show $q^2\operatorname{Im}\left[\Gamma_{z,z}\left(q,iv_n\to z+i\delta\right)\right]n_B(z)$. From this figure, we find that the latter effect is more remarkable than the former in the weak-coupling regime near T_c . Thus \bar{C}_v and \bar{C}_R first increase with increasing T from T_c . Of course, in the high temperature limit, the effects of the interaction become negligible and \bar{C}_v and \bar{C}_R vanish as expected.

On the other hand, as shown in Fig. 7, in the strong-coupling regime, the change of the structure

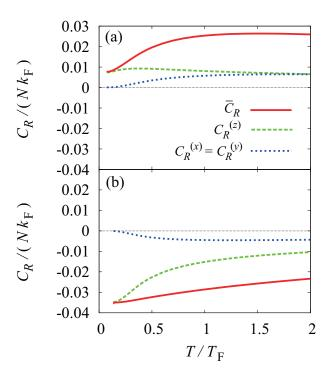


FIG. 5: (Color online) Temperature dependence of the *p*-wave contacts related to the effective range \bar{C}_R in Eq. (30), $C_R^{(z)}$ and $C_R^{(x)} = C_R^{(y)}$ in (a) the weak-coupling regime $(v_z k_{\rm F}^3)^{-1} = -20$ and in (b) the strong-coupling regime $(v_z k_{\rm F}^3)^{-1} = 20$. In this figure we take $(\delta v k_{\rm F}^3)^{-1} = 8$.

of Im $[\Gamma_{z,z}(q,i\nu_n \to z+i\delta)]$ is always dominant in the whole temperature regime. In other words, the thermally dissociation of the preformed Cooper pairs is the most crucial finite temperature effects in the BEC regime. Thus, \bar{C}_{ν} and \bar{C}_R monotonically decreases as decreasing the number of the molecular boson with increasing T.

In Fig. 5, we also plot $C_v^{(i)}$ and $C_R^{(i)}$. We find that the weaker-coupling components (i=x,y) are gradually enhanced with increasing T. When we simply consider the strong-coupling regime, the difference of the binding energy $\delta E_{\rm bind}$ between the stronger-coupling p_z -wave molecules and the weaker-coupling p_x and p_y -wave molecules is given by $\delta E_{\rm bind} = R/(m\delta v)$. In the low temperature regime where $T \ll \delta E_{\rm bind}$, since most of Fermi atoms form the p_z -wave pairs, $C_v^x = C_v^y$ and $C_R^x = C_R^y$ are negligibly small. However, as increasing T, the thermal transfer from the p_z -wave molecule to the p_x and p_y -wave molecule occurs. Then the difference between $C_v^{(z)}$ and $C_v^{(x)} = C_v^{(y)}$ (or $C_R^{(z)}$ and $C_R^{(x)} = C_R^{(y)}$) gradually becomes small, and eventually vanishes in the high temperature region where $T \gg \delta E_{\rm bind}$. Although this effects are clearly seen when the $\delta E_{\rm bind}$ is comparable to the Fermi energy, unfortunately, in 40 K Fermi gas $\delta E_{\rm bind}$ is much larger than the Fermi energy.

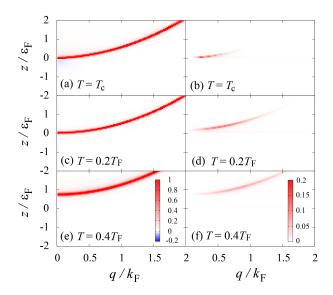


FIG. 6: (Color online) (a), (c), (e) calculated $\operatorname{Im}\left[\Gamma_{z,z}(\boldsymbol{q},i\nu_n\to z+i\delta)\right]$ and (b), (d), (f) $q^2n_{\rm B}(z)\operatorname{Im}\left[\Gamma_{z,z}(\boldsymbol{q},i\nu_n\to z+i\delta)\right]$ in the weak-coupling regime $(v_zk_{\rm F}^3)^{-1}=-20$. In this figure we take $\boldsymbol{q}=(0,0,q)$ and $(\delta vk_{\rm F}^3)^{-1}=8$

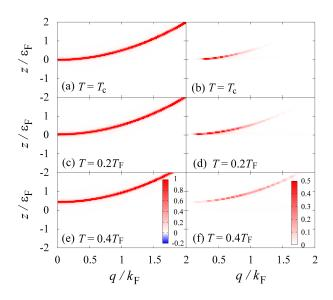


FIG. 7: (Color online) Same as Fig. 6 for the strong-coupling regime $(v_z k_F^3)^{-1} = 20$.

Thus it is difficult to observe this phenomenon, which essentially comes from the anisotropy of the p-wave interaction, in this system.

In Fig. 8, we compare \bar{C}_R with δ in Eq. (31) as a function of T. As mentioned above, δ comes from the center-of-mass (c.m) motion of the pair molecules. Indeed, in high temperature region since the pairs are easily excited to the states with finite c.m momentum q, δ becomes remarkable,

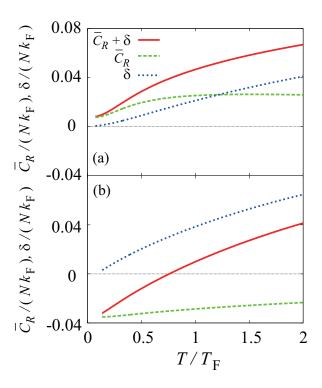


FIG. 8: (Color online) Comparison between the temperature dependence of the coefficient \bar{C}_R and δ of the sub-leading term of the asymptotic form of the momentum distribution in Eq. (31). In panel (a) and (b), the results in the weak-coupling regime $(v_z k_F^3)^{-1} = -20$ and the strong-coupling regime $(v_z k_F^3)^{-1} = 20$ are shown, respectively $[(\delta v k_F^3)^{-1} = 8]$.

and when $T \gtrsim T_{\rm F}$ the coefficient of the sub-leading term of $\bar{n}(p_x,p_y)$ is eventually dominated by δ , compared to \bar{C}_R . This results implies that in order to measure the p-wave contact \bar{C}_R , it is needed to sufficiently decrease the temperature $(T \simeq T_{\rm c})$ or $C_R^{(i)}$ should be directly estimated from the thermodynamic properties of the system.

V. COMPARISON WITH THE EXPERIMENTAL VALUE OF THE p-WAVE CONTACTS

Before showing the results in the trapped system, we first summarize our detailed numerical parameter setting in the calculations. Following Ref. [44], we take the total atomic number N = 36000 and the trap frequency $\omega = 440$ Hz. The scattering volume v_i is estimated from the formula

$$v_i = v_i^{\text{bg}} \left(1 - \frac{\Delta_i}{\delta B_i} \right) \tag{46}$$

where $\delta B_i = B - B_{\text{res}}^{(i)}$ ($B_{\text{res}}^{(i)}$ is the resonance field in the p_i -wave channel). For v_i^{bg} , Δ_i and $B_{\text{res}}^{(i)}$, we use the values in Ref. [33]. In the following, the results are shown as a function of δB_z . For

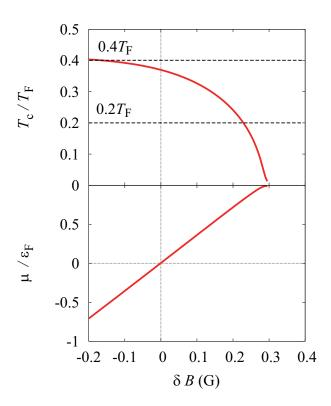


FIG. 9: (Color online) phase diagram of a p-wave interacting Fermi gas with a harmonic trap potential and chemical potential at the trap center on T_c , calculated within the local density approximation. As shown from this figure, at $T = 0.2T_F$ the superfluid transition occurs in the weak-coupling regime ($\delta B \simeq 0.275G$).

simplicity, we ignore the magnetic field dependence of the effective range. However, we mention that, in the region where the calculation is done, *R* changes only about 2 percent.

Figure 9 shows the phase diagram of a one-component Fermi gas with a p-wave interaction and the chemical potential at T_c calculated within the LDA. Although the validity of the LDA for T_c and μ , as well as the p-wave contacts is still unclear in the p-wave case, in the s-wave case, the experimental results on the Tan's contact is well-described within the LDA. In Ref. [44], it was mentioned that the experiment has been done at $T=0.2T_F$ and the system is in the normal phase. However, within the LDA, at $T=0.2T_F$, the superfluid transition occurs at $\delta B \simeq 0.275G$ in the weak-coupling regime.

In figure 10, we compare the calculated \bar{C}_{ν} and $\bar{C}_R + \delta$ with the experimental results. In addition to the result at the experimental temperature $T=0.2T_{\rm F}$, we also plot the results at $T=0.4T_{\rm F}$, in order to compare in the intermediate and the strong-coupling region. Experimentally, in the region where $\delta B < 0$, the *p*-wave molecules are unstable. Thus the *p*-wave contacts rapidly decrease around $\delta B = 0$ G. In our model, since the finite life time of the *p*-wave molecules does not

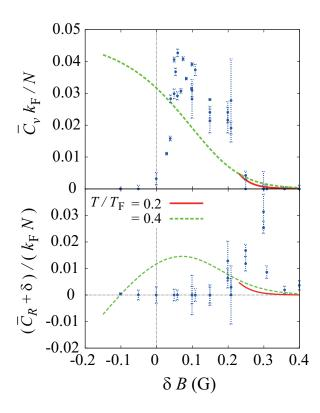


FIG. 10: (Color online) calculated \bar{C}_{ν} and $\bar{C}_{R} + \delta$ at $T = 0.2T_{F}$ (solid line) and $0.4T_{F}$ (dashed line) as a function of the external magnetic field. The filled square with the error bar shows experimental results from Ref. [44].

considered, even in this regime \bar{C}_{ν} and $\bar{C}_R + \delta$ have finite value. Our calculation describes the characteristic behavior of \bar{C}_{ν} and $\bar{C}_R + \delta$. For example, the increase of \bar{C}_{ν} as a function of δB and a peak structure appearing in δB dependence of $\bar{C}_R + \delta$. However, our results cannot qualitatively describe the experimental results. In Fig. 11, we also compare \bar{C}_R with δ in the trapped system. We find that even at $T = 0.4T_F$, the contribution from δ cannot be ignored in the strong-coupling regime.

Finally, we mention that the p-wave contacts explicitly depend on the atomic number N. Figure 12 shows the p-wave contacts as a function of δB for three different particle number. The N-dependence of \bar{C}_v and $\bar{C}_R + \delta$ originates from the fact that the p_i -wave interaction is essentially described by two parameters, i.e. $(v_i k_F^3)^{-1}$ and Rk_F . Experimentally v_i and R are tuned with varying the external magnetic field and the Fermi momentum k_F is determined from the total atomic number N. Thus, in order to fix both $(v_i k_F^3)^{-1}$ and Rk_F , we have to tune not only the external magnetic field and but also the atomic number. As a result, even when \bar{C}_v and $\bar{C}_R + \delta$ is renormalized by the atomic number, the value of these quantities as a function of the magnetic field still depends on the

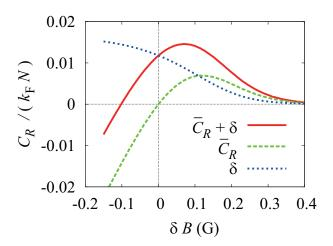


FIG. 11: (Color online) Comparison between \bar{C}_R and δ in 40 K Fermi gas with the harmonic trap potential at $T=0.4T_{\rm F}$.

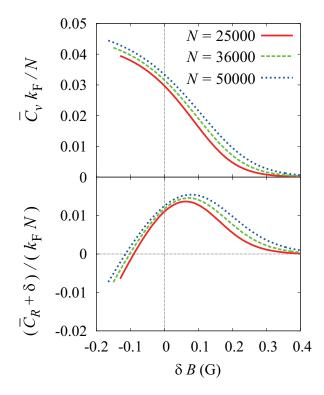


FIG. 12: (Color online) particle number dependence of calculated \bar{C}_{ν} and $\bar{C}_{R} + \delta$ at $T = 0.4T_{\rm F}$. We show the results for N = 25000, 36000 (experimental situation in Ref. [44]) and 50000.

atomic number. Thus, to precisely measure the p-wave contacts, one needs to do the measurement with fixing the atomic number in addition to tuning of the external magnetic field.

VI. SUMMARY

To summarize, including the effects of the p-wave pairing fluctuations within the NSR theory, we theoretically investigated strong-coupling and finite temperature effects on the p-wave contacts. We found that while the p-wave contact related to the scattering volume simply increases as increasing the interaction strength, one related to the effective range non-monotonically depends on the interaction strength and its sign changes in the intermediate regime. We clarified that this non-monotonic behavior originate from the competition between the increase of the cutoff momentum and the decrease of the coupling constant with increasing the effective range. We also investigate the temperature dependence of the p-wave contacts, as well as the contribution from the extra terms which is not related to the thermodynamic properties. We showed that in high temperature regime the sub-leading behavior of the large-momentum distribution is dominated by the extra terms. This results imply that in order to measure the p-wave contacts, one need to decrease the temperature near the superfluid transition temperature T_c or directly observe the thermodynamic quantities of the system.

By including the effects of the trap potential within the local density approximation, we directly compared our results with the recent experiment. Although in quantitative level, the experimental results can not be described by our model, we obtained similar magnetic field dependence of the *p*-wave contacts. We also mentioned that the *p*-wave contacts explicitly depends on the atomic number due to the fact that the *p*-wave interaction is characterized by two parameters. Thus we concluded that in order to precisely measure the *p*-wave contacts one needs not only to tune the external magnetic field but also to control the particle number of the system. In the current stage of cold atom physics, it is one of the most challenging issues to understand how the *p*-wave pairing fluctuations affects the many-body properties of the system. Since the *p*-wave contacts connect the microscopic properties with the thermodynamic properties, our results are useful for further understanding the physical properties in the *p*-wave interacting Fermi gas in the normal phase.

Acknowledgments

This work was supported by KiPAS project in Keio University. DI was supported by Grant-in-aid for Scientific Research from JSPS in Japan (No.JP16K17773). YO was supported by Grant-in-aid for Scientific Research from MEXT and JSPS in Japan (No.JP15H00840, No.JP15K00178,

No.JP16K05503).

- [1] C. Chin, R. Grimm, P. Julienne, and E. Tiesinga, Rev. Mod. Phys. 82, 1225, (2010).
- [2] E. Timmermans, K. Furuya, P. W. Milonni, and A. K. Kerman, Phys. Lett. A 285, 228 (2001).
- [3] D. M. Eagles, Phys. Rev. 186, 456 (1969).
- [4] A. J. Leggett, in Modern Trends in the Theory of Condensed Matter (Springer, Berlin, 1960).
- [5] P. Nozières, and S. Schmitt-Rink, J. Low Temp. Phys. **59**, 195 (1985).
- [6] C. A. R. Sa de Melo, M. Randeria, and J. R. Engelbrecht, Phys. Rev. Lett, 71, 3202 (1993).
- [7] Y. Ohashi and A. Griffin, Phys. Rev. Lett 89, 130402 (2002).
- [8] C. A. Regal, M. Greiner, and D. S. Jin, Phys. Rev. Lett. 92, 040403 (2004).
- [9] M. W. Zwierlein, C. A. Stan, C. H. Schunck, S. M. F. Raupach, A. J. Kerman, and W. Ketterle, Phys. Rev. Lett. 92, 120403 (2004).
- [10] J. T. Stewart, J. P. Gaebler, and D. S. Jin, Nature **454**, 744 (2008).
- [11] J. P. Gaebler, J. T. Stewart, T. E. Drake, D. S. Jin, A. Perali, P. Pieri, and G. C. Strinati, Nature Phys. 6, 569 (2010).
- [12] Y. Sagi, T. E. Drake, R. Paudel, R. Chapurin, and D. S. Jin, Phys. Rev. Lett. 114, 075301 (2015).
- [13] C. Sanner, E. J. Su, A. Keshet, W. Huang, J. Gillen, R. Gommers, and W. Ketterle, Phys. Rev. Lett. 106, 010402 (2011).
- [14] S. Nascimbène, N. Navon, K. J. Jiang, F. Chevy and C. Salomon, Nature 463, 1057 (2010).
- [15] N. Navon, S. Nascimbène, F. Chevy, and C. Salomon, Science 328, 729 (2010).
- [16] M. J. H. Ku, A. T. Sommer, L. W. Cheuk, and M. W. Zwierlein, Science 335, 563 (2012).
- [17] M. Horikoshi, M. Koashi, H. Tajima, Y. Ohashi, and M. Kuwata-Gonokami, Phys. Rev. X 7, 041004 (2017).
- [18] Y. Ohashi, and A. Griffin, Phys. Rev. A 67, 063612 (2003).
- [19] H. Hu, X. J. Liu, and P. D. Drummond, Phys. Rev. A 73, 023617 (2006).
- [20] R. Haussmann, W. Rantner, S. Cerrito, and W. Zwerger, Phys. Rev. A 75, 023610 (2007).
- [21] N. Fukushima, Y. Ohashi, E. Taylor, and A. Griffin, Phys. Rev. A 75, 033609 (2007).
- [22] H. Hu, X. J. Liu, and P. D. Drummond, Phys. Rev. A 77, 061605 (2008).
- [23] S. Tsuchiya, R. Watanabe, and Y. Ohashi, Phys. Rev. A **80**, 033613 (2009).
- [24] Q. Chen, and K. Levin, Phys. Rev. Lett. **102**, 190402 (2009).

- [25] H. Hu, X.-J. Liu, P. D. Drummond, and H. Dong, Phys. Rev. Lett. 104, 240407 (2010).
- [26] S. Tsuchiya, R. Watanabe, and Y. Ohashi, Phys. Rev. A 84, 043647 (2011).
- [27] A. Perali, F. Palestini, P. Pieri, G. C. Strinati, J. T. Stewart, J. P. Gaebler, T. E. Drake, and D. S. Jin, Phys. Rev. Lett. 106, 060402 (2011).
- [28] T. Kashimura, R. Watanabe, and Y. Ohashi, Phys. Rev. A 86, 043622 (2012).
- [29] H. Tajima, T. Kashimura, R. Hanai, R. Watanabe, and Y. Ohashi, Phys. Rev. A 89, 033617 (2014)
- [30] P. van Wyk, H. Tajima, R. Hanai, Y. Ohashi, Phys. Rev. A 93, 013621 (2016).
- [31] C. A. Regal, C. Ticknor, J. L. Bohn, and D. S. Jin, Phys. Rev. Lett. 90, 053201 (2003).
- [32] C. A. Regal, C. Ticknor, J. L. Bohn, and D. S. Jin, Nature (London) 424, 47 (2003).
- [33] C. Ticknor, C. A. Regal, D. S. Jin, and J. L. Bohn, Phys. Rev. A 69, 042712 (2004).
- [34] J. Zhang, E. G. M. van Kempen, T. Bourdel, L. Khaykovich, J. Cubizolles, F. Chevy, M. Teichmann, L. Tarruell, S. J. J. M. F. Kokkelmans, and C. Salomon, Phys. Rev. A 70, 030702(R) (2004).
- [35] C. H. Schunck, M. W. Zwierlein, C. A. Stan, S. M. F. Raupach, W. Ketterle, A. Simoni, E. Tiesinga, C. J. Williams, and P. S. Julienne, Phys. Rev. A 71, 045601 (2005).
- [36] K. Günter, T. Stöferle, H. Moritz, M. Köhl, and T. Esslinger, Phys. Rev. Lett. 95, 230401 (2005).
- [37] J. P. Gaebler, J. T. Stewart, J. L. Bohn, and D. S. Jin, Phys. Rev. Lett. 98, 200403 (2007).
- [38] Y. Inada, M. Horikoshi, S. Nakajima, M. Kuwata-Gonokami, M. Ueda, and T. Mukaiyama, Phys. Rev. Lett. **101**, 100401 (2008).
- [39] J. Fuchs, C. Ticknor, P. Dyke, G. Veeravalli, E. Kuhnle, W. Rowlands, P. Hannaford, and C. J. Vale, Phys. Rev. A 77, 053616 (2008).
- [40] T. Nakasuji, J. Yoshida, and T. Mukaiyama, Phys. Rev. A 88, 012710 (2013).
- [41] R. A. W. Maier, C. Marzok, and C. Zimmermann, and Ph. W. Courteille, Phys. Rev. A 81, 064701 (2010).
- [42] M. Jona-Lasinio, L. Pricoupenko, and Y. Castin, Phys. Rev. A 77, 043611 (2008).
- [43] J. Levinsen, N. R. Cooper, and V. Gurarie, Phys. Rev. A 78, 063616 (2008).
- [44] C. Luciuk, S. Trotzky, S. Smale, Z. Yu, S. Zhang, and J. H. Thywissen, Nature Phys. 12, 599 (2016).
- [45] S. Tan, Ann. Phys. **323**, 2952 (2008).
- [46] S. Tan, Ann. Phys. 323, 2971 (2008).
- [47] S. Tan, Ann. Phys. 323, 2987 (2008).
- [48] S. Zhang and A. J. Leggett, Phys. Rev. A 79, 023601 (2009).
- [49] E. D. Kuhnle, S. Hoinka, P. Dyke, H. Hu, P. Hannaford and C. J. Vale, Phys. Rev. Lett. 106, 170402

- (2011).
- [50] F. Palestini, A. Perali, P. Pieri and G. C. Strinati, Phys. Rev. A 82, 021605 (2010).
- [51] W. Schneider and M. Randeria, Phys. Rev. A 81, 021601 (2010).
- [52] J. T. Stewart, J. P. Gaebler, T. E. Drake and D. S. Jin, Phys. Rev. Lett. 104, 235301 (2010).
- [53] F. Werner and Y. Castin, Phys. Rev. A 86, 013626 (2012).
- [54] Y. Sagi, T. E. Drake, R. Paudel and D. S. Jin, Phys. Rev. Lett. 109, 220402 (2012).
- [55] S. Hoinka, M. Lingham, K. Fenech, H. Hu, C. J. Vale, J. E. Drut, and S. Gandolfi, Phys. Rev. Lett. 110, 055305 (2013).
- [56] Z. Yu, J. H. Thywissen, and S. Z. Zhang, Phys. Rev. Lett. 115, 135304 (2015).
- [57] S. M. Yoshida and M. Ueda, Phys. Rev. Lett. **115**, 135303 (2015).
- [58] S. M. Yoshida and M. Ueda, Phys. Rev. A 94, 033611 (2016).
- [59] M. Y. He, S. L. Zhang, H. M. Chan, and Q. Zhou, Phys. Rev. Lett. 116, 045301 (2016).
- [60] S. L. Zhang, M. Y. He, and Q. Zhou, Phys. Rev. A 95, 062702 (2017)
- [61] S. G. Peng, X. Liu, H. Hu, Phys. Rev. A **94**, 063651 (2016)
- [62] Y. Ohashi, Phys. Rev. Lett. 94, 050403 (2005).
- [63] D. Inotani, P. van Wyk, and Y. Ohashi, J. Phys. Soc. Jpn. 85, 123301 (2016).
- [64] D. Inotani, P. van Wyk, and Y. Ohashi, J. Phys. Soc. Jpn. 86, 024302 (2017)
- [65] D. Inotani, P. van Wyk, and Y. Ohashi, J. Phys. Soc. Jpn. 86, 044301, (2017)
- [66] C. Pethick and H. Smith, *Bose-Einstein Condensation in Dilute Gases* (Cambridge University Press, Cambridge, United Kingdom, 2002).
- [67] V. Gurarie, L. Radzihovsky, and A. V. Andreev, Phys. Rev. Lett. 94, 230403 (2005).
- [68] V. Gurarie, L. Radzihovsky, Ann. Phys. 322, 2 (2007).
- [69] D. Inotani, R. Watanabe, M. Sigrist, Y. Ohashi, Phys. Rev. A. 85, 053628 (2012).
- [70] D. Inotani, and Y. Ohashi, Phys. Rev. A 92, 063638 (2015).
- [71] M. Iskin and C. A. R. Sá de Melo, Phys. Rev B **72**, 224513 (2005).
- [72] M. Iskin and C. A. R. Sá de Melo, Phys. Rev. Lett. 96, 040402 (2006).
- [73] C.-H. Cheng and S.-K. Yip, Phys. Rev. Lett. 95, 070404 (2005), Phys. Rev. B 73, 064517 (2006).