For citation: Kamal Sehairi, Fatima Chouireb, Jean Meunier, "Comparative study of motion detection methods for video surveillance systems," *J. Electron. Imaging* **26**(2), 023025 (2017), doi: 10.1117/1.JEI.26.2.023025.

Comparative study of motion detection methods for video surveillance systems

Kamal Sehairi,^a Chouireb Fatima,^a Jean Meunier,^b

^a University of Laghouat Amar Telidji, TSS Laboratory, Laghouat, Algeria 03000

^b University of Montreal, Department of Computer Science and Operations Research, Montreal, Canada

Abstract. The objective of this study is to compare several change detection methods for a mono static camera and identify the best method for different complex environments and backgrounds in indoor and outdoor scenes. To this end, we used the CDnet video dataset^{*} as a benchmark that consists of many challenging problems, ranging from basic simple scenes to complex scenes affected by bad weather and dynamic backgrounds. Twelve change detection methods, ranging from simple temporal differencing to more sophisticated methods, were tested and several performance metrics were used to precisely evaluate the results. Because most of the considered methods have not previously been evaluated on this recent large scale dataset, this work compares these methods to fill a lack in the literature, and thus this evaluation joins as complementary compared with the previous comparative evaluations. Our experimental results show that there is no perfect method for all challenging cases; each method performs well in certain cases and fails in others. However, this study enables the user to identify the most suitable method for his or her needs.

Keywords: motion detection, background modeling, object detection, video surveillance.

Address all correspondence to: Kamal Sehairi, University of Laghouat Amar Telidji, TSS Laboratory, Laghouat, Algeria 03000; Tel: +213 661-931-582; E-mail: k.sehairi@lagh-univ.dz; sehairikamel@yahoo.fr

1 Introduction

Motion detection, which is the fundamental step in video surveillance, aims to detect regions corresponding to moving objects. The resultant information often forms the basis for higher-level operations that require well-segmented results, such as object classification and action or activity recognition. However, motion detection suffers from problems caused by source noise, complex backgrounds, variations in scene illumination, and the shadows of static and moving objects. Various methods have been proposed to overcome these problems by retaining only the moving object of interest. These methods are classified¹⁻³ into three major categories: background subtraction,^{4,5} temporal differencing,^{6,7} and optical flow^{8,9}. Temporal differencing is highly

^{*} www.ChangeDetection.net

adaptive to dynamic environments; however, it generally exhibits poor performance in extracting all relevant feature pixels. Therefore, techniques such as morphological operations and hole filling are applied to effectively extract the shape of a moving object. Background subtraction provides the most complete feature data, but is extremely sensitive to dynamic scene changes due to lighting and extraneous events. Several background modelling methods have been proposed to overcome these problems. Bouwmans¹⁰ classified these advanced methods into seven categories: basic background modelling^{11,12,13}, statistical background modelling^{10,14-16}, fuzzy background modelling^{17,18}, background clustering^{19,20}, neural network background modelling²¹⁻²⁴, wavelet background modelling^{25,26}, and background estimation^{27,28,29}. Furthermore, Goyette et al.³⁰ categorized background modelling techniques into six families: basic³¹⁻³⁴, parametric^{14,15,19,35-37}, non-parametric and data-driven^{16,38-41}, matrix decomposition⁴²⁻⁴⁵, motion segmentation⁴⁶⁻⁴⁸ and machine learning^{21,22,49-52}. Sobral and Vacavant¹² adopted a similar categorization for motion detection methods: basic (frame difference, mean and variance over time)^{18,54-57}, statistical^{14,15,58-60}, fuzzy^{17,18,61-63}, neural and neuro-fuzzy^{21,22,64,65} and other models (PCA⁴², Vumeter⁶⁶). Optical flow can be used to detect independently moving objects even in the presence of camera motion. However, most optical flow methods are computationally complex and cannot be applied to full-frame video streams in real time without specialized hardware¹³. Recent categories have emerged in the last few years such as: advanced non parametric modelling (Vibe³⁹, PBAS⁴⁰, Vibe+⁶⁸), background modelling by decomposition into matrices⁶⁹⁻ 74 , background modelling by decomposition into tensors $^{75-77}$.

2 Related works

2.1 Survey papers

Several surveys on motion detection methods have been presented in the last decade, the authors tried to detail the algorithms used, categorize them and explain their different steps such as postprocessing, initialization, background modelling and foreground generation. Bouwmans⁷⁸ presented the most complete survey of traditional and recent methods for foreground detection with more than 300 references, these methods were categorized by the mathematical approach used. In addition, the author explored the different datasets available, existing background subtraction libraries and codes. Elhabian et al.⁷⁹ provided a detailed explanation of different background modelling methods. Specifically, they explained how models can be updated and initialized, and explored ways to measure and evaluate their performance. Morris et al.⁸⁰ reviewed three pixel-wise subtraction techniques and compared their capabilities in seven points, resource utilization, computational speed, robustness to noise, precision of the output (no numerical results were provided), complexity of the environment, level of autonomy and scalability. Bouwmans⁸¹ in another work presented a review paper in which he classifies the different improvement techniques made to principal component analysis method (Eigen Backgrounds) and compared these techniques with Gaussian detection methods and kernel density estimation using Wallflower datasets. Cuevas et al.⁸² presented a state of the art of different techniques for detecting stationary foreground objects e.g abandoned luggage, people remaining temporarily static or objects removed from the background, the authors addressed the main challenges in this field with different datasets available for testing these methods. Bux et.al⁸³ gave a complete survey on human activity recognition (HAR), providing the state of the art of foreground segmentation, feature extraction and activity recognition, which constitute the

different phases of HAR systems, in foreground segmentation phase, the authors first categorized all methods to background construction-based segmentation for static cameras, and foreground extraction-based segmentation for moving cameras, they detailed the different steps of background construction (Initialization, maintenance and foreground detection) and classified these methods into five models, basic, statistical, fuzzy, neural network and others. Cristani *et al.*⁸⁴ presented a comprehensive review of background subtraction techniques for mono and multi-sensor surveillance systems, that considers different kind of sensors (visible, infrared and audio). The authors presented a different taxonomy, classifying motion detection methods into three categories: per-pixel, per-region, per-frame processing, and from each category emerges sub-categories. The authors propose solutions for different challenging situations (adopted from the Wallflower dataset⁸⁵) using the fusion of multi-sensors.

2.2 comparative papers

In recent years, many studies have also attempted to compare different motion detection methods. The aim of these studies is to define the accuracy, the speed, memory requirements and capabilities to handle several situations. For this purpose, different challenging datasets have been developed in order to give a fair benchmark for all methods. Table 1 summarizes some previous comparison studies, the evaluated methods, datasets and performance metrics used for each comparison.

Comparative studies	Tested methods	Datasets used	Metrics used
Toyama <i>et al</i> . ⁸⁶	Frame difference ⁸⁶ mean + threshold ⁸⁶ Mean + covariance (Running Gaussian Average) ¹⁴ Mixture of Gaussians ¹⁵ Normalized block correlation ⁸⁷ Temporal derivative (MinMax) ⁸⁸	Wallflower dataset ⁸⁵	False negative (FN) False positive (FP)

Table 1 Comparison studies on motion detection methods

	Devesion desision ⁸⁹		
	Bayesian decision ⁸⁹		
	Subspace learning-principle component		
	analysis(Eigen-Backgrounds) ⁴²		
	Linear predictive filter ⁸⁶		
D: 1:4	Wallflower method ⁸⁶	,	.
Picardi ⁴	Running Gaussian average ¹⁴	/	Limited accuracy (<i>L</i>)
	Temporal median filter ^{90,91}		Intermediate
	Mixture of Gaussians ¹⁵		accuracy (<i>M</i>)
	Kernel density estimation $(KDE)^{16}$		High accuracy (H)
	Sequential kernel density approximation ⁹²		
	Subspace learning-principle component		
	analysis(Eigen-Backgrounds) ⁸⁵		
	Co-occurrence of image variations ⁹³		
Cheung et al. ⁹⁴	Frame differencing ^{86,94}	KOGS/-IAKS	Recall
	Temporal median filter ^{90,91}	Universitaet	Precision
	Linear predictive filter ⁸⁶	Karlsruhe dataset ⁹⁶	
	Kernel density estimation(KDE) ¹⁶		
	Approximated median filter ⁹⁴		
	Kalman filter ⁹⁵		
	Mixture of Gaussians ¹⁵		
Benezeth et al. ⁹⁷	Temporal median filter (basic motion	Synthetic videos	Recall
	detection) ^{90,91}	Semi-synthetic	Precision
	Running Gaussian average (one Gaussian) ¹⁴	videos and VSSN	
	Minimum, maximum and maximum Inter-	2006 dataset ⁹⁸	
	frame difference (MinMax) ⁸⁸	IBM dataset ⁹⁹	
	Mixture of Gaussians ¹⁵		
	Kernel density estimation (KDE) ¹⁶		
	Codebook ¹⁹		
	Subspace learning-principle component		
10	analysis (Eigen-Backgrounds) ⁸⁹	0.5	
Bouwmans ¹⁰	Mixture of Gaussians (MoG) ¹⁵	Wallflower dataset ⁸⁵	False negative (FN)
	Mixture of Gaussians with particle swarm		False positive (FP)
	optimization (MoG-PSO) ¹⁰⁰		
	Improved MoG ¹⁰¹		
	MoG with MRF ¹⁰²		
	MoG improved HLS color space ¹⁰³		
	Spatial-Time adaptive per pixel mixture of		
	Gaussian (S-TAP-MoG) ¹⁰⁴		
	Adaptive spatio-temporal neighborhood analysis		
	(ASTNA) ¹⁰⁵		
	Subspace learning-principle component		
	analysis (Eigen-Backgrounds) ⁴²		
	Subspace learning independent component		
	analysis (SL-ICA) ¹⁰⁶		
	Subspace learning incremental non-negative		
	matrix factorization (SL-INMF) ¹⁰⁷		
	Subspace learning using incremental rank-		
100	tensor (SL-IRT) ¹⁰⁸		
Goyette <i>et al.</i> ¹⁰⁹	Euclidean distance ⁹⁷	CDnet 2012	Recall
	Mahalanobis distance ⁹⁷	dataset ¹¹⁵	Specificity
	Local-self similarity ¹¹⁰		False Positive Rate
	Mixture of Gaussians (MoG) ¹⁵		False Negative Rate
	Mixture of Gaussians (MoG)		
	GMM KaewTraKulPong ⁵⁸		Percentage of wrong
	GMM KaewTraKulPong ⁵⁸ GMM Zivkovic ⁶⁰		Percentage of wrong classifications
	GMM KaewTraKulPong ⁵⁸		

	30		
Wang et al. ¹¹⁶	ViBe ³⁹ Kernel density estimation(KDE) ¹⁶ KDE Nonaka <i>et al.</i> ¹¹² KDE Yoshinaga <i>et al.</i> ¹¹³ Self-organized Background Subtraction (SOBS) ²¹ Spatially coherent self-organized background subtraction (SC-SOBS) ²² Chebyshev probability ²⁸ ViBe+ ⁶⁶ Probabilistic super-pixel Markov random fields (PSP-MRF) ¹¹⁴ Pixel-based adaptive segmenter (PBAS) ⁴⁰ Euclidean distance ⁹⁷ Mahalanobis distance ⁹⁷ Multiscale spatio-temp BG Model ¹¹⁷ GMM Zivkovic ⁶⁰ CP3-online ¹¹⁸	CDnet 2014 dataset ⁷⁶	Recall Specificity False Positive Rate False Negative Rate Percentage of wrong
	Mixture of Gaussians (MoG) ¹⁵ Kernel density estimation(KDE) ¹⁶ Spatially coherent self-organized background subtraction (SC-SOBS) ²² K-nearest neighbor method (KNN) ^{60,119} Fast self-tuning BS ¹²⁰ Spectral-360 ¹²¹ Weightless neural networks (CwisarDH) ^{51,122} Majority Vote-all ¹¹⁶ Self-balanced local sensitivity (SuBSENSE) ¹²³ Flux tensor with split Gaussian models (FTSG) ¹²⁴ Majority Vote-3 ¹¹⁶		classifications Precision F-measure
Jodoin <i>et al.</i> ¹²⁶	Euclidean distance ⁹⁷ Mahalanobis distance ⁹⁷ Mixture of Gaussians (MoG) ¹⁵ GMM Zivkovic ⁶⁰ GMM KaewTraKulPong ⁵⁸ GMM RECTGAUSS-Tex ¹¹¹ Kernel density estimation (KDE) ¹⁶ KDE Nonaka <i>et al.</i> ¹¹² KDE Yoshinaga <i>et al.</i> ¹¹³ Self-organized background subtraction (SOBS) ²¹ Spatially coherent self-organized background subtraction (SC-SOBS) ²² K-nearest neighbor method (KNN) ¹¹⁹ Spectral-360 ¹²¹ Flux tensor with split Gaussian models (FTSG) ¹²⁴ Pixel-based adaptive segmenter (PBAS) ⁴⁰ Probabilistic super-pixel Markov random fields (PSP-MRF) ¹¹⁴ Splitting Gaussian mixture model (SGMM) ¹²⁷ Splitting over-dominating modes GMM (SGMM-SOD) ¹²⁸ Dirichlet process GMM (DPGMM) ¹²⁹	CDnet 2012 dataset ¹¹⁵	False Positive Rate False Negative Rate Percentage of wrong classifications

	Povocion multi lovor ³⁶		
	Bayesian multi-layer ³⁶		
	Histogram over time ¹³		
120	Local-self similarity ¹¹⁰		
Bianco <i>et al.</i> ¹³⁰	IUTIS-1 ¹³⁰	CDnet 2014	Recall
	IUTIS-2 ¹³⁰	dataset ¹²⁵	Specificity
	IUTIS-3 ¹³⁰		False Positive Rate
	Flux tensor with split Gaussian models		False Negative Rate
	(FTSG) ¹²⁴		Percentage of wrong
	Self-balanced local sensitivity (SuBSENSE) ¹²³		classifications
	Weightless neural networks (CwisarDH) ^{51,122}		Precision
	Spectral-360 ¹²¹		F-measure
	fast self-tuning BS ¹²⁰		1 mousure
	K-nearest neighbor method (KNN) ¹¹⁹		
	Kernel density estimation(KDE) ¹⁶		
	Spatially coherent self-organized background		
	subtraction (SC-SOBS) ²²		
	Euclidean distance ⁹⁷		
	Mahalanobis distance ⁹⁷		
	Multiscale spatio-temp BG model ¹¹⁷ CP3-online ¹¹⁸		
	Mixture of Gaussians $(MoG)^{15}$		
	GMM Zivkovic ⁶⁰		
	Fuzzy spatial coherence-based SOBS ⁶⁵		
	Region-based mixture of Gaussians		
	$(RMoG)^{131}$		
Xu et al^{132}	Mixture of Gaussians (MoG) ¹⁵	CDnet 2014	Recall
	Kernel density estimation(KDE) ¹⁶	dataset ¹²⁵	Specificity
	Codebook ¹⁹	Video dataset	False Positive Rate
	Self-organized background subtraction	proposed in Wen et	False Negative Rate
	(SOBS) ²¹	al. ¹³⁵	Percentage of wrong
	ViBe ³⁹		classifications
			Precision
	Pixel-based adaptive segmenter (PBAS) 40		F-measure
	GMM Zivkovic ⁶⁰ (adaptive GMM)		1°-measure
	sample consensus (SACON) ^{133,134}		

The table above shows more than 60 motion detection methods that were tested on 8 datasets. Other datasets exist like: CMU^{†136}, UCSD^{‡137}, BMC^{§138}, SCOVIS¹³⁹, MarDCT^{**140}, moreover, new datasets were introduced with depth camera such as: Kinect database^{††141} and RGB-D object detection dataset^{‡‡142}. We can also find more specialized video datasets such as

[†] http://www.cs.cmu.edu/~yaser/#software

^{*} http://www.svcl.ucsd.edu/projects/background_subtraction/ucsdbgsub_dataset.htm

[§] http://bmc.iut-auvergne.com/
^{**} http://www.dis.uniroma1.it/~labrococo/MAR/index.htm

^{††} https://imatge.upc.edu/web/resources/kinect-database-foreground-segmentation

^{‡‡} http://eis.bristol.ac.uk/~mc13306/

Fish4knowledge^{§§143} for underwater fish detection and tracking. Other comparative studies can be found in¹⁴⁴⁻¹⁴⁸.

Owing to the importance of the motion detection step, it is necessary to examine other motion detection methods that have not been evaluated thus far. In particular, various simple modifications to original methods (pre-processing, thresholding, filtering, etc.) can lead to different results.

The objective of this study is to evaluate and compare different motion detection methods and identify the best method for different situations using a challenging complete dataset. To this end, we tested the following methods: temporal differencing (frame difference)^{86,149,150}, threeframe difference (3FD)¹⁵¹⁻¹⁵³, adaptive background (average filter)^{90,154,155}, forgetting morphological temporal gradient $(FMTG)^{156}$, $\Sigma\Delta$ Background estimation^{157,158}, spatio-temporal Markov field¹⁵⁹⁻¹⁶¹, running Gaussian average (RGA)^{14,162,163}, mixture of Gaussians (MoG)^{15,59,164}, spatio-temporal entropy image (STEI)^{165,166}, difference-based spatio-temporal entropy image (DSTEI)^{166,167}, eigen-background (Eig-Bg)^{42,168,169} and simplified self-organized map (Simp-SOBS)²⁴ methods. Many of these methods (3FD, $\Sigma\Delta$, FMTG, STEI, DSTEI, Simp-SOBS) have not been previously evaluated on challenging dataset, to this end, we used the CDnet2012^{30,115} and CDnet2014¹²⁵ datasets, and compared them with the well-known and classical algorithm of motion detection in the literature (RGA, MoG and Eig-Bg). The CDnet2014^{***} comprises a total of 53 videos of indoor and outdoor scenes with more than 159000 images. Each scene represents different moving objects, such as boats, cars, trucks, cyclists and pedestrians, captured in different scenarios (baseline, shadow, intermittent object motion) as well as under challenging conditions (bad weather, camera jitter, dynamic

^{§§} http://groups.inf.ed.ac.uk/f4k/index.html

^{****} http://wordpress-jodoin.dmi.usherb.ca/dataset2014/

background and thermal). For each video, a ground truth is provided to allow precise and unified comparison of the change detection methods. Furthermore, the following seven metrics were used for evaluation: recall, specificity, false positive rate, false negative rate, percentage of wrong classification, precision and F-measure.

The remainder of this paper is organized as follows. Section 3 reviews the motion detection algorithms used in this study (frame difference techniques, background modelling techniques and energy-based methods). Section 4 provides a detailed explanation of the evaluation metrics used to score and evaluate the above-mentioned methods. Section 5 presents and discusses the results for different categories. Finally, Section 6 concludes the paper.

3 Motion Detection Methods

Motion detection by a fixed camera poses a major challenge for video surveillance systems in terms of extracting the shape of moving objects. This is due to several problems related to the monitored environment, such as complex backgrounds (e.g. tree leaf movement), weather conditions (e.g. snow or rain) and variations in illumination, as well as the characteristics of the moving object itself, such as the similarity of its color to the background color, its size and its distance from the camera. Therefore, in recent years, several methods have been developed to overcome these problems. This section reviews the motion detection algorithms used in this comparative study.

3.1 Frame Difference (Temporal Differencing)

The frame difference method is the simplest method for detecting temporal changes in intensity in video frames. In a grey-level image, for each pixel with coordinates (x, y) in frame I_{t-1} , we

compute the absolute difference with its corresponding coordinates in the next frame I_t as follows:

$$\zeta(x, y) = |I_t(x, y) - I_{t-1}(x, y)|$$
(1)

For an RGB color image, we can compute this difference by various means, such as Manhattan distance (2), Euclidean distance (3), or Chebyshev distance (4) ^{97,170-173}

$$\zeta(\mathbf{x},\mathbf{y}) = \left| \mathbf{I}_{t}^{R}(\mathbf{x},\mathbf{y}) - \mathbf{I}_{t-1}^{R}(\mathbf{x},\mathbf{y}) \right| + \left| \mathbf{I}_{t}^{G}(\mathbf{x},\mathbf{y}) - \mathbf{I}_{t-1}^{G}(\mathbf{x},\mathbf{y}) \right| + \left| \mathbf{I}_{t}^{B}(\mathbf{x},\mathbf{y}) - \mathbf{I}_{t-1}^{B}(\mathbf{x},\mathbf{y}) \right|$$
(2)

$$\zeta(\mathbf{x},\mathbf{y}) = \sqrt{\left(I_{t}^{R}(\mathbf{x},\mathbf{y}) - I_{t-1}^{R}(\mathbf{x},\mathbf{y})\right)^{2} + \left(I_{t}^{G}(\mathbf{x},\mathbf{y}) - I_{t-1}^{G}(\mathbf{x},\mathbf{y})\right)^{2} + \left(I_{t}^{B}(\mathbf{x},\mathbf{y}) - I_{t-1}^{B}(\mathbf{x},\mathbf{y})\right)^{2}}$$
(3)

$$\zeta(\mathbf{x},\mathbf{y}) = \max\left\{ \left| \mathbf{I}_{t}^{R}(\mathbf{x},\mathbf{y}) - \mathbf{I}_{t-1}^{R}(\mathbf{x},\mathbf{y}) \right|, \left| \mathbf{I}_{t}^{G}(\mathbf{x},\mathbf{y}) - \mathbf{I}_{t-1}^{G}(\mathbf{x},\mathbf{y}) \right|, \left| \mathbf{I}_{t}^{B}(\mathbf{x},\mathbf{y}) - \mathbf{I}_{t-1}^{B}(\mathbf{x},\mathbf{y}) \right| \right\}$$
(4)

where $I_t^C(x,y)$ represents the pixel value in the *C* channel.

In spite of its simplicity, this method offers the following advantages. It exhibits good performance in dynamic environments (e.g. during sunrise or under cloud cover) and works well at the standard video frame rate. In addition, the algorithm is easy to implement, with relatively low design complexity, and can be executed effectively when applied to a real-time system¹⁷⁴.

3.2 Three-frame Difference

The three-frame difference¹⁵¹ method is based on the temporal differencing method. Two frame difference operations given by (5) and (6) are performed; then, the results are thresholded using (7) and combined using (8), i.e. the AND logical operator (or the minimum) (see Fig. 1).

$$\zeta_{I}(x,y) = |I_{t}(x,y) - I_{t-1}(x,y)|$$
(5)

$$\zeta_{2}(\mathbf{x},\mathbf{y}) = \left| \mathbf{I}_{t}(\mathbf{x},\mathbf{y}) - \mathbf{I}_{t+1}(\mathbf{x},\mathbf{y}) \right|$$
(6)

$$\psi_t(x,y) = \begin{cases} 0 & \text{if } \zeta_t(x,y) < Th_t \text{ background} \\ 1 & \text{otherwise foreground} \end{cases}$$
(7)

$$\zeta_t(x,y) = Min(\psi_1(x,y),\psi_2(x,y))$$
(8)

This method is robust to noise and provides good detection results for slow moving objects.

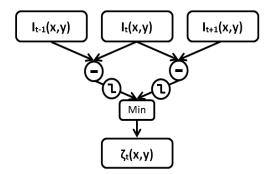


Fig. 1. Three-frame difference method

3.3 Adaptive Background Subtraction (Running Average Filter)

The concept underlying this method is to compute the average of the previous N frames to model the background, to update the first background image by considering new static objects in the scene. The background image is obtained as in Ref.¹⁵⁵, where τ is the time required to acquire Nimages.

$$B(x, y) = \frac{1}{\tau} \sum_{t=1}^{\tau} I_t(x, y)$$
(9)

From (9), this method consumes a significant amount of memory, which causes problems for real-time implementation in particular. To overcome these problems, it is better to compute the background recursively (Fig. 2) as follows:

$$B_{t+1}(x, y) = (1 - \alpha) B_t(x, y) + \alpha I_t(x, y)$$
(10)

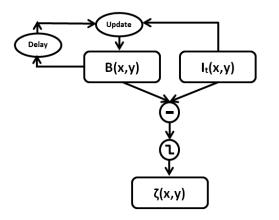


Fig. 2. Adaptive background detection

where $\alpha \in [0,1]$ is a time constant that specifies how fast new information supplants old observations. The larger the value of α , the higher the rate at which the background frame is updated with new changes in the scene. However, α cannot be too large, because it may cause artificial 'tails' behind moving objects¹⁵⁴. In fact, to prevent tail formation, α must be fixed according to the observed scene, the size and speed of the moving objects, and the distance of these objects from the camera. Furthermore, the problem of continuous movement of small background objects, especially in outdoor scenes (e.g. fluttering flags and swaying tree branches), can be addressed by segmenting such objects with the moving objects.

3.4 Forgetting Morphological Temporal Gradient

In this method, which was first introduced by Richefeu *et al.*¹⁵⁶, the difference between temporal dilation and temporal erosion defines the change, given by

$$\delta_{\tau}\left(I_{t}(x,y)\right) = \max_{z \in \tau} \left\{I_{t+z}(x,y)\right\}$$
(11)

$$\mathcal{E}_{\tau}\left(I_{t}(x,y)\right) = \min_{z \in \tau}\left\{I_{t+z}\left(x,y\right)\right\}$$
(12)

where $\tau = [t_1, t_2]$ is the temporal structuring element.

In order to reduce not only the memory consumption linked to the use of the temporal structuring element but also the sensitivity of this method to large sudden variations, the authors used a running average filter to recursively estimate the values of the temporal erosion and dilation. Thus, (11) and (12) respectively become

$$M_{t}(x, y) = \alpha I_{t}(x, y) + (1 - \alpha) \max \{ I_{t}(x, y), M_{t-1}(x, y) \}$$
(13)

$$m_{t}(x, y) = \alpha I_{t}(x, y) + (1 - \alpha) \min \{I_{t}(x, y), m_{t-1}(x, y)\}$$
(14)

where $M_t(x,y)$, $m_t(x,y)$ denote the forgetting temporal dilation and the forgetting temporal erosion, respectively.

The forgetting morphological temporal gradient is given by

$$\Gamma_{t}(x, y) = M_{t}(x, y) - m_{t}(x, y)$$
(15)

Further, the authors tried to combine this method with the $\Sigma\Delta$ filter to improve the results and automatically define the time constant α .

3.5 $\Sigma\Delta$ Background Estimation

Proposed by Manzanera *et al.*¹⁵⁷, this method is based on the non-linear $\Sigma\Delta$ filter used in electronics applications for analogue-to-digital conversion. The principle of this algorithm is to estimate two values, namely the current background image M_t and the time-variance image V_t, using an iterative process to increment or decrement these values. The algorithm is executed in four steps¹⁵⁸:

(1) Computation of
$$\Sigma\Delta$$
 mean

$$M_{0}(x, y) = I_{0}(x, y)$$

$$M_{t}(x, y) = M_{t-1}(x, y) + \operatorname{sgn}(I_{t}(x, y) - M_{t-1}(x, y))$$
(16)
(2) Computation of difference

$$\Delta_{t}(x, y) = |M_{t}(x, y) - I_{t}(x, y)|$$
(17)
(3) Computation of $\Sigma\Delta$ variance

$$V_{0}(x, y) = \Delta_{0}(x, y)$$
if $\Delta_{t}(x, y) \neq 0, V_{t}(x, y) = V_{t-1}(x, y) + \operatorname{sgn}(N \times \Delta_{t}(x, y) - V_{t-1}(x, y))$
(18)
(4) Computation of motion label

$$\begin{cases} D_{t}(x, y)=0 \text{ if } \Delta_{t}(x, y) < V_{t}(x, y) \\ D_{t}(x, y)=1 \text{ else} \end{cases}$$
(19)

The only parameter to be set in this method is N, which represents the amplification factor. However, the application of this method entails several problems such as noise and ghost effects due to moving objects that remain static for long periods in the scene. To overcome this problem, the authors proposed a hybrid geodesic morphological reconstruction filter¹⁵⁷ based on the forgetting morphological operator¹⁵⁶, and given by

$$\Delta_{t}^{\prime} = H \operatorname{Re} c_{\alpha}^{\Delta_{t}} \left(Min\left(\left\| \nabla \left(I_{t} \right) \right\|, \left\| \nabla \left(\Delta_{t} \right) \right\| \right) \right)$$
(20)

where the gradients of I_t and Δ_t are obtained by convolution with Sobel masks, α is time constant. Further, the classical geodesic relaxation $\operatorname{Re} c^{\Delta_t}$ is defined by the geodesic dilation as $\operatorname{Re} c^{\Delta_t} \left(Min\left(\left\| \nabla(I_t) \right\|, \left\| \nabla(\Delta_t) \right\| \right) \right) = Min\left(\delta_B \left(Min\left(\left\| \nabla(I_t) \right\|, \left\| \nabla(\Delta_t) \right\| \right), \Delta_t \right) \right)$, where δ is the morphological dilation operator, and *B* is the structuring element.

3.6 Markov Random Field (MRF)-based Motion Detection Algorithm

Introduced by Bouthemy and Lalande¹⁵⁹, this algorithm aims to improve image difference using a Markovian process. To this end, the authors have defined motion detection in images as a binary labelling problem, where the appropriate labels are given by

$$\begin{cases} e(x, y, t) = 1 & \text{if the pixel belongs to a moving object} \\ e(x, y, t) = 0 & \text{if the pixel belongs to a static background} \end{cases}$$
(21)

and the observation is the absolute difference between two consecutive frames or between the current frame and a reference image:

$$O_{t}(x, y) = |I_{t}(x, y) - I_{t-1}(x, y)|$$
(22)

The maximum *a posteriori* (MAP) criterion is used to estimate the appropriate labels of field *E* given field of observation *O* interpreted by maximizing the conditional probability

$$\max_{e} P\left[E = e \middle| O = o\right] \tag{23}$$

Using Bayes' theorem, this is equivalent to

$$\max_{e} \frac{P\left[O=o \mid \mathbf{E}=e\right] \mathbf{P}\left[E=e\right]}{P\left[O=o\right]}$$
(24)

where P[O = o] is constant with respect to the maximization because the observations are inputs. Conversely, the maximization of P[O = o|E = e]P[E = e] is equivalent to the minimization of an energy function derived from the Hammersley-Clifford theorem, which states that Markov random fields exhibit a Gibbs distribution with an energy function as follows^{175,176}:

$$P\left[E = e \middle| O = o \right] = \frac{e^{-U(o,e)}}{Z}$$
(25)

where Z is a normalizing factor. The energy function U is given by the sum of two terms,

$$U(e,o) = U_m(e) + U_a(o,e)$$
(26)

where U_m denotes the energy that ensures spatio-temporal homogeneity and U_a denotes the adequacy energy that ensures good coherence of the solution compared to the observed data:

$$U_{a}(o,e) = \frac{1}{2\sigma^{2}} [o - \psi(e)]^{2}, \psi(e) = \begin{cases} 0 & \text{if } |I_{t}(x,y) - I_{t-1}(x,y)| < Th \\ \alpha & \text{else} \end{cases}$$
(27)

$$U_m(e) = \sum_{c \in C} V_c(e_s, e_r)$$
⁽²⁸⁾

where *c* denotes a set of binary cliques associated with the chosen neighborhood system describing spatio-temporal interactions between the different pixel intensities¹⁵⁹. In our case, there is a 3×3 spatial neighborhood window and two temporal connections: (x,y,t) to (x,y,t-1) and (x,y,t) to (x,y,t+1) (see Fig. 3).

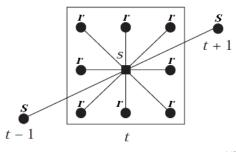


Fig. 3. 3×3 Spatio-temporal neighborhood¹⁶⁰.

Further, V_c is given by

$$\begin{cases} V_{c}(e_{s},e_{r}) = V_{s}(e_{s},e_{r}) + V_{p}(e_{s}^{t},e_{s}^{t-1}) + V_{p}(e_{s}^{t},e_{s}^{t+1}) \\ V_{s}(e_{s},e_{r}) = \begin{cases} -\beta_{s} & \text{if } e_{s} = e_{r} \\ +\beta_{s} & \text{if } e_{s} \neq e_{r} \end{cases} \\ V_{p}(e_{s}^{t},e_{s}^{t-1}) = \begin{cases} -\beta_{p} & \text{if } e_{s}^{t} = e_{s}^{t-1} \\ +\beta_{p} & \text{if } e_{s}^{t} \neq e_{s}^{t-1} \end{cases} \\ V_{p}(e_{s}^{t},e_{s}^{t+1}) = \begin{cases} -\beta_{f} & \text{if } e_{s}^{t} = e_{s}^{t+1} \\ +\beta_{f} & \text{if } e_{s}^{t} \neq e_{s}^{t+1} \end{cases} \end{cases}$$
(29)

After defining the energy U for our Markovian model, the authors considered the problem of minimizing this energy, ultimately using an iterative deterministic relaxation technique¹⁵⁹ (iterated conditional mode method) (see Fig. 4).

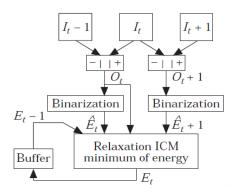


Fig. 4. MRF-based motion detection¹⁶⁰

3.7 Running Gaussian Average (One Gaussian)¹⁴

In this method, the background is modelled by fitting a Gaussian distribution (μ, σ) over a histogram for each pixel⁴; this gives the probability density function (pdf) of the background. In order to update this pdf, a running average filter is applied to the parameters of the Gaussian:

$$\mu_t = \alpha I_t + (1 - \alpha) \mu_{t-1} \tag{30}$$

$$\sigma_t^2 = \alpha \left(I_t - \mu_t \right)^2 + (1 - \alpha) \sigma_{t-1}^2$$
(31)

Then, the pixels correspond to a moving object if the following inequality is satisfied:

$$\left|I_{t}-\mu_{t}\right| > D\sigma_{t} \tag{32}$$

where D is the deviation threshold (e.g. D = 2.5).

This method offers the advantages of high execution speed and low memory consumption. However, it suffers from problems associated with the use of the running average (appropriate choices of α and deviation threshold D). Moreover, the use of a single Gaussian to model the background will not give good results for complex backgrounds; in addition, it will favor the extraction of the shadows of moving objects.

3.8 Gaussian Mixture Model (GMM)

In the Gaussian mixture model (or mixture of Gaussians MoG), proposed by Stauffer and Grimson¹⁵, the temporal histogram of each pixel X is modelled using a mixture of K Gaussian distributions in order to precisely model a dynamic background. For example, the periodic or random oscillation of a tree branch that sways in the wind and hides the sun is modelled using two Gaussians. One Gaussian models the temporal variation in the intensity of the pixels when the tree branch obstructs the sun, and the other Gaussian represents the different local intensities produced by the sun. The intensity of each pixel is compared to these Gaussian mixtures, which represent the probability distribution of possible intensities belonging to the dynamic background model. Low probability of belonging to these Gaussian mixtures indicates that the pixel belongs to a moving object. The probability of observing the current pixel value in the multidimensional case is given by

$$P(X_{t}) = \sum_{k=1}^{K} \omega_{k,t} \eta(\mu_{k,t}, \Sigma_{k,t}, X_{t})$$
(33)

where $\omega_{k,t}$ is the estimated weight associated with the k^{th} Gaussian at time t, $\mu_{k,t}$ is the mean of the k^{th} Gaussian at time t, and $\Sigma_{k,t}$ is the covariance matrix. Further, η is a Gaussian probability density function:

$$\eta(\mu_{k,t}, \Sigma_{k,t}, X_{t}) = \frac{1}{(2\pi)^{\frac{n}{2}} |\Sigma|^{\frac{1}{2}}} e^{-\frac{1}{2}(X_{t} - \mu_{t})^{T} \Sigma^{-1}(X_{t} - \mu_{t})}$$
(34)

Owing to limited memory and computing capacity, the authors have set K in the range of 3 to 5, and they have assumed that the RGB color components are independent and have the same variances. Hence, the covariance matrix is of the form⁵⁹

$$\sum_{i,k} = \sigma_{i,k}^2 I \tag{35}$$

The first step is to initialize the parameters of the Gaussians $(\omega_k, \mu_k, \Sigma_k)$. Then, a test is performed to match each new pixel *X* with the existing Gaussians.

$$\left|\mu_{k}-X_{t}\right| \leq D\sigma_{k} \qquad k=1,...,M \qquad (36)$$

where M is the number of Gaussians and D is the deviation threshold.

If a match is found, we update the parameters of this matched Gaussian as follows:

$$\rho = \frac{\alpha}{\omega} \tag{37}$$

$$\omega_t = (1 - \alpha)\omega_{t-1} + \alpha \tag{38}$$

$$\mu_{t} = \rho X_{t} + (1 - \rho) \mu_{t-1}$$
(39)

$$\sigma_t^2 = \rho \left(X_t - \mu_t \right)^2 + (1 - \rho) \sigma_{t-1}^2$$
(40)

where α and ρ are learning rates; here, ρ is taken from the alternative approximation proposed by Power and Schoonees¹⁷⁷. For the other unmatched distributions, we maintain their mean and variance; we update only the weights as in (41).

$$\omega_t = (1 - \alpha)\omega_{t-1} \tag{41}$$

Then, we normalize all the weights as $\omega_k / \sum_{k=1}^{M} \omega_k$.

If no match is found with any of the *K* distributions, we create a new distribution that replaces the parameters of the least probable one, with the current pixel value as its mean, an initially high variance, and low prior weight:

$$\mu_t = X_t \tag{42}$$

$$\sigma_t^2 = \sigma_0^2 \text{ (largest value)} \tag{43}$$

$$\omega_t = \min(\omega_t) \text{ (smallest value)}$$
(44)

Then, to distinguish the foreground distribution from the background distribution, we order the distributions by the ratio of their weights to their standard deviations (ω_k / σ_k), assuming that the higher and more compact the distribution, the greater the likelihood of belonging to the background. Then, the first *B* distributions in the ranking order satisfying (45) are considered background⁴:

$$\sum_{k=1}^{B} \omega_k > T \tag{45}$$

where T is a threshold value. Finally, each new pixel value X is compared to these background distributions. If a match is found, this pixel is considered to be a background pixel; otherwise, it is considered to be a foreground pixel.

$$\left|\mu_{k}-X_{t}\right| \leq D\sigma_{k} \qquad k=1,...,B \qquad (46)$$

This method can yield good results for dynamic backgrounds by fitting multiple Gaussians to represent the background more effectively. However, it entails two problems: high computational complexity and parameter initialization. Furthermore, additional parameters must be fixed, such as the threshold value and learning values α and ρ . Many improvements on this method, which deal with the issues and complications affecting the standard algorithm, such as the updating process, initialization, and approximation of the learning rate, can be found in the literature. We refer the readers to the following papers: Power and Schoonees¹⁷⁷ explain in detail the standard mixture of Gaussians (MoG) method used by Stauffer and Grimson, Bouwmans *et al.*⁵⁹ discuss the improvements made to the standard MoG method, Carminati and Benois-Pineau¹⁷⁸ use an ISODATA algorithm to estimate the number of K Gaussians for each pixel, for

the matching test the authors use the likelihood maximization followed by Markov regularization instead of the approximation of MAP, Kim *et al.*¹⁷⁹ show that an indoor scene is much closer to a Laplace distribution than to a Gaussian, for which a generalized Gaussian distribution (G-GMM) is proposed instead of a GMM to model the background. Makantasis *et.al*¹⁸⁰ propose to use the Student-t mixture model (STMM) rather than the Gaussian, due to the smaller number of parameters to be tuned. However, the use of STMM increases the complexity of calculation and the memory requirements. To solve this problem, the authors used an image grid, if change is detected using frame difference, the background modelling is applied in the corresponding grid. Many other works tried to use different mixture models like the Dirichlet¹²⁹ or hybrid (KDE-GMM) mixture model^{78,181}.

3.9 Spatio-Temporal Entropy Image

In this method, which was proposed by Ma and Zhang¹⁶⁵, a statistical approach is adopted to measure the variation of each pixel based on its $w \times w$ neighbors along *L* accumulated frames. A spatio-temporal histogram is created for each pixel, $H_{x,y,q}$ (Fig. 5), where *q* denotes the bins of the histogram and the components of the histogram are $\{H_{x,y,1},...,H_{x,y,Q}\}$, where *Q* is the total number of bins. Then, the corresponding probability density function for each pixel is given by¹⁶⁶

$$P_{\mathbf{x},\mathbf{y},q} = \frac{H_{\mathbf{x},\mathbf{y},q}}{N} \tag{47}$$

Where $N = L \times w \times w$.

To determine whether this pixel belongs to the background or foreground, an entropy measure, $E_{x,y}$, is computed from the probability density function.

$$E_{x,y} = -\sum_{q=1}^{Q} P_{x,y,q} \log(P_{x,y,q})$$
(48)

Entropy is a measure of disorder; it is thus assumed that the entropy for a change due to noise is small compared to that due to a moving object.

The diversity of the state of each pixel indicates the intensity of motion at its position¹⁶⁵.

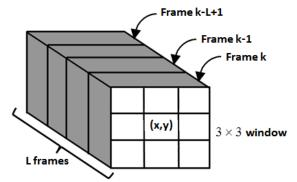


Fig. 5. Pixels used to construct the spatio-temporal histogram of pixel (i,j)

Ma and Zhang¹⁶⁵ first binarized the entropy result using an adaptive threshold and then applied a morphological filter (close-open operation) to enhance the results.

3.10 Difference-based Spatio-Temporal Entropy Image (DSTEI)

To overcome the problems associated with spatio-temporal entropy, especially the errors resulting from edge pixels, Jing *et al.*¹⁶⁶ attempted to use simple temporal differencing as follows:

$$D_t = \Phi\left(\left|I_t - I_{t-1}\right|\right) \tag{49}$$

where Φ quantizes the 256 grey-level values into Q grey levels. As in the case of the STEI method, a spatio-temporal histogram is constructed for each pixel using a $w \times w$ window along a frame difference of L as follows:

$$H_{x,y,q}(L) = \frac{1}{L} \sum_{k=1}^{L} h_{x,y,q}(k)$$
(50)

where $h_{x,y,q}(k)$ is the spatial histogram of each pixel in frame k.

To reduce memory consumption in a real-time system, the authors proposed recursive computation of the spatio-temporal histogram using (51), where α is a time constant that determines the influence of the previous frames:

$$H_{x,y,q}(k+1) = \alpha H_{x,y,q}(k) + (1-\alpha) h_{x,y,q}(k+1)$$
(51)

Then, the pdf of each pixel $P_{x,y,q}$ is obtained by normalizing (47). Subsequently, the entropy of each pixel is obtained using (48). Finally, a thresholding method is used to extract the motion region.

3.11 Eigen-background Subtraction

The eigen-background method, or subspace learning using principle component learning (SL-PCA), is a background modelling method developed by Olivier *et al.*⁴². The concept underlying this method is that the moving object is rarely found in the same position in the scene across the training frames; hence, its contribution to the eigen-space model is not significant. Conversely, the static objects in the scene can be well described as the sum of various eigen-basis vectors. In this method, an eigen-space is formed using N reshaped training frames, $ES = [I_1 I_2 ... I_N]$, with mean μ and covariance C.

$$\mu = \sum_{k=1}^{N} I_k \tag{52}$$

$$C = Cov (ES) = ES \cdot ES^{T} = \frac{1}{N} \sum_{k=1}^{N} [I_{k} - \mu] \cdot [I_{k} - \mu]^{T}$$
(53)

Then, we compute M principal eigenvectors by PCA, using singular value decomposition or eigen-decomposition; the eigen-decomposition is given by

$$C = V \Lambda V^{T}$$
(54)

where $\Lambda = diag \{\lambda_1, \lambda_2, ..., \lambda_N\}$ is the diagonal matrix that contains the eigenvalues $(\lambda_1 > \lambda_2 > ... > \lambda_N)$ and *V* is the eigenvector matrix. Further, V_M consists of the *M* eigenvectors in *V* that correspond to the *M* largest eigenvalues^{169,182}. Then, every new image *I* is normalized to the mean of the eigen-space μ and projected on these *M* eigenvectors as follows:

$$I' = V_M^T \left(I - \mu \right) \tag{55}$$

Subsequently, the background is reconstructed by back-projection as follows:

$$B = V_M I' + \mu \tag{56}$$

Finally, the foreground can be detected by thresholding the absolute difference as

$$\left|I - B\right| > Th \tag{57}$$

The authors were very satisfied with the accuracy of the results obtained and specified that their method entails a lower computational load than the mixture of Gaussians method. However, they did not explain how to choose the images that form the eigen-space, because the model is based on the content of these images. If a scene includes a slow or large moving object or crowd movement in the eigen-space, the background model, which should contain only the static objects, will be inappropriate. Furthermore, the authors have not explained how to update the background to consider the possibility of moving objects becoming static. Many methods have been proposed to overcome these problems, e.g. updating the eigen-background^{43,182} and using a selective mechanism¹⁶⁹. A complete survey on PCA techniques applied to background subtraction can be found in the work of Bouwmans and Zahzah^{69,81}.

3.12 Simplified Self-organized Background Subtraction (simplified SOBS)

The use of a self-organizing map for background modelling was first proposed by Maddalena and Petrosino²¹. They built a model by mapping each color pixel $I_t(x, y)$ into an $n \times n$ weight

vector, thus obtaining a neuronal map B_t of size $[n \times W, n \times H]$, where W and H are the width and height of the observed scene. The initial neuronal map B_0 is obtained in the same manner, where I_0 represents the scene containing the static objects (Fig. 6).

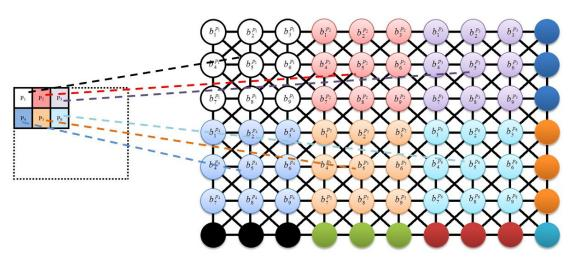


Fig. 6. (Left) A simple image I_t ; (Right) the modelling neuronal map B_t when n = 3

Then, for each pixel $I_t(x, y)$ from the incoming frame, a matching test is performed with the corresponding weights b_i , $i = 1, ..., n^2$ to find the best match b_m defined by the minimum distance between $I_t(x, y)$ and b_i that should not be greater than a predefined threshold *Th*

$$\mathbf{d}_{\min}\left(\mathbf{b}_{m}, I_{t}\left(\mathbf{x}, \mathbf{y}\right)\right) = \min_{i=1,\dots,n^{2}}\left\{d\left(b_{i}, I_{t}\left(\mathbf{x}, \mathbf{y}\right)\right)\right\} \leq Th$$
(58)

The difference is computed per the color space of the image. Maddalena and Petrosino²¹ used the HSV hexagonal cone color space; the Euclidean distance in this case is given by¹⁷²

$$d(b_{i}, I_{t}(\mathbf{x}, \mathbf{y})) = \sqrt{\left(\nu_{b_{i}} s_{b_{i}} \cos(h_{b_{i}}) - \nu_{I_{t}} s_{I_{t}} \cos(h_{I_{t}})\right)^{2} + \left(\nu_{b_{i}} s_{b_{i}} \sin(h_{b_{i}}) - \nu_{I_{t}} s_{I_{t}} \sin(h_{I_{t}})\right)^{2} + \left(\nu_{b_{i}} - \nu_{I_{t}}\right)^{2}}$$
(59)

If the best match is found in background B_t at position $(\overline{x}, \overline{y})$, we consider the pixel $I_t(x, y)$ to be a background pixel; otherwise, we consider it to be a foreground pixel. We update the model around the best match position as follows:

$$b_{t+1}(i,j) = b_t(i,j) + \alpha_{i,j}(t) \left(I_t(x,y) - b_t(i,j) \right)$$
(60)

For $i=\overline{x}-\lfloor n/2 \rfloor, ..., \overline{x}+\lfloor n/2 \rfloor$, $j=\overline{y}-\lfloor n/2 \rfloor, ..., \overline{y}+\lfloor n/2 \rfloor$, $\alpha_{i,j}(t) = \alpha(t)\omega_{i,j}$, where $\omega_{i,j}$ are $n \times n$

Gaussian weights and $\alpha(t)$ is the learning factor given by

$$\alpha(t) = \begin{cases} \alpha_1 - t \left(\frac{\alpha_1 - \alpha_2}{K} \right), & \text{if } 0 \le t \le K \\ \alpha_2, & \text{if } t > K \end{cases}$$
(61)

where α_1 and α_2 are predefined constants such that $\alpha_2 \leq \alpha_1$ and *K* is the number of frames required for the calibration phase, which depends on how many static initial frames are available for each sequence.

To reduce the computational load as well as the number of parameters to be tuned, Chacon *et.al*²⁴ proposed an SOM-like architecture in which the mapping is one-to-one, i.e. each neuron is associated with its corresponding pixel. Since each pixel $I_t(x, y)$ is represented in the HSV color space, each neuron b(x, y) has three inputs h_b, s_b, v_b , and the matching test is performed as follows:

$$d(b, I_t(\mathbf{x}, \mathbf{y})) \leq Th \wedge |v_{I_t} - v_b| \leq Th_v$$
(62)

where $d(b, I_t(x, y))$ is the Euclidean distance in HSV color space, defined previously in (59), and *Th* and *Th_v* are threshold values experimentally set by the authors. The second condition eliminates object shadows. If the result is true, the current pixel is considered to be a background pixel and the weights of the corresponding neuron b(x, y) and its neighbors are updated using (63) and (64), respectively.

$$b_{t+1}(x, y) = b_t(x, y) + \alpha_1 (I_t(x, y) - b_t(x, y))$$
(63)

$$b_{t+1}(x', y') = b_t(x', y') + \alpha_2 \left(I_t(x', y') - b_t(x', y') \right)$$
(64)

where x' = x - 1, x + 1 and y' = y - 1, y + 1 are the coordinates of the neighboring neurons, and α_1 and α_2 are the learning rates, with $\alpha_1 > \alpha_2$ for non-uniform learning.

If the result of (62) is not true, the current pixel is considered to be a foreground pixel and no update is required. The authors showed that this simplified model performs satisfactorily in different scenarios.

Many other studies have attempted to improve the original self-organized background subtraction method (SOBS). For example, Maddalena and Petrosino⁶⁵ introduced fuzzy rules for subtraction and process updates. Further, the authors^{183,184} used a 3D neuronal map to model the background; the map consists of *n* layers of the classical 2-grid neuronal map and considers scene changes over time.

4 Evaluation Metrics and Performance Analysis

To correctly evaluate these methods and achieve a fair comparison, the methods were applied to the same dataset. Further, to define the properties of each method, we used the same seven metrics as those used for CDnet2014: recall, specificity, false positive rate (FPR), false negative rate (FNR), percentage of wrong classification (PWC), precision, and F-measure. The role of these metrics is to quantify how well each algorithm matches the ground truth. All metrics are based on the following four quantities⁷⁹:

True positives (TP): number of foreground pixels correctly detected

False positives (FP): number of background pixels incorrectly detected as foreground pixels

True negatives (TN): number of background pixels correctly detected

False negatives (FN): number of foreground pixels incorrectly detected as background pixels (also known as misses)

Recall (the sensitivity or true positive rate) is the ratio of the number of foreground pixels correctly detected by the algorithm to the number of foreground pixels in the ground truth⁷⁹.

27

$$\operatorname{Re} = \frac{TP}{TP + FN} \tag{65}$$

Specificity (the true negative rate) represents the percentage of correctly classified background pixels.

$$Sp = \frac{TN}{TN + FP} \tag{66}$$

False Positive Rate (FPR) is the ratio of the number of background pixels incorrectly detected as foreground pixels by the algorithm to the number of background pixels in the ground truth.

$$FPR = \frac{FP}{TN + FP} \tag{67}$$

False Negative Rate (FNR) is the ratio of the number of foreground pixels incorrectly detected as background pixels by the algorithm to the number of background pixels in the ground truth.

$$FNR = \frac{FN}{FN + TP} \tag{68}$$

Percentage of Wrong Classification (PWC) is defined as the percentage of wrongly classified pixels.

$$PWC = \frac{FN + FP}{TN + TP + FP + FN}$$
(69)

Precision is defined as the ratio of the number of foreground pixels correctly detected by the algorithm to the total number of foreground pixels detected by the algorithm^{79,94}

$$\Pr = \frac{TP}{TP + FP}$$
(70)

F-measure (or F1 score) is a measure of quality that quantifies, in one scalar value for a frame, the similarity between the resulting foreground detection image and the ground truth^{100,59}. Mathematically, it is a trade-off between recall and precision¹⁸⁵

$$F1 = 2.\frac{\Pr.\text{Re}}{\Pr+\text{Re}}$$
(71)

For comparison, we have adopted the same approach used on CDnet^{109,116} to generate results. First, for each method, we computed all the metrics for each video in each category; then a category average metric was computed:

$$M_{c} = \frac{1}{N_{c}} \sum_{v} M_{v,c}$$
(72)

where M_c represents one of the seven metrics (Re, Sp, FPR, FNR, PWC, Pr, F1), N_c is the number of videos in each category, and v is a video in category c.

We also defined an overall average metric (OAM), which is the simple average of the category averages:

$$OAM = \frac{1}{C} \sum_{c=1}^{C} M_c$$
(73)

where *C* is the number of categories.

To rank all the methods, for each category c, we computed the rank of each method for metric M. Then, we computed the average rank of this method across all the metrics:

$$RM_{c} = \frac{1}{7} \sum_{n=1}^{7} Rank (M_{c})$$
(74)

Subsequently, we computed the average over all categories to obtain the average rank across categories *RC* for each method:

$$RC = \frac{1}{C} \sum_{c=1}^{C} RM_c$$
(75)


In addition, we computed the average rank across the OAM for each method:

$$R = \frac{1}{7} \sum_{n=1}^{7} \operatorname{rank} (\text{OAM})$$
(76)

5 Results and Discussion

We applied each motion detection method described in Section 2 to the CDnet 2014 dataset¹²⁵, which includes different scenarios and challenges. Fig. 7 shows sample frames from each video in each category, while Fig. 8 shows their corresponding ground truths.





Each motion detection method was followed by an automatic thresholding operation in order to determine region changes and remove small changes in luminosity, except for the RGA, MoG, and MRFMD methods; for the two first methods, the threshold was fixed to 2.5σ , where σ denotes the standard deviation, and for MRFMD, a fixed threshold Th = 35 was used to compute the observation O(x, y, t). We selected Otsu's thresholding method based on a previous study⁶⁷. For the eigen-background method, we set the number of training images to N = 28. These training images were equally spaced by 10 frames and the number of eigen-background vectors was set to M = 3.

For the MoG method, the parameters used were selected in accordance with the work of Nikolov et al.¹⁸⁵, who measured the accuracy of the algorithm as a function of each variable parameter. Further, they proposed a set of optimal parameters to improve the performance of the MoG algorithm. Accordingly, we selected the number of Gaussians as K = 3, the learning rate as $\alpha = 0.01$, the foreground threshold as T = 0.25, the deviation threshold as D = 2.5, and the initial standard deviation as $\sigma_{init} = 20$.Notice that the selected parameters are different from those presented in CDnet2014¹²⁵, furthermore, we adopted the approximation of Power and Schoonees¹⁷⁷ to compute the learning rate ρ , hence the values of (μ_t, σ_t) were affected and different too.

For the running Gaussian average method, the learning rate was set to $\alpha = 0.01$ and the deviation threshold was set to D = 2.5. We note that MoG and RGA were applied to grey-level images in all our tests. We also applied the STEI and DSTEI methods to the grey-level images; to construct

the spatio-temporal histogram, we selected a 3×3 window with 5 images and the number of grey levels was set as Q = 100.




Fig. 8. Corresponding ground truths of the sample frames in Fig. 7

For the MRF-based motion detection algorithm, per the work of Caplier¹⁶⁰, we set the four parameters to $\beta_s = 20$, $\beta_p = 10$, $\beta_f = 30$, $\alpha = 10$. For the $\Sigma \Delta$ method, the only parameter to be set was *N*; we selected *N* = 3 (typically, *N* = 2, 3, or 4)¹⁵⁸. For the simplified self-organized background subtraction, the method was tested on the HSV color space, where four parameters, Th, Th_v , α_1 and α_2 , had to be set; Th and Th_v were set automatically using Otsu's method, and the learning rates were set to $\alpha_1=0.02$ and $\alpha_2=0.01$, according to Ref.⁶⁰. Further, a median filter with L = 10 frames was used to initialize the weights of the neuronal map B_0 . Finally, for the forgetting morphological temporal gradient method and the adaptive background detection method, the parameter α should take values in the interval [0,1]. In our tests for these last two methods, we chose $\alpha = 0.1$. For FD and 3FD, we applied these methods on grayscale images by using Eq. (1) and Eq. (5-8) respectively.

Method	Abbrev.	Parameters used
Temporal differencing ^{7,86} Three-frame difference ^{151,152}	FD	N/A
Three-frame difference ^{151,152}	3 FD	N/A
Running average filter ^{90,154}	RAF	$\alpha = 0.1$
Forgetting morphological temporal gradient ¹⁵⁶	FMTG	$\alpha = 0.1$
$\Sigma\Delta$ background estimation ¹⁵⁷	$\Sigma \Delta$	N = 3
MRF-based motion detection algorithm ¹⁵⁹	MRFMD	$\beta_s = 20, \beta_p = 10, \beta_f = 30, \alpha = 10$
Spatio-temporal entropy image ¹⁶⁵	STEI	$w \times w \times L = 3 \times 3 \times 5$, $Q = 100$
Difference-based spatio-temporal entropy image ¹⁶⁶	DSTEI	$w \times w \times L = 3 \times 3 \times 5$, $Q = 100$
Running Gaussian average ¹⁴	RGA	$\alpha = 0.01, D = 2.5$
Mixture of Gaussians ¹⁵	MoG	$K = 3, \alpha = 0.01, T = 0.25, D = 2.5$
Eigen-background ⁴²	Eig-Bg	N = 28, M = 3
Simplified self-organized background subtraction ²⁴	Simp-SOBS	$\alpha_1 = 0.02$ and $\alpha_2 = 0.01$

Table 2 Selected parameters for each method

The overall results of testing these methods using the CDnet dataset (CDnet2012 and CD2014) are reported in Table 3, where entries are sorted by their average rank across categories (RC).

	Recall	Specificity	FPR	FNR	PWC	Precision	F-Measure	R	R C
Simp-SOBS	0,49362	0,97220	0,02780	0,50638	4,67079	0,51477	0,40097	4,00000	4,68831
RGA	0,30123	0,99351	0,00649	0,69877	3,22117	0,49415	0,31465	3,42857	5,15584
GMM	0,20606	0,99593	0,00407	0,79394	3,08499	0,61021	0,25420	4,00000	5,44156
Eig-Bg	0,59669	0,93715	0,06285	0,40331	7,35814	0,41815	0,41028	6,57143	6,00000
RAF	0,36107	0,97060	0,02940	0,63893	5,25655	0,44158	0,27924	6,28571	6,05195
FMTG	0,42449	0,95736	0,04264	0,57551	6,37002	0,42101	0,28152	7,14286	6,20779
DSTEI	0,29669	0,96815	0,03185	0,70331	5,63380	0,41881	0,22299	8,14286	6,67532
FD	0,22779	0,97247	0,02753	0,77221	5,43072	0,46649	0,18825	6,85714	6,83117
3FD	0,08117	0,98815	0,01185	0,91883	4,27114	0,46440	0,08201	8,00000	6,94805
MRFMD	0,08693	0,99056	0,00944	0,91307	4,02845	0,42689	0,09293	7,00000	7,37662
$\Sigma \Delta$	0,13762	0,98851	0,01149	0,86238	4,11532	0,37271	0,14229	7,42857	7,49351
STEI	0,45870	0,78646	0,21354	0,54130	22,18321	0,12255	0,12881	9,14286	9,12987

Table 3 Overall results across all categories

It is clear from Table 3 that the STEI method generated poor results compared to the other methods; the use of entropy alone as a metric to detect moving objects did not yield good results because the spatio-temporal accumulation window may contain object edges, which can lead to high diversity (high entropy) and thus impair the segmentation result. Moreover, this error can spread to the entire edge region (see Fig.16 and Fig.17), generating a very high PWC, high FPR and very low percentage of correctly classified background pixels (Sp). STEI is also very sensitive (high recall) due to low misses (False negatives, see Fig.9).

Adding the frame difference to this method (DSTEI) increased its precision and decreased the PWC considerably (Fig.14, Fig.13), except for the "Camera Jitter" category which still has high FPR, PWC and low F-measure (Fig.11, 13, 15). Moreover, from the overall results in Table 3, we note that DSTEI did not achieve significant improvement over the FD method, owing to the drawbacks of using the spatio-temporal accumulation window and the tails caused by using inappropriate values of α to compute the spatio-temporal histogram recursively (see Fig.16 and

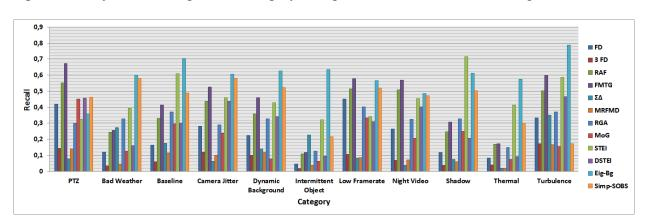


Fig.17). Notably, DSTEI has acceptable percentage of correctly classified background pixels (Sp) in the "Dynamic Background" category, compared to other methods, see Fig.10.

Fig. 9. Recall results for all tested methods over all categories

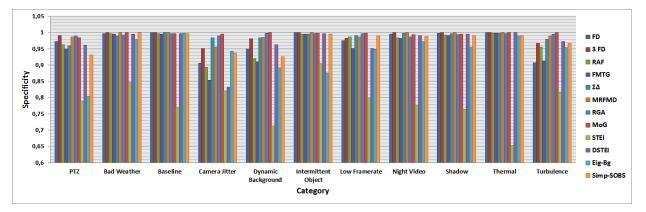


Fig. 10. Specificity results for all tested methods over all categories

From Table 3, we can see that the $\Sigma\Delta$ method produced poor results but achieved significant improvement over the STEI method. The $\Sigma\Delta$ method was characterized by a low FPR (Fig.11) and high specificity (Fig.10), i.e. many background pixels were correctly classified, but it still suffered from a high false negative rate, especially in "PTZ", "Camera Jitter" and "Thermal" categories, and also low precision in "PTZ", "Bad Weather", "Dynamic Background", "Shadow" and "Thermal" categories. In, Fig. 16, we observe that false detections caused by snowfall in the 'Skating' video were eliminated, whereas the objects in motion were not well segmented. We note also that this method has a high precision in the case of "Baseline" category, Fig.14, however, results on this category, Fig.15, shows holes left in the segmented objects (high misses) which produce a low recall (Fig.9), this problem is owed to the initialization step based on temporal differencing.

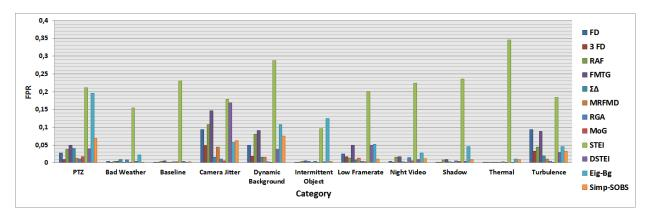


Fig. 11. False positive rate results for all tested methods over all categories

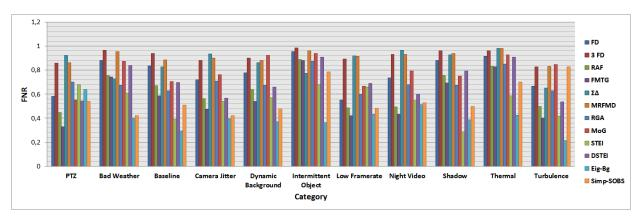


Fig.12. False negative rate results for all tested methods over all categories

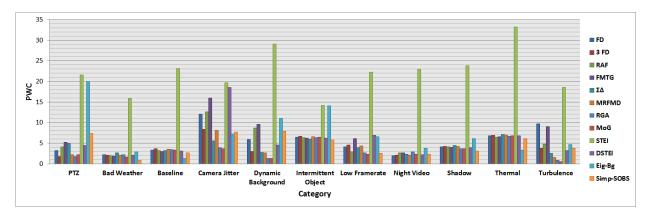


Fig.13. Percentage of wrong classification results for all tested methods over all categories

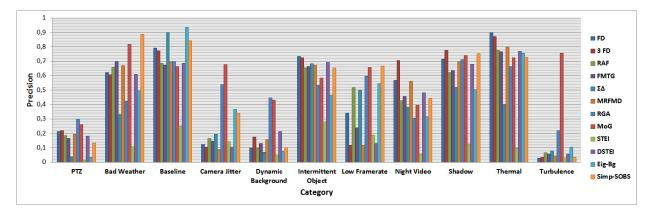


Fig.14. Precision results for all tested methods over all categories

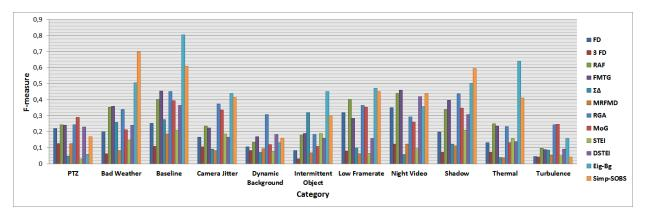


Fig.15. F-measure results for all tested methods over all categories

The MRFMD method also yielded poor results, and was similar to the $\Sigma\Delta$ method, with a high FNR and low Recall (Fig.12, Fig.9), due to its dependence on the initialization step based on the temporal differencing method, leading to incompletely segmented moving objects (holes). Nevertheless, this method performed well by enhancing the image difference in terms of specificity (Fig.10), PWC (Fig.13) and has acceptable precision in the cases of "Bad Weather", "Shadow", "Night Video", and "Thermal" (see Fig.14 & Appendix, Table 2).

In addition, this method is parametric because we had to define the values of the model energy $(\beta_s, \beta_p, \beta_f, \alpha)$. Furthermore, the iterative conditional mode (ICM) technique is a suboptimal algorithm that may converge to local minima, but its computational time is considerably shorter than that of a stochastic relaxation scheme (i.e. simulated annealing)¹⁵⁹.

	PTZ Contu. Pan 825 th frame	Bad Weat. Blizzard 1770 th frame	Bad Weat. Skating 1966 th frame	Baseline Pedestrians 475 th frame	Cam. Jit. Badminton 860 th frame	Dyn. Bg. Canoe 960 th frame
Original frame		-		CHO CHO CHI		<u>deces</u>
Ground Truth		•	\$ *	æ k	£	Lub
STEI				u.a.		
ΣΔ	Inc. 1946 The State of State o	, ≝ ∰	e verst Rij	1		Brown Friday
MRFMD	Dir Han Dir Gan			Æ K		g All an thair
3FD	an in Anna Sha In In In In Star In In I		an a) <u>z</u>		= (1) se 6 ₅₋₁
FD	n annon Al- Iorradian Al-		Che Maria			r ⁶¹ sy than
DSTEI	pur tan line tan	~			La	< ⁽¹ → 8, ₁
FMTG	Du j m Malan		SI' WE			
RAF	Bu (III) BU (Inc)	Õ	1 · 54			, <u>A ar ès</u>
Eig-Bg		2 	N. N			
GMM					and a second sec	
RGA						
Simp-SOBS		e)	Л . Л .	anda (DTZ, Rad)	Vac. Pasalina C	

Fig. 16. Samples from the results of tested motion detection methods (PTZ, Bad Wea., Baseline, Cam Jit., Dyn. Bg

Original frame	Int. Obj. Sofa 660 th frame	Low Framerate Turnpike 900 th frame	Night Vid. Str. Corner 990 th frame	Shadow Copy Machine 2600 th frame	Thermal Park 520 th frame	Turbulence Turbulence 3 960 th frame
Ground Truth			• •	·, /	£	
STEI						
ΣΔ	ूरि न अ	ه . ارد ^{و .} ار . ا	το – Β		Anne s	million india
MRFMD	pro-		and the second s		and the second se	
3FD	0 		ee ^{rt} k			e - Artik Kar
FD			16	C)	Å	
DSTEI			4 517 4 7	a) j		
FMTG	2		af di	c) I		
RAF	P.a			e) I		
Eig-Bg						
GMM	C		2. **** 2. ***	- ng 🖉	S. ef.s.	a altern of the sec
RGA	×.			e . j. (à	



Fig. 17. Samples from the results of tested motion detection methods (Int.Obj., Low.Fr., N.Vid., Shad., Ther., Turb.)

As expected, the frame difference and three-frame difference methods did not show good results, except for high precision, mainly because of the incomplete segmentation of the shape of moving objects, preserving only the edges. Moreover, these methods suffered from overlap of slow moving objects and poor detection of objects far from the camera. To overcome the problem of incomplete segmentation, the threshold operation in the frame difference method is usually followed by morphological operations to link the edges of the moving objects. Then, regions and holes in the image are filled. Another solution is to combine frame difference methods with a background subtraction method^{5,186}. We also note that these methods demonstrate good detection of foreground pixels in night-time videos compared to background subtraction techniques, see Fig.14 and Appendix Table 8, owing to the change of light (vehicle or street light) which impairs the modelled background.

The forgetting morphological temporal gradient method (FMTG) yielded acceptable results with observable low FNR (Fig.12) and high recall (Fig.9) for "PTZ", "Camera Jitter", "Dynamic Background", "Low Framerate", "Night Video" and "Turbulence" categories. However, it was characterized by high FPR, caused by artificial tails due to an inappropriate value of α . Moreover, this method was conducive to strong background motion, as in the "Dynamic Background" category, Fig16.

As with FMTG, the RAF method yielded acceptable results. This result was expected because FMTG is based on a recursive operation of the running average filter, i.e. Eq. (10). However, FMTG gave good detection results in bad weather conditions (see Fig.14, Fig.15 & Appendix, Table 2) owing to the morphological temporal gradient filter, Eq. (15). Compared to FD and

3FD, RAF method outperforms them for almost all categories (except night videos) in terms of F-measure, FNR and sensitivity, but with high FPR.

The fourth-best method according to the evaluation results (Table 3) was the eigen-background method, which yielded good detection results as well as silhouettes of objects. We noted that it had a high recall among all categories, Fig.9 (except "Low Framerate" category), and low FPR, Fig.11. For "Intermittent Object" and "PTZ" categories the Eig-Bg shows high FPR and PWC (Fig. 11 and Fig.13), this is due to the absence of update process in the original algorithm. Different techniques have been developed to resolve this problem, to this end we refer the reader to these Ref.^{43,69,81,181}. Remarkably, this method had a great precision and F-measure for the "Baseline" category which makes this method the ideal approach for easy and mild challenging scenes. However, its results were strongly dependent on the images that form the eigen-space; the presence of moving objects in this space could alter the detection results. The execution time of this method depended on the number of eigenvectors. In our case, the execution time seemed acceptable for real-time application; however, memory requirements make it unsuitable for this type of applications.

Methods based on Gaussian distributions showed better performance than other methods, the GMM method is characterized by its very high precision and high F1-score in difficult challenging categories ("Bad weather, Dynamic Background, Camera Jitter, Low framerate, Shadow and Turbulence"), and has low PWCs and low FPR in all categories, this is due to the number of K Gaussians used to model the dynamic backgrounds. Notably, the RGA method outperforms the MoG method (Table 3), with higher Recall (Fig.9), low FNR values (Fig.12) and higher F-measure (Fig.15) in almost all categories. This is owed to the large number of parameters required to set for the MoG algorithm (K, α, T, D, σ), which differ with the

challenging conditions presented by a video (day/night, indoor/outdoor, complex/simple background, with/without noise). Thus, in some cases, the RGA method seemed to be sufficient. Moreover, its computational complexity was lower than that of the MoG method, as was found by Piccardi⁴ and Benezeth *et al.*⁹⁷.

Finally, Simp-SOBS showed the best results of all the methods, with high precision, recall, and F-measure, owing to the use of the HSV color space and the condition on the *V* value component that significantly reduced object shadows. Further, we note from Table 4 that the results of this method in challenging categories ('Bad weather', 'Low frame rate' and 'Shadow') were as good as those in simple categories ('Baseline'). From the previous results, we can note that the most challenging categories for this method are: the "Turbulence" category characterized by low precision (Fig.14) and high FNR (Fig.12), and the "PTZ" category characterized by high PWC (Fig.13) and high FPR (Fig11).

	1^{st}	2^{nd}	3 rd
PTZ	MoG	RGA	RAF
Bad Weather	Simp-SOBS	MoG	FMTG
Baseline	Eig-Bg	Simp-SOBS	$\Sigma\Delta$
Camera Jitter	Eig-Bg	RGA	MoG
Dynamic Background	RGA	DSTEI	MoG
Intermittent Object Motion	$\Sigma\Delta$	Simp-SOBS	DSTEI
Low Framerate	Simp-SOBS	RGA	MoG
Night Video	FD	3FD	DSTEI
Shadow	Simp-SOBS	RGA	MoG
Thermal	Eig-Bg	RAF	FD
Turbulence	RGA	MoG	Eig-Bg

Table 4 Top three methods for all categories based on the average rank across categories (RC)

Figure 18 shows the frame rate (execution time) of each method, applied on "PETS2006" video from the "Baseline" category, with a resolution of 720×576 . Tests were carried on Intel I7 2.3 Ghz with 16 GB RAM, parts of the code was non-vectorized. The Figure shows that the fastest methods were DF, 3FD, RAF and FMTG because of their simplicity, Eig-Bg shows also a good

execution time, this is interpreted by the use of subset of singular values and vectors which overcomes the long time required to compute the N eigenvectors using Eigen decomposition. $\Sigma\Delta$ has a slow frame rate owing to the post processing step required to eliminate the ghost effect. The slowest methods were MoG, STEI and DSTEI; MOG is slow because of the computing complexity linked to the use of K Gaussian distributions, the time required to update their parameters, and to order them; and the slowness of STEI and DSTEI is more closely related to the time needed to compute the histogram from the spatio-temporal window. MRF, Simp-SOBS and RGA also had long execution times, but they were not as slow as the previous methods.

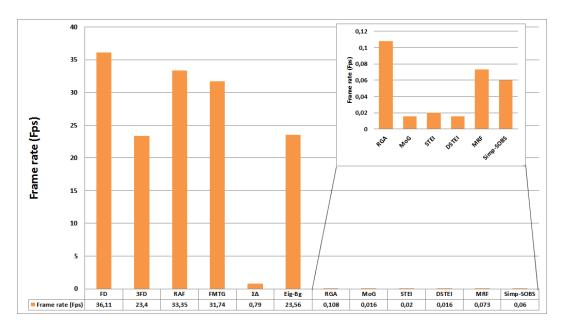


Fig. 18 Computational time for each method (presented in frames per second).

6 Conclusion

In this paper, we review and compare motion detection methods using one of the most recent, complete, and challenging datasets: CDnet2012 and CDnet2014. Detailed pixel evaluation was

performed using different metrics to enable a user to determine the appropriate method for his or her needs.

From the results reported, we can conclude that there is no ideal method for all situations; each method performs well in some cases and fails in others. However, it is worth mentioning here that methods based on frame differences are not really designed to detect a complete silhouette of the moving object and thus are underrated here; they aim to detect motion and typically must be combined with other methods to achieve full segmentation. If we had to choose two methods based on the different challenging categories, they would be the simplified self-organized background subtraction²⁴ (Simp-SOBS) and the running Gaussian average¹⁴ (RGA) methods: the former for the 'Bad weather', 'Baseline', 'intermittent object motion', 'low framerate', 'night video', 'shadow' and 'thermal' categories, and the latter for the 'PTZ', 'camera jitter', 'dynamic background' and 'turbulence' categories. This choice is justified by the high ranks of the methods for nearly all categories based on the average rank across categories as well as their acceptable execution times. The good performance of Simp-SOBS can be explained by the simple but powerful competitive learning used in SOM with an appropriate HSV color space that separates chromaticity from brightness information. The surprising results of RGA are linked to its low complexity with only a few parameters to adjust (e.g. compared to MoG¹⁵) that was sufficient for most areas of the images tested (only small image portions would have required more complex methods such as MoG), because the whole image background is not always dynamic except for the bad weather condition or maritime applications, where we found that the MoG is superior to the RGA in the tested categories). In the future, we will test other methods in order to expand the scope of this study and provide users with a complete benchmark of motion detection methods.

References

- I. S. Kim et al., "Intelligent visual surveillance—a survey," *International Journal of Control,* Automation and Systems 8(5), 926-939 (2010).
- 2. M. Paul, S. M. Haque, and S. Chakraborty, "Human detection in surveillance videos and its applications-a review," *EURASIP Journal on Advances in Signal Processing* **2013**(1), 176 (2013).
- 3. W. Hu et al., "A survey on visual surveillance of object motion and behaviors," *IEEE Transactions on Systems, Man, and Cybernetics, Part C (Applications and Reviews)* **34**(3), 334-352 (2004).
- M. Piccardi, "Background subtraction techniques: a review," 2004 IEEE international conference on Systems, man and cybernetics, 4, 3099-3104 (2004).
- 5. D. A. Migliore, M. Matteucci, and M. Naccari, "A revaluation of frame difference in fast and robust motion detection," *Proceedings of the 4th ACM international workshop on Video surveillance and sensor networks* 215-218 (2006).
- S. Yalamanchili, W. N. Martin, and J. K. Aggarwal, "Extraction of moving object descriptions via differencing," *Computer graphics and image processing* 18(2), 188-201 (1982).
- R. Jain, W. Martin, and J. Aggarwal, "Segmentation through the detection of changes due to motion," *Computer Graphics and Image Processing* 11(1), 13-34 (1979).
- B. D. Lucas, and T. Kanade, "An iterative image registration technique with an application to stereo vision,", Proc. 7th Int. Joint Conf. Artificial Intell., Morgan Kaufmann Publishers Inc., San Francisco, CA, USA, 2, 674-679 (1981).
- B. K. Horn, and B. G. Schunck, ""Determining optical flow": a retrospective," *Artificial Intelligence* 59(1-2), 81-87 (1993).
- 10. T. Bouwmans, "Recent advanced statistical background modeling for foreground detection-a systematic survey," *Recent Patents on Computer Science* **4**(3), 147-176 (2011).
- W.-x. Kang, W.-z. Lai, and X.-b. Meng, "An adaptive background reconstruction algorithm based on inertial filtering," *Optoelectronics Letters* 5(6), 468-471 (2009).

- S. Jiang, and Y. Zhao, "Background extraction algorithm base on Partition Weighed Histogram," 2012 3rd IEEE International Conference on Network Infrastructure and Digital Content (IC-NIDC), 433-437 (2012).
- 13. J. Zheng et al., "Extracting roadway background image: Mode-based approach," *Transportation Research Record: Journal of the Transportation Research Board* (1944), 82-88 (2006).
- 14. C. R. Wren et al., "Pfinder: Real-time tracking of the human body," *IEEE Transactions on pattern analysis and machine intelligence* **19**(7), 780-785 (1997).
- C. Stauffer, and W. E. L. Grimson, "Adaptive background mixture models for real-time tracking," 1999. IEEE Computer Society Conference on Computer Vision and Pattern Recognition, 246-252 (1999).
- 16. A. Elgammal, D. Harwood, and L. Davis, "Non-parametric model for background subtraction," *European conference on computer vision* 751-767 (2000).
- 17. F. El Baf, T. Bouwmans, and B. Vachon, "Type-2 fuzzy mixture of Gaussians model: application to background modeling," *International Symposium on Visual Computing* 772-781 (2008).
- M. H. Sigari, N. Mozayani, and H. Pourreza, "Fuzzy running average and fuzzy background subtraction: concepts and application," *International Journal of Computer Science and Network Security* 8(2), 138-143 (2008).
- K. Kim et al., "Real-time foreground-background segmentation using codebook model," *Real-time imaging* 11(3), 172-185 (2005).
- 20. M. Xiao, C. Han, and X. Kang, "A background reconstruction for dynamic scenes," 2006 9th International Conference on Information Fusion, 1-7 (2006).
- 21. L. Maddalena, and A. Petrosino, "A self-organizing approach to background subtraction for visual surveillance applications," *IEEE Transactions on Image Processing* **17**(7), 1168-1177 (2008).
- 22. L. Maddalena, and A. Petrosino, "The SOBS algorithm: What are the limits?," 2012 IEEE Computer Society Conference on Computer Vision and Pattern Recognition Workshops (CVPRW), 21-26 (2012).

- M. I. Chacon-Murguia, and G. Ramirez-Alonso, "Fuzzy-neural self-adapting background modeling with automatic motion analysis for dynamic object detection," *Applied Soft Computing* 36, 570-577 (2015).
- 24. M. I. Chacon M. et al., "Simplified SOM-neural model for video segmentation of moving object," *International joint conference on neural networks* 474-480 (2009).
- 25. B. Antic, V. Crnojevic, and D. Culibrk, "Efficient wavelet based detection of moving objects," 2009 16th International Conference on Digital Signal Processing, 1-6 (2009).
- 26. Y.-p. Guan, X.-q. Cheng, and X.-l. Jia, "Motion foreground detection based on wavelet transformation and color ratio difference," 2010 3rd International Congress on Image and Signal Processing (CISP), 1423-1426 (2010).
- 27. S. Messelodi et al., "A kalman filter based background updating algorithm robust to sharp illumination changes," *International Conference on Image Analysis and Processing* 163-170 (2005).
- 28. A. Morde, X. Ma, and S. Guler, "Learning a background model for change detection," 2012 IEEE Computer Society Conference on Computer Vision and Pattern Recognition Workshops (CVPRW), 15-20 (2012).
- G. T. Cinar, and J. C. Príncipe, "Adaptive background estimation using an information theoretic cost for hidden state estimation," *The 2011 International Joint Conference on Neural Networks (IJCNN)*, 489-494 (2011).
- N. Goyette et al., "A novel video dataset for change detection benchmarking," *IEEE Transactions on Image Processing* 23(11), 4663-4679 (2014).
- 31. A. F. Bobick, and J. W. Davis, "The recognition of human movement using temporal templates," *IEEE Transactions on pattern analysis and machine intelligence* **23**(3), 257-267 (2001).
- 32. D. Kit, B. Sullivan, and D. Ballard, "Novelty detection using growing neural gas for visuo-spatial memory," 2011 IEEE/RSJ International Conference on Intelligent Robots and Systems (IROS), 1194-1200 (2011).

- J. Zhong, and S. Sclaroff, "Segmenting foreground objects from a dynamic textured background via a robust kalman filter," 2003. Proceedings. Ninth IEEE International Conference on Computer Vision, 44-50 (2003).
- 34. F. J. Hernandez-Lopez, and M. Rivera, "Change detection by probabilistic segmentation from monocular view," *Machine vision and applications* 25(5), 1175-1195 (2014).
- 35. H. Kim et al., "Robust foreground extraction technique using Gaussian family model and multiple thresholds," *Asian Conference on Computer Vision* 758-768 (2007).
- 36. F. Porikli, and O. Tuzel, "Bayesian background modeling for foreground detection," *Proceedings of the third ACM international workshop on Video surveillance & sensor networks* 55-58 (2005).
- P. Jaikumar, A. Singh, and S. K. Mitra, "Background Subtraction in Videos using Bayesian Learning with Motion Information," *BMVC* 615-624 (2008).
- 38. A. Elgammal et al., "Background and foreground modeling using nonparametric kernel density estimation for visual surveillance," *Proceedings of the IEEE* **90**(7), 1151-1163 (2002).
- 39. O. Barnich, and M. Van Droogenbroeck, "ViBe: A universal background subtraction algorithm for video sequences," *IEEE Transactions on Image processing* **20**(6), 1709-1724 (2011).
- 40. M. Hofmann, P. Tiefenbacher, and G. Rigoll, "Background segmentation with feedback: The pixelbased adaptive segmenter," 2012 IEEE Computer Society Conference on Computer Vision and Pattern Recognition Workshops (CVPRW), 38-43 (2012).
- 41. B. Stenger et al., "Topology free hidden markov models: Application to background modeling," 2001.Proceedings. Eighth IEEE International Conference on Computer Vision, ICCV 2001. 294-301 (2001).
- 42. N. M. Oliver, B. Rosario, and A. P. Pentland, "A Bayesian computer vision system for modeling human interactions," *IEEE transactions on pattern analysis and machine intelligence* 22(8), 831-843 (2000).
- J. Rymel et al., "Adaptive eigen-backgrounds for object detection," 2004 International Conference on Image Processing, ICIP'04. 1847-1850 (2004).

- 44. F. Porikli, "Multiplicative background-foreground estimation under uncontrolled illumination using intrinsic images," 2005 Seventh IEEE Workshops on Application of Computer Vision, (WACV/MOTIONS'05) 1, 20-27 (2005).
- 45. C. Zhao, X. Wang, and W.-K. Cham, "Background subtraction via robust dictionary learning," *EURASIP Journal on Image and Video Processing* **2011**(1), 1-12 (2011).
- 46. L. Wixson, "Detecting salient motion by accumulating directionally-consistent flow," *IEEE transactions on pattern analysis and machine intelligence* **22**(8), 774-780 (2000).
- 47. X. Lu, and R. Manduchi, "Fast image motion segmentation for surveillance applications," *Image and Vision Computing* **29**(2), 104-116 (2011).
- D. Zhou, and H. Zhang, "Modified GMM background modeling and optical flow for detection of moving objects," 2005 IEEE International Conference on Systems, Man and Cybernetics, 2224-2229 (2005).
- L. Cheng et al., "Real-time discriminative background subtraction," *IEEE Transactions on Image Processing* 20(5), 1401-1414 (2011).
- B. Han, and L. S. Davis, "Density-based multifeature background subtraction with support vector machine," *IEEE Transactions on Pattern Analysis and Machine Intelligence* 34(5), 1017-1023 (2012).
- 51. M. De Gregorio, and M. Giordano, "A WiSARD-based approach to CDnet," 2013 BRICS Congress on Computational Intelligence and 11th Brazilian Congress on Computational Intelligence (BRICS-CCI & CBIC), 172-177 (2013).
- X. Cheng et al., "Improving video foreground segmentation with an object-like pool," Journal of Electronic Imaging 24(2), 023034-023034 (2015).
- 53. A. Sobral, and A. Vacavant, "A comprehensive review of background subtraction algorithms evaluated with synthetic and real videos," *Computer Vision and Image Understanding* 122(4-21 (2014).

- 54. A. H. Lai, and N. H. Yung, "A fast and accurate scoreboard algorithm for estimating stationary backgrounds in an image sequence," *ISCAS'98. Proceedings of the 1998 IEEE International Symposium on Circuits and Systems*, *4*, 241-244 (1998).
- 55. N. J. McFarlane, and C. P. Schofield, "Segmentation and tracking of piglets in images," *Machine vision and applications* **8**(3), 187-193 (1995).
- 56. S. Calderara et al., "Reliable background suppression for complex scenes," *Proceedings of the 4th ACM international workshop on Video surveillance and sensor networks* 211-214 (2006).
- 57. X. Jian et al., "Background subtraction based on a combination of texture, color and intensity," *ICSP* 2008. 9th International Conference on Signal Processing 1400-1405 (2008).
- 58. P. KaewTraKulPong, and R. Bowden, "An improved adaptive background mixture model for realtime tracking with shadow detection," in *Video-based surveillance systems*, pp. 135-144, Springer (2002).
- 59. T. Bouwmans, F. El Baf, and B. Vachon, "Background modeling using mixture of gaussians for foreground detection-a survey," *Recent Patents on Computer Science* **1**(3), 219-237 (2008).
- 60. Z. Zivkovic, and F. Van Der Heijden, "Efficient adaptive density estimation per image pixel for the task of background subtraction," *Pattern recognition letters* **27**(7), 773-780 (2006).
- M. Sivabalakrishnan, and D. Manjula, "Adaptive background subtraction in dynamic environments using fuzzy logic," *International Journal on Computer Science and Engineering* 2(2), 270-273 (2010).
- 62. T. Bouwmans, "Background subtraction for visual surveillance: A fuzzy approach," *Handbook on soft computing for video surveillance* **5**,103-138 (2012).
- 63. Z. Zhao et al., "A fuzzy background modeling approach for motion detection in dynamic backgrounds," in *Multimedia and signal processing*, pp. 177-185, Springer (2012).
- 64. D. Culibrk et al., "Neural network approach to background modeling for video object segmentation," *IEEE Transactions on Neural Networks* **18**(6), 1614-1627 (2007).

- 65. L. Maddalena, and A. Petrosino, "A fuzzy spatial coherence-based approach to background/foreground separation for moving object detection," *Neural Computing and Applications* 19(2), 179-186 (2010).
- 66. Y. Goya et al., "Vehicle trajectories evaluation by static video sensors," *IEEE Intelligent Transportation Systems Conference*, 2006. *ITSC'06*. 864-869 (2006).
- 67. K. Sehairi, F. Chouireb, and J. Meunier, "Comparison study between different automatic threshold algorithms for motion detection," 2015 4th International Conference on Electrical Engineering (ICEE), 1-8 (2015).
- M. Van Droogenbroeck, and O. Paquot, "Background subtraction: Experiments and improvements for ViBe," 2012 IEEE Computer Society Conference on Computer Vision and Pattern Recognition Workshops (CVPRW), 32-37 (2012).
- T. Bouwmans, and E. H. Zahzah, "Robust PCA via principal component pursuit: A review for a comparative evaluation in video surveillance," *Computer Vision and Image Understanding* 122, 22-34 (2014).
- 70. T. Bouwmans et al., "Decomposition into low-rank plus additive matrices for background/foreground separation: A review for a comparative evaluation with a large-scale dataset," *Computer Science Review* (2016).
- 71. R. Cabral et al., "Unifying nuclear norm and bilinear factorization approaches for low-rank matrix decomposition," *Proceedings of the IEEE International Conference on Computer Vision* 2488-2495 (2013).
- 72. N. Wang, and D.-Y. Yeung, "Bayesian robust matrix factorization for image and video processing," *Proceedings of the IEEE International Conference on Computer Vision* 1785-1792 (2013).
- 73. C. Guyon, T. Bouwmans, and E.-H. Zahzah, "Foreground detection via robust low rank matrix factorization including spatial constraint with iterative reweighted regression," 2012 21st International Conference on Pattern Recognition (ICPR), 2805-2808 (2012).

- 74. S. Javed et al., "Robust background subtraction to global illumination changes via multiple featuresbased online robust principal components analysis with Markov random field," *Journal of Electronic Imaging* 24(4), 043011-043011 (2015).
- 75. B. Zhou, F. Zhang, and L. Peng, "Background modeling for dynamic scenes using tensor decomposition," 2016 6th International Conference on Electronics Information and Emergency Communication (ICEIEC), 206-210 (2016).
- 76. W. Cao et al., "Total Variation Regularized Tensor RPCA for Background Subtraction From Compressive Measurements," *IEEE Transactions on Image Processing* **25**(9), 4075-4090 (2016).
- 77. A. Sobral et al., "Online stochastic tensor decomposition for background subtraction in multispectral video sequences," *Proceedings of the IEEE International Conference on Computer Vision Workshops* 106-113 (2015).
- T. Bouwmans, "Traditional and recent approaches in background modeling for foreground detection: An overview," *Computer Science Review* 11, 31-66 (2014).
- 79. S. Y. Elhabian, K. M. El-Sayed, and S. H. Ahmed, "Moving object detection in spatial domain using background removal techniques-state-of-art," *Recent patents on computer science* **1**(1), 32-54 (2008).
- 80. G. Morris, and P. Angelov, "Real-time novelty detection in video using background subtraction techniques: State of the art a practical review," 2014 IEEE International Conference on Systems, Man and Cybernetics (SMC), 537-543 (2014).
- T. Bouwmans, "Subspace learning for background modeling: A survey," *Recent Patents on Computer Science* 2(3), 223-234 (2009).
- C. Cuevas, R. Martínez, and N. García, "Detection of stationary foreground objects: A survey," *Computer Vision and Image Understanding* 152, 41-57 (2016).
- 83. A. Bux, P. Angelov, and Z. Habib, "Vision based human activity recognition: a review," in *Advances in Computational Intelligence Systems*, pp. 341-371, Springer (2017).
- 84. M. Cristani et al., "Background subtraction for automated multisensor surveillance: a comprehensive review," *EURASIP Journal on Advances in signal Processing* **2010**(1), 343057 (2010).

- 85. "http://research.microsoft.com/en-us/um/people/jckrumm/wallflower/testimages.htm."
- 86. K. Toyama et al., "Wallflower: Principles and practice of background maintenance," *1999. The Proceedings of the Seventh IEEE International Conference on Computer Vision*, 255-261 (1999).
- 87. T. Matsuyama, T. Ohya, and H. Habe, "Background subtraction for non-stationary scenes," *Proceedings of Asian Conference on Computer Vision* 662-667 (2000).
- I. Haritaoglu, D. Harwood, and L. S. Davis, "W4S: A real-time system for detecting and tracking people in 2 1/2D," *European Conference on computer vision* 877-892 (1998).
- H. Nakai, "Non-parameterized Bayes decision method for moving object detection," *Proc. ACCV* 447-451 (1995).
- 90. B. Lo, and S. Velastin, "Automatic congestion detection system for underground platforms," 2001. Proceedings of 2001 International Symposium on Intelligent Multimedia, Video and Speech Processing, 158-161 (2001).
- 91. R. Cucchiara et al., "Detecting moving objects, ghosts, and shadows in video streams," *IEEE transactions on pattern analysis and machine intelligence* **25**(10), 1337-1342 (2003).
- 92. B. Han, D. Comaniciu, and L. Davis, "Sequential kernel density approximation through mode propagation: Applications to background modeling," *proc. ACCV* 818-823 (2004).
- 93. M. Seki et al., "Background subtraction based on cooccurrence of image variations," 2003. Proceedings IEEE Computer Society Conference on Computer Vision and Pattern Recognition, 2, 65-72 (2003).
- 94. S.-C. S. Cheung, and C. Kamath, "Robust background subtraction with foreground validation for urban traffic video," *EURASIP Journal on Advances in Signal Processing* **2005**(14), 726261 (2005).
- 95. K. Karmann, and A. Brandt, "Moving object recognition using and adaptive background memory" *Time-Varying Image Processing and Moving Object Recognition, Cappellini V.(Ed)*, 2, 289-307, (1990).
- 96. "http://i21www.ira.uka.de/image_sequences/."

- 97. Y. Benezeth et al., "Comparative study of background subtraction algorithms," *Journal of Electronic Imaging* 19(3), 033003-033003-033012 (2010).
- 98. "http://imagelab.ing.unimore.it/vssn06/."
- 99. L. M. Brown et al., "Performance evaluation of surveillance systems under varying conditions," *Proceedings of IEEE PETS Workshop* 1-8 (2005).
- 100.B. White, and M. Shah, "Automatically tuning background subtraction parameters using particle swarm optimization," 2007 IEEE International Conference on Multimedia and Expo, 1826-1829 (2007).
- 101.H. Wang, and D. Suter, "A re-evaluation of mixture of Gaussian background modeling," Proceedings.(ICASSP'05). 2005 IEEE International Conference on Acoustics, Speech, and Signal Processing, 1017-1020 (2005).
- 102.K. Schindler, and H. Wang, "Smooth foreground-background segmentation for video processing," Asian Conference on Computer Vision 581-590 (2006).
- 103.N. A. Setiawan et al., "Gaussian mixture model in improved hls color space for human silhouette extraction," in *Advances in Artificial Reality and Tele-Existence*, pp. 732-741, Springer (2006).
- 104.M. Cristani, and V. Murino, "A spatial sampling mechanism for effective background subtraction," *VISAPP (2)* 403-412 (2007).
- 105.M. Cristani, and V. Murino, "Background Subtraction with Adaptive Spatio-Temporal Neighborhood Analysis," *VISAPP (2)* 484-489 (2008).
- 106.D.-M. Tsai, and S.-C. Lai, "Independent component analysis-based background subtraction for indoor surveillance," *IEEE Transactions on Image Processing* **18**(1), 158-167 (2009).
- 107.S. S. Bucak, B. Günsel, and O. Gursoy, "Incremental Non-negative Matrix Factorization for Dynamic Background Modelling," *PRIS* 107-116 (2007).
- 108.X. Li et al., "Robust foreground segmentation based on two effective background models," *Proceedings of the 1st ACM international conference on Multimedia information retrieval* 223-228 (2008).

- 109.N. Goyette et al., "Changedetection. net: A new change detection benchmark dataset," 2012 IEEE Computer Society Conference on Computer Vision and Pattern Recognition Workshops (CVPRW), 1-8 (2012).
- 110.J.-P. Jodoin, G.-A. Bilodeau, and N. Saunier, "Background subtraction based on local shape," *arXiv* preprint arXiv:1204.6326 (2012).
- 111.D. Riahi, P. St-Onge, and G. Bilodeau, "RECTGAUSS-tex: Blockbased background subtraction," *Proce Dept. genie Inform. genie logiciel, Ecole Polytechn. Montr. Montr. QC, Canada* 1-9 (2012).
- 112.Y. Nonaka et al., "Evaluation report of integrated background modeling based on spatio-temporal features," 2012 IEEE Computer Society Conference on Computer Vision and Pattern Recognition Workshops (CVPRW), 9-14 (2012).
- 113.S. Yoshinaga et al., "Background model based on intensity change similarity among pixels," 2013 19th Korea-Japan Joint Workshop on Frontiers of Computer Vision, (FCV), 276-280 (2013).
- 114. Schick, A., Bäuml, M., and Stiefelhagen, R.: 'Improving foreground segmentations with probabilistic superpixel markov random fields', in IEEE Workshop on Change Detection, (2012).
- 115."http://wordpress-jodoin.dmi.usherb.ca/dataset2012/."
- 116.Y. Wang et al., "CDnet 2014: an expanded change detection benchmark dataset," *Proceedings of the IEEE Conference on Computer Vision and Pattern Recognition Workshops* 387-394 (2014).
- 116.X. Lu, "A multiscale spatio-temporal background model for motion detection," 2014 IEEE International Conference on Image Processing (ICIP), 3268-3271 (2014).
- 118.D. Liang, and S. i. Kaneko, "Improvements and experiments of a compact statistical background model," *arXiv preprint arXiv:1405.6275* (2014).
- 119.B. Tamás, "Detecting and analyzing rowing motion in videos," in *BME Scientific Student Conference*, pp. 1-29, Budapest (2016).
- 120.B. Wang, and P. Dudek, "A fast self-tuning background subtraction algorithm," *Proceedings of the IEEE Conference on Computer Vision and Pattern Recognition Workshops* 395-398 (2014).

- 121.M. Sedky, M. Moniri, and C. C. Chibelushi, "Spectral-360: A physics-based technique for change detection," *Proceedings of the IEEE Conference on Computer Vision and Pattern Recognition Workshops* 399-402 (2014).
- 122.M. De Gregorio, and M. Giordano, "Change detection with weightless neural networks," *Proceedings* of the IEEE Conference on Computer Vision and Pattern Recognition Workshops 403-407 (2014).
- 123.P.-L. St-Charles, G.-A. Bilodeau, and R. Bergevin, "Flexible background subtraction with selfbalanced local sensitivity," *Proceedings of the IEEE Conference on Computer Vision and Pattern Recognition Workshops* 408-413 (2014).
- 124.R. Wang et al., "Static and moving object detection using flux tensor with split gaussian models," Proceedings of the IEEE Conference on Computer Vision and Pattern Recognition Workshops 414-418 (2014).
- 125."http://wordpress-jodoin.dmi.usherb.ca/dataset2014/."
- 126.P.-M. Jodoin et al., "Overview and benchmarking of motion detection methods," In T. Bouwmans, F. Porikli, B. Hoferlin, and A. Vacavant, editors, "Background Modeling and Foreground Detection for Video Surveillance", chapter 24, CRC Press,(2014).
- 127.R. H. Evangelio, and T. Sikora, "Complementary background models for the detection of static and moving objects in crowded environments," 2011 8th IEEE International Conference on Advanced Video and Signal-Based Surveillance (AVSS), 71-76 (2011).
- 128.R. H. Evangelio, M. Pätzold, and T. Sikora, "Splitting gaussians in mixture models," 2012 IEEE Ninth International Conference on Advanced Video and Signal-Based Surveillance (AVSS), 300-305 (2012).
- 129.T. S. Haines, and T. Xiang, "Background subtraction with dirichlet processes," *European Conference* on Computer Vision 99-113 (2012).
- 130.S. Bianco, G. Ciocca, and R. Schettini, "How far can you get by combining change detection algorithms?," *arXiv preprint arXiv:1505.02921* (2015).

- 131.S. Varadarajan, P. Miller, and H. Zhou, "Spatial mixture of Gaussians for dynamic background modelling," 2013 10th IEEE International Conference on Advanced Video and Signal Based Surveillance (AVSS), 63-68 (2013).
- 132.Y. Xu et al., "Background modeling methods in video analysis: A review and comparative evaluation," *CAAI Transactions on Intelligence Technology* **1**(1), 43-60 (2016).
- 133.H. Wang, and D. Suter, "A consensus-based method for tracking: Modelling background scenario and foreground appearance," *Pattern Recognition* **40**(3), 1091-1105 (2007).
- 134.H. Wang, and D. Suter, "Background subtraction based on a robust consensus method," *18th International Conference on Pattern Recognition*, 2006. *ICPR* 2006. 223-226 (2006).
- 135.J. Wen et al., "Joint video frame set division and low-rank decomposition for background subtraction," *IEEE Transactions on Circuits and Systems for Video Technology* 24(12), 2034-2048 (2014).
- 136.Y. Sheikh, and M. Shah, "Bayesian modeling of dynamic scenes for object detection," *IEEE transactions on pattern analysis and machine intelligence* **27**(11), 1778-1792 (2005).
- 137.V. Mahadevan, and N. Vasconcelos, "Spatiotemporal saliency in dynamic scenes," *IEEE transactions* on pattern analysis and machine intelligence **32**(1), 171-177 (2010).
- 138.A. Vacavant et al., "A benchmark dataset for outdoor foreground/background extraction," *Asian Conference on Computer Vision* 291-300 (2012).
- 139.A. Doulamis et al., "An architecture for a self configurable video supervision," *Proceedings of the 1st* ACM workshop on Analysis and retrieval of events/actions and workflows in video streams 97-104 (2008).
- 140.D. D. Bloisi et al., "ARGOS-Venice boat classification," 2015 12th IEEE International Conference on Advanced Video and Signal Based Surveillance (AVSS), 1-6 (2015).
- 141.J. Gallego Vila, "Parametric region-based foreround segmentation in planar and multi-view sequences," (2013).

- 142.M. Camplani, and L. Salgado, "Background foreground segmentation with RGB-D Kinect data: An efficient combination of classifiers," *Journal of Visual Communication and Image Representation* 25(1), 122-136 (2014).
- 143.B. J. Boom et al., "A research tool for long-term and continuous analysis of fish assemblage in coralreefs using underwater camera footage," *Ecological Informatics* **23**, 83-97 (2014).
- 144.S. K. Choudhury et al., "An Evaluation of Background Subtraction for Object Detection Vis-a-Vis Mitigating Challenging Scenarios," *IEEE Access* **4**, 6133-6150 (2016).
- 145.D. H. Parks, and S. S. Fels, "Evaluation of background subtraction algorithms with post-processing,"
 2008. AVSS'08. IEEE Fifth International Conference on Advanced Video and Signal Based
 Surveillance, 192-199 (2008).
- 146.S. Joudaki, M. S. B. Sunar, and H. Kolivand, "Background subtraction methods in video streams: A review," 2015 4th International Conference on Interactive Digital Media (ICIDM), 1-6 (2015).
- 147.Y. Dhome et al., "A benchmark for background subtraction algorithms in monocular vision: a comparative study," 2010 2nd International Conference on Image Processing Theory Tools and Applications (IPTA), 66-71 (2010).
- 148.D. K. Prasad et al., "Video processing from electro-optical sensors for object detection and tracking in maritime environment: a survey," *IEEE Transactions on Intelligent Transportation Systems*, 1-24, (2017).
- 149.Z. Wang, J. Xiong, and Q. Zhang, "Motion saliency detection based on temporal difference," *Journal of Electronic Imaging* **24**(3), 033022-033022 (2015).
- 150.S. S. M. Radzi et al., "Extraction of Moving Objects Using Frame Differencing, Ghost and Shadow Removal," 2014 5th International Conference on Intelligent Systems, Modelling and Simulation (ISMS), 229-234 (2014).
- 151.C. Chen, and X. Zhang, "Moving vehicle detection based on union of three-frame difference," in Advances in Electronic Engineering, Communication and Management 2, pp. 459-464, Springer (2012).

- 152.Z. Wang, "Hardware implementation for a hand recognition system on FPGA," 2015 5th International Conference on Electronics Information and Emergency Communication (ICEIEC), 34-38 (2015).
- 153.Y. Zhang, X. Wang, and B. Qu, "Three-frame difference algorithm research based on mathematical morphology," *Procedia Engineering* **29**, 2705-2709 (2012).
- 154.J. Heikkilä, and O. Silvén, "A real-time system for monitoring of cyclists and pedestrians," *Image and Vision Computing* **22**(7), 563-570 (2004).
- 155.X.-j. Tan, J. Li, and C. Liu, "A video-based real-time vehicle detection method by classified background learning," *World transactions on engineering and technology education* **6**(1), 189 (2007).
- 156.J. Richefeu, and A. Manzanera, "A new hybrid differential filter for motion detection," in *Computer Vision and Graphics*, pp. 727-732, Springer (2006).
- 157.A. Manzanera, and J. C. Richefeu, "A new motion detection algorithm based on Σ - Δ background estimation," *Pattern Recognition Letters* **28**(3), 320-328 (2007).
- 158.L. Lacassagne et al., "High performance motion detection: some trends toward new embedded architectures for vision systems," *Journal of Real-Time Image Processing* **4**(2), 127-146 (2009).
- 159.P. Bouthemy, and P. Lalande, "Recovery of moving object masks in an image sequence using local spatiotemporal contextual information," *Optical Engineering* **32**(6), 1205-1212 (1993).
- 160.A. Caplier, F. Luthon, and C. Dumontier, "Real-time implementations of an MRF-based motion detection algorithm," *Real-Time Imaging* **4**(1), 41-54 (1998).
- 161.J. Denoulet et al., "Implementing motion markov detection on general purpose processor and associative mesh," 2005. CAMP 2005. Proceedings. Seventh International Workshop on Computer Architecture for Machine Perception, 288-293 (2005).
- 162.Z. Tang, Z. Miao, and Y. Wan, "Background subtraction using running Gaussian average and frame difference," in *Entertainment Computing–ICEC 2007*, pp. 411-414, Springer (2007).

- 163.S. Jabri et al., "Detection and location of people in video images using adaptive fusion of color and edge information," 15th International Conference on Pattern Recognition, 2000. Proceedings. 627-630 (2000).
- 164.J. S. Lumentut, and F. E. Gunawan, "Evaluation of Recursive Background Subtraction Algorithms for Real-Time Passenger Counting at Bus Rapid Transit System," *Proceedia Computer Science* 59, 445-453 (2015).
- 165.Y.-F. Ma, and H. Zhang, "Detecting Motion Object By Spatio-Temporal Entropy," IEEE Int. Conf. Multimedia and Expo, 265–268 (2001).
- 166.G. Jing, C. E. Siong, and D. Rajan, "Foreground motion detection by difference-based spatial temporal entropy image," 2004 IEEE Region 10 Conference TENCON, 379-382 (2004).
- 167.M.-C. Chang, and Y.-J. Cheng, "Motion detection by using entropy image and adaptive state-labeling technique," *ISCAS 2007. IEEE International Symposium on Circuits and Systems*, 3667-3670 (2007).
- 168.M. Celenk et al., "Change detection and object tracking in IR surveillance video," *Third International IEEE Conference on Signal-Image Technologies and Internet-Based System, SITIS'07.* 791-797 (2007).
- 169.Y. Tian et al., "Selective eigenbackground for background modeling and subtraction in crowded scenes," *IEEE transactions on circuits and systems for video technology* **23**(11), 1849-1864 (2013).
- 170.R. J. Radke et al., "Image change detection algorithms: a systematic survey," *IEEE transactions on image processing* **14**(3), 294-307 (2005).
- 171.R. Fisher, "Change detection in color images," *Proceedings of 7th IEEE Conference on Computer Vision and Pattern* (1999).
- 172.N. Selvarasu, A. Nachiappan, and N. Nandhitha, "Euclidean distance based color image segmentation of abnormality detection from pseudo color thermographs," *International Journal of Computer Theory and Engineering* **2**(4), 514 (2010).
- 173.Q. Zhou, and J. K. Aggarwal, "Tracking and classifying moving objects from video," *Proceedings of IEEE Workshop on Performance Evaluation of Tracking and Surveillance* (2001).

- 174.T. Ko, "A survey on behavior analysis in video surveillance for homeland security applications," *37th IEEE Applied Imagery Pattern Recognition Workshop*, 2008. *AIPR'08*. 1-8 (2008).
- 175.S. Geman, and D. Geman, "Stochastic relaxation, Gibbs distributions, and the Bayesian restoration of images," *IEEE Transactions on pattern analysis and machine intelligence* 6, 721-741 (1984).
- 176.R. C. Dubes, and A. K. Jain, "Random field models in image analysis," *Journal of applied statistics* 16(2), 131-164 (1989).
- 177.P. W. Power, and J. A. Schoonees, "Understanding background mixture models for foreground segmentation," *Proceedings image and vision computing New Zealand* 10-11 (2002).
- 178.L. Carminati, and J. Benois-Pineau, "Gaussian mixture classification for moving object detection in video surveillance environment," *IEEE International Conference on Image Processing*, 2005. ICIP 2005. 3, 113-116 (2005).
- 179.H. Kim et al., "Robust silhouette extraction technique using background subtraction," 10th Meeting on Image Recognition and Understand, MIRU (2007).
- 180.K. Makantasis, A. Doulamis, and N. F. Matsatsinis, "Student-t background modeling for persons' fall detection through visual cues," 2012 13th International Workshop on Image Analysis for Multimedia Interactive Services (WIAMIS), 1-4 (2012).
- 181.Z. Liu, K. Huang, and T. Tan, "Foreground object detection using top-down information based on EM framework," *IEEE Transactions on image processing* **21**(9), 4204-4217 (2012).
- 182.R. Li, C. Yu, and X. Zhang, "Fast robust eigen-background updating for foreground detection," 2006 IEEE International Conference on Image Processing, 1833-1836 (2006).
- 183.L. Maddalena, and A. Petrosino, "Stopped object detection by learning foreground model in videos," *IEEE transactions on neural networks and learning systems* 24(5), 723-735 (2013).
- 184.L. Maddalena, and A. Petrosino, "The 3dSOBS+ algorithm for moving object detection," *Computer Vision and Image Understanding* **122**, 65-73 (2014).

- 185.B. Nikolov, N. Kostov, and S. Yordanova, "Investigation of mixture of Gaussians method for background subtraction in traffic surveillance," *International Journal of Reasoning-based Intelligent Systems* 5(3), 161-168 (2013).
- 186.H. Liu et al., "Combining background subtraction and three-frame difference to detect moving object from underwater video," OCEANS 2016-Shanghai 1-5 (2016).

Kamal Sehairi is an Assistant Lecturer at École Normale Supérieure, Laghouat (ENS-L). He received his BS degree and Engineering degree in Electronics from the Amar Telidji Laghouat University in 2004 and 2009, respectively, and his Magister degree in Advanced Techniques in Signal Processing from École Militaire Polytechnique, Algiers, in 2012. He is a PhD student at Amar Telidji Laghouat University and a member of the LTSS laboratory. His current research interests include image processing and video processing, real-time implementation, FPGAs, classification and recognition, and video surveillance systems. He is a member of SPIE & IEEE.

Fatima Chouireb received her Electrical Engineering diploma in 1992, and her Magister and Ph.D. degrees from Saad Dahlab University of Blida, Algeria in 1996 and 2007 respectively.

In 1997, she joined the Electrical Engineering Department, Laghouat University, Algeria, as an Assistant Lecturer. Since Decembre 2007, Dr. Chouireb is an Assistant Professor at the same Department. She is also a Team Leader of "Signal, Image and Speech" research group of LTSS Laboratory, Laghouat University, Algeria. Her current research interests include: Signal, Image and Speech processing, computer vision, Localization/Mapping/SLAM and mobile robotics problems.

Jean Meunier received the B.S. degree in physics from the Université de Montréal, Montréal, QC, Canada, in 1981, the M.Sc.A. degree in applied mathematics in 1983, and the Ph.D. degree in biomedical engineering from the Ecole Polytechnique de Montréal, Montréal, in 1989. In 1989, after post-doctoral studies with the Montreal Heart Institute, Montréal, he joined the Department of Computer Science and Operations Research, Université de Montréal, where he is currently a Full Professor. He is a regular member of the Biomedical Engineering Institute at the same institution. His current research interests include computer vision and its applications to medical imaging and health care.

Appendix

	Recall	Specificity	FPR	FNR	PWC	Precision	F-Measure	RM _c
GMM	0,44955	0,98300	0,01700	0,55045	2,18306	0,26124	0,28955	3,57143
RGA	0,29935	0,98946	0,01054	0,70065	1,71521	0,29488	0,24364	3,71429
RAF	0,55135	0,96246	0,03754	0,44865	4,10254	0,18547	0,24236	4,42857
3FD	0,14254	0,99055	0,00945	0,85746	1,74923	0,21983	0,12676	5,00000
FD	0,42000	0,97292	0,02708	0,58000	3,23362	0,21225	0,22099	5,28571
FMTG	0,67296	0,94991	0,05009	0,32704	5,22171	0,16603	0,24073	5,85714
DSTEI	0,45699	0,96035	0,03965	0,54301	4,42049	0,18210	0,22979	5,85714
MRFMD	0,13974	0,98662	0,01338	0,86026	2,14460	0,19404	0,12624	6,42857
Simp-SOBS	0,46153	0,93149	0,06851	0,53847	7,29140	0,13466	0,16815	7,42857
Eig-Bg	0,35897	0,80386	0,19614	0,64103	19,98432	0,03295	0,05791	9,71429
ΣΔ	0,07621	0,95886	0,04114	0,92379	4,92846	0,03709	0,04640	9,85714
STEI	0,32390	0,78885	0,21115	0,67610	21,53317	0,01634	0,03047	10,85714

Table 1 Pixel-based evaluation of different motion detection methods applied to the "PTZ" category

Table 2 Pixel-based evaluation of different motion detection methods applied to the "bad weather" category

	Recall	Specificity	FPR	FNR	PWC	Precision	F-Measure	RM _c
Simp-SOBS	0,58117	0,99862	0,00138	0,41883	0,87063	0,88652	0,69965	2,14286
GMM	0,12651	0,99966	0,00034	0,87349	1,67592	0,81834	0,21127	4,57143
FMTG	0,25595	0,99546	0,00454	0,74405	1,89175	0,70015	0,35741	5,00000
RAF	0,24383	0,99563	0,00437	0,75617	1,94594	0,65861	0,35216	5,57143
Eig-Bg	0,60037	0,97762	0,02238	0,39963	2,91987	0,49428	0,50623	6,57143
MRFMD	0,04452	0,99863	0,00137	0,95548	2,07388	0,67153	0,08175	6,85714
RGA	0,32721	0,99209	0,00791	0,67279	2,19833	0,42407	0,33892	7,14286
FD	0,12061	0,99620	0,00380	0,87939	2,18648	0,62279	0,19972	7,57143
DSTEI	0,15961	0,99509	0,00491	0,84039	2,11153	0,61012	0,24112	7,57143
3 FD	0,03300	0,99895	0,00105	0,96700	2,09177	0,60550	0,06235	7,71429
ΣΔ	0,27268	0,98994	0,01006	0,72732	2,61408	0,33206	0,25832	8,14286
STEI	0,39261	0,84577	0,15423	0,60739	15,89976	0,10713	0,14777	9,14286

	Recall	Specificity	FPR	FNR	PWC	Precision	F-Measure	RM _c
Eig-Bg	0,70521	0,99832	0,00168	0,29479	1,32715	0,93552	0,80366	2,14286
Simp-SOBS	0,48942	0,99649	0,00351	0,51058	2,63660	0,84190	0,60852	3,85714
ΣΔ	0,17359	0,99946	0,00054	0,82641	3,23513	0,90046	0,27642	5,42857
RGA	0,37160	0,99672	0,00328	0,62840	3,39816	0,69864	0,44997	5,85714
FMTG	0,41467	0,99483	0,00517	0,58533	3,00519	0,67255	0,45341	6,57143
FD	0,16392	0,99883	0,00117	0,83608	3,35138	0,79205	0,25216	6,71429
RAF	0,33089	0,99618	0,00382	0,66911	3,21227	0,68705	0,40236	7,14286
DSTEI	0,30211	0,99629	0,00371	0,69789	3,09809	0,68536	0,36369	7,42857
3FD	0,06106	0,99947	0,00053	0,93894	3,61961	0,77192	0,10796	7,71429
GMM	0,29563	0,99640	0,00360	0,70437	3,30918	0,66375	0,39360	8,00000
MRFMD	0,11522	0,99872	0,00128	0,88478	3,51801	0,69588	0,18603	8,28571
STEI	0,60964	0,76918	0,23082	0,39036	23,14295	0,25211	0,20983	8,85714

Table 3 Pixel-based evaluation of different motion detection methods applied to the "baseline" category

Table 4 Pixel-based evaluation of different motion detection methods applied to the "Camera Jitter" category

	Recall	Specificity	FPR	FNR	PWC	Precision	F-Measure	RM _c
Eig-Bg	0,6076	0,9421	0,0579	0,3924	7,1837	0,3663	0,4391	3,1429
RGA	0,2905	0,9894	0,0106	0,7095	3,8901	0,5399	0,3741	3,5714
GMM	0,2374	0,9944	0,0056	0,7626	3,6016	0,6779	0,3344	3,7143
Simp-SOBS	0,5808	0,9373	0,0627	0,4192	7,7127	0,3411	0,4147	4,1429
RAF	0,4378	0,8926	0,1074	0,5622	12,6178	0,1664	0,2351	6,8571
FMTG	0,5246	0,8533	0,1467	0,4754	16,0025	0,1457	0,2236	7,0000
$\Sigma\Delta$	0,0637	0,9837	0,0163	0,9363	5,5428	0,1953	0,0898	7,0000
FD	0,2809	0,9061	0,0939	0,7191	12,0018	0,1227	0,1668	8,1429
3FD	0,1188	0,9513	0,0487	0,8812	8,4001	0,1040	0,1065	8,2857
STEI	0,4609	0,8205	0,1795	0,5391	19,6615	0,1436	0,1872	8,4286
MRFMD	0,0987	0,9554	0,0446	0,9013	8,1616	0,0888	0,0824	8,5714
DSTEI	0,4354	0,8314	0,1686	0,5646	18,5179	0,1041	0,1648	9,1429

Table 5 Pixel-based evaluation of different motion detection methods applied to the "Dynamic Background"

category

	Recall	Specificity	FPR	FNR	PWC	Precision	F-Measure	RM _c
RGA	0,32604	0,99739	0,00261	0,67396	1,25771	0,44585	0,30555	3,00000
DSTEI	0,34040	0,96264	0,03736	0,65960	4,53876	0,21356	0,18193	5,00000
GMM	0,07816	0,99884	0,00116	0,92184	1,28203	0,43209	0,11900	5,28571
Simp-SOBS	0,52337	0,92515	0,07485	0,47663	7,89821	0,10130	0,16129	5,57143
MRFMD	0,11941	0,98458	0,01542	0,88059	2,65240	0,15423	0,09444	6,14286
FMTG	0,46085	0,90959	0,09041	0,53915	9,53249	0,12996	0,16795	6,42857
RAF	0,35967	0,91939	0,08061	0,64033	8,73891	0,09714	0,13346	7,14286
3FD	0,09905	0,98135	0,01865	0,90095	2,95550	0,17437	0,08254	7,28571
Eig-Bg	0,62761	0,89217	0,10783	0,37239	11,02858	0,07684	0,13219	7,28571
$\Sigma\Delta$	0,13895	0,98350	0,01650	0,86105	2,75199	0,07037	0,07060	7,57143
FD	0,22397	0,95006	0,04994	0,77603	5,86099	0,09671	0,10502	7,71429
STEI	0,42841	0,71230	0,28770	0,57159	29,06152	0,05091	0,07804	9,57143

Table 6 Pixel-based evaluation of different motion detection methods applied to the "Intermittent object" category

	Recall	Specificity	FPR	FNR	PWC	Precision	FMeasure	RM _c
$\Sigma\Delta$	0,22742	0,99530	0,00470	0,77258	6,00318	0,68200	0,31732	4,28571
Simp-SOBS	0,21610	0,99506	0,00494	0,78390	5,81846	0,65376	0,30207	5,42857
DSTEI	0,09327	0,99691	0,00309	0,90673	6,23954	0,69406	0,15943	5,85714
RGA	0,12612	0,99609	0,00391	0,87388	6,33705	0,53360	0,18253	6,28571
FD	0,04566	0,99873	0,00127	0,95434	6,43023	0,73456	0,08313	6,42857
FMTG	0,11714	0,99452	0,00548	0,88286	6,18409	0,66480	0,19018	6,42857
RAF	0,10976	0,99541	0,00459	0,89024	6,31262	0,65421	0,18066	6,71429
Eig-Bg	0,63616	0,87557	0,12443	0,36384	14,03169	0,46714	0,45021	7,00000
3FD	0,01516	0,99954	0,00046	0,98484	6,62883	0,72605	0,02929	7,14286
MRFMD	0,03628	0,99878	0,00122	0,96372	6,57922	0,67419	0,06807	7,28571
GMM	0,06211	0,99820	0,00180	0,93789	6,42132	0,58364	0,10818	7,28571
STEI	0,32070	0,90380	0,09620	0,67930	14,15520	0,27958	0,18753	7,85714

	Recall	Specificity	FPR	FNR	PWC	Precision	F-Measure	RM _c
Simp-SOBS	0,51954	0,98959	0,01041	0,48046	2,56486	0,66767	0,44959	2,71429
RGA	0,40264	0,99610	0,00390	0,59736	2,58883	0,59523	0,36304	3,71429
GMM	0,33327	0,99736	0,00264	0,66673	2,31369	0,65832	0,35273	3,71429
RAF	0,51335	0,98607	0,01393	0,48665	2,90861	0,51617	0,40144	4,57143
Eig-Bg	0,56639	0,94749	0,05251	0,43361	6,54513	0,54566	0,46997	5,85714
FD	0,45044	0,97505	0,02495	0,54956	4,09714	0,34237	0,31730	6,42857
FMTG	0,57796	0,95039	0,04961	0,42204	6,06386	0,23980	0,28403	6,57143
$\Sigma\Delta$	0,08207	0,99134	0,00866	0,91793	3,90652	0,50163	0,10016	7,14286
MRFMD	0,08464	0,98657	0,01343	0,91536	4,31021	0,11816	0,06137	8,85714
3FD	0,10544	0,98281	0,01719	0,89456	4,58337	0,11600	0,08011	9,14286
DSTEI	0,31088	0,95063	0,04937	0,68912	6,88456	0,13012	0,15748	9,28571
STEI	0,34130	0,79972	0,20028	0,65870	22,17830	0,18730	0,06510	10,00000

Table 7 Pixel-based evaluation of different motion detection methods applied to the "Low Framerate" category

Table 8 Pixel-based evaluation of different motion detection methods applied to the "Night video" category

	Recall	Specificity	FPR	FNR	PWC	Precision	F-Measure	RM _c
FD	0,26524	0,99547	0,00453	0,73476	2,01185	0,56769	0,35088	4,71429
DSTEI	0,40097	0,99043	0,00957	0,59903	2,24922	0,48116	0,42043	5,14286
3 FD	0,06949	0,99921	0,00079	0,93051	2,03676	0,70609	0,12229	5,28571
FMTG	0,56808	0,98238	0,01762	0,43192	2,63505	0,45533	0,46018	5,28571
Simp-SOBS	0,47254	0,98834	0,01166	0,52746	2,29129	0,44207	0,43995	5,28571
MRFMD	0,07002	0,99876	0,00124	0,92998	2,07952	0,56291	0,12237	5,57143
RAF	0,50793	0,98401	0,01599	0,49207	2,63158	0,42673	0,43843	5,71429
GMM	0,20595	0,99388	0,00612	0,79405	2,26189	0,39635	0,26142	7,00000
Eig-Bg	0,48550	0,97250	0,02750	0,51450	3,77828	0,31558	0,35541	7,71429
ΣΔ	0,03625	0,99749	0,00251	0,96375	2,27967	0,38100	0,05685	8,14286
RGA	0,32350	0,98592	0,01408	0,67650	2,84418	0,30709	0,29126	8,28571
STEI	0,45413	0,77635	0,22365	0,54587	22,85890	0,05566	0,09322	9,85714

	Recall	Specificity	FPR	FNR	PWC	Precision	F-Measure	RM _c
Simp-SOBS	0,50198	0,99044	0,00956	0,49802	3,07260	0,75207	0,59353	4,28571
RGA	0,32784	0,99372	0,00628	0,67216	3,61823	0,71265	0,43611	4,57143
GMM	0,24914	0,99518	0,00482	0,75086	3,61844	0,74109	0,34635	5,00000
FD	0,11852	0,99764	0,00236	0,88148	4,08282	0,71392	0,19762	6,14286
DSTEI	0,20761	0,99541	0,00459	0,79239	3,92670	0,67913	0,30582	6,28571
FMTG	0,30569	0,99083	0,00917	0,69431	3,94654	0,63377	0,39529	6,42857
3 FD	0,03776	0,99962	0,00038	0,96224	4,24996	0,77620	0,07113	6,85714
Eig-Bg	0,61292	0,95488	0,04512	0,38708	6,08321	0,50480	0,50255	7,14286
MRFMD	0,06100	0,99894	0,00106	0,93900	4,24903	0,69451	0,11048	7,28571
RAF	0,24641	0,99171	0,00829	0,75359	4,09855	0,62128	0,33949	7,42857
ΣΔ	0,07324	0,99648	0,00352	0,92676	4,39514	0,51865	0,12251	8,28571
STEI	0,71537	0,76417	0,23583	0,28463	23,76070	0,12635	0,20898	8,28571

Table 9 Pixel-based evaluation of different motion detection methods applied to the "Shadow" category

Table 10 Pixel-based evaluation of different motion detection methods applied to the "Thermal" category

	Recall	Specificity	FPR	FNR	PWC	Precision	F-Measure	RM _c
Eig-Bg	0,57527	0,98983	0,01017	0,42473	3,34477	0,75660	0,63940	4,71429
RAF	0,16894	0,99785	0,00215	0,83106	6,46159	0,77678	0,24840	4,85714
FD	0,08293	0,99952	0,00048	0,91707	6,76412	0,89736	0,13254	5,28571
FMTG	0,17280	0,99771	0,00229	0,82720	6,53223	0,76712	0,23493	5,42857
Simp-SOBS	0,30052	0,99103	0,00897	0,69948	6,14208	0,72833	0,40935	5,42857
DSTEI	0,09116	0,99884	0,00116	0,90884	6,80556	0,77026	0,13743	6,00000
3FD	0,03946	0,99975	0,00025	0,96054	6,90147	0,87329	0,06998	6,42857
RGA	0,14817	0,99652	0,00348	0,85183	6,69029	0,66375	0,23215	7,14286
MRFMD	0,01977	0,99979	0,00021	0,98023	6,97932	0,79833	0,03642	7,28571
GMM	0,07448	0,99857	0,00143	0,92552	6,79791	0,72397	0,13242	7,57143
STEI	0,41382	0,65387	0,34613	0,58618	33,18293	0,09735	0,15688	8,28571
ΣΔ	0,02021	0,99792	0,00208	0,97979	7,12201	0,40127	0,03848	9,57143

	Recall	Specificity	FPR	FNR	PWC	Precision	F-Measure	RM _c
RGA	0,37053	0,99522	0,00478	0,62947	0,89475	0,22000	0,24396	3,42857
GMM	0,15444	0,99975	0,00025	0,84556	0,46990	0,75562	0,24731	4,14286
Eig-Bg	0,78752	0,95435	0,04565	0,21248	4,71277	0,10395	0,15637	4,71429
Simp-SOBS	0,78287	0,95072	0,04928	0,21713	5,07985	0,11308	0,16392	5,28571
DSTEI	0,46520	0,97167	0,02833	0,53480	3,17950	0,05695	0,09098	5,71429
ΣΔ	0,34950	0,97966	0,02034	0,65050	2,48953	0,07998	0,08646	5,85714
RAF	0,50183	0,95535	0,04465	0,49817	4,79166	0,06753	0,09773	6,14286
MRFMD	0,16698	0,98938	0,01062	0,83302	1,56510	0,04329	0,05261	7,00000
FMTG	0,59875	0,91203	0,08797	0,40125	9,05480	0,05586	0,08904	7,28571
3FD	0,17101	0,96715	0,03285	0,82899	3,76600	0,03516	0,04327	8,57143
STEI	0,58499	0,81651	0,18349	0,41501	18,58043	0,03174	0,05193	9,28571
FD	0,33346	0,90664	0,09336	0,66654	9,71757	0,02896	0,04452	10,57143

Table 11 Pixel-based evaluation of different motion detection methods applied to the "Turbulence" category