# Counter Machines and Distributed Automata\* A Story about Exchanging Space and Time

Olivier Carton<sup>1</sup>, Bruno Guillon<sup>2</sup>, and Fabian Reiter<sup>3</sup>

<sup>1</sup> IRIF, Université Paris Diderot, France olivier.carton@irif.fr,
 <sup>2</sup> Department of Computer Science, University of Milan, Italy guillon.bruno+cs@gmail.com,
 <sup>3</sup> LSV, Université Paris-Saclay, France fabian.reiter@gmail.com

Abstract. We prove the equivalence of two classes of counter machines and one class of distributed automata. Our counter machines operate on finite words, which they read from left to right while incrementing or decrementing a fixed number of counters. The two classes differ in the extra features they offer: one allows to copy counter values, whereas the other allows to compute copyless sums of counters. Our distributed automata, on the other hand, operate on directed path graphs that represent words. All nodes of a path synchronously execute the same finite-state machine, whose state diagram must be acyclic except for self-loops, and each node receives as input the state of its direct predecessor. These devices form a subclass of linear-time one-way cellular automata.

# 1 Introduction

Space and time are the two standard resources for solving computational problems. Typically, the more of these resources a computing device has at its disposal, the harder the problems it can solve. In this paper, we consider two types of devices whose usages of space and time turn out to be dual to each other.

On the one hand, we look at counter machines, which can use a lot of space. In the way we define them here, these devices act as language recognizers. Just like classical finite automata, they take a finite word as input, read it once from left to right, and then decide whether or not to accept that word. However, in addition to having a finite-state memory, such a machine also has a fixed number of counters, which can store arbitrarily large integer values (and are initially set to zero). The machine has read access to those values up to some fixed threshold. Whenever it processes a symbol of the input word, it can deterministically change its internal state and simultaneously update each counter x to a new value that is expressed as the sum of values of several counters  $y_1, \ldots, y_n$  and a constant c. (Every update consumes an input symbol, i.e., there are no epsilon transitions.) Our main concern are two special cases of this model: sumless counter machines,

<sup>\*</sup> To appear in the proceedings of AUTOMATA 2018 (published by Springer).

which can increment, decrement and copy counter values but not sum them up, and *copyless* counter machines, which can compute arbitrary sums but not use the same counter more than once per update step. Both of these conditions entail that counter values can grow only linearly with the input length, and, as we will see, they yield in fact the same expressive power.

On the other hand, we look at distributed automata, which are devices that can use a lot of time. For our purposes, they also act as language recognizers, but their input word is given in form of a directed path graph whose nodes are labeled with the symbols of the word (such that the first symbol is on the source node). To run a distributed automaton on such a path, we first place a copy of the automaton on each node and initialize it to a state that may depend on the node's label. Then, the execution proceeds in an infinite sequence of synchronous rounds, where each node determines its next state as a function of its own current state and the current state of its incoming neighbor (i.e., the node to its left). Altogether, there are only a finite number of states, some of which are considered to be accepting. The automaton acts as a semi-decider and accepts the input word precisely if the last node of the path visits an accepting state at some point in time. Here, we are particularly interested in those distributed automata whose state diagram does not contain any directed cycles except for self-loops; we call them quasi-acyclic. They have the property that all nodes stop changing their state after a number of rounds that is linear in the length of the input word. Therefore, if a quasi-acyclic automaton accepts a given word, then it does so in linear time.

To sum up, we have a sequential model and a distributed model that consume space and time in opposite ways: given an input word of length n, a sumless or copyless counter machine uses time n and space linear in n, whereas a quasi-acyclic distributed automaton uses space n and linear time.<sup>4</sup> The purpose of this paper is to show that there really is a duality between the space of one model and the time of the other. In fact, we will prove that the two models are expressively equivalent. Besides being of independent interest, this result also relates to three separate branches of research.

Cellular automata. In theoretical computer science, cellular automata are one of the oldest and most well-known models of parallel computation (see, e.g., [Kar05]). They consist of an infinite array whose cells are each in one of a finite number of states and evolve synchronously according to a deterministic local rule. In this regard, a distributed automaton over a labeled directed path can be viewed as a (one-dimensional) one-way cellular automaton with some permanent boundary symbol delimiting the input word [Dye80]. This model has been studied as language recognizer, and differences between real time (i.e., time n for an input of length n) and linear time (i.e., time in  $\mathcal{O}(n)$ ) have been highlighted – see [Ter12] for a survey on language recognition by cellular automata. As explained below, our work initially takes its motivation from distributed computing, hence the

<sup>&</sup>lt;sup>4</sup> We assume that counter machines store the values of their counters in unary encoding, and we measure the space usage of a distributed automaton by the number of nodes.

choice of "distributed automata" rather than "cellular automata". Nevertheless, the results presented here may be viewed in terms of languages recognized by one-way cellular automata, with the technical difference that the input words are reversed with respect to the usual definition of one-way cellular automata.<sup>5</sup>

A long-standing open problem in this area is the question whether or not one-way cellular automata working in unrestricted time can recognize every language in DSPACE(n), i.e., the class of languages accepted by deterministic Turing Machines working in linear space. The latter actually coincides with the class of languages accepted by (two-way) cellular automata (see, e.g., [Kut08]). By relating a subclass of one-way cellular automata with counter machines working in linear space, our results might be considered as a new approach towards describing the expressiveness of one-way cellular automata. Our contribution concerns a class of (reversed) languages included in the class of languages recognized by linear-time one-way cellular automata. Indeed, the quasi-acyclic restriction on distributed automata corresponds to a special case of one-way cellular automata in which each cell may change its state only a bounded number of times during an execution [Vol81]. This is a strict subcase of one-way cellular automata working in linear time, as can be deduced, for instance, from [Vol82, Prop 3]. More precisely, quasi-acyclic distributed automata correspond to freezing cellular automata, which are cellular automata in which each state change of a cell is increasing according to some fixed order on the states [GOT15]. In particular, freezing cellular automata have bounded communication [KM10]. Conversely, as observed in [GOT15], each one-way cellular automaton with bounded communication can be easily transformed into an equivalent freezing one.

Counter machines. A classical result due to Minsky states that Turing machines have the same computational power as finite-state machines equipped with two integer counters that can be arbitrarily often incremented, decremented, and tested for zero [Min61]. Such devices are often referred to as Minsky machines. Their Turing completeness led Fischer, Meyer, and Rosenberg to investigate the space and time complexities of machines with an arbitrary number of counters, viewed as language recognizers. In [FMR68], they paid particular attention to real-time machines, where the number of increments and decrements per counter is limited by the length of the input word. Among many other things, they showed that increasing the number of counters strictly increases the expressive power of real-time machines, and that those devices become even more powerful if we equip them with the additional ability to reset counters to zero (in a single operation). Over four decades later, Petersen proved in [Pet11] that for machines with a single counter, real time with reset is equivalent to linear time without reset, and that for machines with at least two counters, linear time is strictly more expressive. A further natural extension of real-time machines is to allow values to be copied from one counter to another (again, in a single operation).

<sup>&</sup>lt;sup>5</sup> Contrary to distributed automata, one-way cellular automata are usually represented with information transiting from right to left, that is, a cell receives the state from its right neighbor and the leftmost cell decides acceptance of the input, see, e.g., [Kut08].

In [Dym79], Dymond showed that real-time machines with copy can be simulated by linear-time machines without copy.

The general version of the counter machines defined in this paper can also be seen as an extension of the real-time machines of Fischer, Meyer, and Rosenberg. In addition to the reset and copy operations, we allow counter values to be summed up. Our formal notation takes inspiration from cost register automata, which were introduced by Alur et al. in [ADD+13]. Moreover, the concept of copylessness is borrowed from there. The authors are not aware of any previous work dealing with the specific counter machines defined in this paper. However, it follows from [Dym79, Thm 2.1] and our main result that sumless and copyless counter machines form a subclass of the linear-time counter machines defined in [FMR68].

Distributed computing and logic. The original motivation for this paper comes from a relatively recent project that aims to develop a form of descriptive complexity [Imm99] for distributed computing [Lyn96, Pel00]. In that context, distributed automata are regarded as a class of weak distributed algorithms, for which it is comparatively easy to obtain characterizations by logical formulas. Basically, these automata are the same as those described above, except that they can run on arbitrary directed graphs instead of being confined to directed paths. In order to make this possible, each node is allowed to see the set of states of its incoming neighbors (without multiplicity) instead of just the state of its left neighbor. On graphs with multiple edge relations  $(E_1, \ldots, E_r)$ , the nodes see a separate set for each relation. The first result in this direction was obtained by Hella et al. in [HJK<sup>+</sup>15], where they showed that distributed automata with constant running time are equivalent to a variant of basic modal logic on graphs. The link with logic was further strengthened by Kuusisto in [Kuu13], where a logical characterization of unrestricted distributed automata was given in terms of a modal-logic-based variant of Datalog. Then, Reiter showed in [Rei17] that the least fixpoint fragment of the modal  $\mu$ -calculus captures an asynchronous variant of quasi-acyclic distributed automata. Motivated by these connections to modal logic, a field at the frontier between decidability and undecidability, the emptiness problem for distributed automata was investigated in [KR17]. The authors observed that the problem is undecidable for arbitrary automata on directed paths (which implies undecidability on arbitrary graphs), as well as for quasi-acyclic automata on arbitrary graphs. But now, the main result of the present paper supersedes both of these findings: since, by a simple reduction from the halting problem for Minsky machines, the emptiness problem for sumless and copyless counter machines is undecidable, we immediately obtain that the problem is also undecidable for quasi-acyclic distributed automata on directed paths. It must, however, be stressed that such undecidability results have been known for a long time within the community of cellular automata. For instance, it was shown by Seidel in [Sei79] that the emptiness problem for real-time one-way cellular automata is undecidable (see also [Mal02]). This was later strengthened by Kutrib and Malcher, who proved in [KM10] that the problem remains undecidable even if we restrict ourselves to automata with bounded communication. Thereby they

provided an undecidability result that is stronger than our corollary, given that quasi-acyclic distributed automata do not necessarily work in real time.

Outline. The remainder of the paper is devoted to proving our main result:

**Theorem 1.** The following three classes of devices are effectively equivalent.

- 1. Copyless counter machines on nonempty finite words.
- 2. Sumless counter machines on nonempty finite words.
- 3. Quasi-acyclic distributed automata on pointed directed paths.

All the necessary definitions are introduced in Section 2. The statement then follows from several translations provided in the subsequent sections: we have " $1 \rightarrow 2$ " by Proposition 7 in Section 3, then " $2 \rightarrow 3$ " by Propositions 9 and 10 in Sections 3 and 4, and finally " $3 \rightarrow 1$ " by Proposition 11 in Section 5. We conclude with a detailed summary of these translations in Section 6 (see Figure 4) and some perspectives for future work.

## 2 Preliminaries

We denote the set of nonnegative integers by  $\mathbb{N} = \{0, 1, 2, \dots\}$ , the set of positive integers by  $\mathbb{N}_+ = \mathbb{N} \setminus \{0\}$ , and the set of integers by  $\mathbb{Z} = \{\dots, -1, 0, 1, \dots\}$ . The power set of any set S is written as  $2^S$ . Furthermore, for values  $m, n \in \mathbb{Z}$  such that  $m \leq n$ , we define the interval notation  $[m:n] := \{i \in \mathbb{Z} \mid m \leq i \leq n\}$  and the cutoff function  $\mathrm{cut}_m^n$ , which truncates its input to yield a number between m and n. The latter is formally defined as  $\mathrm{cut}_m^n : \mathbb{Z} \to [m:n]$  such that  $\mathrm{cut}_m^n(i)$  is equal to m if i < m, to i if  $m \leq i \leq n$ , and to n if i > n.

Let  $\Sigma$  be a finite set of symbols. A *word* over  $\Sigma$  is a finite sequence  $w = a_1 \dots a_n$  of symbols in  $\Sigma$ . We write |w| for the length of w and  $\Sigma^+$  for the set of all nonempty words over  $\Sigma$ . A *language* over  $\Sigma$  is a subset of  $\Sigma^+$ .

Example 2 (running). As a running example, we consider the language L of nonempty words in  $\{a,b,c\}^+$  whose prefixes all have at least as many a's as b's and at least as many b's as c's:  $L = \{w \mid \text{for every prefix } u \text{ of } w, |u|_a \geq |u|_b \geq |u|_c\}$ , where  $|w|_{\sigma}$  denotes the number of  $\sigma$ 's in w, for  $\sigma \in \Sigma$ . For instance, the words aaabbc and aabbac belong to L, whereas the word abacac does not.

#### 2.1 Counter machines

Let X be a finite set of counter variables and h be a positive integer. We denote by  $\Xi(X,h)$  the set of counter expressions over X and h generated by the grammar  $e := x + e \mid c$ , where  $x \in X$  and  $c \in [-h:h]$ . An update function for X given h is a map  $\xi \in \Xi(X,h)^X$  that assigns a counter expression to each counter variable.

**Definition 3 (Counter Machine).** A k-counter machine with h-access over the alphabet  $\Sigma$  is a tuple  $M=(P,X,p_0,\tau,H)$ , where P is a finite set of states, X is a set containing precisely k distinct counter variables,  $p_0 \in P$  is an initial state,  $\tau : P \times [-h:h]^X \times \Sigma \to P \times \Xi(X,h)^X$  is a transition function, and  $H \subseteq P$  is a set of accepting states.

Such a counter machine "knows" the exact value of each counter that lies between the thresholds -h and h; values smaller than -h are "seen" as -h, and similarly, values larger than h are "seen" as h. Furthermore, it has the ability to add (in a single operation) constants between -h and h to its counters. The technical details are explained in the following.

Let  $M=(P,X,p_0,\tau,H)$  be a counter machine with h-access over the alphabet  $\Sigma$ , and let  $w=a_1\ldots a_n$  be a word in  $\Sigma^+$ . A valuation of X is a map  $\nu\in\mathbb{Z}^X$  that assigns an integer value to each counter variable  $x\in X$ . The initial valuation is  $\nu_0=\{x\mapsto 0\mid x\in X\}$ . Any valuation  $\nu\in\mathbb{Z}^X$  gives rise to an extended valuation  $\hat{\nu}\in\mathbb{Z}^{\Xi(X,h)}$ , which assigns values to counter expressions in the natural way, i.e.,  $\hat{\nu}(c)=c$  and  $\hat{\nu}(x+e)=\nu(x)+\hat{\nu}(e)$ , for  $c\in[-h:h]$  and  $x\in X$ . A memory configuration of M is a tuple  $C=(p,\nu)\in P\times\mathbb{Z}^X$ . The run of M on w is the sequence of memory configurations  $R=(C_0,\ldots,C_n)$  such that  $C_0=(p_0,\nu_0)$ , and if  $C_l=(p,\nu)$  and  $\tau(p,\cot^{+h}_{-h}\circ\nu,a_{l+1})=(p',\xi)$ , then  $C_{l+1}=(p',\hat{\nu}\circ\xi)$ . The machine M accepts the word w if it terminates in an accepting state, i.e., if  $C_n\in H\times\mathbb{Z}^X$ . The language of M (or language recognized by M) is the set of all words accepted by M.

We call an update function  $\xi \in \Xi(X,h)^X$  sumless if it does not allow sums of multiple counter variables, i.e., if for all  $x \in X$ , the expression  $\xi(x)$  is either c or y+c, for some  $c \in [-h:h]$  and  $y \in X$ . Note that such an update function allows us to copy the value of one counter to several others, since the same counter variable y may be used in more than one expression  $\xi(x)$ . On the other hand,  $\xi$  is copyless if every counter variable  $y \in X$  occurs in at most one expression  $\xi(x)$ , and at most once in that expression. (However, sums of distinct variables are allowed.) By allowing each counter to be used only once per step, this restriction ensures that the sum of all counter values can grow at most linearly with the length of the input word. A counter machine M is called sumless or copyless if its transition function  $\tau$  makes use only of sumless or copyless update functions, respectively. As shown in this paper, the two notions are expressively equivalent.

Example 4 (running). The language L from Example 2 is accepted by the sumless and copyless 2-counter machine  $M = (\{p, r\}, \{x, y\}, p, \tau, \{p\})$ , with  $\tau$  defined by:

$$\tau\big(s,(c_x,c_y),\sigma\big) = \begin{cases} \left(p,\,\{x\coloneqq x+1,\,\,y\coloneqq y\quad\,\}\right) & \text{if } s=p \quad \text{and } \sigma=a,\\ \left(p,\,\{x\coloneqq x-1,\,\,y\coloneqq y+1\}\right) & \text{if } s=p,\,\,c_x>0 \text{ and } \sigma=b,\\ \left(p,\,\{x\coloneqq x,\quad y\coloneqq y-1\}\right) & \text{if } s=p,\,\,c_y>0 \text{ and } \sigma=c,\\ \left(r,\,\{x\coloneqq x,\quad y\coloneqq y\quad\,\}\right) & \text{otherwise,} \end{cases}$$

where  $c_x$  and  $c_y$  denote the values  $\operatorname{cut}_{-1}^{+1} \circ \nu(x)$  and  $\operatorname{cut}_{-1}^{+1} \circ \nu(y)$  respectively. Intuitively, M uses the counter x to compare the number of a's with those of b's, and the counter y to compare the number of b's with those of c's. The counter x (respectively y) is incremented each time the letter a (respectively b) is read and it is decremented each time the letter b (respectively c) is read. When a counter with value 0 has to be decremented, the machine enters the rejecting sink state c.

#### 2.2 Distributed automata

Let  $\Sigma$  be a finite set of symbols. A  $\Sigma$ -labeled directed graph, abbreviated digraph, is a structure  $G = (V, E, \lambda)$ , where V is a finite nonempty set of nodes,  $E \subseteq V \times V$  is a set of directed edges, and  $\lambda \colon V \to \Sigma$  is a labeling function that assigns a symbol of  $\Sigma$  to each node. Isomorphic digraphs are considered to be equal. If v is a node in V, we call the pair (G, v) a pointed digraph with distinguished node v. Moreover, if uv is an edge in E, then u is called an incoming neighbor of v.

A directed path, or dipath, is a digraph  $G = (V, E, \lambda)$  that has a distinct last node  $v_{\text{last}}$  such that each node v in V has at most one incoming neighbor and exactly one way to reach  $v_{\text{last}}$  by following the directed edges in E. A pointed dipath is a pointed digraph  $(G, v_{\text{last}})$  that is composed of a dipath and its last node. We shall identify each word  $w \in \Sigma^+$  with the pointed  $\Sigma$ -labeled dipath of length |w| whose nodes are labeled with the symbols of w, i.e., the word  $a_1 a_2 \ldots a_n$  will be identified with the pointed dipath  $a_1 \rightarrow a_2 \rightarrow \cdots \rightarrow a_n \rightarrow a_n$ .

We first give a rather general definition of distributed automata on arbitrary digraphs, and then slightly modify our notation for the special case of dipaths.

**Definition 5 (Distributed Automaton).** A (finite) distributed automaton over  $\Sigma$ -labeled digraphs is a tuple  $A = (Q, \delta_0, \delta, F)$ , where Q is a finite set of states,  $\delta_0 \colon \Sigma \to Q$  is an initialization function,  $\delta \colon Q \times 2^Q \to Q$  is a transition function, and  $F \subseteq Q$  is a set of accepting states.

Let  $A = (Q, \delta_0, \delta, F)$  be a distributed automaton over  $\Sigma$ -labeled digraphs, and let  $G = (V, E, \lambda)$  be a corresponding digraph. The (synchronous) run of A on G is an infinite sequence  $\rho = (\rho_0, \rho_1, \rho_2, ...)$  of maps  $\rho_t \colon V \to Q$ , called configurations, which are defined inductively as follows, for  $t \in \mathbb{N}$  and  $v \in V$ :

$$\rho_0(v) = \delta_0(\lambda(v))$$
 and  $\rho_{t+1}(v) = \delta(\rho_t(v), \{\rho_t(u) \mid uv \in E\}).$ 

For  $v \in V$ , the automaton A accepts the pointed digraph (G, v) if v visits an accepting state at some point in the run  $\rho$  of A on G, i.e., if there exists  $t \in \mathbb{N}$  such that  $\rho_t(v) \in F$ .

The above definition could be easily extended to cover r-relational digraphs, i.e., digraphs with r edge relations  $E_1, \ldots, E_r$ , for some  $r \in \mathbb{N}_+$ . It suffices to choose a transition function of the form  $\delta \colon Q \times (2^Q)^r \to Q$ , thereby allowing the nodes to see a separate set of states for each of the r relations. With this, one could easily simulate two-way (one-dimensional) or even higher-dimensional cellular automata. However, for our purposes, a single edge relation is enough.

A trace of a distributed automaton  $A = (Q, \delta_0, \delta, F)$  is a finite nonempty sequence  $q_1, \ldots, q_n$  of states in Q such that for  $1 \leq i < n$ , we have  $q_i \neq q_{i+1}$  and  $\delta(q_i, S_i) = q_{i+1}$  for some  $S_i \subseteq Q$ . We say that A is quasi-acyclic if its set of traces is finite. In other words, A is quasi-acyclic if its state diagram does not contain any directed cycles, except for self-loops. In this case, we will refer to  $\ell = \max\{n \mid A \text{ has a trace of length } n\}$  as the maximum trace length of A. Furthermore, a quasi-acyclic automaton A is said to have at most (k+1) loops per trace if  $(k+1) = \max\{n \mid A \text{ has a trace containing } n \text{ looping states}\}$ . Here,

a looping state is a state  $q \in Q$  such that  $\delta(q, S) = q$  for some  $S \subseteq Q$ . Notice that every trace of a quasi-acyclic automaton must end in a looping state, since transition functions are defined to be total. (This is why we write "k + 1".)

In this paper, we regard distributed automata as word acceptors, and thus we restrict their input to dipaths. Therefore, in our particular context, a distributed automaton is the same thing as a (one-dimensional, reversed) one-way cellular automaton (see, e.g., [Ter12]). This allows us to simplify our notation: transition functions will be written as  $\delta \colon Q_\emptyset \times Q \to Q$ , where  $Q_\emptyset$  is a shorthand for  $Q \cup \{\emptyset\}$ . A node whose left neighbor's current state is p and whose own current state is p will transition to the new state  $\delta(p,q)$ ; if there is no left neighbor, p has to be replaced by  $\emptyset$ . Note that we have reversed the order of p and q with respect to their counterparts in Definition 5, as this seems more natural when restricted to dipaths. We say that the language of A (or language recognized by A) is the set of words, seen as pointed dipaths, accepted by A.

As usual, we say that two devices (i.e., counter machines or distributed automata) are *equivalent* if they recognize the same language.

Example 6 (running). We describe here a distributed automaton A that accepts the language L from Example 2, regarded as a set of dipaths (see Appendix A for a formal specification). To this end, we first reformulate the property that every prefix contains at least as many a's as b's and at least as many b's as c's: it is equivalent to the existence of an injective mapping from nodes labeled by b to nodes labeled by a and from nodes labeled by c to nodes labeled by b such that each node can only be mapped to some (possibly indirect) predecessor to its left. Our automaton a implicitly creates such an injective mapping by forwarding all a's and a's to the right until they are "consumed" by matching a's and a's.

The device uses two tracks that may contain the symbols a, b, or "-" i.e., its states are pairs in  $\{a, b, -\} \times \{a, b, -\}$ . Initially, a node labeled by the letter  $\sigma \in \Sigma = \{a, b, c\}$  is in the state (x, y), where x is equal to "-" if  $\sigma = a$ , to a if  $\sigma = b$ , and to b if  $\sigma = c$ , and y is equal to "-" if  $\sigma = c$ , and to  $\sigma$ otherwise. The first track is the expectation track; its content indicates which letter the node should receive from its left neighbor in order to eventually accept (the special symbol "-" means "nothing is expected"). The second track is the communication track; its content is sent to the node's right neighbor (the special symbol "-" means "nothing is sent"). If a node is expecting a letter  $\sigma$  and receives  $\sigma$  from its left neighbor, then that node switches to the state (-,-). This means that the node is no longer expecting any letter and does not transmit anything to its right neighbor (since the letter  $\sigma$  has already been "consumed"). Additionally, A uses two special states  $\perp$  and  $\top$ , which propagate errors and acceptance, respectively. When a node enters one of these two states, it stays in that state forever. An error always propagates to the right neighbor. In contrast, a node enters state  $\top$  if it receives an acceptance message from the left (i.e., it receives  $\top$  or  $\emptyset$ ) and its expectation has been fulfilled.

Figure 1 shows the runs of A on the dipaths aabbac (accepted) and abacac (rejected). Observe that A is not quasi-acyclic, since, for instance, the last node of the dipath aabbac switches from state (-, -) to (-, b) and then again to (-, -).

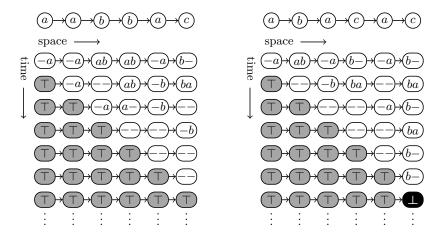


Fig. 1. The runs of the distributed automaton from Example 6 on aabbac and abacac.

# 3 Translating between counter machines

We start with the translation from copyless to sumless counter machines, followed by two constructions that allow us, in some cases, to focus on counters with non-negative values and 1-access. Note that the proofs in this section are merely sketched (see Appendix B for full proofs).

**Proposition 7.** For every copyless k-counter machine with h-access, we can effectively construct an equivalent sumless  $(2^k)$ -counter machine with  $(k \cdot h)$ -access.

Proof (sketch). The idea is simply to introduce a dedicated counter for each subset of counters Y of the original machine M, and use this dedicated counter to store the sum of values of the counters in Y. Call this sum the value of Y. Since M is copyless, it uses each of its counters at most once in any update function  $\xi$ . Therefore, the next value of Y with respect to  $\xi$  can be expressed in terms of the current value of some other subset Y' and a constant between  $-|Y| \cdot h$  and  $|Y| \cdot h$ . This allows us to derive from  $\xi$  a sumless update function  $\xi'$  that operates on subsets of counters and uses constants in [-kh:kh].

Sometimes it is helpful to assume that a counter machine never stores any negative values in its counters. For copyless and sumless machines, this does not lead to a loss of generality. We only need the statement for sumless machines, but in fact Proposition 7 implies that it also holds for copyless machines (at the cost of increasing the number of counters).

**Proposition 8.** For every sumless k-counter machine with h-access, we can effectively construct an equivalent machine that is also sumless with k counters and h-access, but whose counters never store any negative values.

*Proof* (sketch). It suffices to represent each counter x of the original machine in such a way that the absolute value of x is stored in a counter and its sign is

retained in finite-state memory. As the machine is sumless, we do not have to deal with the issue of computing the sum of a positive and a negative counter value.  $\Box$ 

In Definition 3, we have introduced counter machines with h-access, for some arbitrary  $h \in \mathbb{N}_+$ . This simplifies some of our proofs, but we could have imposed h=1 without losing any expressive power. The following proposition states this in full generality, although the (easier to prove) restriction to sumless machines would be sufficient to establish our main result.

**Proposition 9.** For every k-counter machine M with h-access, we can effectively construct an equivalent  $(h \cdot k)$ -counter machine M' with 1-access. If M is copyless or sumless, then so is M'. Moreover, if M is sumless, M' requires only k counters.

*Proof* (sketch). The key idea is that M' represents each counter x of M by h counters  $x_0, \ldots, x_{h-1}$  over which the value of x is distributed as uniformly as possible. That is, the value of x is equal to the sum of the values of  $x_0, \ldots, x_{h-1}$ , and any two of the latter values differ by at most 1. If M is sumless, there is a simpler way: it suffices to represent x by a single counter storing the value of x divided by h, and to keep track of the remainder in the finite-state memory.  $\square$ 

#### 4 From counter machines to distributed automata

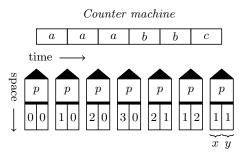
Next, we present the translation from sumless counter machines to quasi-acyclic distributed automata (see Appendix C for a complete proof).

**Proposition 10.** For every sumless k-counter machine with 1-access, we can effectively construct an equivalent quasi-acyclic distributed automaton with at most (k+2) loops per trace.

*Proof (sketch)*. Our construction uses classical techniques from cellular automata theory, similar to simulations of finite automata (see, e.g., [Kut08, Lem 11]) and counter machines (see, e.g., [GOT15, Thm 1]) by one-way cellular automata. Let us point out that, contrary to the construction in [GOT15], we allow the copy operation on counters here. An example of the simulation is shown in Figure 2.

We now explain the main idea. On an input dipath corresponding to some word w, the sequence of states traversed by our distributed automaton at the i-th node is an encoding of the memory configuration  $(p, \nu)$  that is reached by the simulated counter machine after reading the i-th symbol of w. (The initial configuration is not encoded.) This sequence of states is of the following form:

delay phase		count	final phase						
$k \text{ counter} $ $\text{tracks} $ $\text{transition} $ $\text{track} $ $\sigma$	$ \begin{array}{c c}     \hline                                $	$ \begin{array}{c cccc} 1 & 1 \\ \vdots & \vdots \\ 0 & \bot \\ p, \xi & p, \xi \end{array} $	$ \begin{array}{c} 1\\ \vdots\\ p,\xi \end{array} $	$ \begin{array}{c} 1 \\ \vdots \\ p, \xi \end{array} $	$0$ $\vdots$ $p, \xi$	$ \begin{array}{c} \bot \\ \vdots \\ p, \xi \end{array} $	$\vdots$ $p, \xi$	$\vdots$ $p, \xi$	
$\longrightarrow$ time $\longrightarrow$									



The left-hand side illustrates the run of the 2-counter machine from Example 4 on the word aaabbc. On the right-hand side, this machine is simulated by a quasi-acyclic distributed automaton running on the corresponding  $\{a, b, c\}$ -labeled dipath. Each node of the dipath traverses a sequence of states that encodes the memory configuration reached by the counter machine after reading the node's label. (The initial configuration is left implicit.) Note that only the two counter tracks of the automaton are shown, i.e., the transition track is not depicted. States represented in gray contain the respective node's label  $\sigma \in \{a, b, c\}$  in their transition track, whereas black or white states contain the machine's state p and some counter update function  $\xi$ , both determined using the machine's transition function  $\tau$ .

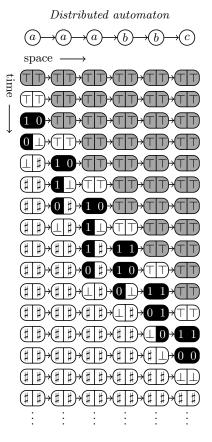


Fig. 2. Simulating a counter machine with a distributed automaton to prove Proposition 10. The depicted counter machine is the same as in Example 4. But the resulting automaton differs from the one given in Example 6. In particular, it is quasi-acyclic.

Here, each rectangular block represents a state of the distributed automaton. The symbol  $\sigma$  corresponds to the node's label and  $\xi$  is the update function that has been used to enter the memory configuration  $(p, \nu)$ . Counter values are encoded in unary, i.e., the value  $\nu(x)$  of a counter x is the number of 1's on the associated counter track. (By Proposition 8, we assume the values are never negative.)

The delay phase is used to leave enough time for information to transit. We increase it by 2 at each position, in order to be able to compute decrementation. Hence, at the i-th node, the delay phase lasts for (2i-1) rounds. (This corresponds to the gray states in Figure 2.)

Since each counter track associated with a counter x contains a sequence of the form  $T^{2i}1^{\nu(x)}0\perp\sharp^{\omega}$ , we are guaranteed that the simulating distributed automaton has at most (k+2) loops per trace.

## 5 From distributed automata to counter machines

As the last piece of the puzzle, we now show how to convert a quasi-acyclic distributed automaton into an equivalent copyless counter machine (see Appendix D for a complete proof).

**Proposition 11.** For every quasi-acyclic distributed automaton with at most (k+1) loops per trace and maximum trace length  $\ell$ , we can effectively construct an equivalent copyless k-counter machine with  $\ell$ -access.

*Proof* (sketch). Basically, after our counter machine M has read the i-th symbol of the input word w, its memory configuration will represent the sequence of states traversed by the simulated distributed automaton A at the i-th node of the dipath corresponding to w. This exploits the quasi-acyclicity of A to represent the infinite sequence of states traversed by a node as a finite sequence of pairs in  $Q \times (\mathbb{N}_+ \cup \{\infty\})$ , where values other than 1 and  $\infty$  are stored in the counters. An example illustrating the construction is provided in Figure 3.

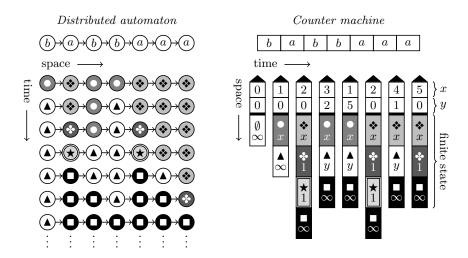


Fig. 3. Simulating a distributed automaton with a counter machine to prove Proposition 11. The left-hand side depicts the run of a quasi-acyclic distributed automaton on the  $\{a,b\}$ -labeled dipath that corresponds to the word babbaaa. This automaton has at most three loops per trace; its set of states Q consists of the states  $\diamondsuit, \bullet, \blacktriangle, \blacksquare$ , which have self-loops, and the states  $\diamondsuit, \star$ , which do not. On the right-hand side, the automaton is simulated by a copyless 2-counter machine whose memory configurations encode infinite sequences of states of the automaton as finite sequences of pairs in  $Q \times (\mathbb{N}_+ \cup \{\infty\})$ . Values different from 1 and  $\infty$  are stored in the two counters x and y.

The crux of the proof is the following: if the *i*-th node remains in the same state for more than  $\ell$  rounds, then (by quasi-acyclicity) the sequence of states traversed during that time by the (i + 1)-th node must become constant (i.e.,

repeating always the same state) no later than the  $\ell$ -th round. Thus, to compute the entire state sequence of the (i+1)-th node, M does not need to know the exact numbers of state repetitions in the i-th node's sequence. It only needs to know these numbers up to threshold  $\ell$  and be able to sum them up.

#### 6 Conclusion

We have now completed the proof of Theorem 1, which states the equivalence of (1) copyless and (2) sumless counter machines on finite words and (3) quasi-acyclic distributed automata on pointed dipaths. More precisely, we have established the following translatability results, which are visualized in Figure 4:

- 1. A copyless k-counter machine with h-access can be translated into an equivalent sumless  $(2^k)$ -counter machine with  $(k \cdot h)$ -access (by Proposition 7).
- 2. A sumless k-counter machine with h-access, can be transformed into an equivalent (sumless k-counter) machine that has merely 1-access (by Proposition 9), which in turn can be translated into an equivalent quasi-acyclic distributed automaton with at most (k+2) loops per trace (by Proposition 10).
- 3. A quasi-acyclic distributed automaton with at most (k+1) loops per trace and maximum trace length  $\ell$  can be translated into an equivalent copyless k-counter machine with  $\ell$ -access (by Proposition 11).

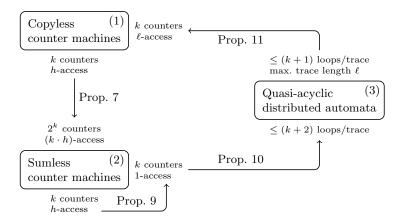


Fig. 4. The translations involved in the proof of Theorem 1.

This cycle of translations suggests that the number of counters of copyless and sumless counter machines is closely related to the maximum number of loops per trace of quasi-acyclic distributed automata. However, the precise relationship is left open. In particular, as of the time of writing, the authors do not know whether the exponential blow-up of the number of counters in Proposition 7 could be avoided.

In addition, there are several natural directions in which the present work might be extended. First of all, the models of computation concerned by Theorem 1 are special cases of two more general classes of word acceptors, namely the unrestricted counter machines of Definition 3 and the unrestricted distributed automata of Definition 5 on pointed dipaths (or equivalently, reversed one-way cellular automata). It is thus natural to ask whether our result carries over to stronger (sub)classes of counter machines and distributed automata. Instead of counter machines, one might also consider sequential machines with more freely accessible memory, such as restricted read-write tapes. Second, one could conversely try to establish similar connections for weaker classes of devices. In particular, it would be interesting to find a distributed characterization of the real-time counter machines of Fischer, Meyer, and Rosenberg [FMR68], which are both copyless and sumless. Third, all of the models considered in this paper are one-way, in the sense that counter machines scan their input from left to right and distributed automata on dipaths send information from left to right. Hence, another obvious research direction would be to investigate the connections between (suitably defined) two-way versions. Finally, for the sake of presentational simplicity, we have only looked at deterministic models. It seems, however, that our proofs could be easily extended to cover nondeterministic or even alternating devices. We leave this open for future work.

# Acknowledgments

We are grateful to the anonymous reviewers for their constructive comments. We also thank Martin Kutrib and Pierre Guillon for interesting discussions, especially concerning the connection of our results with the field of cellular automata. This work was partially supported by the ERC project EQualIS (FP7-308087) and the DeLTA project (ANR-16-CE40-0007).

# References

- [ADD+13] R. Alur, L. D'Antoni, J.V. Deshmukh, M Raghothaman & Y. Yuan (2013): Regular Functions and Cost Register Automata. In: LICS'13, IEEE Computer Society, pp. 13–22, doi:10.1109/LICS.2013.65.
- [Dye80] C.R. Dyer (1980): One-Way Bounded Cellular Automata. Information and Control 44(3), pp. 261–281, doi:10.1016/S0019-9958(80)90164-3.
- [Dym79] P.W. Dymond (1979): Indirect addressing and the time relationships of some models of sequential computation. Computers & Mathematics with Applications 5(3), pp. 193–209, doi:10.1016/0898-1221(79)90042-7.
- [FMR68] P.C. Fischer, A.R. Meyer & A.L. Rosenberg (1968): Counter Machines and Counter Languages. Mathematical Systems Theory 2(3), pp. 265–283, doi:10.1007/BF01694011.
- [GOT15] É. Goles, N. Ollinger & G. Theyssier (2015): Introducing Freezing Cellular Automata. In: Cellular Automata and Discrete Complex Systems, TUCS Lecture Notes 24, Turku, Finland, pp. 65–73. Hal-id: hal-01294144.

- [HJK<sup>+</sup>15] L. Hella, M. Järvisalo, A. Kuusisto, J. Laurinharju, T. Lempiäinen, K. Luosto, J. Suomela & J. Virtema (2015): Weak models of distributed computing, with connections to modal logic. Distributed Computing 28(1), pp. 31–53, doi:10.1007/s00446-013-0202-3.
- [Imm99] N. Immerman (1999): Descriptive complexity. Graduate texts in computer science, Springer, doi:10.1007/978-1-4612-0539-5.
- [Kar05] J. Kari (2005): Theory of cellular automata: A survey. Theor. Comput. Sci. 334(1-3), pp. 3-33, doi:10.1016/j.tcs.2004.11.021.
- [KM10] M. Kutrib & A. Malcher (2010): Cellular automata with sparse communication. Theor. Comp. Sci. 411(38-39), pp. 3516-3526, doi:10.1016/j.tcs.2010.05.024.
- [KR17] A. Kuusisto & F. Reiter (2017): Emptiness Problems for Distributed Automata. In: GandALF'17, EPTCS 256, pp. 210–222, doi:10.4204/EPTCS.256.15.
- [Kut08] M. Kutrib (2008): Cellular Automata A Computational Point of View. In: New Developments in Formal Languages and Applications, 113, Springer, pp. 183–227, doi:10.1007/978-3-540-78291-9\_6.
- [Kuu13] A. Kuusisto (2013): Modal Logic and Distributed Message Passing Automata. In: CSL'13, LIPIcs 23, pp. 452–468, doi:10.4230/LIPIcs.CSL.2013.452.
- [Lyn96] N.A. Lynch (1996): Distributed Algorithms. Morgan Kaufmann.
- [Mal02] A. Malcher (2002): Descriptional Complexity of Cellular Automata and Decidability Questions. Journal of Automata, Languages and Combinatorics 7(4), pp. 549–560.
- [Min61] M.L. Minsky (1961): Recursive Unsolvability of Post's Problem of "Tag" and other Topics in Theory of Turing Machines. Annals of Mathematics 74(3), pp. 437–455, doi:10.2307/1970290.
- [Pel00] D. Peleg (2000): Distributed Computing: A Locality-Sensitive Approach. SIAM Monographs on Discrete Mathematics and Applications 5, Society for Industrial and Applied Mathematics (SIAM), doi:10.1137/1.9780898719772.
- [Pet11] H. Petersen (2011): Simulations by Time-Bounded Counter Machines. Int. J. Found. Comput. Sci. 22(2), pp. 395–409, doi:10.1142/S0129054111008106.
- [Rei17] F. Reiter (2017): Asynchronous Distributed Automata: A Characterization of the Modal Mu-Fragment. In: ICALP'17, LIPIcs 80, pp. 100:1–100:14, doi:10.4230/LIPIcs.ICALP.2017.100.
- [Sei79] S.R. Seidel (1979): Language recognition and the synchronization of cellular automata. Technical Report 79-02, Department of Computer Science, University of Iowa.
- [Ter12] V. Terrier (2012): Language Recognition by Cellular Automata. In: Handbk. of Nat. Comp., Springer, pp. 123–158, doi:10.1007/978-3-540-92910-9\_4.
- [Vol81] R. Vollmar (1981): On Cellular Automata with a Finite Number of State Changes. In Walter Knödel & Hans Jürgen Schneider, editors: Parallel Processes and Related Automata, 3, Springer, Vienna, pp. 181–191, doi:10.1007/978-3-7091-8596-4\_13.
- [Vol82] R. Vollmar (1982): Some remarks about the "efficiency" of polyautomata. International Journal of Theoretical Physics 21(12), pp. 1007–1015, doi:10.1007/BF02084165.

# A Supplement to the preliminaries

Example (6). The distributed automaton A from Example 6 in Section 2 can be formally described as follows:  $A = (Q, \delta_0, \delta, F)$ , where

$$\begin{array}{ll} -\ Q = \{a,b,-\}^2 \cup \{\top,\bot\} \ \text{and} \ F = \{\top\}; \\ -\ \delta_0 \colon \varSigma \to Q \ \text{is defined by} \ \delta_0(a) = (-,a), \ \delta_0(b) = (a,b) \ \text{and} \ \delta_0(c) = (b,-); \\ -\ \delta \colon Q_\emptyset \times Q \to Q \ \text{is defined by} \end{array}$$

$$\delta((x',y'),(x,y)) = \begin{cases} (-,-) & \text{if } y' = x, \\ (x,y') & \text{otherwise,} \end{cases} \qquad \delta(\bot,(x,y)) = \bot,$$
 
$$\delta(\top,(x,y))$$
 
$$\delta(\emptyset,(x,y)) = \{ (x,y') & \text{otherwise,} \} \qquad \delta(\bot,\bot) = \bot,$$
 
$$\delta(\top,\top) = \delta(\emptyset,\top) = \top,$$
 
$$\delta(\top,\bot) = \delta(\emptyset,\bot) = \bot,$$

for  $x, x', y, y' \in \{a, b, -\}$ , and for completeness, all images of  $\delta$  that are not specified above (because they correspond to useless transitions) are sent to state  $\bot$ .

We make two further observations. First, notice that some states in Q cannot be reached, namely the states (a, a) and (b, b), since receiving a letter implies not expecting it anymore. Thus, these two states can be eliminated from Q without changing the accepted language. Second, A is not quasi-acyclic. Indeed, a node may for instance switch from state (-, -) to state (-, b) and then again to (-, -), as can be seen on the last node of the dipath aabbac in Figure 1. Nevertheless, as seen in Section 4, from the sumless counter machine of Example 4, we can construct an equivalent quasi-acyclic distributed automaton (see Figure 2).

Link with one-way cellular automata

**Lemma 12.** Let A be a quasi-acyclic distributed automaton with k states and  $w = v_1v_2 \cdots v_n$  be a labeled dipath of length n. Then, the run  $\rho = (\rho_0, \rho_1, \ldots)$  of A on w satisfies: for each  $i \in [1:n]$  and each j > ki we have  $\rho_j(v_i) = \rho_{j-1}(v_i)$ .

*Proof.* We proceed by induction on i. If i=1, as the first node always receives the information  $\emptyset$ , it evolves only dependently of its current state. Hence, after at most k+1 steps some repetitions of state occurs. By quasi-acyclicity this repetition occurs at two successive time, while by determinism, the position stays in that repeated state forever.

Let 0 < i < n be fixed, and suppose that for each j > ki we have  $\rho_j(v_i) = \rho_{j-1}(v_i)$ . We consider the (i+1)-th node  $v_{i+1}$  of w. By induction hypothesis, after ki initial steps, this node always receive the same information from its predecessor, namely, the state  $\rho_{ki}(v_i)$ . Hence, from that point, after at most k steps, the node  $v_{i+1}$  enters a state which is repeated at the next step, by quasi-acyclicity of A. Finally, by determinism, this state is repeated forever. In other words,  $\rho_j(v_{i+1}) = \rho_{k(i+1)}(v_{i+1})$  for each j > k(i+1).

**Proposition 13.** Quasi-acyclic distributed automata are a special case of (one-dimensional, reversed) one-way cellular automata working in linear time.

# B Translating between counter machines

**Proposition (7).** For every copyless k-counter machine with h-access, we can effectively construct an equivalent sumless  $(2^k)$ -counter machine with  $(k \cdot h)$ -access.

*Proof.* The idea is simply to introduce a dedicated counter for each subset of counters Y of the original machine M, and use this dedicated counter to store the sum of values of the counters in Y. Call this sum the *value* of Y. Since M is copyless, it uses each of its counters at most once in any update function  $\xi$ . Therefore, the next value of Y with respect to  $\xi$  can be expressed in terms of the current value of some other subset Y' and a constant between  $-|Y| \cdot h$  and  $|Y| \cdot h$ . This allows us to derive from  $\xi$  a sumless update function  $\xi'$  that operates on subsets of counters and uses constants in [-kh:kh].

Formally, let  $M=(P,X,p_0,\tau,H)$  be a copyless machine with h-access, over the alphabet  $\Sigma$ . We construct the sumless machine  $M'=(P,X',p_0,\tau',H)$  with (kh)-access such that  $X'=2^X$  and the result of the transition  $\tau'(p,\bar{\nu}',a)$  is defined as follows, for any state  $p\in P$ , any (kh)-truncated valuation  $\bar{\nu}'\in [-kh:kh]^{X'}$ , and any symbol  $a\in \Sigma$ . To simplify the formalization, let  $\bar{\nu}$  be the h-truncated valuation of M represented by  $\bar{\nu}'$ , that is,  $\bar{\nu}(x)=\mathrm{cut}_{-h}^{+h}(\bar{\nu}'(\{x\}))$  for  $x\in X$ , and assume that  $\tau(p,\bar{\nu},a)=(q,\xi)$ . Based on this, we define  $\tau'(p,\bar{\nu}',a)=(q,\xi')$ , where for  $Y\subseteq X$ ,

$$\xi'(Y) = \bigcup_{x \in Y} \operatorname{vars}(\xi(x)) + \sum_{x \in Y} \operatorname{const}(\xi(x)).$$

Here,  $\operatorname{vars}(\xi(x))$  denotes the set of counter variables that occur in the expression  $\xi(x)$ , and similarly,  $\operatorname{const}(\xi(x))$  denotes the constant  $c \in [-h:h]$  that occurs in that expression.

**Proposition (8).** For every sumless k-counter machine with h-access, we can effectively construct an equivalent machine that is also sumless with k counters and h-access, but whose counters never store any negative values (regardless of the input word).

*Proof.* It suffices to represent each counter x of the original machine in such a way that the absolute value of x is stored in a counter and its sign is remembered in finite-state memory. Since the machine is sumless, we do not have to deal with the problem of computing the sum of a positive and a negative counter value.

For the sake of completeness, let us perform a formal construction. Given the sumless machine  $M=(P,X,p_0,\tau,H)$  with h-access over the alphabet  $\Sigma$ , we construct the sumless machine  $M'=(P',X,p'_0,\tau',H')$  such that  $P'=P\times \{-1,1\}^X$ ,  $p'_0=(p_0,\{x\mapsto 1\mid x\in X\})$ ,  $H'=H\times \{-1,1\}^X$ , and the outcome of the transition  $\tau'((p,\alpha),\bar{\nu}',a)$  is defined as follows, for any state  $(p,\alpha)\in P'$ , any h-truncated valuation  $\bar{\nu}'\in [0:h]^X$ , and any symbol  $a\in \Sigma$ . Assume that  $\tau(p,\bar{\nu},a)=(q,\xi)$ , where  $\bar{\nu}\in [-h:h]^X$  is the h-truncated valuation of M represented by  $\alpha$  and  $\bar{\nu}'$ , i.e.,  $\bar{\nu}(x)=\alpha(x)\cdot\bar{\nu}'(x)$  for  $x\in X$ . Based on this, we

define  $\tau'((p,\alpha),\bar{\nu}',a)=((q,\beta),\xi')$  such that for every  $x\in X$  with  $\xi(x)=c$ ,

$$\beta(x) = 1$$
 and  $\xi'(x) = c$  if  $c \ge 0$ ,

$$\beta(x) = -1$$
 and  $\xi'(x) = -c$  otherwise,

and for every  $x \in X$  with  $\xi(x) = y + c$ ,

$$\beta(x) = \alpha(y)$$
 and  $\xi'(x) = y + \alpha(y) \cdot c$  if  $\bar{\nu}'(y) + \alpha(y) \cdot c \ge 0$ ,

$$\beta(x) = -\alpha(y)$$
 and  $\xi'(x) = |c| - \bar{\nu}'(y)$  otherwise.

There are no other cases to consider, since M does not compute sums of multiple counters.

**Proposition (9).** For every k-counter machine M with h-access, we can effectively construct an equivalent  $(h \cdot k)$ -counter machine M' with 1-access. If M is copyless or sumless, then so is M'. Furthermore, if M is sumless, then M' requires only k counters.

*Proof.* The key idea is that M' represents each counter x of M by h counters  $x_0, \ldots, x_{h-1}$  over which the value of x is distributed as uniformly as possible. That is, the value of x is equal to the sum of the values of  $x_0, \ldots, x_{h-1}$ , and any two of the latter values differ by at most 1. To this end, we first make the following observations.

We can represent any integer  $n \in \mathbb{Z}$  as an (h+1)-tuple  $\langle n \rangle_h = (n_0, \dots, n_{h-1} : r_n)$ , where

$$n_i \coloneqq \begin{cases} \lceil n/h \rceil & \text{if } i < r_n \\ \lfloor n/h \rfloor & \text{otherwise} \end{cases}$$
 and  $r_n \coloneqq n \mod h$ ,

for  $0 \le i < h$ . Note that  $\sum_{0 \le i < h} (n_i) = n$ . We now define an addition operator  $\oplus$  on such tuple representations that is consistent with the usual addition on integers. Consider  $\ell, m \in \mathbb{Z}$  such that  $\ell + m = n$ , and let  $\langle \ell \rangle_h = (\ell_0, \dots, \ell_{h-1} : r_\ell)$  and  $\langle m \rangle_h = (m_0, \dots, m_{h-1} : r_m)$ . We require that  $\langle \ell \rangle_h \oplus \langle m \rangle_h := \langle \ell + m \rangle_h = \langle n \rangle_h$ . Rather conveniently,  $\oplus$  can be evaluated directly on the tuples  $\langle \ell \rangle_h$  and  $\langle m \rangle_h$ , without first computing the represented integers  $\ell$  and m: it is a routine exercise to verify that

$$n_i = \ell_i + m_{(i-r_\ell) \bmod h}$$
 and  $r_n = (r_\ell + r_m) \bmod h$ . (\*)

The significant point here is that it suffices to know the value of  $r_{\ell}$  (or, by symmetry,  $r_m$ ) in order to determine which sums of the form  $\ell_i + m_j$  yield the components of  $\langle n \rangle_h$ . We do not need to know the values of  $\ell_i$  and  $m_j$ , only be able to compute their sum. Hence, it makes sense to extend the domain of definition of  $\oplus$  to tuples of the form  $(e_0, \ldots, e_{h-1} : r_e)$ , where  $e_0, \ldots, e_{h-1}$  are counter expressions and  $r_e$  is an integer in [0:h-1]. On such tuples, the definition of  $\oplus$  is completely analogous to (\*), we simply use counter expressions instead of integer values. (It does not matter that this extended version of  $\oplus$  is not commutative.)

Coming back to our actual goal, let X be the set of counter variables of M and assume we are given a function  $\alpha \colon X \to [0 \colon h-1]$ . The idea is that  $\alpha$  will be stored in the finite-state memory of M' and satisfy  $\alpha(x) = (\nu(x) \bmod h)$  for the current valuation  $\nu$  of X. For each counter  $x \in X$ , the machine M' will have h counters  $x_0, \ldots, x_{h-1}$  valuated by  $\nu'$  such that  $\langle \nu(x) \rangle_h = (\nu'(x_0), \ldots, \nu'(x_{h-1}) \colon \alpha(x))$ . To implement this, we define the following function  $T_\alpha$ , which translates each counter expression e of M to the corresponding counter expressions  $e_0, \ldots, e_{h-1}$  used by M' to simulate e with respect to  $\alpha$ :

$$T_{\alpha}(x+e) = (x_0, \dots, x_{h-1} : \alpha(x)) \oplus T_{\alpha}(e)$$
 and  $T_{\alpha}(c) = \langle c \rangle_h$ ,

for  $x \in X$  and  $c \in [-h:h]$ . Notice that a counter expression containing a constant between -h and h gets translated to h expressions with constants between -1 and 1.

Let us now formally construct the machine M'. Given  $M = (P, X, p_0, \tau, H)$  with h-access over the alphabet  $\Sigma$ , we define  $M' = (P', X', p'_0, \tau', H')$  with 1-access such that

$$P' = P \times [0:h-1]^X, X' = \{x_i \mid x \in X \text{ and } 0 \le i < h\},$$
  
$$p'_0 = (p_0, \{x \mapsto 0 \mid x \in X\}), H' = H \times [0:h-1]^X,$$

and the result of  $\tau'((p,\alpha), \bar{\nu}', a)$  is defined as follows, for any state  $(p,\alpha) \in P'$ , any 1-truncated valuation  $\bar{\nu}' \in [-1:1]^{X'}$ , and any symbol  $a \in \Sigma$ . Let  $\bar{\nu} \in [-h:h]^X$  be the corresponding h-truncated valuation of M that is encoded by  $\alpha$  and  $\bar{\nu}'$ , i.e.,

$$\bar{\nu}(x) = \begin{cases} h & \text{if } \bar{\nu}'(x_{h-1}) = 1, \\ \alpha(x) & \text{if } \bar{\nu}'(x_{h-1}) = 0 \\ \alpha(x) - h & \text{if } \bar{\nu}'(x_{h-1}) = -1 \text{ and } \bar{\nu}'(x_0) = 0, \\ -h & \text{otherwise,} \end{cases}$$
 (†)

for  $x \in X$ , and assume that  $\tau(p, \bar{\nu}, a) = (q, \xi)$ . Then we have  $\tau'(p, \alpha), \bar{\nu}', a = ((q, \beta), \xi')$ , where for  $0 \le i < h$  and  $x \in X$  with  $T_{\alpha}(\xi(x)) = (e_0, \dots, e_{h-1} : r_e)$ ,

$$\beta(x) = r_e$$
 and  $\xi'(x_i) = e_i$ .

Now it is straightforward to see that if M is copyless or sumless, then so is M'. In particular, if M is sumless, then for all  $x \in X$ , the expression  $\xi(x)$  is either c or y+c, for some  $c \in [-h:h]$  and  $y \in X$ . By looking at our construction of M', we can observe that this implies that for each  $i \in [0:h-1]$ , the expression  $\xi'(x_i)$  is either c' or  $y_i+c'$ , for some  $c' \in [-1:1]$ . This means that the counters in  $\{x_i \mid x \in X\}$  are updated independently of the counters in  $\{x_j \mid x \in X, j \neq i\}$ . Furthermore, we may assume by Proposition 8 that a sumless machine never stores any negative values in its counters, and therefore only the first two cases of equation  $(\dagger)$  are relevant. As can be seen there, although M' writes to all of its counters, it reads only the last counter  $x_{h-1}$  for each  $x \in X$ . Hence, if M is sumless, the remaining counters  $x_0, \ldots, x_{h-2}$  are completely useless and can thus be removed.

As a final remark, notice that the values of the h counters representing  $x \in X$  will never differ by more than 1. The largest value is stored in  $x_0$  and the smallest (possibly equal to the largest) in  $x_{h-1}$ . Since the remaining counters  $x_1, \ldots, x_{h-2}$  always contain one of those two values, they are in principle redundant. That is, we can easily convert M' into an equivalent 2k-counter machine M'' with 1-access. The reason we do not use this optimized construction is that it does not preserve copylessness.

# C From counter machines to distributed automata

**Proposition (10).** For every sumless k-counter machine with 1-access, we can effectively construct an equivalent quasi-acyclic distributed automaton with at most (k+2) loops per trace.

Proof. Let  $M = (P, X, p_0, \tau, H)$  be a sumless k-counter machine with 1-access over the alphabet  $\Sigma$ . By Proposition 8, we may assume without loss of generality that M never stores any negative values in its counters. We build a quasi-acyclic distributed automaton  $A = (Q, \delta_0, \delta, F)$  with at most (k + 2) loops per trace, which simulates M on every nonempty input viewed as a labeled dipath. Our simulation is based on an exchange of time and space in the following sense: given a run R of M on some input word  $w \in \Sigma^+$ , we simulate it by a run  $\rho$  of A over the labeled dipath w, in which the history of the i-th node, i.e., the sequence of states entered at position i, (space) is an encoding of the (i + 1)-th memory configuration (time) in R, for each position i (the initial configuration of M is not encoded).

We actually encode more than a sequence of memory configurations: at each position, the history additionally carries the input letter labeling the position and the register update function that have been applied to enter the encoded configuration. We refer to these augmented configuration as history memory configuration. Moreover, a delay is prepended to each history, in order to leave time to information to transit from the leftmost position towards the rightmost one. As a side effect, this delay yields non-unicity of the encoding of a history memory configuration: two different histories may encode the same history memory configuration as the delay depends on the position of the input node. More precisely, some states of A are identified as delaying states, and at position i,  $1 \le i \le n$ , the history starts with (2i-1) repetitions of one of these delaying states.

Our encoding of history memory configurations uses (k+1) tracks, that is, the states of A are tuples from the direct product of (k+1) finite sets and a track is defined as the projection over one specific component of the history at some position. Each i-th track of a history of A for  $1 \le i \le k$  (namely, the counter tracks) encodes the value of the i-th counter of M, while the last track (namely, the transition track) initially contains the label of the current position, and then contains the state of the configuration, together with the counter update function that was lastly performed.

Counter tracks. Intuitively, a counter track contains the corresponding counter value written in unary using the symbol 1. For technical reasons, some markers should be added: first, we allow to delay the encoding by prepending a positive number of symbol  $\top$ ; second we close the encoding by appending two endmarkers 0 and  $\bot$ , both of them occurring only once in each counter track; lastly, we append an infinite repetition of the symbol  $\sharp$ . Hence, the counter track corresponding to a counter name  $x \in X$  under valuation  $\nu$  is of the form:

$$\top^{d+1} \cdot 1^{\nu(x)} \cdot 0 \cdot \bot \cdot \sharp^{\omega} \tag{1}$$

where d is a positive integer which is shared by every counter track of a history, and to which we refer as the delay of the history.

Transition track. The transition track crosses two phases. First, it simply contains the letter that labels the current position. Then, it switches to the result  $(p, \xi)$  of the simulated transition. Intuitively, this tracks stores the input letter until it can determine which transition to perform (when the required information has been transmitted by the preceding position) and then enters the result of this transition. Therefore, at any position, the transition track has the following form:

$$a^d \cdot (p, \xi)^{\omega}$$
 (2)

for some state p of M and some counter update function  $\xi$ . Here, d is the delay of the history, i.e., the length of the maximal prefix in  $\top^*$  of the counter tracks of the history minus 1.

Next history. Suppose now that the history at a given position i has the form given by track in (1) and (2). If the position (i+1) exists and is labeled by  $a' \in \Sigma$  and if  $\tau(p, \operatorname{cut}_0^1 \circ \nu, a') = (p', \xi')$ , the history at position (i+1) will have counter track associated to a counter name x

$$\top^{d+3} \cdot 1^{\hat{\nu} \circ \xi'(x)} \cdot 0 \cdot \bot \cdot \mathbb{I}^{\omega}$$

where  $\hat{\nu}$  is the extended valuation obtained from the valuation  $\nu$ , and transition track

$$a'^{d+2}\cdot (\xi',p')^\omega$$

Remark about delay. Though it is clear that increasing the delay by 1 at each position is required in order to leave enough time for the leftmost position to influence the rightmost position (which is the pointed position) by transferring at least a state, we actually increase it by 2 at each position, in order to be able to decrement counters, as we will describe later.

The next paragraphs are devoted to the definition of the initialization function  $\delta_0$  and the transition function  $\delta$  of A, in order to obtain the successive history described above. For clarity, the history are described by splitting them into several phases.

Initializing the states. The state of each position is initialized as the tuple  $(\top^k, a)$  where a is the letter labeling the position (remember that k is the number of counters of M). Formally:

$$\delta_0(a) = (\top^k, a)$$
 for each  $a \in \Sigma$ 

Delaying. After initialization, the position increase the delay with respect to the previous position, whenever it exists. That is:

$$\delta\big((\top^k,a),\,(\top^k,a')\big)=(\top^k,a')\qquad\text{for each }a,a'\in \Sigma$$
 
$$\delta\big((\top^k,(p,\xi)),\,(\top^k,a')\big)=(\top^k,a')\quad\text{for each }a'\in \Sigma,\,p\in P\text{ and }\xi\in\Xi(X,1)^X$$

Determining the transition. After the delaying phase, assuming a preceding node exists, the current node receives, for the first time, a state of the form  $(y,(p,\xi))$  for some vector y of  $\{1,0\}^k$ . Observe that the 0's of y correspond exactly to the counter track components that are associated to the counters which have value 0 in the history memory configuration encoded at the preceding position. Therefore, and since the label a of the current position is still available as being part of the current state, A can compute  $\tau(p,y,a)=(p',\xi')$ . Similarly, if the node is the first one (and hence receives constantly  $\emptyset$ ), A can compute  $\tau(p_0,\nu_0,a)=(p',\xi')$ . In both cases, A enters the state  $(\top^k,(p',\xi'))$ . Formally:

$$\begin{split} \delta \big( (y,(p,\xi)),\, (\top^k,a) \big) &= (\top^k,(\xi',p')) \\ & \text{for each } y \in \{0,1\}^k,\, \xi,\xi' \in \Xi(X,1)^X,\, p,p' \in P \\ & \text{and } a \in \varSigma \text{ such that } \tau(p,y,a) = (\xi',p') \\ \\ \delta \big( \emptyset,\, (\top^k,a) \big) &= (\top^k,(p',\xi')) \\ & \text{for each } a \in \varSigma,\, \xi' \in \Xi(X,1)^X \text{ and } p' \in P \\ & \text{such that } \tau(p_0,\underset{0}{\nu},a) = (p',\xi') \end{split}$$

Updating the counters. The last phase consists in updating the counters. This is done after having determined the transition as described previously. Therefore, the transition track component of the current state (and of every state entered at the current position after that time) stores, in particular, the update function  $\xi'$  to be performed. Since M is sumless, for every  $x \in X$  either: (1)  $\xi'(x) = c$ ; or (2)  $\xi'(x) = y + c$ , for some counter name  $y \in X$  and some constant c. Moreover, we suppose without loss of generality that a transition performed from the initial configuration has only counter update of the form (1).

Let q (respectively q') be either  $\emptyset$  if the current position is the first one or the state transmitted by the preceding position otherwise (respectively the state at the current position, that includes  $\xi'$  in its transition track component) at some time of this last phase. Our goal is to define  $\delta(q, q')$ . For a counter x, we refer to the component of a state of A that corresponds to the counter track associated with x as its x-component. We observe that the x-component of  $\delta(q, q')$ , denoted  $\delta_x(q, q')$ , depends only on  $\xi'$ , on the content of the x-component of q', denoted

 $q'_x$ , and, possibly, on the y-component of q, denoted  $q_y$ , in the case  $q \neq \emptyset$  and  $\xi'(x) = y + c$  for some counter name y and some constant  $c \in [-1:1]$ , i.e., the form (2) described previously. In particular, counter tracks at a given position are pairwise independent, as far as the delay is fixed. This allows us to define the transition function of A by considering each counter track independently (remember that the transition track component is kept unchanged forever from the end of the previous phase).

We consider the track corresponding to the counter x. Let first assume that  $q'_x \in \{\top, 1\}$ . We proceed by case:

1. Suppose that  $\xi'(x) = c$  for some  $c \in [-1:1]$ . In that case, we define:

$$\delta_x(q, q') = \begin{cases} 1 & \text{if } c = 1 \text{ and } q'_x = \top \\ 0 & \text{otherwise} \end{cases} \qquad \boxed{q'_x \in \{\top, 1\} \text{ and } \xi'(x) = c}$$

2. Consider now the case  $\xi'(x) = y + c$  for some counter name y and some constant  $c \in [-1:1]$ . By assumption, this implies that  $q \neq \emptyset$  and therefore that  $q_y$  is defined. In this case, we define:

$$\delta_x(q, q') = \begin{cases} 1 & \text{if } q_y = 1\\ 1 & \text{if } q_y = 0 \text{ and } c \ge 0\\ 1 & \text{if } q_y = \bot \text{ and } c = 1 \end{cases} \quad \boxed{q'_x \in \{\top, 1\} \text{ and } \xi'(x) = y + c}$$

$$0 & \text{otherwise}$$

Finally, in the case  $q'_x \in \{0, \perp, \sharp\}$ , whatever the update to simulate is, when  $q'_x$  is equal to 0 (respectively  $\perp$  or  $\sharp$ ), it becomes  $\perp$  (respectively  $\sharp$ ) at the next step:

$$\delta_x(q, q') = \begin{cases} \bot & \text{if } q'_x = 0\\ \sharp & \text{if } q'_x = \bot \text{ or } q'_x = \sharp \end{cases} \qquad \boxed{q'_x \in \{0, \bot, \sharp\}}$$

Accepting. The accepting states of A are defined as those tuples which contain an accepting state of M in their transition track component. In that way, an nonempty input word is recognized by A if and only if it is accepted by M, by construction.

Number of loops per path. We now evaluate the maximal number of looping state along a trace of A. During the delaying phase, every history enters one looping state (which is actually the initial state of the history). The second phase, consists in a single step, which therefore visit no looping state. Lastly, the counter updating phase can view each counter track independently switch from 1 to  $\sharp$  (through two sequential steps, namely the two steps that use the symbols 0 and  $\bot$  respectively), while the transition track component remains constant. This yields at most (k+1) looping states along a path during that phase (the last one is always the state in which each counter track component is equal to  $\sharp$ ). We thus obtain that every trace of A contains at most (k+2) looping state.

# D From distributed automata to counter machines

The purpose of this appendix is to prove Proposition 11 (in Section 5), which states that quasi-acyclic distributed automata on dipaths can be simulated by copyless counter machines. To this end, we first make a precise analysis of the behavior exhibited specifically by quasi-acyclic automata.

For any distributed automaton  $A = (Q, \delta_0, \delta, F)$ , the transition function  $\delta \colon Q_{\emptyset} \times Q \to Q$  can be converted into a history transition function  $\Delta \colon Q_{\emptyset}^{\omega} \times Q \to Q^{\omega}$ , where  $Q^{\omega}$  denotes the set of infinite sequences over Q. This function takes as input the infinite sequence of states traversed by some node u and the initial state of u's successor v, and returns the infinite sequence of states traversed by v. (If v has no predecessor, the input sequence is simply  $\{\emptyset\}^{\omega}$ .) We can easily express  $\Delta$  recursively as follows, for  $p \in Q_{\emptyset}$ ,  $\pi \in Q_{\emptyset}^{\omega}$ , and  $q \in Q$ :

$$\Delta(p\pi, q) = q \cdot \Delta(\pi, \delta(p, q)).$$

Roughly speaking, a sequential machine M that simulates A will evaluate  $\Delta$  instead of  $\delta$ . While reading a word  $w = a_1 \dots a_n$  from left to right, M keeps track of the infinite sequence of states that A would traverse on the node corresponding to the currently read symbol  $a_i$ . So the transition function of M is basically an encoded version of  $\Delta$ . We will show that if A is quasi-acyclic, then M can evaluate  $\Delta$  using only a finite-state memory and a fixed number of counters. While this may be fairly obvious on an intuitive level, the details are a bit cumbersome to formalize.

To keep our proof as clear as possible, we divide it into three steps. The first consists in the following lemma, which describes the form of  $\Delta(\pi, q)$  with respect to a given sequence of states  $\pi$ . This description is then reiterated at a slightly higher level of abstraction in Lemma 15, and finally put to use in the constructive proof of Proposition 11.

**Lemma 14.** Let  $A = (Q, \delta_0, \delta, F)$  be a quasi-acyclic distributed automaton of maximum trace length  $\ell$  and  $\Delta$  be its history transition function. Given a state  $q \in Q$  and an infinite, ultimately constant sequence

$$\pi = (p_1)^{m_1} \cdots (p_{r-1})^{m_{r-1}} \cdot (p_r)^{\omega} \in Q_{\emptyset}^{\omega},$$

where  $m_1, \ldots, m_{r-1} \in \mathbb{N}_+$ , the derived sequence  $\Delta(\pi, q)$  is of the form

$$\sigma = q \cdot \underbrace{q_{1,1} \cdots q_{1,d_1-1} \cdot (q_{1,d_1})^{n_1}}_{stems\ from\ (p_1)^{m_1}} \cdots \underbrace{q_{i,1} \cdots q_{i,d_i-1} \cdot (q_{i,d_i})^{n_i}}_{stems\ from\ (p_i)^{m_i}} \cdots \underbrace{q_{r,1} \cdots q_{r,d_r-1} \cdot (q_{r,d_r})^{\omega}}_{stems\ from\ (p_r)^{\omega}},$$

such that the following properties are satisfied:

- 1. For  $1 \le i < r$ , we have  $1 \le d_i \le \min\{\ell, m_i\}$  and  $n_i = m_i (d_i 1)$ ; moreover,  $1 \le d_r \le \ell$ .
- 2. The first  $d_i$  states  $q_{i,1}, \ldots, q_{i,d_i}$  that stem from  $(p_i)^{m_i}$ , or from  $(p_r)^{\omega}$  for i=r, are pairwise distinct. Furthermore, if the very first state  $q_{i,1}$  is equal to the state that immediately precedes it in  $\sigma$ , then all the states stemming from  $(p_i)^{m_i}$  are the same, i.e.,  $d_i=1$ .

3. Any  $m_i \geq \ell$  can be replaced in  $\pi$  by some other  $m_i' \geq \ell$  without affecting the form of  $\sigma$ . That is, we obtain the same values  $d_1, \ldots, d_r$  and the same states  $q, q_{1,1}, \ldots, q_{r,d_r}$ . The only difference is that  $n_i$  gets replaced by  $n_i' = m_i' - (d_i - 1)$ .

*Proof.* To see the form of  $\sigma$ , we can simply "unroll" the recursive definition of  $\Delta$  and compute  $\sigma$  in an infinite number of steps. We initialize a variable  $\sigma_{\rm curr}$  to the empty sequence and another variable  $q_{\rm curr}$  to the state q, and then let a third variable  $p_{\rm curr}$  iterate over all states in  $\pi$ . In each step, we append  $q_{\rm curr}$  to  $\sigma_{\rm curr}$  and update  $q_{\rm curr}$  to  $\delta(p_{\rm curr}, q_{\rm curr})$ .

Statements 1 and 2: While we iterate over a subsequence of  $\pi$  that has the form  $(p_i)^{m_i}$ , the value of  $p_{\text{curr}}$  remains the same. Hence, as soon as the value of  $q_{\text{curr}}$  does not change between two successive iteration steps, it will remain the same for all the remaining steps over  $(p_i)^{m_i}$ . If  $m_i > \ell$ , then such a repetition of the same value must occur after at most  $\ell$  iterations, since the sequence of states traversed by  $q_{\text{curr}}$  follows a trace in a quasi-acyclic automaton of maximum trace length  $\ell$ . Therefore, the subsequence of  $\sigma$  that stems from  $(p_i)^{m_i}$  must be of the form  $q_{i,1} \cdots q_{i,d_i-1} \cdot (q_{i,d_i})^{n_i}$ , where the first  $d_i$  states are pairwise distinct,  $1 \le d_i \le \min\{\ell, m_i\}$ , and  $n_i = m_i - (d_i - 1)$ . By the same token, the subsequence that stems from  $(p_r)^{\omega}$  must be of the form  $q_{r,1} \cdots q_{r,d_r-1} \cdot (q_{r,d_r})^{\omega}$ , where the first  $d_r$  states are pairwise distinct and  $1 \le d_r \le \ell$ . Moreover, if the first state  $q_{i,1}$  of such a subsequence is the same as its immediate predecessor in  $\sigma$ , then the mentioned repetition already occurs in the first iteration, and thus  $d_i = 1$ .

Statement 3: In view of the above, if  $m_i \geq \ell$ , then the actual value of  $m_i$  is irrelevant for determining the sequence  $q_{i,1}, \ldots, q_{i,d_i-1}, q_{i,d_i}$  of distinct states stemming from  $(p_i)^{m_i}$ , since the length  $d_i$  is upper-bounded by  $\ell$ . Hence, if we replace  $m_i$  by some other  $m_i' \geq \ell$ , then iterating over  $(p_i)^{m_i'}$  will give rise to the subsequence  $q_{i,1} \cdots q_{i,d_i-1} \cdot (q_{i,d_i})^{n_i'}$ , where  $n_i' = m_i' - (d_i - 1)$ .

In order to take advantage of Lemma 14, we now have to encode an infinite sequence  $\pi$  of states traversed by A in such a way that it fits into the memory of a counter machine. This is easy if A is quasi-acyclic, because then  $\pi$  can always be represented as a finite sequence of pairs  $(p_1, m_1) \cdots (p_{r-1}, m_{r-1}) \cdot (p_r, \infty)$ , where  $p_1, \ldots, p_r$  are pairwise distinct states of  $A, m_1, \ldots, m_{r-1}$  are positive integers, and  $\infty$  is a symbol that stands for an infinite number of repetitions. Such a sequence is maximally compressed in the sense that each state occurs in at most one pair. Accordingly, we define a *compressed-history transition function* 

$$\tilde{\Delta}: ((Q_{\emptyset} \times \mathbb{N}_{+})^{*} \times (Q_{\emptyset} \times \{\infty\})) \times Q \to ((Q \times \mathbb{N}_{+})^{*} \times (Q \times \{\infty\}))$$

that operates on compressed sequences of states in exactly the same way as  $\Delta$  does on uncompressed ones. The next lemma essentially restates Lemma 14 in terms of compressed sequences and  $\tilde{\Delta}$ .

**Lemma 15.** Let  $A = (Q, \delta_0, \delta, F)$  be a quasi-acyclic distributed automaton of maximum trace length  $\ell$  and  $\tilde{\Delta}$  be its compressed-history transition function. Given a state  $q \in Q$  and a finite sequence of pairs

$$\pi = (p_1, m_1) \cdots (p_{r-1}, m_{r-1}) \cdot (p_r, \infty) \in ((Q_\emptyset \times \mathbb{N}_+)^* \times (Q_\emptyset \times \{\infty\})),$$

the derived sequence  $\tilde{\Delta}(\pi,q)$  is of the form

$$\sigma = (q_1, n_1) \cdots (q_{s-1}, n_{s-1}) \cdot (q_s, \infty),$$

such that the following properties are satisfied:

- 1. Each number  $n_j$  can be expressed as either  $n_j = 1$  or  $n_j = m_{i_j} + \cdots + m_{(i_j+k_j)} + c_j$ , where  $-\ell < c_j \le 1$  and each  $m_i$  occurs in the expression of at most one  $n_j$ .
- 2. Any  $m_i \geq \ell$  can be replaced in  $\pi$  by some other  $m'_i \geq \ell$  without affecting the form of  $\sigma$ . That is, we obtain the same states  $q_1, \ldots, q_s$  and the same expressions defining  $n_1, \ldots, n_{s-1}$  with respect to  $m_1, \ldots, m'_i, \ldots, m_{r-1}$ .

*Proof.* Obviously, the infinite sequence of states represented by  $\sigma$  is of the form

$$\sigma' = (q_1)^{n_1} \cdots (q_{s-1})^{n_{s-1}} \cdot (q_s)^{\omega},$$

where  $q_1, \ldots, q_s$  are pairwise distinct. By Lemma 14, we can also represent it as

$$\sigma' = q \underbrace{q'_{1,1} \cdots q'_{1,d_1-1} \cdot (q'_{1,d_1})^{n'_1}}_{\text{stems from } (p_1,m_1)} \cdots \underbrace{q'_{i,1} \cdots q'_{i,d_i-1} \cdot (q'_{i,d_i})^{n'_i}}_{\text{stems from } (p_i,m_i)} \cdots \underbrace{q'_{r,1} \cdots q'_{r,d_r-1} \cdot (q'_{r,d_r})^{\omega}}_{\text{stems from } (p_r,\infty)}.$$

Unlike the former representation, the latter is not maximally compressed but has the advantage of directly relating each occurrence of a state  $q'_{i,j}$  in  $\sigma'$  to the pair  $(p_i, m_i)$  in  $\pi$  that gives rise to it (through  $\tilde{\Delta}$ ). Note that simply-indexed states like  $q_j$  refer to the former representation whereas doubly-indexed primed ones like  $q'_{i,j}$  refer to the latter.

Our goal is now to restate the findings of Lemma 14 in terms of the former representation. To this end, let us consider the sequence of indices  $i_1, \ldots, i_s$ , where  $i_1$  is equal to 1, and for  $2 \le j \le s$ , index  $i_j$  identifies the pair  $(p_{i_j}, m_{i_j})$  in  $\pi$  that gives rise to the first occurrence of  $q_j$  in  $\sigma'$ . Since a single pair  $(p_i, m_i)$  can yield  $d_i$  distinct states  $q'_{i,1}, \ldots, q'_{i,d_i}$ , it is possible for  $i_j$  to be equal to  $i_{j+1}$ .

Statement 1: We first consider the case j=1, where we must determine the number  $n_1$  of occurrences of  $q_1=q$ . If  $q\neq q'_{1,1}$ , then  $n_1=1$  and  $i_2=1$ , since this implies that  $q'_{1,1}$  is the first occurrence of  $q_2$ . Otherwise (if  $q=q'_{1,1}$ ), Lemma 14.2 tells us that  $d_1=1$ , and thus by Lemma 14.1, the pair  $(p_1,m_1)$  gives rise to  $n'_1=m_1$  additional occurrences of q. Similarly, if we also have  $q'_{1,d_1}=q'_{2,1}$ , then  $(p_2,m_2)$  gives rise to  $n'_2=m_2$  further occurrences of q. This continues  $k_1$  times, until we reach the first position  $i_1+k_1$  such that  $q'_{(i_1+k_1),d_{i_1+k_1}}\neq q'_{(i_1+k_1+1),1}$ . Hence,  $n_1$  is of the form  $m_{i_1}+\cdots+m_{(i_1+k_1)}+1$ , and  $i_2$  (the index of the pair in  $\pi$  that yields the first occurrence of  $q_2$ ) is equal to  $i_1+k_1+1$ .

Next, we turn to the case  $2 \leq j \leq s-1$ , which is very similar. If  $q_j$  is one of the first  $d_{i_j}-1$  states that stem from  $(p_{i_j},m_{i_j})$ , i.e., one of  $q'_{i_j,1},\ldots,q'_{i_j,d_{i_j}-1}$ , then by Lemma 14.2 it is repeated only once in  $\sigma'$ , and we have  $n_j=1$  and  $i_{j+1}=i_j$ . Otherwise,  $q_j=q'_{i_j,d_{i_j}}$ , which by Lemma 14.1 gives us  $n'_{i_j}=m_{i_j}-(d_{i_j}-1)$  occurrences of  $q_j$ . If additionally  $q'_{i_j,d_{i_j}}=q'_{i_j+1,1}$ , then by Lemma 14.2 and 14.1,

we get another  $n'_{i_j+1} = m_{i_j+1}$  occurrences of  $q_j$ . This can be iterated  $k_j$  times, until we reach the first position  $i_j + k_j$  such that  $q'_{(i_j+k_j),d_{i_j+k_j}} \neq q'_{(i_j+k_j+1),1}$ . Consequently,  $n_j$  is of the form  $m_{i_j} + \cdots + m_{(i_j+k_j)} - (d_{i_j} - 1)$ , where  $1 \leq d_{i_j} \leq \ell$  (by Lemma 14.1), and  $i_{j+1}$  is equal to  $i_j + k_j + 1$ . In conjunction with the previous paragraph, this also entails that each  $m_i$  occurs in the expression of at most one  $n_j$ .

For the sake of completeness, let us also mention the case j=s, which can be seen as analogous to the previous one. If we proceed as before, we get a value  $n_s$  of the form  $m_{i_s} + \cdots + m_{(i_s + k_s)} - (d_{i_s} - 1)$ , where  $i_s + k_s = r$ . But since  $m_r = \infty$ , this expression can be simplified to  $\infty$ , which yields the final pair  $(q_s, \infty)$  in  $\sigma$ .

Statement 2: If  $m_i \geq \ell$ , then by Lemma 14.3, we can replace it in  $\pi$  by some other  $m_i' \geq \ell$  without affecting the form of  $\sigma'$ . The only difference is that  $n_i' = m_i - (d_i - 1)$  gets replaced by  $n_i'' = m_i' - (d_i - 1)$ . This does not affect the above description of  $\sigma$ , except that  $m_i$  must be replaced by  $m_i'$  (if it occurs in the expression of some  $n_i$ ).

We are now ready to prove the main proposition of Section 5, since Lemma 15 provides us with the means to encode the history transition function  $\Delta$  of a quasi-acyclic distributed automaton A into the transition function of a copyless counter machine M.

**Proposition (11).** For every quasi-acyclic distributed automaton with at most (k+1) loops per trace and maximum trace length  $\ell$ , we can effectively construct an equivalent copyless k-counter machine with  $\ell$ -access.

*Proof.* Given a quasi-acyclic distributed automaton  $A = (Q, \delta_0, \delta, F)$  over  $\Sigma$ -labeled dipaths with at most (k+1) loops per trace and maximum trace length  $\ell$ , we construct an equivalent copyless k-counter machine M with  $\ell$ -access. Basically, after M has read the i-th symbol of the input word w, its memory configuration will represent the temporal behavior exhibited by A at the i-th node of the dipath corresponding to w. This exploits the quasi-acyclicity of A to represent the infinite sequence of states traversed by a node as a finite sequence of pairs in  $Q \times (\mathbb{N}_+ \cup \{\infty\})$ , where values other than 1 and  $\infty$  are stored in the counters.

Formally, we define  $M = (P, X, p_0, \tau, H)$ , where

$$P \subseteq \bigcup_{1 \le r \le \ell} \left( \left( Q_{\emptyset} \times (X \cup \{1\}) \right)^{r-1} \times \left( Q_{\emptyset} \times \{\infty\} \right) \right),$$
  

$$p_0 = (\emptyset, \infty),$$
  

$$H = \left\{ p \in P \mid p \text{ contains a pair } (q, z) \in F \times (X \cup \{1, \infty\}) \right\},$$

and  $\tau$  is defined as follows. Given a state

$$p = (p_1, z_1) \cdots (p_{r-1}, z_{r-1}) \cdot (p_r, \infty) \in P$$

an  $\ell$ -truncated valuation  $\bar{\nu} = (\operatorname{cut}_{-\ell}^{+\ell} \circ \nu) \in [-\ell : \ell]^X$ , and a symbol  $a \in \Sigma$ , we can determine the result  $(p', \xi)$  of the transition  $\tau(p, \bar{\nu}, a)$  in three steps. First, we consider the sequence

$$\pi = (p_1, m_1) \cdots (p_{r-1}, m_{r-1}) \cdot (p_r, \infty)$$

that is obtained from p by replacing each counter variable by the corresponding ( $\ell$ -truncated) value "seen" by M, i.e.,  $m_i = 1$  if  $z_i$  is the constant 1, and  $m_i = \bar{\nu}(z_i)$  if  $z_i$  is some counter variable in X. Second, we obtain from  $\pi$  the derived sequence

$$\sigma = \tilde{\Delta}(\pi, \delta_0(a)) = (q_1, n_1) \cdots (q_{s-1}, n_{s-1}) \cdot (q_s, \infty).$$

(Since the values  $m_1, \ldots, m_{r-1}$  are all bounded by  $\ell$ , this step can be precomputed and stored in a finite lookup table.) Third, we obtain the state p' by replacing the number of occurrences  $n_j$  of each looping state  $q_j$  in  $\sigma$  by some (arbitrarily chosen) counter variable  $x_j$ , such that every counter variable occurs at most once in p'. That is, we set

$$p' = (q_1, z'_1) \cdots (q_{s-1}, z'_{s-1}) \cdot (q_s, \infty)$$

where  $z'_j = 1$  if  $q_j$  is a non-looping state, and  $z'_j = x_j$  otherwise, such that  $x_j \neq z'_i$  for  $i \neq j$ . Note that we have enough counter variables at our disposal because the number of looping states in  $q_1, \ldots, q_{s-1}$  is at most k ( $q_s$  being necessarily a looping state). By Lemma 15.1, we know that each  $n_j$  is either 1 or of the form  $m_{i_j} + \cdots + m_{(i_j + k_j)} + c_j$ , where the constant  $c_j$  lies between  $-\ell$  and 1, and each  $m_i$  occurs in the expression of at most one  $n_j$ . Hence, we define the update function  $\xi$  such that for all  $x \in X$ ,

$$\xi(x) = \begin{cases} z_{i_j} + \dots + z_{(i_j + k_j)} + c_j & \text{if } x = z'_j, \\ 0 & \text{otherwise.} \end{cases}$$

This function is copyless because each  $z_i$  is used at most once. Moreover, the total additive constant in each counter expression  $z_{i_j} + \cdots + z_{(i_j + k_j)} + c_j$  lies between  $-\ell$  and  $\ell$ , since we have  $-\ell < c_j \le 1$  and there are at most  $r-1 \le \ell-1$  terms  $z_i$  (which are either a counter variable or the constant 1). Therefore,  $\xi$  can be used in a counter machine with  $\ell$ -access.

Now, consider any memory configuration  $(p,\nu)$  of M and any symbol a in  $\Sigma$ , and let  $(p',\nu')$  be the corresponding successor memory configuration, i.e.,  $\tau(p,\operatorname{cut}_{-\ell}^{+\ell}\circ\nu,a)=(p',\xi)$  such that  $\hat{\nu}\circ\xi=\nu'$ . Furthermore, let  $\pi$  and  $\sigma$  be the sequences of pairs in  $Q\times(\mathbb{N}_+\cup\{\infty\})$  represented by  $(p,\nu)$  and  $(p',\nu')$ , respectively. If  $\nu$  assigns values of at most  $\ell$  to all counters, i.e., if  $\operatorname{cut}_{-\ell}^{+\ell}\circ\nu=\nu$ , then we know by construction that  $\sigma=\tilde{\Delta}(\pi,\delta_0(a))$ . Otherwise, Lemma 15.2 tells us that the sequence of states in  $\sigma$  and the expressions defining each number of occurrences remain the same if we cut off the counter values at  $\ell$ . Consequently, we also have  $\sigma=\tilde{\Delta}(\pi,\delta_0(a))$ .