Optimal Control of AGC Systems Considering Non-Gaussian Wind Power Uncertainty

Xiaoshuang Chen, Student Member, IEEE, Jin Lin, Member, IEEE, Feng Liu, Member, IEEE, and Yonghua Song, Fellow, IEEE

Abstract—Wind power uncertainty poses significant challenges for automatic generation control (AGC) systems. It can enhance control performances to explicitly consider wind power uncertainty distributions within controller design. However, widely accepted wind uncertainties usually follow non-Gaussian distributions which may lead to complicated stochastic AGC modeling and high computational burdens. To overcome the issue, this paper presents a novel Itô-theory-based model for the stochastic control problem (SCP) of AGC systems, which reduces the computational burden of optimization considering non-Gaussian wind power uncertainty to the same scale as that for deterministic control problems. We present an Itô process model to exactly describe non-Gaussian wind power uncertainty, and then propose an SCP based on the concept of stochastic assessment functions (SAFs). Based on a convergent series expansion of the SAF, the SCP is reformulated as a certain deterministic control problem without sacrificing performance under non-Gaussian wind power uncertainty. The reformulated control problem is proven as a convex optimization which can be solved efficiently. A case study demonstrates the efficiency and accuracy of the proposed approach compared with several conventional approaches.

Index Terms—Automatic generation control, non-Gaussian distribution, stochastic control, stochastic differential equation, wind power uncertainty, Itô theory.

I. INTRODUCTION

N past few years, the penetration of wind generations has been increasing rapidly [1]. However, the wind generations are introducing much more uncertainty into power systems, and this uncertainty has severe impacts on the automatic generation control (AGC) systems [2], [3]. The uncertainty brought by wind generations is usually non-Gaussian, which is challenging for uncertainty modeling and AGC design under this non-Gaussian uncertainty.

Techniques for handling wind power uncertainty in AGC systems include proportional-integral (PI) control [4], [5], robust control [6], [7], and model predictive control (MPC) [8]–[12]. PI AGC controllers are among the most popular controllers in practice, and there have been studies on several variants thereof, such as fuzzy PI controllers [4] and dynamic-gain PI controllers [5]. In robust AGC approaches, the uncertainty is modeled using intervals or bounded sets, and the controllers are designed to guarantee the performance in the worst case scenario [6], [7]. In MPC AGC controllers [8]–[12], an open-loop optimal control problem is solved repeatedly in a receding-horizon manner. In this approach, the

uncertainty is modeled as a deterministic input based on the calculated prediction, and the prediction is revised over the control period. Therefore, MPC requires only the solution of a deterministic optimization problem at each time step. Although the approaches mentioned above achieve success for many AGC problems, a key issue is that the probability distribution of the uncertainty is not explicitly considered in the controller model, which may limit the control performance. For example, MPC uses a receding-horizon implementation to cope with the uncertainty. To achieve better performance, a larger number of prediction steps and a smaller time step are needed, which will result in a heavy online computational burden [13].

Problems that explicitly consider the probability distribution of the uncertainty in control systems are usually regarded as stochastic control problems (SCPs). Generally, optimal SCPs with Gaussian distributions can be solved via quadratic programming [14]. However, the wind power uncertainty in AGC systems is usually non-Gaussian. In previous research, the long-tailed characteristic of the wind power uncertainty has usually been modeled with a beta distribution or Laplace distribution [15]. SCPs with non-Gaussian uncertainty are usually solved via scenario-based stochastic programming (SBSP) algorithms, in which the uncertainties are characterized by a finite set of random realizations and the SCP is solved via a deterministic optimization problem [16]. The SBSP approach is widely used in intra-day applications of power systems [16], [17]. Although a few studies have applied SBSP for the assessment and control of AGC systems [18]-[21], it is still challenging to do so because the number of variables is proportional to the number of scenarios, which is usually large to ensure good control performance [22]. Therefore, this approach is not typically applicable in the AGC context.

In summary, several challenges arise when dealing with uncertainty in AGC systems: 1) The uncertainty is usually non-Gaussian and dependent on time [15], [23]. 2) It is challenging to explicitly consider uncertainty in AGC systems while incurring a feasible computational burden. Against this background, this paper proposes a novel Itô-theory-based approach, of which the key idea is to introduce the concept of stochastic assessment functions (SAFs) to express the expectation values in SCPs and then transform the SAFs into a few deterministic assessment functions (DAFs) to significantly reduce the computational burden.

The major contributions of this paper include the following:

 An Itô model of an AGC system considering the the non-Gaussian stochastic characteristics of wind farms is presented, in which the wind power uncertainty is

X. Chen, J. Lin, F. Liu and Y. Song are with Department of Electrical Engineering, Tsinghua University, Beijing 100084, China(email: linjin@tsinghua.edu.cn).

modeled in the form of Itô processes and the AGC system is described by a stochastic differential equation (SDE) model. This formulation is applicable for various distributions of wind power uncertainty.

- 2) Based on the Itô-AGC system model, an SCP is formulated in which the expectation values are expressed as SAFs. We then reveal the SAFs into a series of DAFs with the proof of convergence. Unlike in the SBSP approach, no scenario is needed in this approach.
- 3) A convex optimization formulation of the Itô-AGC is formulated based on the series expansion of the SAFs, which consequently achieves a good trade-off between the accuracy and the computational burden.

Following this introduction, Section II presents the modeling of wind power uncertainty and AGC systems. Section III formulates the SCP for an AGC system via the concept of SAFs. Section IV presents the series expansion of an SAF and the transformation of the SCP into a convex optimization problem. A case study is presented in Section V, and Section VI concludes the paper.

II. ITÔ MODELING OF AN AGC SYSTEM

This section presents an Itô model of an AGC system. An Itô process model is used to describe the stochastic characteristics of the sources of uncertainty, based on which the dynamics of the AGC system are modeled as an SDE. All variables are expressed as deviations from the operating point.

A. Power System Model

1) Generators: A typical synchronous generator consists of a governor, a turbine and a rotating mass. Let Ω^G be the set of generators; then, for $i \in \Omega^G$, we have

$$\dot{P}_{i}^{g} = -\frac{1}{T_{i}^{g}} \left(P_{i}^{g} + \frac{\omega_{i}}{R_{i}} - P_{i}^{ref} \right)$$

$$\dot{P}_{i}^{m} = -\frac{1}{T_{i}^{t}} \left(P_{i}^{m} - P_{i}^{g} \right)$$

$$\dot{w}_{i} = -\frac{1}{H_{i}} \left(D_{i}\omega_{i} - P_{i}^{m} + Z^{(i)} + \sum_{l \in Adj(i)} P_{l}^{L} \right)$$
(1)

where P_i^g and P_i^m are the outputs of the governor and turbine, respectively; T_i^g and T_i^t are the time constants of the governor and turbine, respectively; R_i , H_i , D_i and ω_i are the droop, the inertia, the damping, and the speed of the rotating mass, respectively; $Z^{(i)}$ is the wind power uncertainty at bus *i*, which will be discussed in Section II-B; P_i^{ref} is the power reference, which is controllable; P_{ij} is the power flow from bus *i* to bus *j*; and Adj(i) is the set of buses adjacent to bus *i*.

In secondary frequency control, the time step is usually several seconds. Therefore, it is usually assumed that the time constant of primary frequency control is negligible, i.e., $T_i^g = T_i^t = 0$ [12]; consequently, we have

$$P_i^g = P_i^m = P_i^{ref} - \omega_i / R_i \tag{2}$$

٦

Therefore, (1) can be simplified as

$$\dot{\omega}_{i} = -\frac{1}{H_{i}} \left[\left(D_{i} + \frac{1}{R_{i}} \right) \omega_{i} - P_{i}^{ref} - Z^{(i)} + \sum_{j \in Adj(i)} P_{ij} \right]$$
(3)

2) Branch Flow: The branch flow P_{ij} satisfy

$$\dot{P}_{ij} = B_{ij}(\omega_i - \omega_j) \tag{4}$$

with B_{ij} being a constant defined as

$$B_{ij} = \frac{|V_i||V_j|}{x_{ij}} \cos\left(\theta_i^0 - \theta_j^0\right) \tag{5}$$

where V_i and V_j are the nominal bus voltages, x_{ij} is the line reactance, and θ_i^0 and θ_j^0 are the operating points of the phase angles. The same model can be found in [24]. Note that (4) omits the initial deviation $P_{ij}(0)$ in the branch flow. In practice, $P_{ij}(0)$ cannot be arbitrary but instead must satisfy

$$P_{ij}(0) = B_{ij} \left(\theta_i(0) - \theta_j(0) \right)$$
 (6)

for some vector $\boldsymbol{\theta}$ [25].

3) AGC Signals: In an AGC system [20], the frequency deviation Δ_f is the weighted average of the local frequencies:

$$\Delta_f = \frac{1}{2\pi} \frac{\sum_{i \in \Omega^G} H_i \omega_i}{\sum_{i \in \Omega^G} H_i} \tag{7}$$

The area control error (ACE) of area m is defined as

$$ACE_m = \sum_{ij \in \Omega_m^L} P_{ij} - b_m \Delta_f \tag{8}$$

where ACE_m is the ACE of area m, Ω_m^L is the set of tie-lines connected to area m, and b_m is the bias factor of area m.

B. Wind Uncertainty Modeling Based on Itô Process

The distribution of the wind power uncertainty in an AGC system may be non-Gaussian in practice, and thus, the model of the uncertainty sources should support different kinds of probability distributions.

We use an Itô process model to express the stochastic characteristics of the wind power uncertainty. Specifically, let Z_t be the wind power uncertainty (as denoted in (1), but the bus number *i* is omited for convenience); then, its characteristics are described by the following SDE:

$$dZ_t = \mu(Z_t)dt + \sigma(Z_t)dW_t \tag{9}$$

where μ is the drift function that describes the deterministic characteristics, whereas σ is the diffusion function that describes the stochastic characteristics. W_t is the integrand, which is a standard Wiener process [26].

With different specifications for $\mu(\cdot)$ and $\sigma(\cdot)$, the Itô process model can describe different probability density functions (PDFs). Here, we present the $\mu(\cdot)$ and $\sigma(\cdot)$ specifications for various distributions of the wind power uncertainty, as shown in Table I. The proof is given in Appendix A, which also shows that an Itô process model can describe the uncertainties of arbitrary PDFs.

The Itô process model provides an SDE form for an AGC system, which is important in the derivations throughout the remainder of this paper. For this purpose, we use an Itô process for AGC modeling, as introduced in the next subsection.

C. AGC Modeling Based on Itô Process

1) Variable Sets: Now, we transform the models presented above into an SDE form. We first define some variable sets.

• Uncertain wind generations, denoted by Z_t . Each element of the vector Z_t satisfies (9). For simplicity, we use the following matrix form:

TABLE I SPECIFIC FORMULATIONS FOR SOME TYPICAL DISTRIBUTIONS

Gaussian $N(a,b)$ $-(z-a)$ Beta $B(a,b)$ $-(z-\frac{a}{a+b})$ $\frac{2}{a+b}$ Gamma $\Gamma(a,b)$ $-(z-a/b)$	$\sigma^2(z)$
	2b
Gamma $\Gamma(a, b) = -(z - a/b)$	z(1-z)
(u, v) $(z, u/v)$	2z/b
Laplace $L(a,b) - (z-a) = 2b z - b z $	$-a +2b^2$

$$d\boldsymbol{Z}_t = \mu(\boldsymbol{Z}_t)dt + \sigma(\boldsymbol{Z}_t)d\boldsymbol{W}_t$$
(10)

- Variables satisfying ordinary differential equations (ODEs), including ω_i for i ∈ Ω^G and P_{ij}. These variables are denoted by the vector X_t.
- Variables satisfying algebraic equations, including ACE_m for area m and Δ_f . These variables are denoted by the vector Y_t . Note that Y_t does not need to exist in the final model since it can be substituted with X_t and Z_t in accordance with (7) and (8).
- Control variables, i.e., P_i^{ref} for i ∈ Ω^G. These variables are denoted by U_t.

Thus, the ODEs in (3) (4) can be rewritten as:

$$\dot{\boldsymbol{X}}_t = \boldsymbol{A}\boldsymbol{X}_t + \boldsymbol{B}\boldsymbol{U}_t + \boldsymbol{C}\boldsymbol{Z}_t \tag{11}$$

where A, B and C are matrix coefficients. This lineardifferential-equation formulation has been widely used in previous studies [8], [9], [12].

2) *Control Policy:* Generally, there are two kinds of control policies: one is state feedback control [27], [28], i.e.,

$$\boldsymbol{U}_t = \boldsymbol{u}(\boldsymbol{X}_t, \boldsymbol{Z}_t) \tag{12}$$

and the other is disturbance feedback control [29]-[32], i.e.,

$$\boldsymbol{U}_t = \boldsymbol{u}(\boldsymbol{Z}_t) \tag{13}$$

Since the performances of these two types of control policies have been proven to be equivalent [28], we adopt the disturbance feedback control policy (13) since it will be helpful for establishing the convex optimization problem. Moreover, we denote the set of control policies by \mathcal{U} .

3) The Itô-AGC Model: According to (10) and (11), the *stochastic system* (SS) of interest can be formulated as SS:

$$d\boldsymbol{X}_{t} = (\boldsymbol{A}\boldsymbol{X}_{t} + \boldsymbol{B}\boldsymbol{u}(\boldsymbol{Z}_{t}) + \boldsymbol{C}\boldsymbol{Z}_{t})dt$$
$$d\boldsymbol{Z}_{t} = \mu(\boldsymbol{Z}_{t}) + \sigma(\boldsymbol{Z}_{t})d\boldsymbol{W}_{t}$$
$$\boldsymbol{X}_{0} = \boldsymbol{x}_{0}, \boldsymbol{Z}_{0} = \boldsymbol{z}_{0}$$
(14)

where x_0 and z_0 are the initial values of X_t and Z_t , respectively. For convenience, let N_x be the dimensionality of X_t , and let N_z be the dimensionality of Z_t . The major difference between (14) and existing ODE-based AGC models [8], [9], [12] is the model of the disturbance Z_t , which is an Itô process model here. Therefore, the model used here is an SDE model rather than an ODE model. This SDE model describes both the stochastic characteristics and the dynamics of the SS in a unified way; moreover, it enables an analytical formulation of the SCP without scenario generation, as will be discussed in the remainder of this paper.

III. STOCHASTIC OPTIMAL CONTROL OF ITÔ-AGC

This section presents the SAFs to describe the objective function and constraints based on the model of Itô-AGC and then formulates the SCP that will be studied in this paper. A. Objective

The objective function for AGC [12] is

$$J = \mathbb{E}^{\boldsymbol{x}_0, \boldsymbol{z}_0} \left[\int_0^T \left(\lambda_{ACE} A C E_m^2(t) + \boldsymbol{U}_t^\top \boldsymbol{\Lambda}_U \boldsymbol{U}_t \right) dt \right] + \mathbb{E}^{\boldsymbol{x}_0, \boldsymbol{z}_0} \left[\mu_{ACE} A C E_m^2(T) \right]$$
(15)

where T is the terminal time, λ_{ACE} is the coefficient of the ACE, Λ_U is the coefficient of the control variable, and μ_{ACE} is the coefficient of the terminal state. $\mathbb{E}^{\boldsymbol{x}_0, \boldsymbol{z}_0}\{\cdot\}$ denotes the expectation operator under the initial conditions \boldsymbol{x}_0 and \boldsymbol{z}_0 , and the superscript " \top " denotes the transpose operation. The objective function expressed in (15) shows the trade-off between the control performance, as measured by ACE_m , and the cost, as measured by \boldsymbol{U}_t .

For convenience, we use the following general form to represent the objective function:

$$\min J = \mathbb{E}^{\boldsymbol{x}_0, \boldsymbol{z}_0} \left[\int_0^T f(\boldsymbol{S}_t) dt + g(\boldsymbol{S}_T) \right]$$
(16)

where S_t represents the concatenation of X_t , U_t , and Z_t :

$$\boldsymbol{S}_{t} = \begin{bmatrix} \boldsymbol{X}_{t} \\ \boldsymbol{u}(\boldsymbol{Z}_{t}) \\ \boldsymbol{Z}_{t} \end{bmatrix}$$
(17)

It is clear that (16) is a generalization of (15) since the ACE can be expressed as a linear combination of the state variables X_t , U_t and Z_t . Moreover, f and g are both convex and of up to quadratic order.

B. Constraints of an AGC System

The constraints in an AGC system [12] include:

$$-\bar{P}_{i}^{G} \leq P_{i}^{G} \leq \bar{P}_{i}^{G}, \forall i \in \Omega^{G} -\bar{P}_{ij} \leq P_{ij} \leq \bar{P}_{ij}, \forall i, j \in \Omega^{G}, i \in Adj(j)$$
(18)
$$-\bar{\Delta}_{f} \leq \Delta_{f} \leq \bar{\Delta}_{f}$$

All of these constraints are linear constraints, and according to the models presented in Section II-A, the variables in these constraints can be regarded as linear combinations of S_t ; therefore, these constraints can be uniformly rewritten as:

$$\boldsymbol{\phi}_i^{\top} \boldsymbol{S}_t \le \bar{\boldsymbol{\phi}}_i, \forall i \in \Omega^C$$
(19)

where $\Omega^C = \Omega^G \cup \Omega^E \cup \Omega^L$, ϕ_i is the coefficient vector specifying the linear combination of S_t , and $\bar{\phi}_i$ is the upper bound on the *i*-th constraint.

The almost-sure constraint expressed in (19) can be naturally relaxed to a chance constraint [33]:

$$\Pr\left\{\boldsymbol{\phi}_{i}^{\top}\boldsymbol{S}_{t} \leq \boldsymbol{\phi}_{i}\right\} \geq \gamma \tag{20}$$

According to [33], the chance constraint given in (20) has a tractable inner approximation:

$$\kappa_{\gamma} \sqrt{\operatorname{var}\{\boldsymbol{\phi}_{i}^{\top} \boldsymbol{S}_{t}\}} + \mathbb{E}^{\boldsymbol{x}_{0}, \boldsymbol{z}_{0}}\left\{\boldsymbol{\phi}_{i}^{\top} \boldsymbol{S}_{t}\right\} \leq \bar{\phi}_{i}$$
(21)

where

$$\operatorname{var}\{\boldsymbol{\phi}_{i}^{\top}\boldsymbol{S}_{t}\} = \mathbb{E}^{\boldsymbol{x}_{0},\boldsymbol{z}_{0}}\boldsymbol{\phi}_{i}^{\top}\boldsymbol{S}_{t}\boldsymbol{S}_{t}^{\top}\boldsymbol{\phi}_{i} - \left(\mathbb{E}^{\boldsymbol{x}_{0},\boldsymbol{z}_{0}}\left\{\boldsymbol{\phi}_{i}^{\top}\boldsymbol{S}_{t}\right\}\right)^{2} (22)$$

C. Stochastic Control Problem

Before presenting the SCP, it is necessary to introduce an SAF to describe the objective function and the constraints in a

 TABLE II

 SAF Form of the Objective Function and Constraints

Туре	$\mathcal{P}_{lpha,eta}(t,oldsymbol{x}_0,oldsymbol{z}_0)$	α	β
Objective	J	f	g
Constraint	$\mathbb{E}^{oldsymbol{x}_0,oldsymbol{z}_0}oldsymbol{\phi}_i^ opoldsymbol{S}_toldsymbol{S}_t^ opoldsymbol{\phi}_i$	0	$\boldsymbol{\phi}_i^\top \boldsymbol{S}_t \boldsymbol{S}_t^\top \boldsymbol{\phi}_i$
Constraint	$\mathbb{E}^{oldsymbol{x}_0,oldsymbol{z}_0}oldsymbol{\phi}_i^ opoldsymbol{S}_t$	0	$\boldsymbol{\phi}_i^\top \boldsymbol{S}_t$

unified form. Specifically, given that α and β are two functions of S_t , we define the SAF formulation for the SS in (14) as:

$$\mathcal{P}_{\alpha,\beta}(t,\boldsymbol{x}_0,\boldsymbol{z}_0) = \mathbb{E}^{\boldsymbol{x}_0,\boldsymbol{z}_0} \left\{ \int_0^t \alpha(\boldsymbol{S}_s) ds + \beta(\boldsymbol{S}_t) \right\}$$
(23)

where the subscript s is used to replace the time variable t, which has been used as the upper endpoint of the integral.

Via the SAF concept, it is possible to express the objective function and constraints by specifying the functions α and β .

- Objective function: According to (16), we can simply let $\alpha = f$ and $\beta = g$, as is shown in Row 2 of Table II.
- Constraints: According to (21) and (22), it is necessary to compute E^{x₀,z₀}φ_i^TX_tX_t^Tφ_i and E<sup>x₀,z₀φ_i^TX_t. Rows 3 and 4 of Table II show the specific SAF parameters for these 2 expectation values.
 </sup>

Based on the SAF formulation of the objective function and constraints, the SCP can be formulated as

SCP:

$$\min_{u \in \mathcal{U}} J = \mathcal{P}_{f,g}(T, \boldsymbol{x}_0, \boldsymbol{z}_0)$$
s.t.

$$d\boldsymbol{X}_t = (\boldsymbol{A}\boldsymbol{X}_t + \boldsymbol{B}\boldsymbol{u}(\boldsymbol{Z}_t) + \boldsymbol{C}\boldsymbol{Z}_t)dt$$

$$d\boldsymbol{Z}_t = \mu(\boldsymbol{Z}_t) + \sigma(\boldsymbol{Z}_t)d\boldsymbol{W}_t$$

$$\boldsymbol{X}_0 = \boldsymbol{x}_0, \boldsymbol{Z}_0 = \boldsymbol{z}_0$$

$$\kappa_{\gamma} \sqrt{\mathcal{P}_{0,\boldsymbol{\phi}_i^{\top} \boldsymbol{S}_t \boldsymbol{S}_t^{\top} \boldsymbol{\phi}_i}(t, \boldsymbol{x}_0, \boldsymbol{z}_0) - \mathcal{P}_{0,\boldsymbol{\phi}_i^{\top} \boldsymbol{S}_t}(t, \boldsymbol{x}_0, \boldsymbol{z}_0)}$$

$$+ \mathcal{P}_{0,\boldsymbol{\phi}_i^{\top} \boldsymbol{S}_t}(t, \boldsymbol{x}_0, \boldsymbol{z}_0) \leq \bar{\boldsymbol{\phi}}_i, \forall i \in \Omega^C$$
(24)

Here, we highlight the differences between (24) and an MPC problem [9] for an AGC system. The major difference is that the SCP explicitly considers the probability distribution of the uncertainty, which is characterized by $\sigma(\mathbf{Z}_t)d\mathbf{W}_t$. Because the SCP considers the stochastic characteristics of the wind power uncertainty, the controller u obtained via the SCP is a closedloop controller that can be applied over time. In contrast, the MPC problem models the uncertainty as a predicted input, and the result obtained via MPC can be used in only one time step.

To solve the SCP, a key challenge is to evaluate the SAFs in (24). In conventional methods, stochastic terms are usually evaluated by means of scenario-based approaches. In these approaches [16], the uncertainty is expressed as a set of scenarios, and the assessment problem for each scenario can be solved in a deterministic way. Once the value for each scenario has been obtained, the SAF is obtained by taking the average over all scenarios. However, scenario-based approaches are time-consuming, which limits their potential for use in online applications [34]. This is the motivation for this paper, i.e., to provide an effective way to evaluate the SAFs without scenario generation to allow the SCP to be solved efficiently.

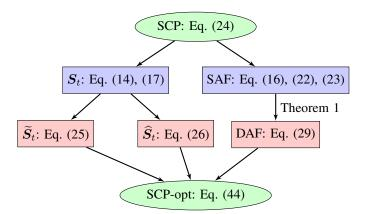


Fig. 1. Flowchart of the proposed approach.

IV. CONVEX FORMULATION OF SCP-AGC

This section presents a deterministic convex optimization formulation of the SCP in (24). The basic idea of this section is depicted in Fig. 1. A fundamental result presented in this section is the series expansion of an SAF, which makes it possible to transform the stochastic variables in S_t into 2 groups of deterministic variables, namely, \tilde{S}_t and \hat{S}_t , and the SAFs into DAFs. \tilde{S}_t , \hat{S}_t , and the DAFs can be calculated in a deterministic way; thus, the SCP can be expressed as a deterministic optimization problem, denoted by SCP-opt. We then prove the convexity of SCP-opt and discuss the computational burden of the convex optimization problem.

A. Series Expansion of an SAF

Before introducing the series expansion of an SAF, we first introduce two groups of auxiliary variables.

Let X_t and Z_t be defined as the solution to the following system of differential equations:

$$d\widetilde{\boldsymbol{X}}_{t} = (\boldsymbol{A}\widetilde{\boldsymbol{X}}_{t} + \boldsymbol{B}\boldsymbol{u}(\widetilde{\boldsymbol{Z}}_{t}) + \boldsymbol{C}\widetilde{\boldsymbol{Z}}_{t})dt$$
$$d\widetilde{\boldsymbol{Z}}_{t} = \mu(\widetilde{\boldsymbol{Z}}_{t})dt$$
$$\widetilde{\boldsymbol{X}}_{0} = \boldsymbol{x}_{0}, \widetilde{\boldsymbol{Z}}_{0} = \boldsymbol{z}_{0}$$
(25)

Let \widehat{X}_t and \widehat{Z}_t be defined as the solution to the following system of differential equations:

$$d\widehat{X}_{t} = (A\widehat{X}_{t} + B\frac{\partial u}{\partial \widetilde{Z}_{t}}\widehat{Z}_{t} + C\widehat{Z}_{t})dt$$

$$d\widehat{Z}_{t} = \frac{\partial \mu}{\partial \widetilde{Z}_{t}}\widehat{Z}_{t}dt$$

$$\widehat{X}_{0} = \mathbf{0}_{N_{x} \times N_{z}}, \widehat{Z}_{0} = \mathbf{I}_{N_{z}}$$
(26)

where I_{N_z} is the identity matrix of order N_z . Note that \widehat{X}_t is an $N_x \times N_z$ matrix, and \widehat{Z}_t is an $N_z \times N_z$ matrix.

For simplicity, let

$$\widetilde{\boldsymbol{S}}_{t} = \begin{bmatrix} \widetilde{\boldsymbol{X}}_{t} \\ \boldsymbol{u}(\widetilde{\boldsymbol{Z}}_{t}) \\ \widetilde{\boldsymbol{Z}}_{t} \end{bmatrix}, \widehat{\boldsymbol{S}}_{t} = \begin{bmatrix} \widehat{\boldsymbol{X}}_{t} \\ \frac{\partial \boldsymbol{u}}{\partial \widetilde{\boldsymbol{Z}}_{t}} \widehat{\boldsymbol{Z}}_{t} \\ \frac{\partial \boldsymbol{u}}{\partial \widetilde{\boldsymbol{Z}}_{t}} \widehat{\boldsymbol{Z}}_{t} \end{bmatrix}$$
(27)

It is clear that $\hat{S}_t = \partial S_t / \partial z_0$.

Notably, \tilde{S}_t and \hat{S}_t are both deterministic. In contrast, S_t is stochastic because Z_t is determined by an SDE, specifically the term $\sigma(Z_t)dW_t$. In practice, ordinary differential equations can be solved simply via discretization, while solving

SDEs is much more difficult. The following theorem makes it possible to replace S_t with \tilde{S}_t and \hat{S}_t in the SCP.

Theorem 1: Let $v(t, \boldsymbol{x}_0, \boldsymbol{z}_0) = \mathcal{P}_{\alpha,\beta}(t, \boldsymbol{x}_0, \boldsymbol{z}_0)$. If α and β have continuous 2nd-order derivatives, then the following series is convergent

$$v(t, \boldsymbol{x}_0, \boldsymbol{z}_0) = \sum_{n=0}^{\infty} \widetilde{v}_n(t, \boldsymbol{x}_0, \boldsymbol{z}_0)$$
(28)

with

$$\widetilde{v}_n = \int_0^t \alpha_n(\widetilde{\boldsymbol{S}}_s) ds + \beta_n(\widetilde{\boldsymbol{S}}_t)$$
(29)

$$\alpha_0 = \alpha, \beta_0 = \beta \tag{30}$$

$$\alpha_{n+1}(\widetilde{\boldsymbol{S}}_s) = \frac{1}{2} \sigma(\widetilde{\boldsymbol{Z}}_s)^\top \left[\nabla_{\boldsymbol{z}_0}^2 \widetilde{\boldsymbol{v}}_n \right] \sigma(\widetilde{\boldsymbol{Z}}_s), n \ge 0$$
(31)

$$\beta_{n+1} = 0, n \ge 0 \tag{32}$$

$$\left[\nabla_{\boldsymbol{z}_{0}}^{2}\widetilde{v}_{n}\right] = \int_{0}^{\tau} \widehat{\boldsymbol{S}}_{s}^{\top} \left[\nabla^{2}\alpha_{n}\right] \widehat{\boldsymbol{S}}_{s} ds + \widehat{\boldsymbol{S}}_{t}^{\top} \left[\nabla^{2}\beta_{n}\right] \widehat{\boldsymbol{S}}_{t} \quad (33)$$

where $\left[\nabla_{\mathbf{z}_0}^2 \widetilde{v}_n\right]$ is the 2nd-order partial derivative of \widetilde{v}_n with respect to \mathbf{z}_0 , while $\nabla^2 \alpha_n$ and $\nabla^2 \beta_n$ are the Hessian matrices of α_n and β_n , respectively. The \widetilde{v}_n are called DAFs in this paper, as shown in Fig. 1.

The proof of Theorem 1 is rather technical and is not closely related to the other content of this paper. Thus, we delay its presentation to Appendix B.

According to Theorem 1, an SAF can be expressed as the sum of a series of \tilde{v}_n , $n \ge 0$. The stochastic term $\sigma(\cdot)$ does not exist in an SDE as in (14) but rather in a deterministic integral, as shown in (31). Moreover, since \tilde{S}_t can be obtained in a deterministic way, each term in this series is a deterministic function of t, x_0 and z_0 ; i.e., no scenarios or expectation values need to be considered when computing this function. Therefore, Theorem 1 provides a means of computing the SAF in a deterministic way.

By Theorem 1, the computation of an SAF can be transformed into the computation of a series of DAFs, the computation of which depends only on \tilde{S}_t and \hat{S}_t . Therefore, the equations for S_t can be removed from the SCP since they can be replaced with those for \tilde{S}_t and \hat{S}_t .

B. Reformulation of the Objective Function and Constraints

This subsection reformulates the objective function and constraints in accordance with Theorem 1. Since the series expansion of an SAF is convergent, it can be approximated by a finite series. Theoretically, this approximation can reach an arbitrary level of accuracy as long as sufficient highorder corrections are introduced. For convenience, we use the 1st-order approximation here as an example, but the same technique can be conveniently applied for higher orders of approximation.

1) Objective Function: According to Theorem 1, we have

$$J = \widetilde{J}_0 + \widetilde{J}_1 \tag{34}$$

$$\widetilde{J}_0 = \int_0^T f(\widetilde{\boldsymbol{S}}_t) dt + g(\widetilde{\boldsymbol{S}}_T)$$
(35)

$$\widetilde{J}_1 = \int_0^T \frac{1}{2} \sigma(\widetilde{Z}_t)^\top \boldsymbol{l}_t \sigma(\widetilde{Z}_t) dt$$
(36)

where $l_t = \nabla^2_{z_0} \widetilde{J}_0$. l_t is calculated as follows:

$$\boldsymbol{l}_{t} = \int_{0}^{t} \widehat{\boldsymbol{S}}_{s}^{\top} \left[\nabla^{2} f \right] \widehat{\boldsymbol{S}}_{s} ds + \widehat{\boldsymbol{S}}_{t}^{\top} \left[\nabla^{2} g \right] \widehat{\boldsymbol{S}}_{t}$$
(37)

To formulate a convex optimization problem, as discussed in Section IV-C, we rewrite (35) and (37) as inequalities:

$$\widetilde{J}_0 \ge \int_0^T f(\widetilde{\boldsymbol{S}}_t) dt + g(\widetilde{\boldsymbol{S}}_T)$$
(38)

$$\boldsymbol{l}_{t} \geq \int_{0}^{t} \widehat{\boldsymbol{S}}_{s}^{\top} \left[\nabla^{2} f \right] \widehat{\boldsymbol{S}}_{s} ds + \widehat{\boldsymbol{S}}_{t}^{\top} \left[\nabla^{2} g \right] \widehat{\boldsymbol{S}}_{t}$$
(39)

It is clear that (38) and (39) are equivalent to (35) and (37) when J is being minimized.

2) Constraints: For $\mathbb{E}^{\boldsymbol{x}_0, \boldsymbol{z}_0} \boldsymbol{\phi}_i^\top \boldsymbol{S}_t$, we have

$$\mathbb{E}^{\boldsymbol{x}_0,\boldsymbol{z}_0}\boldsymbol{\phi}_i^{\top}\boldsymbol{S}_t = \boldsymbol{\phi}_i^{\top}\mathbb{E}^{\boldsymbol{x}_0,\boldsymbol{z}_0}\boldsymbol{S}_t = \boldsymbol{\phi}_i^{\top}\widetilde{\boldsymbol{S}}_t \tag{40}$$

Now, let us consider $\mathbb{E}^{\boldsymbol{x}_0, \boldsymbol{z}_0} \phi_i^\top \boldsymbol{S}_t \boldsymbol{S}_t^\top \phi_i$. According to Theorem 1, we have

$$\mathbb{E}^{\boldsymbol{x}_{0},\boldsymbol{z}_{0}}\boldsymbol{\phi}_{i}^{\top}\boldsymbol{S}_{t}\boldsymbol{S}_{t}^{\top}\boldsymbol{\phi}_{i} = \boldsymbol{\phi}_{i}^{\top}\widetilde{\boldsymbol{S}}_{t}\widetilde{\boldsymbol{S}}_{t}^{\top}\boldsymbol{\phi}_{i} + \int_{0}^{t}\boldsymbol{\sigma}(\widetilde{\boldsymbol{Z}}_{s})^{\top}\widehat{\boldsymbol{S}}_{s}^{\top}\boldsymbol{\phi}_{i}\boldsymbol{\phi}_{i}^{\top}\widehat{\boldsymbol{S}}_{s}\boldsymbol{\sigma}(\widetilde{\boldsymbol{Z}}_{s})ds$$
(41)

in which we use the fact that $\nabla^2 \left(\phi_i^\top S_s S_s^\top \phi_i \right) = \phi_i \phi_i^\top$. According to (22), we have

$$\operatorname{var}\left\{\boldsymbol{\phi}_{i}^{\top}\boldsymbol{S}_{t}\right\} = \int_{0}^{t} \sigma(\widetilde{\boldsymbol{Z}}_{s})^{\top} \widehat{\boldsymbol{S}}_{s}^{\top} \boldsymbol{\phi}_{i} \boldsymbol{\phi}_{i}^{\top} \widehat{\boldsymbol{S}}_{s} \sigma(\widetilde{\boldsymbol{Z}}_{s}) ds \qquad (42)$$

Thus, the constraint expressed in (21) can be rewritten as

$$\kappa_{\gamma} \sqrt{\int_{0}^{t} \sigma(\widetilde{\boldsymbol{Z}}_{s})^{\top} \widehat{\boldsymbol{S}}_{s}^{\top} \boldsymbol{\phi}_{i} \boldsymbol{\phi}_{i}^{\top} \widehat{\boldsymbol{S}}_{s} \sigma(\widetilde{\boldsymbol{Z}}_{s}) ds} + \boldsymbol{\phi}_{i}^{\top} \widetilde{\boldsymbol{S}}_{t} \le \bar{\phi}_{i} \quad (43)$$

C. The Optimization Problem and Its Convexity

According to the above discussion, the optimization formulation of the SCP can be summarized as **SCP-opt:**

$$\min_{u \in \mathcal{U}} J : (34)$$
s.t. : (25)(26)(36)(38)(39)(43) (44)

Unlike in (24), there is no stochastic term in SCP-opt. By discretizing SCP-opt over the time t, we can solve it with commercial optimization tools.

Moreover, regarding the convexity of the SCP-opt, if f and g are convex and of up to quadratic order and the control policy space \mathcal{U} is convex, then SCP-opt is convex. Actually, according to (25) and (26), \tilde{Z}_t and \hat{Z}_t are constants (i.e., independent of the function u). Therefore, (25) and (26) are convex sets of \tilde{S}_t and \hat{S}_t . Since f and g are convex, (38) is convex. Moreover, since f and g are convex and of up to quadratic order, $\nabla^2 f$ and $\nabla^2 g$ are constant positive semidefinite matrices; thus, the right-hand term of (39) is convex and quadratic, which means that (39) is convex. Finally, (43) is a second-order cone of \hat{S}_t and \tilde{S}_t and thus is convex. Therefore, SCP-opt is convex.

Remark 1: Note that the convexity of \mathcal{U} does not require the convexity of each $u \in \mathcal{U}$. Therefore, there are many ways to parametrize \mathcal{U} . For example, the affine disturbance control parametrization reads

$$u(\boldsymbol{Z}_t) = \boldsymbol{U}_t^0 + \boldsymbol{F}_1^\top \boldsymbol{Z}_t$$
 (45)

while the quadratic disturbance control parametrization reads

$$\boldsymbol{U}(\boldsymbol{Z}_t) = \boldsymbol{U}_t^0 + \boldsymbol{F}_1^\top \boldsymbol{Z}_t + \boldsymbol{Z}_t^\top \boldsymbol{F}_2 \boldsymbol{Z}_t$$
(46)

In (45), \mathcal{U} is parametrized by U_t^0 and F_1 , while in (46), \mathcal{U} is parametrized by U_t^0 , F_1 and F_2 . Therefore, \mathcal{U} is convex with regard to its parameters in each case, though in the 2nd case, $u \in \mathcal{U}$ is quadratic.

D. Discussion of the Computational Burden

SCP-opt is a convex optimization problem, which can be efficiently solved. Here, we discuss the computational burden of the proposed approach by showing that it is as efficient as the corresponding deterministic control (DC) problems and much faster than the MPC and SBSP approaches. Note that the stochastic control problem degenerates into a deterministic control problem if $\sigma = 0$, and therefore, the constraints (36) and (39) and the square root in (43) do not exist. Since S_t appears only in these expressions, (26) is not needed. However, constraints (25), (38) and (43) are still needed to obtain a solution to the deterministic discrete control problem. The numbers of variables and constraints are listed in Table III, where N_x is the dimensionality of X, N_z is the dimensionality of Z, N_c is the number of constraints, N_t is the number of time steps in discretization, N_p is the number of prediction steps in MPC, and N_s is the number of scenarios in SBSP.

It is shown that the deterministic control problem contains $(N_x + N_z)N_t$ variables and $(N_x + N_z + N_c)N_t +$ 1 constraints, whereas the proposed stochastic control approach involves $[(N_x + N_z)(N_z + 1) + 1] N_t$ variables and $[(N_x + N_z)(N_z + 1) + N_c + 1] N_t + 2$ constraints. In practice, we usually have $N_z \ll N_x$, i.e., the dominant sources of uncertainty, e.g., buses that are connected to wind generators, are much fewer than the number of state variables. Therefore, the numbers of variables and constraints in the considered problem are close to those in the DC problem. By contrast, the computational burden of MPC in one control step is equal to that of the DC approach, where N_t is replaced with the number of prediction steps N_p , and the total computational burden of MPC is equal to the one-step computational burden multiplied by the number of control steps, i.e., N_t . The SBSP approach requires approximately $N_s(N_x + N_z)N_t$ variables and $N_s[(N_x + N_z + N_c)N_t + 1]$ constraints, as shown in Table III. Therefore, the scale of the MPC (or SBSP) problem is approximately N_p (or N_s) times larger than that of the DC problem. Moreover, since the computational burden grows superlinearly with the numbers of variables and constraints, the computational burden of the MPC and SBSP approaches will increase rapidly as N_p and N_s increase. In practice, N_p and N_s are usually large; thus, the proposed approach is much more efficient than the MPC and SBSP approaches.

In summary, the proposed approach allows non-Gaussian stochastic characteristics to be explicitly considered while incurring a computational burden similar to that of DC.

V. CASE STUDY

This section presents a test case involving the IEEE 118bus system [35]. We first evaluate the effectiveness of the reformulation made in Section IV-B and then compare the proposed approach with conventional approaches.

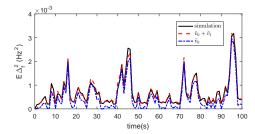


Fig. 2. Simulated results for system frequency.

A. Settings

The case considered is the IEEE 118-bus system [35], which contains 54 generators and 186 lines. The parameters of this system can be found in [35]. The base power is 100 MVA. The parameters of the primary control loop are fixed, and the supplementary control output P_i^{ref} is controllable. The frequency constraint is set to 50 ± 0.1 Hz. The time step is 1 s [34], and the control horizon is 100 s. The stochastic sources are 6 wind farms on buses 6, 11, 18, 32, 55 and 69, and the nominal power of each generator is 100 MW. The power output of each wind generator is the sum of a predicted power output P_w^{pred} and a fluctuating power output ΔP_w . In accordance with [15], we assume that the wind power uncertainty satisfies the Laplace distribution L(0, 0.05), i.e.,

$$d\Delta P_w = -\Delta P_w dt + (0.1|\Delta P_w| + 0.005) dW_t$$
(47)

To verify the effectiveness of the proposed method, the analytical results obtained using the proposed approach will be compared with the results obtained through a Monte Carlo simulation. In the Monte Carlo simulation, 1000 wind generation scenarios satisfying (47) were generated.

B. Accuracy of 1st-Order Reformulation

In Section IV-B, we used a 1st-order reformulation of the SAF, i.e., $v \approx \tilde{v}_0 + \tilde{v}_1$; in this subsection, we will validate the effectiveness of this order of reformulation for use in the SCP. A PI controller is used here, and the test SAF is the variance of the frequency deviation $\Delta_f(t)$ under wind power uncertainty. Therefore, $\alpha = 0$ and $\beta = \Delta_f^2$. A simulation result obtained as an average value over 1000 Monte Carlo samples is also provided, and the variance of Δ_f is depicted in Fig. 2. It is evident that the first-order reformulation $\tilde{v}_0 + \tilde{v}_1$ is in good agreement with the Monte Carlo simulation, while the zeroth-order reformulation \tilde{v}_0 shows a larger deviation from the simulated value. This can be interpreted in terms of the concept of variance. In fact, the estimated value \tilde{v}_0 exhibits frequency deviations based on the predicted wind power and is exactly $(\mathbb{E}\Delta_f)^2$, and the difference between $\mathbb{E}\Delta_f^2$ and $(\mathbb{E}\Delta_f)^2$ is the variance of Δ_f , i.e., var (Δ_f) . Therefore, the difference between the first-order form and the zeroth-order form, i.e., \tilde{v}_1 , can be interpreted as the variance.

In summary, the first-order reformulation achieves a good approximation of the SAF and captures the different characteristics of a stochastic system by means of different terms, i.e., \tilde{v}_0 and \tilde{v}_1 .

C. Performance and Benchmarks

This section verifies the SCP-opt represented by (44). The objective function is given in (15), where λ_{ACE} =

TABLE III NO. OF VARIABLES AND CONSTRAINTS

	Variables			Constraints					
	$\widetilde{oldsymbol{S}}_t$	$\widehat{oldsymbol{S}}_t$	\boldsymbol{l}_t	(25)	(26)	(36)	(43)	(38)	(39)
SCP-opt	$(N_x + N_z)N_t$	$(N_x + N_z)N_zN_t$	N_t	$(N_x + N_z)N_t$	$(N_x + N_z)N_zN_t$	1	$N_c N_t$	1	N_t
DC	$(N_x + N_z)N_t$	0	0	$(N_x + N_z)N_t$	0	0	$N_c N_t$	1	0
MPC	$(N_x + N_z)N_pN_t$	0	0	$(N_x + N_z)N_pN_t$	0	0	$N_c N_p N_t$	1	0
SBSP	$N_s(N_x + N_z)N_t$	0	0	$N_s(N_x + N_z)N_t$	0	0	$N_s N_c N_t$	N_s	0

10000, $\Lambda_U = 70000 I$, and $\mu_{ACE} = 50000$. These weights are set to large values to ensure numerical convergence. Moreover, the affine control policy represented in (45) is used. An initial control series U_t^0 and a coefficient matrix F_1 are computed and are then used to determine the control output in accordance with the actual wind power.

Here, we use the DC, MPC and PI approaches as benchmarks for conventional approaches. In the DC approach, an initial control series is computed that is not subsequently adjusted over the horizon. By contrast, in the MPC approach, the control policy is adjusted at each step by re-solving a finitehorizon deterministic control problem in accordance with the actual wind power. The MPC was designed to generate 10 steps (i.e., 10 s) of predicted values. In the PI controller, the parameters are tuned via a grid search. To illustrate the advantages of the proposed approach over the SBSP approach, SBSP schemes with 10 scenarios and 100 scenarios, denoted by SBSP(10) and SBSP(100), are also considered as benchmarks. In the SBSP approach, the control policy is the same as that in the SCP-opt approach, but the optimal control problem is solved via the scenario-based approach.

One thousand scenarios were generated to verify the performance of the proposed approach. The control performance is summarized in Table IV, which shows that the SCPopt and SBSP(100) achieve the best control performance. In comparison to the SCP-opt, the PI and DC approaches yield worse control performance in terms of both the objective function value and the probability that the frequency constraint will be violated. Specifically, since this case features high wind penetration, the PI controller cannot avoid constraint violation. The MPC approach achieves a performance similar to that of the proposed approach, although it is slightly worse because the number of prediction steps cannot be too large. SBSP(10) does not perform as well as the SCP-opt, whereas SBSP(100) performs slightly better. In fact, the models used in the SCPopt and SBSP approaches are similar, but the SCP-opt uses a series expansion to solve the SCP, while the SBSP approach uses a scenario-based approach to solve it.

Fig. 3 depicts the results of the SCP-opt, PI, DC and MPC approaches for one scenario. The results of the SBSP approach are not depicted because they are similar to those of the SCP-opt except for the computation time. Under the DC approach, the frequency exceeds the upper limit at 37 s because the actual wind power is higher than the predicted wind power. By contrast, in the SCP-opt and MPC approaches, the control output is adjusted to avoid this frequency violation. The control outputs of the SCP-opt and MPC approaches are similar, with the difference being that the control policy is

TABLE IV SIMULATION RESULTS

Approach	Computation Time (s)	Objective Value	Constraint Violation (%)
SCP-opt	8.62	2838.4	0.7
DC	4.26	2968.7	29.7
PI		3571.3	100.0
MPC	153.1	2884.7	0.5
SBSP(10)	215.7	2893.2	1.2
SBSP(100)	1042.2	2832.5	0.7

recalculated just before 37 s in the MPC approach, whereas the control policy and the affine disturbance coefficient are calculated at the very beginning in the SCP-opt approach.

Now, we discuss the computation times, which are shown in Table IV. The computation time of the PI controller is not reported because this controller does not perform an optimization process and thus is much faster than the other approaches. The computation time of the SCP-opt is approximately twice that of the DC approach. Although the average one-step computation time of the MPC approach is only 1.53 s because the number of prediction steps in the MPC scheme is smaller than the control horizons of the DC and SCP-opt, the total computation time of the MPC scheme is much greater than that of the SCP-opt because of its receding-horizon implementation. Moreover, the computation times for both SBSP(10) and SBSP(100) are unacceptable. This comparison clearly demonstrates the advantages of the proposed approach in terms of both performance and computational efficiency.

In summary, the proposed approach achieves good AGC performance in a computationally efficient manner. In contrast, the DC and PI approaches are computationally efficient but show worse performance, whereas the MPC and SBSP incur high computational burdens. Therefore, the proposed approach has attractive potential in online applications.

VI. CONCLUSION

This paper presents a systematic framework for the efficient optimal control of AGC systems. The Itô model proposed in this paper is able to describe AGC systems with various non-Gaussian wind power uncertainty. Based on the Itô model, a theorem of convergent series expansion of SAFs is proven, which enables the design of a highly efficient optimal stochastic control algorithm of Itô AGC systems, and allows SCPs to be solved with a computational burden comparable to that for deterministic control problems without sacrificing performance. Computational applications show that the proposed approach outperforms some popular control algorithms

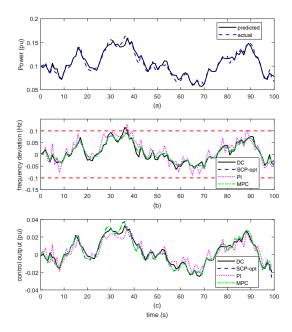


Fig. 3. Comparison of 3 control approaches: (a) wind curves, (b) frequency deviations, and (c) control outputs.

while incurring affordable computational burden, and thus has attractive potential in the online applications of AGC systems.

APPENDIX A

THE ITÔ COEFFICIENTS OF AN ARBITRARY DISTRIBUTION

Suppose that the PDF of Z_t is p(z). Then, we have the following proposition:

Proposition 1: Suppose that the functions μ and σ satisfy

$$\sigma^{2}(z) = 2 \frac{\int_{-\infty}^{z} \mu(z') p(z') dz'}{p(z)}$$
(48)

where $p(\cdot)$ is a given probability density function (PDF). Then, the stationary PDF of Z_t is p.

Proof: According to (48),

$$\frac{1}{2}\sigma^{2}(z)p(z) = \int_{\infty}^{z} \mu(z')p(z')dz'$$
(49)

Taking the 2nd-order derivative with respect to z on both sides yields

$$\frac{1}{2}\frac{\partial^2\left(\sigma^2(z)p(z)\right)}{\partial z^2} = \frac{\partial\left(\mu(z)p(z)\right)}{\partial z} \tag{50}$$

which is the steady-state Fokker-Planck equation [26] for the diffusion process of (9). Therefore, $p(\cdot)$ is the stationary distribution of Z_t .

Corollary 1: The Itô coefficients of the Gaussian distribution, the beta distribution, the gamma distribution, and the Laplace distribution are as listed in Table I.

APPENDIX B

PROOF OF THEOREM 1

The proof of Theorem 1 is based on the partial differential equation (PDE) formulation of the SAF given in (23).

Lemma 1: Let $v(t, \boldsymbol{x}_0, \boldsymbol{z}_0) = \mathcal{P}_{\alpha,\beta}(t, \boldsymbol{x}_0, \boldsymbol{z}_0)$. Given a

stochastic system S_t defined by (14) and (17), define the following auxiliary variables:

$$b(\boldsymbol{x}_0, \boldsymbol{z}_0) = \begin{bmatrix} \boldsymbol{A} \boldsymbol{x}_0 \\ \boldsymbol{B} u(\boldsymbol{z}_0) + \boldsymbol{C} \boldsymbol{z}_0 \end{bmatrix}, \boldsymbol{s}_0 = \begin{bmatrix} \boldsymbol{x} \\ u(\boldsymbol{z}) \\ \boldsymbol{z} \end{bmatrix}$$

Then, the SAF v satisfies the following equation:

$$\frac{\partial v}{\partial t} = b(\boldsymbol{x}_0, \boldsymbol{z}_0)^\top \frac{\partial v}{\partial \boldsymbol{x}_0} + \mu(\boldsymbol{z}_0)^\top \frac{\partial v}{\partial \boldsymbol{z}_0} \\
+ \frac{1}{2}\sigma(\boldsymbol{z}_0)^\top \left[\nabla_{\boldsymbol{z}}^2 v\right]\sigma(\boldsymbol{z}_0) + \alpha(\boldsymbol{s}_0) \qquad (51)$$

$$v(0, \boldsymbol{x}_0, \boldsymbol{z}_0) = \beta(\boldsymbol{x}_0, \boldsymbol{z}_0)$$

This lemma is the famous Feynman-Kac formula. The proof is omitted here; instead, the reader is referred to [26].

Corollary 2: \tilde{v}_n , as defined in (29), satisfies the following PDE:

$$\frac{\partial \widetilde{v}_n}{\partial t} = b(\boldsymbol{x}, \boldsymbol{z})^\top \frac{\partial \widetilde{v}_n}{\partial \boldsymbol{x}} + \mu(\boldsymbol{z})^\top \frac{\partial \widetilde{v}_n}{\partial \boldsymbol{z}} + \alpha_n(\boldsymbol{s})$$
(52)
$$\widetilde{v}_n(0, \boldsymbol{x}, \boldsymbol{z}) = \beta_n(\boldsymbol{s})$$

Proof: According to (29), the expression for \tilde{v}_n is similar to that for $\mathcal{P}_{\alpha,\beta}$ except that S_t is replaced by \tilde{S}_t . According to (25) and (27), the equations for \tilde{S}_t differs from those for S_t only by the removal of the stochastic term $\sigma(\cdot)$; therefore, by removing σ from (51), we obtain (52).

According to Lemma 1 and Corollary 2, it suffices to prove that the v described by (51) can be expressed as a sum of a series of the \tilde{v}_n described by (52). To achieve this goal, we present a parametrized PDE of $w(t, \boldsymbol{x}_0, \boldsymbol{z}_0; \epsilon)$:

$$\frac{\partial w}{\partial t} = b(\boldsymbol{x}_0, \boldsymbol{z}_0)^{\top} \frac{\partial w}{\partial \boldsymbol{x}_0} + \mu(\boldsymbol{z}_0)^{\top} \frac{\partial w}{\partial \boldsymbol{z}_0} \\
+ \frac{1}{2} \epsilon \sigma(\boldsymbol{z}_0)^{\top} \left[\nabla_{\boldsymbol{z}}^2 w \right] \sigma(\boldsymbol{z}_0) + \alpha(\boldsymbol{s}_0) \quad (53)$$

$$(0, \boldsymbol{x}_0, \boldsymbol{z}_0) = \beta(\boldsymbol{x}_0, \boldsymbol{z}_0)$$

Regarding w, we have Lemmas 2 and 3:

w

Lemma 2: Consider the Taylor expansion of w in ϵ :

$$w(t, \boldsymbol{x}_0, \boldsymbol{z}_0; \epsilon) = \sum_{n=0}^{\infty} \frac{1}{n!} \left[\left. \frac{\partial^n w}{\partial \epsilon^n} \right|_{\epsilon=0} \right] \epsilon^n \tag{54}$$

then this Taylor expansion is convergent.

Proof: it suffices to prove that the real function $w(t, x_0, z_0; \epsilon)$ has an analytical continuation on the complex plane. Supposing that w and ϵ in (53) are complex numbers and letting $\epsilon = \epsilon^r + i\epsilon^i$ and $w = w^r + iw^i$, where i is the imaginary unit,

we have

$$\frac{\partial w^{r}}{\partial t} = b(\boldsymbol{x}_{0}, \boldsymbol{z}_{0})^{\top} \frac{\partial w^{r}}{\partial \boldsymbol{x}_{0}} + \mu(\boldsymbol{z}_{0})^{\top} \frac{\partial w^{r}}{\partial \boldsymbol{z}_{0}} \\
+ \frac{1}{2} \epsilon^{r} \sigma(\boldsymbol{z}_{0})^{\top} \left[\nabla^{2}_{\boldsymbol{z}_{0}} w^{r} \right] \sigma(\boldsymbol{z}_{0}) \\
- \frac{1}{2} \epsilon^{i} \sigma(\boldsymbol{z}_{0})^{\top} \left[\nabla^{2}_{\boldsymbol{z}_{0}} w^{i} \right] \sigma(\boldsymbol{z}_{0}) + \alpha(\boldsymbol{s}_{0})$$

$$\frac{\partial w^{i}}{\partial t} = b(\boldsymbol{x}_{0}, \boldsymbol{z}_{0})^{\top} \frac{\partial w^{i}}{\partial \boldsymbol{x}_{0}} + \mu(\boldsymbol{z}_{0})^{\top} \frac{\partial w^{i}}{\partial \boldsymbol{z}_{0}} \\
+ \frac{1}{2} \epsilon^{r} \sigma(\boldsymbol{z}_{0})^{\top} \left[\nabla^{2}_{\boldsymbol{z}_{0}} w^{i} \right] \sigma(\boldsymbol{z}_{0}) \\
+ \frac{1}{2} \epsilon^{i} \sigma(\boldsymbol{z}_{0})^{\top} \left[\nabla^{2}_{\boldsymbol{z}_{0}} w^{r} \right] \sigma(\boldsymbol{z}_{0}) \\
w^{r}(0, \boldsymbol{x}_{0}, \boldsymbol{z}_{0}; \epsilon) = \beta(\boldsymbol{x}_{0}, \boldsymbol{z}_{0}) \\
w^{i}(0, \boldsymbol{x}_{0}, \boldsymbol{z}_{0}; \epsilon) = 0$$
(55)

Let $\delta_1 = \partial w^r / \partial \epsilon^r - \partial w^i / \partial \epsilon^i$ and $\delta_2 = \partial w^i / \partial \epsilon^r + \partial w^r / \partial \epsilon^i$; then, by taking derivatives with respect to ϵ^r and ϵ^i in (55), we find that δ_1 and δ_2 satisfy the following PDEs:

$$\frac{\partial \delta_{1}}{\partial t} = b(\boldsymbol{x}_{0}, \boldsymbol{z}_{0})^{\top} \frac{\partial \delta_{1}}{\partial \boldsymbol{x}_{0}} + \mu(\boldsymbol{z}_{0})^{\top} \frac{\partial \delta_{1}}{\partial \boldsymbol{z}_{0}} \\
+ \frac{1}{2} \epsilon^{r} \sigma(\boldsymbol{z}_{0})^{\top} \left[\nabla^{2}_{\boldsymbol{z}_{0}} \delta_{1} \right] \sigma(\boldsymbol{z}_{0}) \\
- \frac{1}{2} \epsilon^{i} \sigma(\boldsymbol{z}_{0})^{\top} \left[\nabla^{2}_{\boldsymbol{z}_{0}} \delta_{2} \right] \sigma(\boldsymbol{z}_{0}) \\
\frac{\partial \delta_{2}}{\partial t} = b(\boldsymbol{x}_{0}, \boldsymbol{z}_{0})^{\top} \frac{\partial \delta_{2}}{\partial \boldsymbol{x}_{0}} + \mu(\boldsymbol{z}_{0})^{\top} \frac{\partial \delta_{2}}{\partial \boldsymbol{z}_{0}} \\
+ \frac{1}{2} \epsilon^{r} \sigma(\boldsymbol{z}_{0})^{\top} \left[\nabla^{2}_{\boldsymbol{z}_{0}} \delta_{2} \right] \sigma(\boldsymbol{z}_{0}) \\
+ \frac{1}{2} \epsilon^{i} \sigma(\boldsymbol{z}_{0})^{\top} \left[\nabla^{2}_{\boldsymbol{z}_{0}} \delta_{1} \right] \sigma(\boldsymbol{z}_{0}) \\
\delta_{1}(0, \boldsymbol{x}_{0}, \boldsymbol{z}_{0}; \epsilon) = 0 \\
\delta_{2}(0, \boldsymbol{x}_{0}, \boldsymbol{z}_{0}; \epsilon) = 0$$
(56)

It is clear that (56) is a 2nd-order PDE with an initial condition of zero. Therefore, $\delta_1 = \delta_2 = 0$, which means that

$$\frac{\partial w^r}{\partial \epsilon^r} = \frac{\partial w^i}{\partial \epsilon^i}$$

$$\frac{\partial w^i}{\partial \epsilon^r} = -\frac{\partial w^r}{\partial \epsilon^i}$$
(57)

Therefore, according to the Cauchy-Riemann condition, w is holomorphic over the whole complex plane; thus, the radius of convergence of its Taylor expansion is ∞ .

Lemma 3: The following equality holds for \tilde{v}_n and w:

$$\widetilde{v}_n = \frac{1}{n!} \left. \frac{\partial^n w}{\partial \epsilon^n} \right|_{\epsilon=0}$$
(58)

Proof: when n = 0, this lemma is trivial. Now, we assume that the lemma holds for \tilde{v}_n ; it is necessary to prove that the lemma holds for \tilde{v}_{n+1} .

Taking the (n + 1)-th derivative with respect to ϵ in (53) yields

$$\frac{\partial}{\partial t} \frac{\partial^{n+1} w}{\partial \epsilon^{n+1}} = b(\boldsymbol{x}_0, \boldsymbol{z}_0)^\top \frac{\partial}{\partial \boldsymbol{x}_0} \frac{\partial^{n+1} w}{\partial \epsilon^{n+1}} + \mu(\boldsymbol{z}_0)^\top \frac{\partial}{\partial \boldsymbol{z}_0} \frac{\partial^{n+1} w}{\partial \epsilon^{n+1}} \\ + \frac{1}{2} \sigma(\boldsymbol{z}_0)^\top \left[\nabla_{\boldsymbol{z}_0}^2 \frac{\partial^{n+1}}{\partial \epsilon^{n+1}} (\epsilon w) \right] \sigma(\boldsymbol{z}_0)$$
(59)

Consider the following equality:

$$\frac{\partial^{n+1}(\epsilon w)}{\partial \epsilon^{n+1}} = (n+1)\frac{\partial^n w}{\partial \epsilon^n} + \epsilon \frac{\partial^{n+1} w}{\partial \epsilon^{n+1}} \tag{60}$$

By applying (60) to (59) and taking $\epsilon = 0$, we obtain

$$\frac{\partial}{\partial t} \left[\frac{1}{(n+1)!} \left. \frac{\partial^{n+1} w}{\partial \epsilon^{n+1}} \right|_{\epsilon=0} \right]$$

$$= b(\boldsymbol{x}_{0}, \boldsymbol{z}_{0})^{\top} \frac{\partial}{\partial \boldsymbol{x}_{0}} \left[\frac{1}{(n+1)!} \left. \frac{\partial^{n+1} w}{\partial \epsilon^{n+1}} \right|_{\epsilon=0} \right]$$

$$+ \mu(\boldsymbol{z}_{0})^{\top} \frac{\partial}{\partial \boldsymbol{z}_{0}} \left[\frac{1}{(n+1)!} \left. \frac{\partial^{n+1} w}{\partial \epsilon^{n+1}} \right|_{\epsilon=0} \right]$$

$$+ \frac{1}{2} \sigma(\boldsymbol{z}_{0})^{\top} \nabla_{\boldsymbol{z}_{0}}^{2} \left[\frac{1}{n!} \left. \frac{\partial^{n} w}{\partial \epsilon^{n}} \right|_{\epsilon=0} \right] \sigma(\boldsymbol{z}_{0})$$
(61)

Moreover, by applying (31) and (32) to (52), we obtain

$$\frac{\partial \widetilde{v}_{n+1}}{\partial t} = b(\boldsymbol{x}_0, \boldsymbol{z}_0)^\top \frac{\partial \widetilde{v}_{n+1}}{\partial \boldsymbol{x}_0} + \mu(\boldsymbol{z}_0)^\top \frac{\partial \widetilde{v}_{n+1}}{\partial \boldsymbol{z}_0} + \frac{1}{2}\sigma(\boldsymbol{z}_0)^\top \left[\nabla_{\boldsymbol{z}_0}^2 \widetilde{v}_n\right]\sigma(\boldsymbol{z}_0)$$
(62)

By comparing (62) with (61) and recalling that Lemma 3 holds for n, we conclude that

$$\widetilde{v}_{n+1} = \frac{1}{(n+1)!} \left. \frac{\partial^{n+1} w}{\partial \epsilon^{n+1}} \right|_{\epsilon=0}$$
(63)

Therefore, Lemma 3 also holds for n + 1, which completes the proof. \Box *Proof of Theorem 1*: it is clear that $v(t, x_0, z_0) = w(t, x_0, z_0; 1)$; therefore, by setting $\epsilon = 1$ in (54), we obtain

$$v(t, \boldsymbol{x}_0, \boldsymbol{z}_0) = \sum_{n=0}^{\infty} \frac{1}{n!} \left[\left. \frac{\partial^n w}{\partial \epsilon^n} \right|_{\epsilon=0} \right]$$
(64)

Then, according to Lemma 3, we have $v = \sum_{n=0}^{\infty} \tilde{v}_n$, and according to Lemma 2, the series is convergent.

Formula (33) remains to be proven. According to (29),

$$\left[\nabla_{\boldsymbol{z}_{0}}^{2}\widetilde{v}_{n}\right] = \int_{0}^{t} \left[\nabla_{\boldsymbol{z}_{0}}^{2}\alpha_{n}(\widetilde{\boldsymbol{S}}_{s})\right] ds + \left[\nabla_{\boldsymbol{z}_{0}}^{2}\beta_{n}(\widetilde{\boldsymbol{S}}_{t})\right]$$
(65)

When μ is affine, we have

$$\left[\nabla_{\boldsymbol{z}_{0}}^{2}\alpha_{n}(\widetilde{\boldsymbol{S}}_{s})\right] = \left[\frac{\partial\widetilde{\boldsymbol{S}}_{s}}{\partial\boldsymbol{z}_{0}}\right]^{\top} \left[\nabla^{2}\alpha_{n}\right] \left[\frac{\partial\widetilde{\boldsymbol{S}}_{s}}{\partial\boldsymbol{z}_{0}}\right]$$
(66)

Therefore,

$$\left[\nabla_{\boldsymbol{z}_{0}}^{2}\alpha_{n}(\widetilde{\boldsymbol{S}}_{s})\right] = \widehat{\boldsymbol{S}}_{s}^{\top}\left[\nabla^{2}\alpha_{n}\right]\widehat{\boldsymbol{S}}_{s}$$
(67)

A similar procedure can be applied to $\nabla^2_{\boldsymbol{z}_0}\beta_n(\tilde{\boldsymbol{S}}_t)$. Thus, we complete the proof of Theorem 1.

REFERENCES

- Y. Markorov, R. Diao, P. Etingov, S. Malhara, N. Zhou, R. Guttromson, J. Ma, P. Du, N. Samaan, and C. Sastry, "Analysis Methodology for Balancing Authority Cooperation in High Penetration of Variable Generation," tech. rep., Pacific Northwest National Library, 2010.
- [2] Z. Wang, W. Wu, and B. Zhang, "A fully distributed power dispatch method for fast frequency recovery and minimal generation cost in autonomous microgrids," *IEEE Trans. Smart Grid*, vol. 7, pp. 19–31, Jan 2016.

- [3] C. Wan, Z. Xu, P. Pinson, Z. Y. Dong, and K. P. Wong, "Optimal prediction intervals of wind power generation," *IEEE Trans. Power Syst.*, vol. 29, pp. 1166–1174, May 2014.
- [4] B. K. Sahu, S. Pati, and S. Panda, "Hybrid differential evolution particle swarm optimisation optimised fuzzy proportional integral derivative controller for automatic generation control of interconnected power system," *IET Generation, Transmission Distribution*, vol. 8, no. 11, pp. 1789–1800, 2014.
- [5] Y. Xu, F. Li, Z. Jin, and M. H. Variani, "Dynamic gain-tuning control (dgtc) approach for agc with effects of wind power," *IEEE Trans. Power Syst.*, vol. 31, pp. 3339–3348, Sept 2016.
- [6] E. Yao, V. W. S. Wong, and R. Schober, "Robust frequency regulation capacity scheduling algorithm for electric vehicles," *IEEE Trans. Smart Grid*, vol. 8, pp. 984–997, March 2017.
- [7] G. Sharma, I. Nasiruddin, K. R. Niazi, and R. C. Bansal, "Robust automatic generation control regulators for a two-area power system interconnected via ac/dc tie-lines considering new structures of matrix q," *IET Generation, Transmission Distribution*, vol. 10, no. 14, pp. 3570– 3579, 2016.
- [8] M. Ma, C. Zhang, X. Liu, and H. Chen, "Distributed model predictive load frequency control of the multi-area power system after deregulation," *IEEE Trans. Ind. Electron.*, vol. 64, pp. 5129–5139, June 2017.
- [9] A. Ersdal, L. Imsland, and K. Uhlen, "Model predictive load-frequency control," *IEEE Trans. Power Syst.*, vol. 31, pp. 777–785, Jan 2016.
- [10] S. R. Cominesi, M. Farina, L. Giulioni, B. Picasso, and R. Scattolini, "A two-layer stochastic model predictive control scheme for microgrids," *IEEE Trans. Control Syst. Technol.*, vol. 26, pp. 1–13, Jan 2018.
- [11] P. McNamara and F. Milano, "Model predictive control-based agc for multi-terminal hvdc-connected ac grids," *IEEE Trans. Power Syst.*, vol. 33, pp. 1036–1048, Jan 2018.
- [12] H. Jiang, J. Lin, Y. Song, S. You, and Y. Zong, "Explicit model predictive control applications in power systems: an age study for an isolated industrial system," *IET Generation, Transmission Distribution*, vol. 10, no. 4, pp. 964–971, 2016.
- [13] E. F. Camacho and C. B. Alba, *Model predictive control*. Springer Science & Business Media, 2013.
- [14] M. J. Hadjiyiannis, P. J. Goulart, and D. Kuhn, "An efficient method to estimate the suboptimality of affine controllers," *IEEE Trans. Autom. Control*, vol. 56, pp. 2841–2853, Dec 2011.
- [15] H. Bludszuweit, J. a. Dominiguez-Navarro, A. Llombart, and J. a. Dominguez-Navarro, "Statistical Analysis of Wind Power Forecast Error," *IEEE Trans. Power Syst.*, vol. 23, no. 3, pp. 983–991, 2008.
- [16] L. Yang, M. He, V. Vittal, and J. Zhang, "Stochastic optimization-based economic dispatch and interruptible load management with increased wind penetration," *IEEE Trans. Smart Grid*, vol. 7, pp. 730–739, March 2016.
- [17] Y. Fu, M. Liu, and L. Li, "Multiobjective stochastic economic dispatch with variable wind generation using scenario-based decomposition and asynchronous block iteration," *IEEE Trans. Sustain. Energy*, vol. 7, pp. 139–149, Jan 2016.
- [18] J. Engels, B. Claessens, and G. Deconinck, "Combined stochastic optimization of frequency control and self-consumption with a battery," *IEEE Transactions on Smart Grid*, vol. PP, no. 99, pp. 1–1, 2017.
- [19] J. Donadee and M. Ili, "Stochastic co-optimization of charging and frequency regulation by electric vehicles," in 2012 North American Power Symposium (NAPS), pp. 1–6, Sept 2012.
- [20] G. Gross and J. Lee, "Analysis of load frequency control performance assessment criteria," *IEEE Trans. Power Syst.*, vol. 16, pp. 520–525, Aug 2001.
- [21] L. Chang-Chien, C. Sun, and Y. Yeh, "Modeling of wind farm participation in age," *IEEE Trans. Power Syst.*, vol. 29, pp. 1204–1211, May 2014.
- [22] M. C. Campi and S. Garatti, "The exact feasibility of randomized solutions of uncertain convex programs," *SIAM Journal on Optimization*, vol. 19, no. 3, pp. 1211–1230, 2008.
- [23] M. D. Tabone and D. S. Callaway, "Modeling variability and uncertainty of photovoltaic generation: A hidden state spatial statistical approach," *IEEE Trans. Power Syst.*, vol. 30, pp. 2965–2973, Nov 2015.
- [24] N. Li, C. Zhao, and L. Chen, "Connecting automatic generation control and economic dispatch from an optimization view," *IEEE Trans. Control Netw. Syst.*, vol. 3, pp. 254–264, Sept 2016.
- [25] C. Zhao, U. Topcu, N. Li, and S. Low, "Design and stability of loadside primary frequency control in power systems," *IEEE Trans. Autom. Control*, vol. 59, pp. 1177–1189, May 2014.
- [26] E. Pardoux and A. Răşcanu, Stochastic Differential Equations, Backward SDEs, Partial Differential Equations. Springer, 2014.

- [27] M. Cannon, B. Kouvaritakis, and X. Wu, "Probabilistic constrained mpc for multiplicative and additive stochastic uncertainty," *IEEE Trans. Autom. Control*, vol. 54, pp. 1626–1632, July 2009.
 [28] J. Skaf and S. P. Boyd, "Design of affine controllers via convex
- [28] J. Skaf and S. P. Boyd, "Design of affine controllers via convex optimization," *IEEE Trans. Autom. Control*, vol. 55, no. 11, pp. 2476– 2487, 2010.
- [29] D. Chatterjee, P. Hokayem, and J. Lygeros, "Stochastic receding horizon control with bounded control inputs: A vector space approach," *IEEE Trans. Autom. Control*, vol. 56, pp. 2704–2710, Nov 2011.
- [30] H. Ding, P. Pinson, Z. Hu, and Y. Song, "Optimal offering and operating strategies for wind-storage systems with linear decision rules," *IEEE Trans. Power Syst.*, vol. 31, pp. 4755–4764, Nov 2016.
- [31] F. Oldewurtel, C. N. Jones, and M. Morari, "A tractable approximation of chance constrained stochastic mpc based on affine disturbance feedback," in 47th IEEE Conference on Decision and Control, pp. 4731– 4736, Dec 2008.
- [32] M. Korda, R. Gondhalekar, J. Cigler, and F. Oldewurtel, "Strongly feasible stochastic model predictive control," in 50th IEEE Conference on Decision and Control and European Control Conference, pp. 1245– 1251, Dec 2011.
- [33] G. C. Calafiore and L. El Ghaoui, "On distributionally robust chanceconstrained linear programs," *Journal of Optimization Theory and Applications*, vol. 130, no. 1, pp. 1–22, 2006.
- [34] X. Chen, J. Lin, C. Wan, Y. Song, and H. Luo, "A unified frequencydomain model for automatic generation control assessment under wind power uncertainty," *IEEE Trans. Smart Grid*, early access.
- [35] "IEEE 118-Bus System." Available at http://icseg.iti.illinois.edu/ ieee-118-bussystem/.