Steven Finch

April 24, 2019

ABSTRACT. Let the Euclidean plane be simultaneously and independently endowed with a Poisson point process and a Poisson line process, each of unit intensity. Consider a triangle T whose vertices all belong to the point process. The triangle is 0-pierced if no member of the line process intersects any side of T. Our starting point is Ambartzumian's 1982 joint density for angles of T; our exposition is elementary and raises several unanswered questions.

A triangle with angles α , β , γ is **acute** if max{ α , β , γ } < $\pi/2$ and **well-conditioned** if min{ α , β , γ } > $\pi/6$. Given a random mechanism for generating triangles in the plane, we dutifully calculate corresponding probabilities out of sheer habit and for the sake of numerical concreteness.

Beginning with a Poisson point process of unit intensity, let us form a triangle by taking the convex hull of three particles (members of the process). The triangle is **0-filled** if no other particles are contained in the convex hull. Study of such configurations is complicated by the prevalence of long, narrow triangles with angles typically ≈ 0 or $\approx \pi$. We defer discussion of these until later.

Beginning with a Poisson point process and a Poisson line process, also of unit intensity and independent, let us form a triangle as before. The triangle is **0-pierced** if the intersection of each line with the convex hull is always empty. Nothing is presumed about the existence or number of other interior particles; there may be 0 or 1 or 2 or many more. Since the angles satisfy $\alpha + \beta + \gamma = \pi$, we can eliminate γ from consideration and write the joint density for α , β as [1, 2, 3, 4]

$$\frac{42}{\pi} \frac{\sin(x)\sin(y)\sin(x+y)}{\left[\sin(x) + \sin(y) + \sin(x+y)\right]^4}$$

where x > 0, y > 0, $x + y < \pi$. This is a remarkable result, owing to the scattered complexity of particles overlaid with lines. Integrating out y, we obtain the marginal density for α :

$$f(x) = \frac{21}{2\pi} \frac{(7 - 5\cos(x))(1 + \cos(x)) + 4(5 - \cos(x))(1 - \cos(x))\ln\left(\sin(\frac{x}{2})\right)}{(1 + \cos(x))^4}$$

⁰Copyright © 2018 by Steven R. Finch. All rights reserved.

and

$$\mathbb{E}(\alpha) = \frac{\pi}{3} = 1.0471975511..., \qquad \mathbb{E}(\alpha^2) = \frac{13}{10} - 2\ln(2) + 4\ln(2)^2 = 1.8355176945...$$

Corresponding to the density for $\max\{\alpha, \beta, \gamma\}$, the expression 3f(x) holds when $\pi/2 < x < \pi$; the expression when $\pi/3 < x < \pi/2$ is $3\tilde{f}(x)$ where

$$\tilde{f}(x) = \frac{21}{2\pi} \frac{(7 - 4\cos(x))(1 - 2\cos(x)) - 4(5 - \cos(x))(1 - \cos(x))\ln(2\sin(\frac{x}{2}))}{(1 + \cos(x))^4}$$

It thus follows that

 $\mathbb{P}(\text{a typical 0-pierced triangle is acute}) = \frac{96 - 132\ln(2) - \pi}{2\pi} = 0.2169249267....$

Corresponding to the density for $\min\{\alpha, \beta, \gamma\}$, the expression $-3\tilde{f}(x)$ holds when $0 < x < \pi/3$ and hence

 $\mathbb{P}(a \text{ typical } 0 \text{-pierced triangle is well-conditioned}) =$

$$\frac{-3144 + 1584\sqrt{3} + (-2190 + 1338\sqrt{3})\ln(2) + (4380 - 2676\sqrt{3})\ln(-1 + \sqrt{3}) + (71 + 41\sqrt{3})\pi}{2(71 + 41\sqrt{3})\pi}$$

$$= 0.2393922701...$$

From $\mathbb{V}(\alpha + \beta + \gamma) = 0$, we deduce that $\mathbb{E}(\alpha\beta) - \mathbb{E}(\alpha)\mathbb{E}(\beta) = -(1/2)\mathbb{V}(\alpha)$ and therefore

$$\mathbb{E}(\alpha \beta) = -\frac{13}{10} + \ln(2) - 2\ln(2)^2 + \frac{\pi^2}{6} = 0.7271752195....$$

Simulation provides compelling evidence that Ambartzumian's [1, 2] joint density is valid – see Figure 1 – although it does not provide insight leading to an actual proof.

1. Related Expressions

We turn attention to the bivariate densities

$$C_j \frac{\sin(x)\sin(y)\sin(x+y)}{\left[\sin(x)+\sin(y)+\sin(x+y)\right]^j}$$

where $x > 0, y > 0, x + y < \pi$ and

$$C_1 = \frac{4}{12 - \pi^2}, \quad C_2 = \frac{1}{(-2 + 3\ln(2))\pi}, \quad C_3 = 8.$$

The case j = 1 appears in [5, 6] with regard to cells of a Goudsmit-Miles tessellation (sampled until a triangle emerges); the case j = 3 appears in [7, 8] with regard to

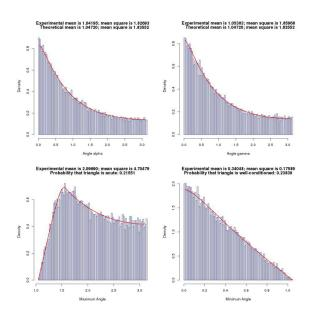


Figure 1: Histograms for angles, maximum angle and minimum angle in 0-pierced triangles.

triangles created via breaking a line segment (in two places at random). For j = 2, we obtain the univariate density for α :

$$g(x) = \frac{1}{2\left(-2+3\ln(2)\right)\pi} \frac{(\pi-x)\sin(x) + 4\left(1-\cos(x)\right)\ln\left(\sin(\frac{x}{2})\right)}{1+\cos(x)}$$

and

$$\mathbb{E}(\alpha^2) = \frac{4\left(\pi^2 - 12\ln(2)\right)\ln(2) - 3\zeta(3)}{6\left(-2 + 3\ln(2)\right)} = 1.4611131303...$$

where $\zeta(3)$ is Apéry's constant [9].

Corresponding to the density for $\max\{\alpha, \beta, \gamma\}$, the expression 3g(x) holds when $\pi/2 < x < \pi$; the expression when $\pi/3 < x < \pi/2$ is $3\tilde{g}(x)$ where

$$\tilde{g}(x) = \frac{1}{2\left(-2+3\ln(2)\right)\pi} \frac{(3x-\pi)\sin(x) - 4\left(1-\cos(x)\right)\ln\left(2\sin(\frac{x}{2})\right)}{1+\cos(x)}$$

It thus follows that

$$\mathbb{P}(\text{a typical such triangle is acute}) = \frac{-24\ln(2) + (4 - 3\ln(2))\pi + 12G}{4(-2 + 3\ln(2))\pi}$$
$$= 0.3903338870...$$

and G is Catalan's constant [10]. Corresponding to the density for $\min\{\alpha, \beta, \gamma\}$, the expression $-3\tilde{g}(x)$ holds when $0 < x < \pi/3$ and hence

 $\mathbb{P}(a \text{ typical such triangle is well-conditioned}) = 0.4190489201...$

(exact expression omitted for reasons of length). As before, we deduce that

$$\mathbb{E}(\alpha \beta) = \frac{2(\pi^2 + 24\ln(2))\ln(2) - 4\pi^2 + 3\zeta(3)}{12(-2 + 3\ln(2))} = 0.9143775016...$$

What's missing, of course, is a natural procedure for generating (not necessarily planar) triangles whose angles α , β , γ obey the distributional law prescribed by j = 2.

2. 0-FILLED TRIANGLES

The phrase "0-filled" first appeared in [11, 12]. Let us initially discuss the simulation underlying 0-pierced triangles. Given a parameter value $\lambda > 0$, we generated data $(\alpha_1, \beta_1), (\alpha_2, \beta_2), \ldots, (\alpha_n, \beta_n)$ via Poisson overlays in the planar disk of radius λ centered at the origin. Our goal was to verify a probability theoretic expression:

$$\mathbb{P}(x < \alpha \le x + dx, \ y < \beta \le y + dy) = \frac{42}{\pi} \frac{\sin(x)\sin(y)\sin(x+y)}{\left[\sin(x) + \sin(y) + \sin(x+y)\right]^4} \, dx \, dy$$

as $\lambda \to \infty$. This was done simply by histogramming the data, given large enough n and λ .

For 0-filled triangles, however, we face a situation where the goal is less tangible. Ambartzumian's measure theoretic expression [2]:

$$\mathbb{M}(x < \alpha \le x + dx, \ y < \beta \le y + dy) = \frac{2}{\sin(x)\sin(y)\sin(x+y)} \, dx \, dy$$

cannot be normalized to give a probability density (that is, encompassing unit area). It follows that [13, 14]

$$\mathbb{M}(x < \max\{\alpha, \beta, \gamma\} \le x + dx) = \begin{cases} -12\csc(x)^2\ln(2\cos(x)) & \text{if } \pi/3 \le x < \pi/2, \\ \infty & \text{if } \pi/2 \le x < \pi \end{cases}$$

and, for $0 < x < \pi/3$,

$$\mathbb{M}(x < \min\{\alpha, \beta, \gamma\} \le x + dx) = 12 \csc(x)^2 \ln(2\cos(x))$$

- see Figures 2 and 3 - but verification is problematic. As before, we can generate

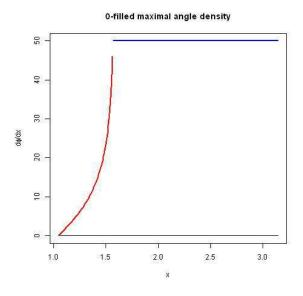


Figure 2: $\phi(x) = 4 (3x - \pi + 3 \cot(x) \ln(2\cos(x)))$ for $\pi/3 < x < \pi/2$.

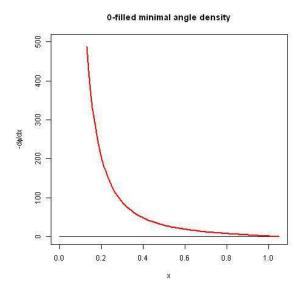


Figure 3: $\phi(x) = 4 (3x - \pi + 3 \cot(x) \ln(2\cos(x)))$ for $0 < x < \pi/3$.

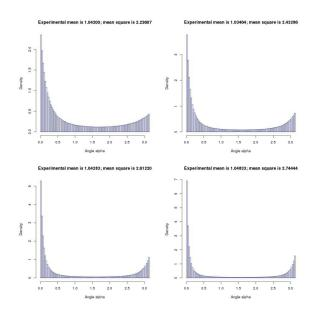


Figure 4: Histograms for arbitrary angle in 0-filled triangles, for increasing λ .

data over disks of increasing radius λ . Figure 4 provides histograms of α for $\lambda = 2, 3, 4, 5$; Figures 5 and 6 do likewise for max{ α, β, γ } and min{ α, β, γ }. Clearly

 $\lim_{\lambda \to \infty} \mathbb{P}(\text{a typical 0-filled triangle is acute}) = 0,$

 $\lim_{\lambda \to \infty} \mathbb{P}(\text{a typical 0-filled triangle is well-conditioned}) = 0$

on empirical grounds. Unfortunately we do not know how to confirm theoretical predictions stemming from [13, 14]:

 $\mathbb{M}(\text{a typical 0-filled triangle is acute}) = 2\pi \approx 6.283,$

 $\mathbb{M}(\text{a typical 0-filled triangle is well-conditioned}) = 2\left(3\sqrt{3}\ln(3) - \pi\right) \approx 5.134$

via our experimental simulation. A procedure to adjust the histogramming of the data, in order to demonstrate an improved fit as $\lambda \to \infty$, would be welcome.

3. Process Intensities

We report here on work in [15]. Given a Poisson overlay Ω , define a $\mathbf{T}_{.0}$ process to be the set of all 0-pierced triangles within Ω . Let the **intensity** *i* of the process be the mean number of triangles per unit area. It is known that

$$i(T_{.0}) = \frac{2\pi^2}{21} = 0.9399623239... = \frac{1}{6}(5.6397739434...).$$

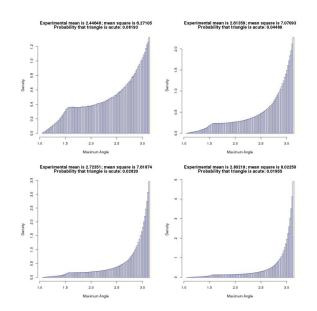


Figure 5: Histograms for maximum angle in 0-filled triangles, for increasing λ .

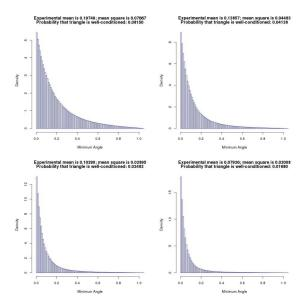


Figure 6: Histograms for minimum angle in 0-filled triangles, for increasing λ .

The factor of 1/6 arises because the three vertices were (apparently) ordered in [15], thus every triangle was counted 3! = 6 times. We may similarly examine the set of all 0-filled triangles; it is not surprising that $i(T_{0.}) = \infty$. Most interesting, however, is the set of all triangles that are both 0-filled and 0-pierced:

$$i(T_{00}) = 0.6554010386... = \frac{1}{6}(3.9324062319...)$$
$$= \frac{\pi}{18\sqrt{3}} \int_{0}^{\pi} \frac{\xi(x)\eta(x)}{\sqrt{b(x)(a(x) - c(x))}} \sin\left(\frac{x}{2}\right) dx$$

where

$$\begin{aligned} a(x) &= \frac{2}{3} \left(\cos\left(\frac{x}{3}\right) + 1 \right), \qquad b(x) = \frac{2}{3} \left(\cos\left(\frac{x-2\pi}{3}\right) + 1 \right), \qquad c(x) = \frac{2}{3} \left(\cos\left(\frac{x+2\pi}{3}\right) + 1 \right), \\ q(x) &= \sqrt{\frac{a(x)\left(b(x) - c(x)\right)}{b(x)\left(a(x) - c(x)\right)}}, \qquad h(x) = 2(27)^{1/4} \cos\left(\frac{x}{2}\right)^{-1/2}, \\ \xi(x) &= 2\left(4 + h(x)^2\right) - \sqrt{\pi} \left(6 + h(x)^2\right) h(x) \exp\left(\frac{h(x)^2}{4}\right) \operatorname{erfc}\left(\frac{h(x)}{2}\right), \\ \eta(x) &= \left(\frac{3}{c(x)} - \frac{3}{a(x)}\right) E(q(x)) + \left(\frac{3}{a(x)} - 1\right) K(q(x)); \\ K(y) &= \int_{0}^{\pi/2} \frac{1}{\sqrt{1 - y^2 \sin(\theta)^2}} \, d\theta, \qquad E(y) = \int_{0}^{\pi/2} \sqrt{1 - y^2 \sin(\theta)^2} \, d\theta \end{aligned}$$

are complete elliptic integrals of the first and second kind; and

$$\operatorname{erf}(z) = \frac{2}{\sqrt{\pi}} \int_{0}^{z} \exp(-\tau^{2}) d\tau = 1 - \operatorname{erfc}(z)$$

is the error function. Formulas (7) and (8) in [15], devoted to a more general scenario $T_{k\ell}$ than our T_{00} , specialize to

$$\int_{0}^{\infty} s \exp\left(-s - t\sqrt{s}\right) \, ds = \frac{1}{8} \left[2\left(4 + t^{2}\right) - \sqrt{\pi}\left(6 + t^{2}\right) t \exp\left(\frac{t^{2}}{4}\right) \operatorname{erfc}\left(\frac{t}{2}\right) \right]$$

for t > 0 (avoiding use of a parabolic cylinder function $D_{-4}(t/\sqrt{2})$ which is less familiar).

Theory fails for T_{00} – we do not possess density predictions for the histograms in Figure 7 – nor do we know exact probabilities that a such a triangle is acute or well-conditioned.

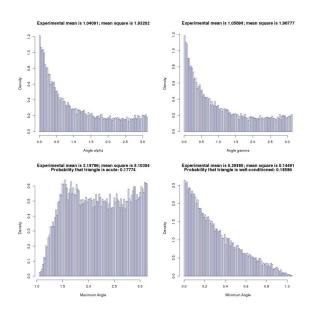


Figure 7: Histograms for angles, maximum angle and minimum angle in T_{00} triangles.

References

- R. V. Ambartzumian, Random shapes by factorization, *Statistics in Theory and Practise, Essays in Honour of Bertil Matérn*, ed. B. Ranneby, Swedish University of Agricultural Sciences, Section of Forest Biometry, 1982, pp. 35-41; MR0688997 (84c:62004).
- R. V. Ambartzumian, Factorization in integral and stochastic geometry, Stochastic Geometry, Geometric Statistics, Stereology, Proc. 1983 Oberwolfach conf., ed. R. Ambartzumian and W. Weil, Teubner, 1984, pp. 14–33; MR0794864.
- [3] D. G. Kendall, Shape manifolds, Procrustean metrics, and complex projective spaces, *Bull. London Math. Soc.* 16 (1984) 81–121; MR0737237 (86g:52010).
- [4] V. K. Oganyan, On triangle shapes formed by points of a Poisson process in the plane (in Russian), Akad. Nauk Armyan. SSR Dokl., v. 81 (1985) n. 2, 59–63; MR0826342 (87h:60032).
- [5] R. E. Miles, The various aggregates of random polygons determined by random lines in a plane, Adv. Math. 10 (1973) 256–290; MR0319232 (47 #7777).
- [6] S. R. Finch, Random triangles V, Mathematical Constants II, Cambridge Univ. Press, 2019, pp. 700–713; MR3887550.
- [7] S. R. Finch, Uniform triangles with equality constraints, arXiv:1411.5216.

- S. R. Finch, Random triangles VI, Mathematical Constants II, Cambridge Univ. Press, 2019, pp. 713–718; MR3887550.
- S. R. Finch, Apéry's constant, *Mathematical Constants*, Cambridge Univ. Press, 2003, pp. 40–53; MR2003519 (2004i:00001).
- [10] S. R. Finch, Catalan's constant, Mathematical Constants, Cambridge Univ. Press, 2003, pp. 53–59; MR2003519 (2004i:00001).
- [11] R. E. Miles, On the homogeneous planar Poisson point process, Math. Biosci. 6 (1970) 85–127; MR0279853 (43 #5574).
- [12] R. Cowan, A more comprehensive complementary theorem for the analysis of Poisson point processes, Adv. Appl. Probab. 38 (2006) 581–601; MR2256870 (2007k:60138).
- [13] H. S. Sukiasian, Two results on triangle shapes, Stochastic Geometry, Geometric Statistics, Stereology, Proc. 1983 Oberwolfach conf., ed. R. Ambartzumian and W. Weil, Teubner, 1984, pp. 210–221; MR0794883.
- [14] R. V. Ambartzumian, Factorization Calculus and Geometric Probability, Cambridge Univ. Press, 1990, pp. 61–67; 158–160; MR1075011 (92b:60013).
- [15] V. R. Fatalov, Intensities of thinned processes of triangles that are generated by a Poisson point process on the plane (in Russian), *Izv. Akad. Nauk Armyan. SSR Ser. Mat.*, v. 25 (1990) n. 4, 344–352, 413; Engl. transl. in *Soviet J. Contemp. Math. Anal.*, v. 25 (1990) n. 4, 32–40; MR1115778 (92h:60018).

Steven Finch MIT Sloan School of Management Cambridge, MA, USA steven_finch@harvard.edu