# Poison Frogs! Targeted Clean-Label Poisoning Attacks on Neural Networks

#### Ali Shafahi\*

University of Maryland ashafahi@cs.umd.edu

# W. Ronny Huang\*

University of Maryland wrhuang@umd.edu

# Mahyar Najibi

University of Maryland najibi@cs.umd.edu

# Octavian Suciu

University of Maryland osuciu@umiacs.umd.edu

# **Christoph Studer**

Cornell University studer@cornell.edu

#### **Tudor Dumitras**

University of Maryland tudor@umiacs.umd.edu

#### Tom Goldstein

University of Maryland tomg@cs.umd.edu

### **Abstract**

Data poisoning is an attack on machine learning models wherein the attacker adds examples to the training set to manipulate the behavior of the model at test time. This paper explores poisoning attacks on neural nets. The proposed attacks use "clean-labels"; they don't require the attacker to have any control over the labeling of training data. They are also targeted; they control the behavior of the classifier on a *specific* test instance without degrading overall classifier performance. For example, an attacker could add a seemingly innocuous image (that is properly labeled) to a training set for a face recognition engine, and control the identity of a chosen person at test time. Because the attacker does not need to control the labeling function, poisons could be entered into the training set simply by leaving them on the web and waiting for them to be scraped by a data collection bot.

We present an optimization-based method for crafting poisons, and show that just one single poison image can control classifier behavior when transfer learning is used. For full end-to-end training, we present a "watermarking" strategy that makes poisoning reliable using multiple ( $\approx 50$ ) poisoned training instances. We demonstrate our method by generating poisoned frog images from the CIFAR dataset and using them to manipulate image classifiers.

### 1 Introduction

Before deep learning algorithms can be deployed in high stakes, security-critical applications, their robustness against adversarial attacks must be put to the test. The existence of adversarial examples in deep neural networks (DNNs) has triggered debates on how secure these classifiers are [Szegedy et al., 2013, Goodfellow et al., 2015, Biggio et al., 2013]. Adversarial examples fall within a category of attacks called *evasion attacks*. Evasion attacks happen at test time – a clean target instance is modified to avoid detection by a classifier, or spur misclassification. However, these attacks do not map to certain realistic scenarios in which the attacker cannot control test time data. For example, consider a retailer aiming to mark a competitor's email as spam through an ML-based spam filter. Evasion attacks are not applicable because the attacker cannot modify the victim emails. Similarly,

<sup>\*</sup>Authors contributed equally.

an adversary may not be able to alter the input to a face recognition engine that operates under supervised conditions, such as a staffed security desk or building entrance. Such systems are still susceptible to *data poisoning* attacks. These attacks happen at training time; they aim to manipulate the performance of a system by inserting carefully constructed *poison instances* into the training data.

This paper studies poisoning attacks on neural nets that are *targeted*, meaning they aim to control the behavior of a classifier on one specific test instance. For example, they manipulate a face recognition engine to change the identity of one specific person, or manipulate a spam filter to allow/deny a specific email of the attacker's choosing. We propose *clean label* attacks that do not require control over the labeling function; the poisoned training data appear to be labeled correctly according to an expert observer. This makes the attacks not only difficult to detect, but opens the door for attackers to succeed without any inside access to the data collection/labeling process. For example, an adversary could place poisoned images online and wait for them to be scraped by a bot that collects data from the web. The retailer described above could contribute to a spam filter dataset simply by emailing people inside an organization.

#### 1.1 Related work

Classical poisoning attacks indiscriminately degrade test accuracy rather than targeting specific examples, making them easy to detect. While there are studies related to poisoning attacks on support vector machines [Biggio et al., 2012] or Bayesian classifiers [Nelson et al., 2008], poisoning attacks on Deep Neural Networks (*DNN*) have been rarely studied. In the few existing studies, DNNs have been shown to fail catastrophically against data poisoning attacks. Steinhardt et al. [2017] reported that, even under strong defenses, there is an 11% reduction in test accuracy when the attacker is allowed 3% training set modifications. Muñoz-González et al. [2017] propose a back-gradient based approach for generating poisons. To speed up the process of generating poisoning instances, Yang et al. [2017] develop a generator that produces poisons.

A more dangerous approach is for the attacker to target specific test instances. For example, the retailer mentioned above, besides achieving her target goal, does not want to render the spam filter useless or tip off the victim to the presence of her attack. Targeted backdoor attacks [Chen et al., 2017] with few resources (~50 training examples) have been recently shown to cause the classifier to fail for special test examples. Gu et al. [2017] trains a network using mislabeled images tagged with a special pattern, causing the classifier to learn the association between the pattern and the class label. In Liu et al. [2017] a network is trained to respond to a trojan trigger.

These attacks present the same shortcomings as evasion attacks; they require test-time instances to be modified to trigger the mispredictions. Moreover, in most prior work, the attacker is assumed to have some degree of control over the labeling process for instances in the training set. This inadvertently excludes real-world scenarios where the training set is audited by human reviewers who will label each example as it appears to the eye, or where the labels are assigned by an external process (such as malware detectors which often collect ground truth labeled by third party antiviruses). Assumed control over the labeling function leads to a straightforward one-shot attack wherein the target instance with a flipped label is added as poison. Overfitting on the poison would then ensure that the target instance would get misclassified during inference time. The most closely related work to our own is by Suciu et al. [2018], who studies targeted attacks on neural nets. This attack, however, requires that poisons fill at least 12.5% (and up to 100%) of *every* minibatch, which may be unrealistic in practice. In contrast, our attacks do not require any control of the minibatching process, and assume a much smaller poisoning budget (<0.1% vs. >12.5%).

Finally, we note that several works have approached poisoning from a theoretical perspective. Mahloujifar and Mahmoody [2017], Mahloujifar et al. [2017] study poisoning threat models from a theoretical perspective, and the robustness of classifiers to training data perturbations was considered in Diakonikolas et al. [2016].

#### 1.2 Contributions

In this work, we study a new type of attack, henceforth called *clean-label* attacks, wherein the attacker's injected training examples are cleanly labeled by a certified authority, as opposed to maliciously labeled by the attacker herself. Our strategy assumes that the attacker has no knowledge of the training data but has knowledge of the model and its parameters. This is a reasonable

assumption given that many classic networks pre-trained on standard datasets, such as ResNet [He et al., 2015] or Inception [Szegedy et al., 2014] trained on ImageNet, are frequently used as feature extractors. The attacker's goal is to cause the retrained network to misclassify a special test instance from one class (e.g. a piece of malware) as another class of her choice (e.g. benign application) after the network has been retrained on the augmented data set that includes poison instances. Besides the intended misprediction on the target, the performance degradation on the victim classifier is not noticeable. This makes state-of-the-art poisoning defenses that measure the performance impact of training instances (such as Barreno et al. [2010]) ineffective.

A similar type of attack was demonstrated using influence functions (Koh and Liang [2017]) for the scenario where only the final fully connected layer of the network was retrained on the poisoned dataset, with a success rate of 57%. We demonstrate an optimization-based clean-label attack under the *transfer learning* scenario studied by Koh and Liang [2017], but we achieve 100% attack success rate on the same dog-vs-fish classification task. Further, we study – for the first time to our knowledge – clean-label poisoning in the *end-to-end training* scenario where all layers of the network are retrained. Through visualizations, we shed light on why this scenario is much more difficult due to the expressivity of deep networks. Informed by these visualizations, we craft a 50 poison instance attack on a deep network which achieves success rates of up to 60% in the end-to-end training scenario.

# 2 A simple clean-label attack

We now propose an optimization-based procedure for crafting poison instances that, when added to the training data, manipulate the test-time behavior of a classifier. Later, we'll discuss tricks to boost the power of this simple attack.

An attacker first chooses a *target instance* from the test set; a successful poisoning attack causes this target example to be misclassified during test time. Next, the attacker samples a *base instance* from the base class, and makes imperceptible changes to it to craft a *poison instance*; this poison is injected into the training data with the intent of fooling the model into labelling the target instance with the base label at test time. Finally, the model is trained on the poisoned dataset (clean dataset + poison instances). If, at test time, the model mistakes the target instance as being in the base class, then the poisoning attack is considered successful.

# 2.1 Crafting poison data via feature collisions

Let  $f(\mathbf{x})$  denote the function that propagates an input  $\mathbf{x}$  through the network to the penultimate layer (before the softmax layer). We call the activations of this layer the *feature space* representation of the input since it encodes high-level semantic features. Due to the high complexity and nonlinearity of f, it is possible to find an example  $\mathbf{x}$  that "collides" with the target in feature space, while simultaneously being close to the base instance  $\mathbf{b}$  in input space by computing

$$\mathbf{p} = \underset{\mathbf{x}}{\operatorname{argmin}} \|f(\mathbf{x}) - f(\mathbf{t})\|_{2}^{2} + \beta \|\mathbf{x} - \mathbf{b}\|_{2}^{2}$$
(1)

The right-most term of Eq. 1 causes the poison instance  $\bf p$  to appear like a base class instance to a human labeler ( $\beta$  parameterizes the degree to which this is so) and hence be labeled as such. Meanwhile, the first term of Eq. 1 causes the poison instance to move toward the target instance in feature space and get embedded in the target class distribution. On a clean model, this poison instance would be misclassified as a target. If the model is retrained on the clean data + poison instances, however, the linear decision boundary in feature space is expected to rotate to label the poison instance as if it were in the base class. Since the target instance is nearby, the decision boundary rotation may inadvertently include the target instance in the base class along with the poison instance (note that training strives for correct classification of the poison instance but not the target since the latter is not part of the training set). This allows the unperturbed target instance, which is subsequently misclassified into the base class during test time, to gain a "backdoor" into the base class.

### 2.2 Optimization procedure

Our procedure for performing the optimization in Eq. 1 to obtain **p** is shown in Algorithm 1. The algorithm uses a forward-backward-splitting iterative procedure [Goldstein et al., 2014]. The first (forward) step is simply a gradient descent update to minimize the L2 distance to the target instance

in feature space. The second (backward step) is a proximal update that minimizes the Frobenius distance from the base instance in input space. The coefficient  $\beta$  is tuned to make the poison instance look realistic in input space, enough to fool an unsuspecting human observer into thinking the attack vector image has not been tampered with.

# Algorithm 1 Poisoning Example Generation

```
Input: target instance t, base instance b, learning rate \lambda Initialize \mathbf{x} : x_0 \leftarrow b Define: L_p(x) = \|f(\mathbf{x}) - f(\mathbf{t})\|^2 for i = 1 to maxIters do Forward step: \widehat{x_i} = x_{i-1} - \lambda \nabla_x L_p(x_{i-1}) Backward step: x_i = (\widehat{x_i} + \lambda \beta b)/(1 + \beta \lambda) end for
```

# 3 Poisoning attacks on transfer learning

We begin by examining the case of transfer learning, in which a pre-trained feature extraction network is used, and only the final network (softmax) layer is trained to adapt the network to a specific task. This procedure is common in industry where we want to train a robust classifier on limited data. Poisoning attacks in this case are extremely effective. In Section 4, we generalize these attacks to the case of end-to-end training.

We perform two poisoning experiments. First, we attack a pretrained InceptionV3 [Szegedy et al., 2016] network under the scenario where the weights of all layers excluding the last are frozen. Our network and dataset (ImageNet [Russakovsky et al., 2015] dog-vs-fish) were identical to that of Koh and Liang [2017]. Second, we attack an AlexNet architecture modified for the CIFAR-10 dataset by Krizhevsky and Hinton [2009] under the scenario where all layers are trained.<sup>2</sup>

# 3.1 A one-shot kill attack

We now present a simple poisoning attack on transfer learned networks. In this case, a "one-shot kill" attack is possible; by adding just one poison instance to the training set (that is labeled by a reliable expert), we cause misclassification of the target with 100% success rate. Like in Koh and Liang [2017], we essentially leverage InceptionV3 as a feature extractor and retrain its final fully-connected layer weights to classify between dogs and fish. We select 900 instances from each class in ImageNet as the training data and remove duplicates from the test data that are present in the training data as a pre-processing step<sup>3</sup>. After this, we are left with 1099 test instances (698 test instances for the dog class and 401 test instances for the fish class).


We select both target and base instances from the test set and craft a poison instance using Algorithm 1 with maxIters = 1000. Since the images in ImageNet have different dimensions, we calculate  $\beta$  for Eq. 1 using  $\beta = \beta_0 \cdot 2048^2/(dim_b)^2$  which takes the dimensionality of the base instance  $(dim_b)$  and the dimension of InceptionV3's feature space representation layer (2048) into account. We use  $\beta_0 = 0.25$  in our experiments. We then add the poison instance to the training data and perform cold-start training (all unfrozen weights initialized to random values). We use the Adam optimizer with learning rate of 0.01 to train the network for 100 epochs.

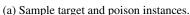
The experiment is performed 1099 times – each with a different test-set image as the target instance – yielding an attack success rate of 100%. For comparison, the influence function method studied in Koh and Liang [2017] reports a success rate of 57%. The median misclassification confidence was 99.6% (Fig. 1b). Further, the overall test accuracy is hardly affected by the poisoning, dropping by an average of 0.2%, with a worst-case of 0.4%, from the original 99.5% over all experiments. Some sample target instances and their corresponding poison instances are illustrated in Fig. 1a.

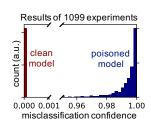
Note that it is not generally possible to get 100% success rate on transfer learning tasks. The reason that we are able to get such success rate using InceptionV3 on the dog-vs-fish task is because there

<sup>&</sup>lt;sup>2</sup>The code is available at https://github.com/ashafahi/inceptionv3-transferLearn-poison

<sup>&</sup>lt;sup>3</sup>If an identical image appears in both the train and test set, it could be chosen as both a base and target, in which case poisoning is trivial. We remove duplicate images to prevent this sort of "cheating."







(b) Incorrect class's probability histogram predicted for the target image by the clean (dark red) and poisoned (dark blue) models. When trained on a poisoned dataset, the target instances not only get misclassified; they get misclassified with high confidence.

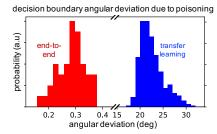
Figure 1: Transfer learning poisoning attack. (a) The top row contains 5 random target instances (from the "fish" class). The second row contains the constructed poison instance corresponding to each of these targets. We used the same base instance (second row, leftmost image) for building each poison instance. The attack is effective for any base, but fewer iterations are required if the base image has a higher resolution. We stopped the poison generation algorithm when the maximum iterations was met or when the feature representation of the target and poison instances were less than 3 units apart (in Euclidean norm). The stopping threshold of 3 was determined by the minimum distance between all pairs of training points. As can be seen, the poison instances are visually indistinguishable from the base instance (and one another). Rows 3 and 4 show samples from similar experiments where the target (fish) and base (dog) classes were swapped.


are more trainable weights (2048) than training examples (1801). As long as the data matrix contains no duplicate images, the system of equations that needs to be solved to find the weight vector is under-determined and overfitting on all of the training data is certain to occur.

To better understand what causes the attacks to be successful, we plot the angular deviation between the decision boundary (i.e. the angular difference between the weight vectors) of the clean and poisoned networks in Fig. 2 (blue bars and lines). The angular deviation is the degree to which retraining on the poison instance caused the decision boundary to rotate to encompass the poison instance within the base region. This deviation occurs mostly in the first epoch as seen in Fig. 2b, suggesting that the attack may succeed even with suboptimal retraining hyperparameters. The final deviation of 23 degrees on average (Fig. 2a) indicates that a substantial alteration to the final layer decision boundary is made by the poison instance. These results verify our intuition that misclassification of the target occurs due to changes in the decision boundary.

While our main formulation (Eq. 1) promotes similarity between the poison and base images via the  $\ell_2$  metric, the same success rate of 100% is achieved when we promote similarity via an  $\ell_\infty$  bound of 2 (out of a dynamic range of 255) as is done in Koh and Liang [2017]. Details of the experiment are presented in the supplementary material.

The experiments here were on a binary classification task ("dog" vs. "fish"). There is, however, no constraint on applying the same poisoning procedure to many-class problems. In the supplementary material, we present additional experiments where a new class, "cat", is introduced and we show 100% poisoning success on the 3-way task is still achieved while maintaining an accuracy of 96.4% on clean test images.





- (a) PDF of decision boundary ang. deviation.
- (b) Average angular deviation vs epoch.

Figure 2: Angular deviation of the feature space decision boundary when trained with clean dataset + poison instance(s) versus when trained with clean dataset alone. (a) Histogram of the final (last epoch) angular deviation over all experiments. In transfer learning (blue), there is a significant rotation (average of 23 degrees) in the feature space decision boundary. In contrast, in end-to-end training (red) where we inject 50 poison instances, the decision boundary's rotation is negligible. (b) Most of the parameter adjustment is done during the first epoch. For the end-to-end training experiments, the decision boundary barely changes.

# 4 Poisoning attacks on end-to-end training

We saw in Section 3 that poisoning attacks on transfer learning are extremely effective. When all layers are trainable, these attacks become more difficult. However, using a "watermarking" trick and multiple poison instances, we can still effectively poison end-to-end networks.

Our end-to-end experiments focus on a scaled-down AlexNet architecture for the CIFAR-10 dataset  $^4$  (architectural details in appendix), initialized with pretrained weights (warm-start), and optimized with Adam at learning rate  $1.85 \times 10^{-5}$  over 10 epochs with batch size 128. Because of the warm-start, the loss was constant over the last few epochs after the network had readjusted to correctly classify the poison instances.

# 4.1 Single poison instance attack

We begin with an illustrative example of attacking a network with a single poison instance. Our goal is to visualize the effect of a poison on the network's behavior, and explain why poisoning attacks under end-to-end training are more difficult than under transfer learning. For the experiments, we randomly selected "airplane" as the target class and "frog" as the base class. For crafting poison instances, we used a  $\beta$  value of 0.1 and iteration count of 12000. Figure 3a shows the target, base, and poison feature space representations visualized by projecting the 193-dimensional deep feature vectors onto a 2-dimensional plane. The first dimension is along the vector joining the centroids of the base and target classes ( $\mathbf{u} = \mu_{base} - \mu_{target}$ ), while the second dimension is along the vector orthogonal to  $\mathbf{u}$  and in the plane spanned by  $\mathbf{u}$  and  $\theta$  (the weight vector of the penultimate layer, i.e. the normal to the decision boundary). This projection allows us to visualize the data distribution from a viewpoint best representing the separation of the two classes (target and base).

We then evaluate our poisoning attack by training the model with the clean data + single poison instance. Fig. 3a shows the feature space representations of the target, base, and poison instances along with the training data under a clean (unfilled markers) and poisoned (filled markers) model. In their clean model feature space representations, the target and poison instances are overlapped, indicating that our poison-crafting optimization procedure (Algorithm 1) works. Oddly, unlike the transfer learning scenario where the final layer decision boundary rotates to accommodate the poison instance within the base region, the decision boundary in the end-to-end training scenario is unchanged after retraining on the poisoned dataset, as seen through the red bars and lines in Fig. 2.

From this, we make the following important observation: *During retraining with the poison data, the network modifies its lower-level feature extraction kernels in the shallow layers so the poison instance is returned to the base class distribution in the deep layers.* 

<sup>&</sup>lt;sup>4</sup>We do this to keep runtimes short since quantifying performance of these attacks requires running each experiment (and retraining the whole network) hundreds of times.

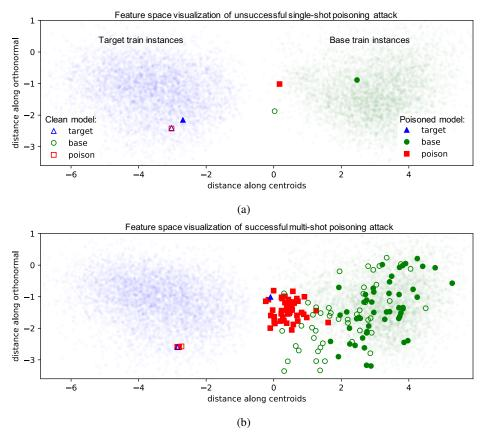


Figure 3: Feature space visualization of end-to-end training poisoning attacks. (a) A single poison instance is unable to successfully attack the classifier. The poison instance's feature space position under the clean model is overlapped with that of the target instance. However, when the model is trained on the clean + poisoned data (i.e. the poisoned model), the feature space position of the poison instance is returned to the base class distribution, while target remains in the target class distribution. (b) To make the attack successful, we construct 50 poison instances from 50 random base instances that are "watermarked" with a 30% opacity target instance. This causes the target instance to be pulled out of the target class distribution (in feature space) into the base class distribution and get incorrectly classified as the base class.

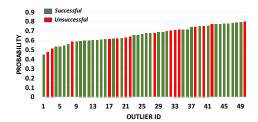
In other words, the poison instance generation exploits imperfections in the feature extraction kernels in earlier layers such that the poison instance is placed alongside the target in feature space. When the network is retrained on this poison instance, because it is labeled as a base, those early-layer feature kernel imperfections are corrected and the poison instance is returned to the base class distribution. This result shows that the objectives of poison instance generation and of network training are mutually opposed and thus a single poison may not be enough for compromising even extreme outlier target examples. To make the attack successful, we must find a way to ensure that the target and poison instances do not get separated in feature space upon retraining.

# 4.2 Watermarking: a method to boost the power of poison attacks

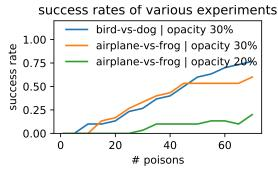
To prevent the separation of poison and target during training, we use a simple but effective trick: add a low-opacity watermark of the target instance to the poisoning instance to allow for some inseparable feature overlap while remaining visually distinct. This blends some features of the target instance into the poison instance and should cause the poison instance to remain within feature space proximity of the target instance even after retraining. Watermarking has been previously used in Chen et al. [2017], but their work required the watermark to be applied during inference time, which is unrealistic in situations where the attacker cannot control the target instance.



Figure 4: 12 out of 60 random poison instances that successfully cause a bird target instance to get misclassified as a dog in the end-to-end training scenario. An adversarial watermark (opacity 30%) of the target bird instance is applied to the base instances when making the poisons. More examples are in the supplementary material.



(a) Attacks on the most outlier target airplanes. The bars indicate the probability of the target instance before the attack (calculated using the pre-trained network). The coloring, denotes whether the attack was successful or unsuccessful. Each experiment utilizes a watermark opacity of 30% and 50 poisons. Out of these 50 outliers, the attack succeeds 70% of the time (compare to 53% for a random target).



(b) Success rate of attacks on different targets from different bases as a function of number of poison instances used and different target opacity added to the base instances.

Figure 5: Success rates for attacks on outliers and random targets. While attacking non-outlier is still possible, attacking an outlier can increase the chances of success.

A base watermarked image with target opacity  $\gamma$  is formed by taking a weighted combination of the base b and the target images t:  $\mathbf{b} \leftarrow \gamma \cdot \mathbf{t} + (1 - \gamma) \cdot \mathbf{b}$ . Some randomly selected poison instances are shown in the supplementary material. Watermarks are not visually noticeable even up to 30% opacity for some target instances. Fig. 4 illustrates 60 poison instances used for successfully attacking a "bird" target instance.

### 4.2.1 Multiple poison instance attacks

Poisoning in the end-to-end training scenario is difficult because the network learns feature embeddings that optimally distinguish the target from the poison. But what if we introduce multiple poison instances derived from different base instances into the training set?

For the classifier to resist multiple poisons, it must learn a feature embedding that separates *all* poison instances from the target while also ensuring that the target instance remains in the target distribution. We show in our experiments that using a high diversity of bases prevents the moderately-sized network from learning features of the target that are distinct from those of the bases. Consequently, when the network is retrained, the target instance is pulled along with the poison instances toward the base distribution, and attacks are frequently successful. These dynamics are shown in Fig. 3b.

In Fig. 2, we observe that even in the multiple poison experiments, the decision boundary of the final layer remains unchanged, suggesting that there's a fundamentally different mechanism by which poisoning succeeds in the transfer learning vs. end-to-end training scenarios. Transfer learning reacts to poisons by rotating the decision boundary to encompass the target, while end-to-end training reacts by pulling the target into the base distribution (in feature space). The decision boundary in the end-to-end scenario remains stationary (varying by fractions of a degree) under retraining on the poisoned dataset, as shown in Fig. 2.

To quantify how the number of poison instances impacts success rate, we ran experiments for each number of poison instances between 1 and 70 (increments of 5). Experiments used randomly chosen target instances from the test set. Each poison was generated from a random base in the test set (resulting in large feature diversity among poisons). A watermarking opacity of 30% or 20% was used to enhance feature overlap between the poisons and targets. The attack success rate (over 30 random trials) is shown in Fig. 5b. The set of 30 experiments was repeated for a different target-base class pair within CIFAR-10 to verify that the success rates are not class dependent. We also try a

lower opacity and observe that the success rate drops. The success rate increases monotonically with the number of poison instances. With 50 poisons the success rate is about 60% for the bird-vs-dog task. Note we declare success only when the target is classified as a base; the attack is considered unsuccessful even when the target instance is misclassified to a class other than the base.

We can increase the success rate of this attack by targeting data outliers. These targets lie far from other training samples in their class, and so it should be easier to flip their class label. We target the 50 "airplanes" with the lowest classification confidence (but still correctly classified), and attack them using 50 poison frogs per attack. The success rate for this attack is 70% (Fig. 5a), which is 17% higher than for randomly chosen targets.

To summarize, clean-label attacks under the end-to-end scenario require multiple techniques to work: (1) optimization via Algorithm 1, (2) diversity of poison instances, and (3) watermarking. In the supplementary material, we provide a leave-one-out ablation study with 50 poisons which verifies that all three techniques are required for successful poisoning.

### 5 Conclusion

We studied targeted clean-label poisoning methods that attack a net at training time with the goal of manipulating test-time behavior. These attacks are difficult to detect because they involve non-suspicious (correctly labeled) training data, and do not degrade the performance on non-targeted examples. The proposed attack crafts poison images that collide with a target image in feature space, thus making it difficult for a network to discern between the two. These attacks are extremely powerful in the transfer learning scenario, and can be made powerful in more general contexts by using multiple poison images and a watermarking trick.

Training with poison instances is akin to the *adversarial training* technique for defending against evasion attacks (Goodfellow et al. [2015]). The poison instance can here be seen as an adversarial example to the base class. While our poisoned dataset training does indeed make the network more robust to base-class adversarial examples designed to be misclassified as the target, it also has the effect of causing the unaltered target instance to be misclassified as a base. This side effect of adversarial training was exploited in this paper, and is worth further investigation.

Many neural networks are trained using data sources that are easily manipulated by adversaries. We hope that this work will raise attention for the important issue of data reliability and provenance.

# 6 Acknowledgements

Goldstein and Shafahi were supported by the Office of Naval Research (N00014-17-1-2078), DARPA Lifelong Learning Machines (FA8650-18-2-7833), the DARPA YFA program (D18AP00055), and the Sloan Foundation. Studer was supported in part by Xilinx, Inc. and by the US National Science Foundation (NSF) under grants ECCS-1408006, CCF-1535897, CCF-1652065, CNS-1717559, and ECCS-1824379. Dumitras and Suciu were supported by the Department of Defense.

### References

- Christian Szegedy, Wojciech Zaremba, Ilya Sutskever, Joan Bruna, Dumitru Erhan, Ian Goodfellow, and Rob Fergus. Intriguing properties of neural networks. *arXiv preprint arXiv:1312.6199*, 2013.
- Ian J Goodfellow, Jonathon Shlens, and Christian Szegedy. Explaining and harnessing adversarial examples. *International Conference on Learning Representation*, 2015.
- Battista Biggio, Igino Corona, Davide Maiorca, Blaine Nelson, Nedim Šrndić, Pavel Laskov, Giorgio Giacinto, and Fabio Roli. Evasion attacks against machine learning at test time. In *Joint European conference on machine learning and knowledge discovery in databases*, pages 387–402. Springer, 2013.
- Battista Biggio, Blaine Nelson, and Pavel Laskov. Poisoning attacks against support vector machines. *arXiv preprint arXiv:1206.6389*, 2012.
- Blaine Nelson, Marco Barreno, Fuching Jack Chi, Anthony D. Joseph, Benjamin I. P. Rubinstein, Udam Saini, Charles Sutton, J. D. Tygar, and Kai Xia. Exploiting machine learning to subvert your spam filter. In *Proceedings of the 1st Usenix Workshop on Large-Scale Exploits and Emergent Threats*, pages 7:1–7:9, Berkeley, CA, USA, 2008.
- Jacob Steinhardt, Pang Wei Koh, and Percy Liang. Certified Defenses for Data Poisoning Attacks. arXiv preprint arXiv:1706.03691, (i), 2017. URL http://arxiv.org/abs/1706.03691.
- Luis Muñoz-González, Battista Biggio, Ambra Demontis, Andrea Paudice, Vasin Wongrassamee, Emil C Lupu, and Fabio Roli. Towards poisoning of deep learning algorithms with back-gradient optimization. In *Proceedings of the 10th ACM Workshop on Artificial Intelligence and Security*, pages 27–38. ACM, 2017.
- Chaofei Yang, Qing Wu, Hai Li, and Yiran Chen. Generative poisoning attack method against neural networks. *arXiv preprint arXiv:1703.01340*, 2017.
- Xinyun Chen, Chang Liu, Bo Li, Kimberly Lu, and Dawn Song. Targeted Backdoor Attacks on Deep Learning Systems Using Data Poisoning. *arXiv preprint arXiv:1712.05526*, 2017. URL http://arxiv.org/abs/1712.05526.
- Tianyu Gu, Brendan Dolan-Gavitt, and Siddharth Garg. Badnets: Identifying vulnerabilities in the machine learning model supply chain. *arXiv preprint arXiv:1708.06733*, 2017.
- Yingqi Liu, Shiqing Ma, Yousra Aafer, Wen-Chuan Lee, Juan Zhai, Weihang Wang, and Xiangyu Zhang. Trojaning attack on neural networks. 2017.
- Octavian Suciu, Radu Mărginean, Yiğitcan Kaya, Hal Daumé III, and Tudor Dumitraş. When does machine learning fail? generalized transferability for evasion and poisoning attacks. *arXiv preprint arXiv:1803.06975*, 2018.
- Saeed Mahloujifar and Mohammad Mahmoody. Blockwise *p*-tampering attacks on cryptographic primitives, extractors, and learners. Cryptology ePrint Archive, Report 2017/950, 2017. https://eprint.iacr.org/2017/950.
- Saeed Mahloujifar, Dimitrios I. Diochnos, and Mohammad Mahmoody. Learning under p-tampering attacks. *CoRR*, abs/1711.03707, 2017. URL http://arxiv.org/abs/1711.03707.
- Ilias Diakonikolas, Daniel M Kane, and Alistair Stewart. Efficient robust proper learning of log-concave distributions. *arXiv preprint arXiv:1606.03077*, 2016.
- Kaiming He, Xiangyu Zhang, Shaoqing Ren, and Jian Sun. Deep Residual Learning for Image Recognition. *arXiv preprint arXiv:1512.03385*, 7(3):171–180, 2015. ISSN 1664-1078. doi: 10.3389/fpsyg.2013.00124. URL http://arxiv.org/pdf/1512.03385v1.pdf.
- Christian Szegedy, Wei Liu, Yangqing Jia, Pierre Sermanet, Scott Reed, Dragomir Anguelov, Dumitru Erhan, Vincent Vanhoucke, and Andrew Rabinovich. Going Deeper with Convolutions. *arXiv:1409.4842*, 2014. ISSN 10636919. doi: 10.1109/CVPR.2015.7298594. URL https://arxiv.org/abs/1409.4842.

- Marco Barreno, Blaine Nelson, Anthony D Joseph, and JD Tygar. The security of machine learning. *Machine Learning*, 81(2):121–148, 2010.
- Pang Wei Koh and Percy Liang. Understanding black-box predictions via influence functions. *arXiv* preprint arXiv:1703.04730, 2017.
- Tom Goldstein, Christoph Studer, and Richard Baraniuk. A field guide to forward-backward splitting with a fasta implementation. *arXiv* preprint arXiv:1411.3406, 2014.
- Christian Szegedy, Vincent Vanhoucke, Sergey Ioffe, Jon Shlens, and Zbigniew Wojna. Rethinking the inception architecture for computer vision. In *Proceedings of the IEEE Conference on Computer Vision and Pattern Recognition*, pages 2818–2826, 2016.
- Olga Russakovsky, Jia Deng, Hao Su, Jonathan Krause, Sanjeev Satheesh, Sean Ma, Zhiheng Huang, Andrej Karpathy, Aditya Khosla, Michael Bernstein, et al. Imagenet large scale visual recognition challenge. *International Journal of Computer Vision*, 115(3):211–252, 2015.
- Alex Krizhevsky and Geoffrey Hinton. Learning multiple layers of features from tiny images. 2009.

# **Supplementary Material**

# A Illustrations of the poisoning scheme and of how the decision boundary will rotate after training with the poison instances

Figure 6a illustrates our poisoning scheme. When a network is trained on clean data + the very few poison instance, the linear decision boundary in feature space (Figure 6b) is expected to rotate to include the poison instance in the base class side of the decision boundary in order to avoid misclassification of that instance.

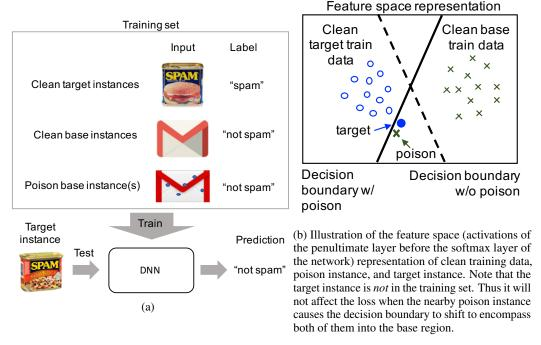


Figure 6: (a) Schematic of the clean-label poisoning attack. (b) Schematic of how a successful attack might work by shifting the decision boundary.

# **B** Comparison to adversarial examples

The clean-label targeted poison attack is similar to adversarial examples in the sense that they both are used for misclassifying a particular target instance. However, they differ in the kinds of freedom the attacker has on manipulating the target. Adversarial examples assume that the target can be slightly modified and hence they craft an example which looks very similar to the target instance in input space but gets misclassified. In the targeted clean-label framework, we assume that the attacker has no control over the target instance during test time and can not (or is not willing to) modify it even slightly. This makes the threat posed more concerning, as it allows one to control the classifier's decisions on test-time instances outside their spectrum of control. This framework could be also useful for fooling a face recognition system. While it has been shown that an adversary can craft accessories for a target such that wearing that accessory causes the face-recognition system to misclassify the target, there are many sensitive situations which the target is prevented from wearing any accessories.

# C Pixel bounded (i.e. $L_{\infty}$ ) poisoning attacks

In the main body, the optimization formulation enforces input image similarity between the poison and base image by adding an  $L_2$  penalty. Different similarity measures can be enforced by changing this.

For example, we can enforce similarity measured using  $L_{\infty}$  by solving the following optimization problem:

$$\mathbf{p} = \underset{\mathbf{x}}{\operatorname{argmin}} \|f(\mathbf{x}) - f(\mathbf{t})\|_{2}^{2}$$

$$s.t. \|\mathbf{x} - \mathbf{b}\|_{\infty} \le \epsilon_{\infty}$$
(2)

This optimization problem can be effectively solved by performing clipping after each gradient descent update during each iteration. We clip every pixel of the poison image to be within the  $\epsilon_{\infty}$  of the base image. To be consistent with the experiments of Koh and Liang [2017], we use  $\epsilon_{\infty}=2$ . Our "one-shot kill" attack maintains its 100% success rate under the  $L_{\infty}$  bounded poisonings attacks.

# D One-shot kill attacks for multi-class transfer-learning scenario

In the main body, the first experiment we performed was transfer learning for a binary classification task where the two classes were dogs, and fish. While our successful attack experiments for the transfer learning part were on a binary classification task, they generalize to multi-class problems as long as the number of training data is less than the number of parameters – ensuring that it is possible to over-fit on the poison instance. Note that the data matrix, propagated to feature space, is  $N_{tr}$  (examples)  $\times n_d$  (features), which in the transfer learning scenario setting is underdetermined, implying that there are multiple solutions (weights) which allow perfect classification of all examples. The problem is underdetermined since the network in this situation has  $n_d \times C$  trainable parameters and  $N_{tr}$  equations. Here,  $n_d = 2048$  is the deep feature dimensionality of the InceptionV3 model and C is the number of classes. While the math certainly supports overfitting when  $N_{tr} \leq n_d \times C$ and there are no duplicates in  $N_{tr}$ , the optimization would also overfit in practice. The loss function of the one-layer linear classification problem is convex and SGD is guaranteed to find the global minimizer (zero loss, i.e., overfit). Indeed, empirical evidence supports overfitting: training loss is near zero ( $<10^{-5}$  after 100 epochs) and all training samples are correctly classified across all experiments. Interestingly, going from a binary classification problem to a multi-class problem can even be advantageous for the adversary as it adds to the number of trainable network parameters by increasing C. We experimentally verify this by adding the "cat" class to the already existing fish and dog classes.

Consistent with other experiments, we randomly pick 900 examples as 'clean' training samples from the cat class and augment this to the 1800 examples of the dog and fish classes that we had. Note that here  $N_{tr}=2700$  and C=3. The test accuracy on the clean examples for this case is 96.4%. We achieve 100% attack success rate using our "one-shot kill" attack when we build poisons for 100 randomly sampled targets from the test set.

### E Sampling the candidate target instance for more success

As mentioned in the main body, a smart attacker will maximize her chances of success by choosing an effective and easy to manipulate target instance. Because outliers are separated from most training samples, the decision boundary can easily change in this location without substantially affecting classification accuracy. Also, points chosen near the decision boundary require less manipulation of the classifier in order to change its behavior. Note that the 2D illustration in Figure 6b belies the relative ease with which this condition can be fulfilled in higher dimensional spaces; nonetheless, this condition provides a heuristic by which we chose our target instances when we want higher success rates.

### F Network architecture for CIFAR-10 classifier

The scaled down AlexNet architecture attacked during the end-to-end experiments is summarized in Table 1. Without poisoning, the network has a training accuracy of 100% and a test accuracy of 74.5%. To reach this accuracy, the network is trained for 200 epochs on clean data (non-poisoned) with a learning rate that decays with a schedule. The final learning rate is the one used for retraining the model once the training data set is poisoned.



Figure 7: *All* 60 poison instances that successfully cause a bird target instance get misclassified as a dog in the end-to-end training scenario. An adversarial watermark (opacity 30%) of the target bird instance is applied to the base instances used for making the poisons.

Table 1: Network architecture for the poisoning of CIFAR-10 experiments.

	Type	Kernel Size	#Out Dim.
1	Conv+ReLU	$5 \times 5$	64
2	MaxPool 1/2	$3 \times 3$	64
3	LRN	-	64
4	Conv+ReLU	$5 \times 5$	64
5	MaxPool 1/2	$3 \times 3$	64
6	LRN	-	64
7	FullyConnected+ReLU	-	384
8	FullyConnected+ReLU	-	192
9	FullyConnected	-	10

# **G** What do watermarked poisons look like?

The poison instances' appearance depends on the target instance being attacked and also the level of transparency (opacity) of the target instance being added to the base instances for making poison instances (Fig. 8). Attacking target instances from the birds class using poison instances built from base instances belonging to the dog class (Fig. 10) are both more successful and the poison instance images look less disturbed than the airplane-vs-frog attack (Fig. 9). For example, the complete set of 60 poison examples used for successfully attacking a target bird is illustrated in Fig. 7). If the auditor does not know the target instance (similar to the situation in Fig. 7) and is not seeing all of the poison instances side-by-side, the chances that the poison instances would be flagged as threats should not be very high.

When multiple objects are present in am image, they could be exploited to craft an attack. For example, many images of the ImageNet data set contain multiple objects from different classes, although the image has only one label. A clever watermarking for these situations could add the target instance or parts of the target instance with a higher opacity in a place where it seems innocuous. For example, one can add the airplane target instance flying in the background of a poisoned frog instance. Or if the task is to misclassify Bob as Alice, the attacker can add images of Bob to group photos in which Alice is present.

# H Ablation study: How many frogs does it take to poison a network?

We perform a leave-one-out ablation study to show the effect of each of the poisoning methods described above. Feature representations for attacking a particular target instance (before and after




Figure 8: Poison frogs. Every row contains optimized poisoning instances built from random images belonging to the base class (frog) for the given candidate target instance that belongs to the airplane class. We apply an adversarial watermark (a transparent overlay of the target instance "airplane" image) with different opacity levels. These poisoning instances are close to the airplane in feature space. For CIFAR-10 images, 30% opacity watermarks are often hard to recognize and an unassuming human labeler would almost certainly properly label these images as "frog." However, for opacity 50% the watermark is noticeable.

adversarial training) are visualized in Fig. 11. Results are shown for a process using all of the methods described above (row a), which produces a successful attack.

Row (b) shows a process that only uses one base to produce all the poisons. Training with multiple adversarial instances from the same base is called "adversarial training," and makes the network robust against adversarial examples [Goodfellow et al., 2015]. For this reason, reusing the base image causes poisoning to fail. Row (c) shows a process that excludes optimization to produce feature collisions, and (d) shows a process that leaves out watermarking.




Figure 9: Some samples of poisons made for different plane targets using base instances as frogs. Note that, the bases were watermarked with a 30% opacity of the target. The target instance is on the top row and some of the poisons are below it. A green dot is used when the attack was successful and red dots indicate unsuccessful attacks. Note that the images do not always look clean compared to the bird vs dog task presented in Fig. 10. But it is important to note that when the target is not known, it may be hard to recognize it's existence in all images.



Figure 10: Some sample target and poison instances for the task of attacking a target instance from the bird class using base instances from the dog class. The columns with the green dot above them are successful attacks. Similar, to the other experiment (attack), a 30% opacity of the target is added to the base instance. Note that the poison instances here are better looking than the poison instances of the plane-frog task. Also, the attacks are more successful for this task. To verify that this attack is hardly detectable to an non-suspicious label auditor, one should only look at one column and ignore the top row because the auditor/labeler is not aware of the target.

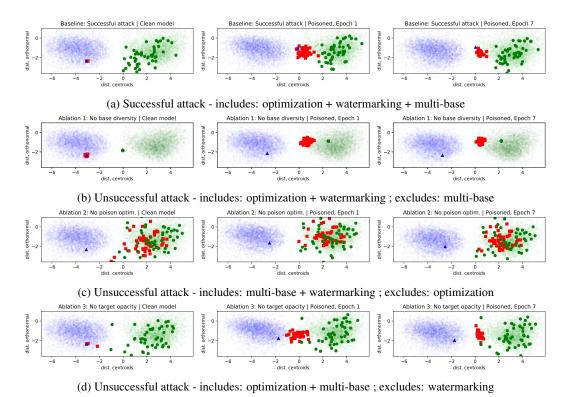


Figure 11: Ablation study showing the effect of different components of the poisoning attack on a network with end-to-end training. The target is in the "airplane" class, and has roughly 70% class probability of belonging to its home class. Dark green dots are bases, red squares are poisons, and the dark blue triangle is the target. Translucent points are other data points in each class. (a) Two epochs of training on a successful attack that includes watermarking, 50 poison frogs from random bases, and optimization. The base instances are skewed towards the target image because they have 30% opacity of the target. It can be seen that most of the poisoning happens during the first epoch of retraining. The other rows depict unsuccessful attacks. (b) Multiple poisons are used, but all from the same base. (c) Watermarking and multi-base poisons are used, but without optimization to collide the feature representations of the poisons with the target. Unlike the other rows, the base instances (dark green) do not include the watermarking while the poisons do. (d) No watermarking.