A model for calorimetric measurements in an open quantum system

Brecht Donvil* and Paolo Muratore-Ginanneschi[†] Department of Mathematics and Statistics, University of Helsinki, P.O. Box 68, 00014 Helsinki, Finland

Jukka P. Pekola[‡] QTF Centre of Excellence, Aalto University School of Science, P.O. Box 13500, 00076 Aalto, Finland

Kay Schwieger[§]
iteratec GmbH, Zettachring 6 70567 Stuttgart, Germany
(Dated: December, 2017)

We investigate the experimental setup proposed in [New J. Phys., 15, 115006 (2013)] for calorimetric measurements of thermodynamic indicators in an open quantum system. As theoretical model we consider a periodically driven qubit coupled with a large yet finite electron reservoir, the calorimeter. The calorimeter is initially at equilibrium with an infinite phonon bath. As time elapses, the temperature of the calorimeter varies in consequence of energy exchanges with the qubit and the phonon bath. We show how under weak coupling assumptions, the evolution of the qubit-calorimeter system can be described by a generalized quantum jump process including as dynamical variable the temperature of the calorimeter. We study the jump process by numeric and analytic methods. Asymptotically with the duration of the drive, the qubit-calorimeter attains a steady state. In this same limit, we use multiscale perturbation theory to derive a Fokker-Planck equation governing the calorimeter temperature distribution. We inquire the properties of the temperature probability distribution close and at the steady state. In particular, we predict the behavior of measurable statistical indicators versus the qubit-calorimeter coupling constant.

I. INTRODUCTION

The measurement of thermodynamic quantities in an open quantum system poses considerable experimental challenges. The main reason is that one needs to find a way to monitor all the active degrees of freedom in the system and its environment.

The proposal of [1] is to detect quanta of energy absorbed or emitted by a driven quantum system by measuring the temperature variation of the environment surrounding it. More precisely, [1] considers an integrated quantum circuit including a superconducting qubit and a resistor element. A superconducting qubit is a two level artificial atom constructed from collective electrodynamic modes of a macroscopic superconducting element [2, 3]. Superconducting qubits can be coupled with other linear circuit elements like capacitors, inductors, and transmission lines. This fact renders in principle possible to monitor energy exchanges of the qubit by constantly monitoring the temperature of a resistor element in the circuit. Hence, the realization of the experiment [1] essentially hinges upon the feasibility of measuring the temperature of the calorimeter sufficiently accurate over time scales shorter than the thermal relaxation time of the qubit. Recent developments of nano-scale radio-frequency thermometry permit to envisage the accomplishment of this goal. Already a decade ago, [4]

demonstrated the feasibility of measuring the temperature of the normal metal side of an SIN (Superconductor-Insulator-Normal metal) tunnel junction thermometer with a bandwidths of up to 100 MHz. More recently, [5, 6] showed that SIN thermometry can operate down to temperatures of 100 mK and detect a 10 mK temperature spike in a single-shot measurement. This is not yet sufficient for calorimetric measurements of single microwave photons in superconducting quantum circuit, but makes the prospect of realizing the experiment [1] in the near future very concrete.

The aim of the present contribution is to theoretically explore features of the temperature process in [1]. We take as starting point the theoretical qubit-calorimeter model introduced in [7]. Accordingly, we describe the dynamics of the qubit-calorimeter system by a generalized quantum jump process [8, 9]. The generalization consists in treating as dynamical variable the temperature of the calorimeter together with the components of the state vector of the qubit. The derivation of the quantum jump process then follows from the usual set of assumptions presiding over the validity of the Markovian approximation (see for example [10]) and the hypothesis that in between interactions with the qubit the calorimeter behaves as a Fermi gas in local equilibrium. In other words, the calorimeter is modelled by a collection of grand-canonical ensembles parametrized by a temperature evolving in time according to a prescribed dynamics. Extended statistical ensembles characterized by a dynamically determined temperature come naturally about, for example in the study of energy exchanges between a single electron box tunnel coupled to metallic reservoir [11], and in macroscopic statistical physics for

^{*} brecht.donvil@helsinki.fi

[†] paolo.muratore-ginanneschi@helsinki.fi

[‡] jukka.pekola@aalto.fi

[§] kay.schwieger@gmail.com

example as a tool to optimize Monte Carlo methods [12].

As a step towards increased realism, we advance the model of [7] in two ways. First, we suppose that the qubit is strongly coupled with a periodic control field. Drawing on [13], we obtain the corresponding stochastic Schrödinger equation for the qubit. Second, we include in the model normal metal electron-phonon interactions between the calorimeter and the environment. Electron-phonon interactions bring about a drift and a noise term in the stochastic differential equations governing the calorimeter temperature [14–16].

We then inquire the behaviour of the probability distribution of temperature T_e of the calorimeter by numeric and analytic methods and for experimentally relevant values of the parameters. We show that as the duration of the drive increases the temperature distribution tends to an equilibrium state. In order to shed more light on the asymptotic stage of the dynamics, we take advantage of the time-scale separation between the characteristic relaxation times of the qubit and the temperature process and show by means of multiscale perturbation theory [17] that the temperature probability distribution evolves asymptotically according to a Fokker-Planck equation [18]. The Fokker-Planck equation evinces the general form of dependence upon the phonon temperature T_p and the qubit-calorimeter coupling g of the steady state temperature T_S and the temperature distribution relaxation time to equilibrium τ_S .

The structure of the paper is as follows. In section II we briefly sketch the experimental setup of [1]. In section III we introduce the qubit-calorimeter model whose dynamics in the Markovian limit we subsequently present in section IV. In section V we inquire the asymptotic behavior of the temperature probability distribution by multiscale methods. Finally, we report on our numeric investigation of the model in section VI. We focus on two regimes. The first regime or "short time regime" is 10 periods of resonant frequency. In this time the qubit and temperature only make a few jumps. The second regime or the "long time" regime is of the order of 10⁴ periods of resonant frequency. On this time scale the system makes many jumps and drift term due to the phonons becomes important. In the physically relevant parametric range, the results of the simulations are in good agreement with the analytic predictions of section V.

Finally, we defer most of the technical calculations to the appendices.

II. THE QUBIT-CALORIMETER CIRCUIT

Superconducting qubits are solid state devices behaving according to the rules of quantum mechanics. They combine the feature, characteristic of atoms, of exhibiting quantized energy levels with the flexibility of linear circuit elements which can be connected in more complex networks. The realization of a superconducting qubit plays upon the properties of Josephson tunnel junctions

[2, 19]. Namely, at temperatures sufficiently low to render thermal noise negligible, Josephson tunnel junctions maintain quantum coherence of charge transport (i.e. are non-dissipative) governed by a non-harmonic Hamiltonian (see e.g. [3, 20, 21]). Non-linear separation of the energy levels, is essential to prevent qubit operations from exciting transitions between more than two states in the system.

In Figure (1a) we draw a quantum integrated circuit of the type envisaged in [1]. The circuit contains a transmon qubit [22]. A transmon qubit consists of a superconducting island coupled through Josephson junctions and shunted by a capacitor. The transmon qubit is embedded in a resonance circuit to amplify its signal. The resistor element in the circuit (bright blue online in figure (1a)) is the calorimeter, making it into an open quantum system. In the current work we do not consider the resonator, but model the qubit to be directly coupled to the calorimeter. We conceptualize the calorimeter as a gas of free electrons weakly interacting with an infinite phonon thermal bath. Phonons describe excitations of the lattice structure of the normal metal in the resistor and in the circuit substrate. The phonon bath is maintained at a uniform constant temperature T_p equal to that of the cryostat. The temperature T_e of the electron gas is in equilibrium with the phonon bath at the beginning of the experiment. The drive is an external periodic control potential initially turned-off. When turned on, the drive excites transitions in the qubit. The temperature of the resistor varies then in consequence of the single microwave photons emitted or absorbed by the two-level system. The actual temperature measurement happens via a Normal metal-Insulator-Superconductor (N I S) junction [4–6] on the resistor. This is possible because the conductance Gof the N I S junction depends on the temperature T_e of the normal metal whereas it is independent of the temperature of the superconductor:

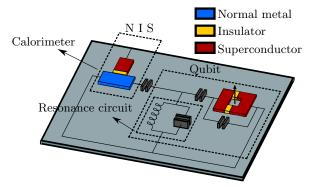
$$G = \int_{\mathbb{R}} \frac{dE \, N_S(E)}{R_T \, k_{\rm B} \, T_e} f_{T_e}(E - e \, V_b) \left[1 - f_{T_e}(E - e \, V_b) \right].$$

Here, $N_S(E)$ is the normalized Bardeen-Cooper-Schrieffer superconducting density of states, $k_{\rm B}$ is Boltzmann constant and $f_{T_e}(E) = (1 + \exp(E/k_{\rm B}T_e))^{-1}$ the Fermi–Dirac distribution at temperature T_e with E referenced to the chemical potential [23]. V_b and R_T are respectively the voltage bias and the resistance of the N I S junction.

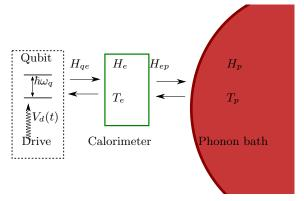
III. THEORETICAL MODEL

Figure 1b graphically illustrates our mathematical model of the qubit-calorimeter-phonon interactions. The Schrödinger picture Hamiltonian of the full quantum system is the sum

$$H = H_q + H_{qe} + H_e + H_{ep} + H_p \tag{1}$$



(a) The quantum integrated circuit of [1]. The temperature measurement is performed by embedding an N I S junction in a resonance circuit. The calorimeter consists of the electrons in the normal metal. The transmon qubit is formed by a Cooper pair box embedded in a resonance circuit. This figure is not up to scale. The Cooper pair box is of the order of 10 μ m, the resonance circuit which it is embedded in is of the order of 1 mm, and the calorimeter is 1 μ m.



(b) The qubit-calorimeter experiment as modelled by the Hamiltonian (1).

FIG. 1: Visual representation of the quantum integrated circuit and its mathematical model.

of the qubit H_q , the qubit-electron interaction H_{qe} , the electron gas H_e , the electron-phonon interaction H_{ep} and the phonon H_p Hamiltonians.

The Hamiltonian of the qubit is

$$H_q(t) = \frac{\hbar \,\omega_q}{2} \sigma_z + \kappa \,V_d(t) \tag{2}$$

where σ_z denotes the diagonal Pauli matrix. The Hamiltonian is time non-autonomous owing to the presence of the driving potential $V_d(t)$. The drive is periodic with frequency ω_L and is strongly coupled with the qubit by the non-dimensional parameter κ . In consequence, it is expedient to resort to Floquet theory to describe the periodically driven qubit dynamics [24–26] see also [27–29] and appendix A.

The qubit is directly coupled only to the calorimeter

via the Hamiltonian

$$H_{qe} = g \frac{\sqrt{8\pi} \epsilon_F}{3N} \sum_{k \neq l \in S} (\sigma_+ + \sigma_-) a_k^{\dagger} a_l$$
 (3)

Here σ_+ and σ_- are the qubit raising and lowering operators in the absence of external drive V_d . Similarly, a_k and a_k^{\dagger} are the annihilation and creation operators of a free fermion with energy specified by the absolute value k of its wave number k. The sum in (3) is restricted to an energy shell $\mathbb S$ close to the Fermi energy ϵ_F of the metal in the resistor. The sum ranges over non-diagonal terms to avoid trivial renormalization of the energy levels of the non-interacting Hamiltonians H_q and H_e . We choose the numerical prefactor in (3) for computational convenience. The interaction is strength is characterised by the non-dimensional constant $g \ll 1$, and ϵ_F sets the energy scale. Finally, $N = O(10^9)$ is the number of electrons in the shell $\mathbb S$.

Of the remaining three terms on the right hand side of (1), H_e and H_p are the free fermion and boson gases Hamiltonians weakly coupled by a Frölich interaction term H_{ep} [30] (see for example chapter 9 of [31]). As these Hamiltonians are textbook knowledge, we defer explicit expressions and quantitative analysis to appendix C. Here we discuss the qualitative picture. Phonons describe small vibrations in the lattice structure of the metal and its substrate. Phonon-self interactions can be neglected as the vibration amplitude is small with respect to the characteristic length of the lattice cell $O(k_F^{-1})$ for k_F the Fermi wave vector [32]. Electron self-interactions are reabsorbed in the parameters of the free energy spectrum. Namely, the typical relaxation rate to the Fermi-Dirac energy distribution of Landau quasi-particle in a metallic wire is of the order of $\tau_{ee} \sim 1$ ns [33], whereas electronphonon interactions typically occur on a $\tau_{ep} \sim 10^4$ ns time-scale [5]. Thus, at any instant of time the state of phonons and electrons is described by quantum statistical equilibrium ensembles at well defined temperatures respectively denoted by T_p and T_e . Within leading order accuracy, equilibrium states are perturbed by the deformation term H_{ep} . In the presence of small differences between T_p and T_e , the perturbation results in a mean energy current $J \propto T_p^5 - T_e^5$ [14, 15] with root mean square fluctuations $O(T_p^3)$ [16]. Experiments at sub-Kelvin temperatures clearly support these theoretical estimates.

IV. QUBIT-CALORIMETER PROCESS

Typical transmon qubit relaxation times are of the order of $\tau_R \sim 2-5 \times 10^5$ ns [34]. The time scale separation $\tau_{ee}/\tau_R \sim 10^{-5}$, suggests describing the qubit dynamics in the Born–Markov approximation. The Markovian approximation is consistent with complete positivity of the state operator if we retain only secular terms in the evaluation of transition rates [10]. The rotating wave approximation offers a systematic procedure to neglect

non-secular terms. It is justified if transitions among quasi-energy levels (see appendix A) in the qubit occur with rates much smaller than the corresponding frequency gaps in the radiation spectrum emitted by the qubit [10, 13]. In other words, we need to work under the hypothesis that characteristic time scale τ_{qe} of the qubit-calorimeter interaction is much larger than the time τ_m set by the typical inverse separation of peaks in the radiation spectrum. In the weak-coupling limit, Fermi's golden rule self-consistently yields the estimate $\tau_{eq} \sim g^{-2}$. We then expect the Markovian approximation to hold in the presence of a strongly coupled drive in (2) if $\tau_m \sim \kappa^{-1}$ holds so that $\tau_m/\tau_{eq} \sim g^2/\kappa \ll 1$. We verify this assumption in section VI for an explicit, experimentally relevant drive. Finally, the evaluation of qubit transition rates using the Fermi-Dirac distribution imposes $\tau_{eq} \ll \tau_{ep} \ll \tau_R$.

Under the above assumptions [7], we unravel the Markovian approximation for the qubit dynamics in the form of a Poisson-stochastic Schrödinger equation [10, 13]

$$d\psi(t) = -\frac{i}{\hbar} G(\psi(t)) dt$$

$$+ \sum_{|s| \le 1} \sum_{|n| \le \mathcal{N}} \left(\frac{A_{s,n} \psi(t)}{\|A_{s,n} \psi(t)\|} - \psi(t) \right) d\nu_{s,n}(t)$$
(4)

The vector $\psi \in \mathbb{C}^2$ instantaneously specifies the state of the qubit. The sums on the right hand side ranges over the Lindblad operators

$$\begin{split} A_{s,n} &= \\ \delta_{s,0} \, D_{1,1,n} \left(|\phi_{1,0}(0)\rangle \langle \phi_{1,0}(0)| - |\phi_{0,0}(0)\rangle \langle \phi_{0,0}(0)| \right) \\ &+ \left(\delta_{s,1} + \delta_{s,-1} \right) D_{\frac{1+s}{2},\frac{1-s}{2},n} \left| \phi_{\frac{1+s}{2},0}(0) \right\rangle \left\langle \phi_{\frac{1-s}{2},0}(0) \right|. (5) \end{split}$$

By $\phi_{r,n}$ r=0,1, $n\in\mathbb{Z}$ we denote the element of the orthonormal basis in $\mathbb{C}^2\times\mathbb{L}^2[0,2\pi/\omega_L]$ associated to the quasi-energy level

$$\epsilon_{r,n} = \epsilon_r + n \,\hbar \,\omega_L \tag{6}$$

specified by Floquet theory (see appendix A and references therein). For any fixed t, the vector functions $\phi_{r,0}(t)$, r=0,1 form an orthonormal basis with respect to the standard scalar product in \mathbb{C}^2 . The selection rules imposed by the matrix elements

$$D_{r,r',n} = \frac{2\pi}{\omega_L} \int_0^{\frac{2\pi}{\omega_L}} dt \langle \phi_{r,n}(t) | \sigma_+ + \sigma_- | \phi_{r',0}(t) \rangle \quad (7)$$

restrict the number of non-vanishing Lindblad operators ([10, 13] and appendix B). The representation (5) holds under the simplifying but not too restrictive assumption that there is a one to one correspondence between Lindblad operators and frequencies in the qubit radiation spectrum

$$\omega_{s,n} = s \, \frac{\epsilon_0 - \epsilon_1}{\hbar} - n \, \omega_L \tag{8}$$

for $s = 0, \pm 1$ and $n = 0, \pm 1, \dots, \pm \mathcal{N}$. This assumption is reasonable if the selection rule (7) yields non-vanishing

contribution only for a finite number of transitions, i.e. $\mathcal{N}<\infty$. In particular, it holds true for monochromatic drive we consider in section VI.

The evolution law (4) specifies a piecewise deterministic process. The deterministic evolution corresponds to a first order differential equation in \mathbb{C}^2 governed by the non-linear norm preserving drift

$$G(\psi) = \frac{i\hbar}{2} \sum_{|s| \le 1} \sum_{|n| \le \mathcal{N}} \Gamma(\omega_{s,n}, T_e) (\|A_{s,n}\psi\|^2 - A_{s,n}^{\dagger} A_{s,n}) \psi$$
(9)

where $\|\cdot\|^2 = \langle\cdot|\cdot\rangle$ is the squared norm in \mathbb{C}^2 . The deterministic evolution is interrupted at random times by jumps modeled by the increment $d\nu_{s,n}(t)$ of statistically independent Poisson processes for each s,n and fully characterized by the conditional expectation

$$\mathbb{E}(\mathrm{d}\nu_{s,n}(t)|\psi) = \Gamma(\omega_{s,n}, T_e) ||A_{s,n}\psi||^2 \,\mathrm{d}t.$$
 (10)

Here and in (9) the radiation frequency dependence of

$$\Gamma(\omega, T_e) = \frac{g^2 \,\omega \,e^{\hbar\omega/(k_{\rm B}T_e)}}{e^{\hbar\omega/(k_B T_e)} - 1}.\tag{11}$$

stems from the fact that a leading order transitions in the qubit always involves creating and annihilating an electron in the calorimeter (see appendix B for details). For $\omega>0$ the calorimeter absorbs energy, for $\omega<0$ the calorimeter loses energy. The rates depend on the temperature of the electron bath T_e .

We determine the temperature T_e from internal energy E of the calorimeter using the Sommerfeld approximation, see e.g. [32]. Under our working assumptions, $\mathrm{d}E$ is non-vanishing only over time-scales larger than τ_{eq} . We obtain

$$dT_e^2(t) = \frac{1}{N\gamma} dE(t), \qquad (12)$$

where

$$\gamma = \frac{\pi^2 k_B^2}{4 \epsilon_F}.\tag{13}$$

According to these definitions $N\gamma/2$ is the coefficient of the linear contribution to the heat capacity.

We identify two main contributions to the right hand side of (12):

$$dE(t) = dE_{eq}(t) + dE_{ep}(t)$$

A jump in the qubit donates $\hbar\omega_{s,n}$ to the calorimeter. The corresponding instantaneous change in energy is

$$dE_{eq}(t) = \sum_{|s| \le 1} \sum_{|n| \le \mathcal{N}} \hbar \omega_{s,n} \, d\nu_{s,n}(t)$$
 (14)

The increment $\mathrm{d}E_{ep}$ embodies the contribution of electron-phonon interactions. We model these interactions as the sum of a deterministic and a stochastic differential [14–16]

$$dE_{ep}(t) = \Sigma V(T_p^5 - T_e^5(t)) dt + \sqrt{10\Sigma V k_B} T_p^3 dw(t).(15)$$

Here dw(t) is the increment of a one-dimensional Wiener process, Σ is a material constant defined in Appendix C, V is the volume of the calorimeter and T_p is the temperature of the phonon bath. The drift term in (15) tends to bring back the calorimeter into equilibrium with the phonon bath a temperature T_p . The Wiener increments models fluctuation of the heat current between the calorimeter and the phonon reservoir. Within leading accuracy, we evaluate the characteristic size of heat fluctuations by setting $T_p = T_e$. The diffusion coefficient in (15) does not prevent by construction realizations of the temperature process from acquiring nonphysical negative values. This means that (12) must be complemented by proper, e.g. reflecting, boundary conditions at $T_e = 0$. Physically, the barrier at vanishing temperature can be understood observing that the energy distribution of a finite sized free-electron reservoir vanishes at low energies with a sharp drop to zero at the energy corresponding to the filled Fermi sea [35].

We are mainly interested in the evolution of the calorimeter temperature T_e . However, in order to obtain numerical results, it is necessary to simulate both processes: the evolution of the qubit (4) and the temperature (12) are coupled by (14), (15). Furthermore, the jump rates of the qubit (11) depend on the current temperature T_e and on the current state of the qubit by equation (10). Quantitative predictions about evolution of the qubit-calorimeter system call for numeric investigation. It is, however, remarkable that in the long time limit, it is possible to derive a closed Fokker-Planck equation for the calorimeter temperature distribution, as we show in the next section.

V. EFFECTIVE TEMPERATURE PROCESS

To start with, it is expedient to define the process $\xi(t) = T_e^2(t)$ which by (12) (14), (15) obeys the Wiener-Poisson stochastic differential equation

$$d\xi(t) = \sum_{|s| \le 1} \sum_{|n| \le \mathcal{N}} \frac{\hbar \omega_{s,n}}{N \gamma} d\nu_{s,n}(t) + \frac{\sum V(T_p^5 - \xi^{5/2}(t)) dt + \sqrt{10\sum V k_B} T_p^3 dw(t)}{N \gamma}. \quad (16)$$

In Appendix D we show that the joint probability

$$P_r(X,t) =$$

$$P\Big(X \leq \xi(t) < X + \mathrm{d}X \,\&\, \mathrm{qubit\,\,in\,\,Floquet\,\,state}\,r\Big)(17)$$

defined by (4), (16) obeys a closed time-autonomous Chapman–Kolmogorov master equation

$$\dot{P}_{r}(X,t) = \mathcal{L}_{X} P_{r}(X,t) + \sum_{r'=0,1} \int_{0}^{\infty} dY K_{rr'}(X|Y) P_{r'}(Y,t) - \sum_{r'=0,1} \int_{0}^{\infty} dY K_{r'r}(Y|X) P_{r}(X,t).$$
(18)

The differential operation \mathcal{L}_X represents the effect of electron-phonon interactions

$$\mathcal{L}_X P_r(X,t) = -\frac{\Sigma V}{N \gamma} \partial_X \left((T_p^5 - X^{5/2}) P_r(X,t) \right) + \frac{(\sqrt{10\Sigma V k_p} T_p^3)^2}{2 N^2 \gamma^2} \partial_X^2 P_r(X,t).$$
(19)

The kernel K describes quantum jumps

$$K_{rr'}(X|Y) = \sum_{n \le |\mathcal{N}|} \mathcal{G}_{r,r',n}(Y) \,\delta\left(Y - X + \frac{\hbar \,\omega_{r'-r,n}}{N \,\gamma}\right) \tag{20}$$

where

$$\mathcal{G}_{r,r',n}(X) = \Gamma(\omega_{r-r',n}, \sqrt{X}) |D_{r,r',n}|^2 \qquad (21)$$

Chapman–Kolmogorov master equations of the type (18) are compatible with the existence of an H-theorem, see e.g. \S 3.7.3 of [18]. We expect therefore that in the limit of long duration of the drive, (19) admits a steady state and that solutions corresponding to physical initial data relax to such steady state.

The occurrence of the non-dimensional weighting prefactor

$$\varepsilon = \frac{1}{N}$$

in (19) evinces the possibility to apply multiscale perturbation theory [17] to the asymptotic analysis of the master equation (18). Namely, we expect temperature equilibration to occur on a much longer time scale compared to the characteristic qubit relaxation time. Formally, if we posit

$$P_r(X,t) \equiv \tilde{P}_r(X,t,\varepsilon t)$$

we can couch the time derivative of the probability in terms of the sum of partial derivatives

$$\frac{\mathrm{d}P_r}{\mathrm{d}t}(X,t) = \partial_t \tilde{P}_r(X,t,\tau) + \varepsilon \,\partial_\tau \tilde{P}_r(X,t,\tau) \tag{22}$$

with respect to the "fast" variable t and the "slow" one

$$\tau = \varepsilon t$$
.

In the limit of long duration of the drive it is then reasonable to assume that the probability becomes stationary with respect to the fast time dependence

$$\partial_t \tilde{P}_r = 0.$$

Therefore, under our working assumption

$$\bar{P}_r(X,\tau) \equiv \lim_{t \uparrow \infty} \tilde{P}_r(X,t,\tau)$$

satisfies

$$\varepsilon \,\partial_{\tau} \bar{P}_{r}(X,\tau) = \varepsilon \,\mathcal{L}_{X}^{(1)} \bar{P}_{r}(X,\tau) + \varepsilon^{2} \,\mathcal{L}_{X}^{(2)} \bar{P}_{r}(X,\tau)$$

$$+ \sum_{s=0}^{1} \left(\mathbb{G}_{r,s}^{(0)}(X) \bar{P}_{s}(X,\tau) - \mathbb{G}_{s,r}^{(0)}(X) \bar{P}_{r}(X,\tau) \right)$$

$$+ \sum_{k}^{\infty} \frac{\varepsilon^{k}}{k!} \sum_{s=0}^{1} \partial_{X}^{k} \left(\mathbb{G}_{r,s}^{(k)}(X) \bar{P}_{s}(X,\tau) \right)$$
(23)

In (23) we use the notation

$$\mathcal{L}_X^{(1)} \bar{P}_r(X,\tau) = -\frac{\sum V}{\gamma} \partial_X \left((T_p^5 - X^{5/2}) \bar{P}_r(X,\tau) \right)$$

$$\mathcal{L}_{X}^{(2)} \bar{P}_{r}(X,\tau) = \frac{(\sqrt{10 \Sigma V k_{p}} T_{p}^{3})^{2}}{2 \gamma^{2}} \partial_{X}^{2} \bar{P}_{r}(X,\tau)$$

and

$$\mathbb{G}_{r,s}^{(k)}(X) = \sum_{|n| < \mathcal{N}} \left(\frac{\hbar \,\omega_{s-r,n}}{\gamma} \right)^k \mathcal{G}_{r,s,n}(X).$$

We look for solutions of (23) by expanding the probability distribution in an Hilbert series in powers of ε

$$\bar{P}_r(X,\tau) = \sum_{n=0}^{\infty} \varepsilon^n \, \bar{P}_r^{(n)}(X,\tau)$$

We readily see that the zero order of the expansion is amenable to the form

$$\bar{P}_r^{(0)}(X,\tau) = Q_r(X) F^{(0)}(X,\tau)$$

The quantity Q_r (r = 0, 1) is the population of the Floquet state $\phi_{r,0}(0)$ at thermal equilibrium temperature \sqrt{X} . In vector notation, the explicit expression of the equilibrium Floquet level population is

$$Q(X) = \frac{1}{\mathbb{G}_{1,0}^{(0)}(X) + \mathbb{G}_{0,1}^{(0)}(X)} \begin{bmatrix} \mathbb{G}_{0,1}^{(0)}(X) \\ \mathbb{G}_{1,0}^{(0)}(X) \end{bmatrix}.$$
(24)

The function $F^{(0)}$ has the interpretation of the leading order contribution to the expansion in powers of ε of the probability density of the squared temperature X:

$$F(X,\tau) = \sum_{r=0,1} \bar{P}_r(X,\tau) = \sum_{n=0}^{\infty} \varepsilon^n F^{(n)}(X,\tau).$$
 (25)

In appendix E we show that within $O(\varepsilon^2)$ accuracy, the probability density F evolves according to the Fokker–Planck equation

$$\partial_{\tau}F(X,\tau) + \partial_{X}J(X)F(X,\tau) = \partial_{X}^{2}\frac{S(X)F(X,\tau)}{2N}$$
 (26)

with the drift

$$J(X) = \frac{\sum V}{\gamma} \left(T_p^5 - X^{5/2} \right) + j^{(1)}(X) + \frac{j^{(2)}(X)}{N}$$
 (27)

and positive definite diffusion coefficient

$$S(X) = \frac{(\sqrt{10\Sigma V k_p} T_p^3)^2}{\gamma^2} + \Delta^{(1)}(X) + \Delta^{(2)}(X)$$
(28)

The $j^{(i)}$, $\Delta^{(i)}$, i=1,2 terms embody the average effect of the fluctuating qubit-calorimeter energy flux close to equilibrium. Specifically, upon defining

$$\boldsymbol{Z} = \begin{bmatrix} 1 \\ 1 \end{bmatrix} \tag{29}$$

we find that

$$j^{(1)}(X) = -\langle \mathbf{Z} | \mathbb{G}^{(1)}(X) \mathbf{Q}(X) \rangle$$
(30a)

$$j^{(2)}(X) = \frac{1}{\lambda(X)} \langle \mathbf{Z} | \mathbb{G}^{(1)}(X) \mathbb{J} \mathbf{Z} \rangle \langle \mathbb{J} \mathbf{Q}(X) | \mathcal{L}_X^{(1)} \mathbf{Q}(X) \rangle$$

$$+ \frac{1}{\lambda(X)} \langle \mathbf{Z} | \mathbb{G}^{(1)}(X) \mathbb{J} \mathbf{Z} \rangle \langle \mathbf{Q}^{\perp} | \partial_X (\mathbb{G}^{(1)}(X) \mathbf{Q}(X)) \rangle$$

$$-\partial_X \left(\frac{\langle \mathbf{Z} | \mathbb{G}^{(1)} \mathbf{V} \rangle \langle \mathbf{Q}^{\perp} | \mathbb{G}^{(1)}(X) \mathbf{Q}(X) \rangle}{\lambda(X)} \right)$$
(30b)

where

$$\lambda(X) = -\Big(\mathbb{G}_{1,0}(X) + \mathbb{G}_{0,1}(X)\Big). \tag{31}$$

J is the 2×2 symplectic matrix proportional to the σ_y Pauli matrix

$$\mathbb{J} = -i\sigma_y = \begin{bmatrix} 0 & -1 \\ 1 & 0 \end{bmatrix} \tag{32}$$

and we use the \mathbb{C}^2 scalar product notation e.g.

$$\langle \boldsymbol{Z} | \mathbb{G}^{(1)}(X) \boldsymbol{Q}(X) \rangle \equiv \sum_{r,s=0}^{1} \mathbb{G}_{r,s}^{(1)}(X) Q_{s}(X)$$

Similarly, we find

$$\Delta^{(1)}(X) = \langle \mathbf{Z} | \mathbb{G}^{(2)}(X) \mathbf{Q}(X) \rangle \tag{33a}$$

$$\Delta^{(2)}(X) = 2 \frac{\langle \boldsymbol{Z} | \mathbb{G}^{(1)}(X) \mathbb{J} \boldsymbol{Z} \rangle \langle \mathbb{J} \boldsymbol{Q} | \mathbb{G}^{(1)} \boldsymbol{Q}(X) \rangle}{\lambda(X)}$$
(33b)

In Appendix E we prove that the contributions (33) to the diffusion coefficient are indeed positive definite.

The drift and diffusion coefficients (30), (33) depend upon the detailed form of the potential driving the qubit. At arbitrarily low temperatures and if the matrix elements (7) restrict the number of permitted transitions to $\mathcal{N} \sim O(1)$, we can nevertheless extricate some general properties of the diffusion process (26). Under these hypotheses, we expect that

$$j^{(1)}(X) + j^{(2)}(X) = g^2 O(\hbar \omega_L) + O(N^{-1}).$$

Consequently the temperature probability distribution tends to a stationary value peaked around the temperature value at which the drift (27) vanishes

$$T_S^5 \approx T_p^5 + \frac{g^2}{\Sigma V} O(\hbar \omega_L^2).$$
 (34)

We assume that the terms on the right hand side are of the same order, as it occurs in the simulations in section VI. The same line of reasoning suggests to capture the behavior of the bulk of the temperature distribution by means of the Ornstein-Uhlenbeck process obtained by setting

$$J(X) \approx \frac{\mathrm{d}J}{\mathrm{d}X}(T_S^2) (T_S^2 - X). \tag{35}$$

and

$$S(X) \approx S(T_S^2).$$
 (36)

From the Ornstein–Uhlenbeck approximation we can immediately estimate the average steady state temperature as $T_{\star} \approx T_{S}$ and the relaxation time to equilibrium as

$$\tau_S \approx \left(\frac{\mathrm{d}J}{\mathrm{d}X}(T_S^2)\right)^{-1}$$
(37)

Finally, neglecting completely thermal contributions to qubit-calorimeter energy exchanges lead to infer the relation

$$T_S \sim \left(T_p^5 + g^2 \frac{O(\hbar \omega_L^2)}{\sum V}\right)^{1/5} \tag{38}$$

between the peak of the equilibrium temperature distribution and the qubit-calorimeter coupling constant. If we suppose that (30) depends weakly on the temperature, (34) yields

$$\tau_S \approx \left(\frac{5\Sigma V}{2\gamma} T_S^3\right)^{-1}$$

$$\sim \left(\frac{5\Sigma V}{2\gamma} \left(T_p^5 + g^2 \frac{O(\hbar\omega_L^2)}{\Sigma V}\right)^{3/5}\right)^{-1}$$
(39)

VI. SIMULATIONS

In order to obtain quantitative predictions, we consider in (2) the driving potential

$$V_d(t) = \hbar \omega_q \left(e^{i\omega_L t} \sigma_+ + e^{-i\omega_L t} \sigma_- \right). \tag{40}$$

The advantage of this choice [36, 37] is that we can derive analytic expressions for the Floquet states $\phi_{i,n}$ and the quasi energies ϵ_i , i = 0, 1. The matrix elements (7) permit transitions corresponding to only six Lindblad operators [10, 13]

$$A_{0,1} = \frac{\sin \theta}{2} (|\phi_{1,0}(0)\rangle \langle \phi_{1,0}(0)| - |\phi_{0,0}(0)\rangle \langle \phi_{0,0}(0)|) (41a)$$

$$A_{1,1} = \sin^2 \frac{\theta}{2} |\phi_{1,0}(0)\rangle \langle \phi_{0,0}(0)|$$
 (41b)

$$A_{-1,1} = \cos^2 \frac{\theta}{2} |\phi_{1,0}(0)\rangle \langle \phi_{0,0}(0)| \tag{41c}$$

and their adjoint conjugates. In (41) we set

$$\cos \theta = \frac{\omega_q - \omega_L}{\nu} \tag{42}$$

with

$$\nu = \frac{|\epsilon_0 - \epsilon_1|}{\hbar} = \sqrt{(\omega_q - \omega_L)^2 + 4\kappa^2 \,\omega_q^2} \qquad (43)$$

The operators (41b), (41c) have the same effect on the qubit but describe respectively the transfer of $\hbar\omega_L$ and $-\hbar\omega_L$ amounts of energy from the drive to the calorimeter through the qubit. Inspection of (43) also evinces that at resonance

$$\omega_q = \omega_L$$

the condition securing the validity of the rotating wave approximation takes the particularly simple form [10]

$$\kappa \gg g^2$$
.

Hence, the use of the Floquet representation of the qubit dynamics is well justified when the qubit is strongly coupled to the drive.

We integrate numerically the qubit-calorimeter dynamics for parameter values as in [38, 39]. We take the level spacing of the qubit $\hbar\omega_q=k_{\rm B}\times 1{\rm K},$ the volume of the calorimeter $V=10^{-21}~{\rm m}^3$, $\Sigma=2\times 10^{-9}~{\rm WK}^{-5}{\rm m}^{-3}$ and the phonon temperature $T_p=0.1~{\rm K}.$ Further we take $\gamma=1500k_B/(1{\rm K})$ and the drive coupling constant $\kappa=0.05.$

At the beginning of the simulations the driven qubit and the calorimeter are in thermal equilibrium with the phonon bath. The qubit is in a thermal state at temperature T_p . From the thermal distribution we draw the initial Floquet state for the qubit.

We use the following algorithm for the numeric integration of the dynamics. We discretize time into steps of size $\mathrm{d}t = (100\omega_q)^{-1}$. and update the qubit state and temperature from time t to $t+\mathrm{d}t$ in three steps: (1) we compute the jump rates for the Poisson processes for the qubit state ψ and the temperature of the calorimeter T_e at time t, (2) we let a random number generator determine whether the qubit makes a jump or not, (3) we update the qubit state ψ and temperature T_e using equations (4) and (16). We repeat steps (1)-(3) for the duration of the qubit driving horizon.

We study the temperature behavior of the qubitcalorimeter system in two different regimes. We first look at a short time regime of $10 \times 2\pi/\omega_q$. In this regime the qubit only makes few jumps. Secondly, we look at the long term temperature behavior. After waiting sufficient time the temperature process converges towards a steady state.

Figure 2 shows distribution of the temperature after 10 periods of resonant driving. The temperature distributions are sharply peaked around values reachable via quantum jumps from the initial temperature T_p . On this time scale the dynamics is dominated by quantum jumps. Figure 2a shows how for low coupling the temperature only makes few jumps. As the coupling increases more jumps occur. The distribution shifts and becomes broader, see Figure 2c.

Figure 3 shows the first and second moment of the distribution of the temperature distributions like those shown in Figure 2 for different driving frequencies. As expected, the average temperature peaks around resonant frequency and is higher for stronger coupling between the qubit and calorimeter.

On timescales of the order 10^4 periods the qubit-temperature process exhibits convergence towards a steady state. Figure 4 illustrates this phenomenon. The (red) noisy line is a realisation of the qubit-temperature process. The smooth (blue) line is the evolution of the average temperature obtained from the analytic approx-

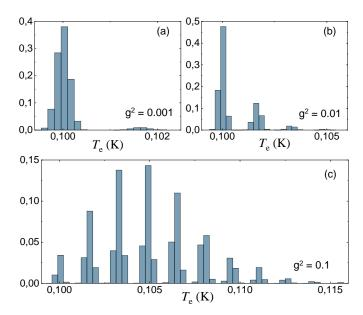


FIG. 2: Temperature distributions after 10 periods of resonant driving for different values of the qubit-calorimeter coupling g. The distributions are obtained from histograms over 2×10^5 realizations. The parameters used for the numerics are: $\hbar\omega_q=k_{\rm B}\times 1{\rm K},$ $V=10^{-21}~{\rm m}^3,~\Sigma=2\times 10^{-9}~{\rm WK}^{-5}{\rm m}^{-3},$ $\gamma=1500k_B/(1{\rm K}),$ driving coupling constant $\kappa=0.05$ and the phonon temperature $T_p=0.1~{\rm K}.$

imation, i.e. the evolution by the drift term of equation (26). Figure 5 shows the average value of the temperature process in the steady state versus the driving frequency, which we use as an estimate for T_S . The full line is an estimate of the same quantity as obtained by imposing the vanishing of the drift (27) and thus solving numerically the transcendental equation

$$J(X_S) = 0. (44)$$

We notice that for $T_e = 0$ the solution of this equation takes the form

$$T_{S}^{5} = T_{p}^{5} + \frac{g^{2}}{\sum V} \left(\hbar \omega_{L}^{2} \sin^{2}(\theta) + \frac{\hbar(\omega_{L} + \nu)^{3} \sin^{4}(\theta/2) + \hbar(\omega_{L} - \nu)^{3} \cos^{4}(\theta/2)}{(\omega_{L} + \nu) \sin^{4}(\theta/2) + (\omega_{L} - \nu) \cos^{4}(\theta/2)} \right) (45)$$

The long time behavior of the temperature is most interesting around the resonant frequency. For the rest of our numerical analysis we focus on resonant driving.

In Figure 6 we compare the value for T_S from equation (45) (full line) with the average steady state temperature obtained from direct numerical simulations (dots). We find good agreement with the g dependence predicted by (38). Furthermore, we compare the relaxation time prediction of the Ornstein-Uhlenbeck approximation with the numeric observation. The inserted plot in Figure 6

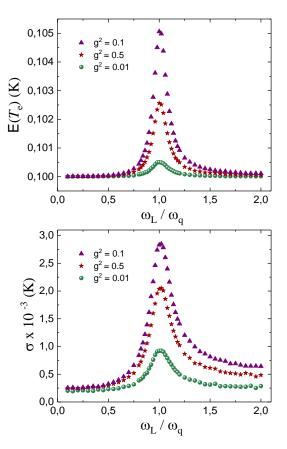


FIG. 3: The first moment (top) and the standard deviation (bottom) for the distribution of the temperature after $10\frac{2\pi}{\omega_q}$ duration of driving. Both the mean and standard deviation peak for resonant driving and higher coupling. The parameters used for the simulations are in the caption of Figure 2.

shows $\alpha = \tau_S^{-1}$, it demonstrates that the data are consistent with the g dependence predicted by (39) and (45).

In Figure 7 we plot the stationary value of the temperature for different values of the qubit-electron coupling g. We construct the histograms by sampling a single realization of the qubit-temperature process after convergence to the steady state. The full (red) line is the stationary solution of the Fokker–Planck equation (26). In Figure 7 we also report the values of the standard deviation and skewness as obtained from the numerics. In the stationary state the average value T_{\star} of the temperature is close to the temperature T_S specified by the solution of (44). The square root of the variance of the temperature process ranges from 0.004 K to 0.005 K.

Finally, Figure 8 shows a log-log plot of the power spectrum of the temperature process. We obtain the data by following the evolution of a single realization of the temperature process after it has reached the steady state. The spectrum exhibits a decay consistent with a fit equal to -2 of the slope. This is in agreement with the Ornstein–Uhlenbeck approximation (35), (36) of the drift and diffusion coefficients in the Fokker–Planck equation

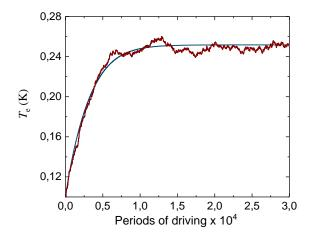


FIG. 4: The long time behaviour of the temperature, the noisy (red) line is a single realisation of the qubit-temperature process given by equations (4) and (12) for $g^2 = 1/100$. The smooth (blue) line is the evolution of the average temperature by the effective temperature process (26). The parameter values are the same as in Figure 2.

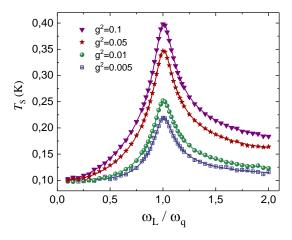


FIG. 5: Mean value of the temperature in the steady state. The data come from a single realization after it reached the steady state as shown in Figure 4. The full lines are the estimate of the stationary temperature obtained from the solution of (44). The parameter values are the same as in Figure 2.

(26). We find in such a case the expression of the power spectrum $\,$

$$\mathcal{S}(\omega) = \frac{S^2(T_S^2)\,\tau_S^2}{1 + \omega^2\,\tau_S^2}$$

where τ_S is the relaxation time of the process.

VII. CONCLUSION AND OUTLOOK

In summary, we present a theoretical model of calorimetric measurements in an integrated quantum circuit

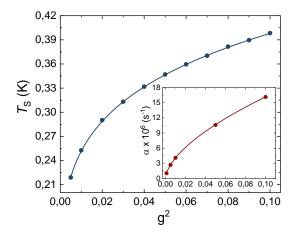


FIG. 6: The mean value of the temperature in the steady state for different values of g^2 at resonant driving. The (blue) dots give an estimate for the stationary temperature obtained from the simulations. The full (blue) line is the solution obtained from the analytic approximation, the g law from equation (45). (Inserted plot) The inverse of the relaxation time $\alpha = \tau_S^{-1}$. The (red) dots are obtained from the average of 10^3 realisations of the qubit-calorimeter process by fitting to the temperature curve. The full (red) line is the g law from equations (39) and (45). The parameters used for the simulations are in the caption of Figure 2.

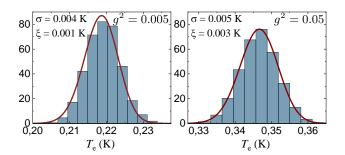


FIG. 7: Probability density functions for the qubit-temperature steady state for different values of the coupling g^2 . The (blue) histogram is generated from the numerical simulations. The full (red) line is the solution of equation (26). The values for the variance $\sigma = (\mathsf{E}[T_e(t) - \mathsf{E}(T_e(t))]^2)^{1/2} \text{ and the skewness}$ $\xi = (\mathsf{E}[T_e(t) - \mathsf{E}(T_e(t))]^3)/\sigma^3 \text{ obtained from the numerics are given in the figures. The parameters used for the simulations are in the caption of Figure 2.$

consisting of a superconducting qubit and a normal metal absorber element. The joint evolution of the population of the qubit state and the calorimeter temperature is governed by the Chapman–Kolmogorov master equation (18). Standard methods of asymptotic analysis reduce this equation to an effective Fokker–Planck equation for the probability distribution of the calorimeter temperature alone. In the asymptotic regime, we are able to

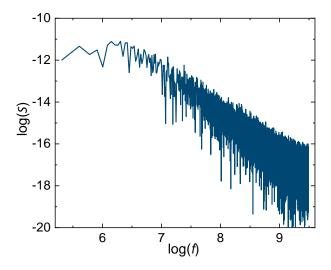


FIG. 8: Power spectrum, for $g^2 = \frac{10}{100}$. The spectrum decays with a ω^{-2} asymptotic law consistent with the Ornstein–Uhlenbeck approximation (35), (36)

make experimentally testable predictions about the dependence of statistical indicators of temperature fluctuations upon the qubit-calorimeter coupling constant.

The engineering of quantum integrated circuits of increasing tunability is in a phase of rapid development [40–42]. In particular, very recently [43] has shown the realizability of a quantum heat valve to observe tunable heat transport between mesoscopic heat reservoirs at different temperatures. The laboratory implementation is a resonator-qubit-resonator assembly in which the qubit is capacitively embedded between two superconducting transmission lines each terminated by a normal metal resistor elements acting as mesoscopic heat reservoirs at different temperatures. The study of the heat flow in the presence of resonator elements thus appears as a natural direction towards which extend to the ideas of the present work.

VIII. ACKNOWLEDGMENTS

We warmly thank Bayan Karimi for discussions and help with the graphics. We are also gratefully acknowledge discussions with Lara Ulčakar, Antti Kupiainen and Dmitry Golubev. The work of B. D. is supported by DOMAST. B. D. and P.M-G. also acknowledge support by the Centre of Excellence in Analysis and Dynamics of the Academy of Finland. The work of J. P. P. is funded through Academy of Finland grant 312057 and from the European Union's Horizon 2020 research and innovation programme under the European Research Council (ERC) programme (grant agreement 742559).

Appendix A: Time scales in the model

Let $H(t) = H(t + \mathsf{T}_p)$ be a T_p -periodic self-adjoint matrix acting on \mathbb{C}^d . Floquet theory see e.g. [13, 24–29, 36] links up solutions of the initial value problem

$$\begin{cases} \left(H(t) - i \hbar \partial_t \right) \psi(t) = 0 \\ \psi(0) = \bar{\psi} \end{cases}$$

with the spectral problem

$$\begin{cases} \left(H(t) - i \hbar \partial_t\right) \phi_{r,n}(t) = \epsilon_{r,n} \phi_{r,n}(t) \\ \phi_{r,n}(t + \mathsf{T}_{\mathrm{p}}) = \phi_{r,n}(t). \end{cases}$$

in the Hilbert space $\mathcal{H} = \mathbb{C}^d \times L^2[0, \mathsf{T}_p]$. Namely, if we denote by F the fundamental solution of (A1)

$$\psi(t) = \mathsf{F}(t,0)\bar{\psi}\,, \qquad \forall \, \psi \in \mathbb{C}^d$$
 (A1)

and by $\{\boldsymbol{e}_r\}_{r=1}^d$ the orthonormal basis (Floquet's states) in \mathbb{C}^d diagonalizing the monodromy matrix

$$\mathsf{F}(\mathsf{T}_{\mathrm{p}},0)\boldsymbol{e}_{r} = e^{-\frac{\imath \, \boldsymbol{e}_{r} \, \mathsf{T}_{\mathrm{p}}}{\hbar}} \, \boldsymbol{e}_{r} \tag{A2}$$

then, for r = 1, ..., d and $n \in \mathbb{Z}$ the identities

$$\phi_{r,n}(t) = e^{\frac{i}{\hbar} \left(\epsilon_r + \frac{2\pi n}{\mathsf{T}_p}\right)t} F_{t,0} \mathbf{e}_r \tag{A3a}$$

$$\epsilon_{r,n} = \epsilon_r + \frac{2\pi n}{\mathsf{T}_{\mathsf{D}}}$$
 (A3b)

solve the spectral problem (A1). The eigenvalues (A3b) are the quasi-energies, see eq. (6) in the main text. The eigenvectors (A3a) form a complete basis of \mathcal{H} . Setting the quantum number n to zero conventionally specifies the first Brillouin zone. Note also that

$$\phi_{r,n}(0) = \mathbf{e}_r \tag{A4}$$

for all r, n.

An immediate consequence of the completeness of the $\phi_{r,n}$'s is that any solution of (A1) admits the expression

$$\psi(t) = \sum_{r=1}^{d} \sum_{n \in \mathbb{Z}} \phi_{r,n}(t) e^{-\frac{i \epsilon_{r,n} t}{\hbar}} \langle \langle \phi_{r,n} | \bar{\psi} \rangle \rangle$$
 (A5)

In (A5) $\langle \langle \dots \rangle \rangle$ is the widely adopted physics notation for scalar product over \mathcal{H} i.e. for any $f, g \in \mathcal{H}$

$$\langle \langle \phi_{r,n} | \bar{\psi} \rangle \rangle \equiv \langle f, g \rangle_{\mathcal{H}} = \int_0^{\mathsf{T}_p} \frac{\mathrm{d}t}{\mathsf{T}_p} \langle f(t) | g(t) \rangle$$

whereas

$$\langle f(t) | g(t) \rangle = \langle f(t), g(t) \rangle_{\mathbb{C}^d}$$

is the usual Dirac's notation for the scalar product over \mathbb{C}^d . Finally, the insertion in (A1) of the completeness

relation in \mathbb{C}^d in terms of the Floquet basis $\{e_r\}_{r=1}^d$ combined with the definition (A3a) of eigenstates of the spectral problem in the first Brillouin zone yields the identity

$$\psi(t) = \sum_{r=1}^{d} \phi_{r,0}(t) e^{\frac{i \epsilon_{r,0} t}{\hbar}} \langle \boldsymbol{e}_r | \bar{\psi} \rangle$$

This is the so-called Floquet's representation of solutions of (A1). As the coefficients $\langle e_r | \bar{\psi} \rangle$ do not depend upon time, their absolute square value admits the interpretation of population probability of the Floquet state r. See [27–29] for details.

Appendix B: Qubit-Electron interaction

Let us consider the closed qubit-calorimeter dynamics. The Dirac's picture Hamiltonian is

$$\tilde{H}_{qe} = \mathsf{F}^{\dagger}(t,0) \, e^{\frac{i \, H_e \, t}{\hbar}} \, H_{qe} \, e^{-\frac{i \, H_e \, t}{\hbar}} \mathsf{F}(t,0) \tag{B1}$$

with F the flow (A1). The Hamiltonian is the sum of tensor products of operators independently acting on the Hilbert space of the qubit and of the electrons. The operator acting on the qubit Hilbert space always admits the representation

$$\mathsf{F}^{\dagger}(t,0)(\sigma_{+} + \sigma_{-})\mathsf{F}(t,0)$$

$$= \sum_{r,s=0}^{1} e^{i\frac{\epsilon_{r,0} - \epsilon_{s,0}}{\hbar}t} |\phi_{r,0}(0)\rangle \tilde{D}_{r,s}(t)\langle \phi_{s,0}(0)|$$

where

$$\tilde{D}_{r,s}(t) = \langle \phi_{r,0}(t) | \sigma_+ + \sigma_- | \phi_{s,0}(t) \rangle$$

The completeness for any t in \mathbb{C}^2 of the Floquet basis immediately implies

$$\tilde{D}_{0,0}(t) = -\tilde{D}_{1,1}(t)$$

Furthermore, $\tilde{D}_{r,s}(t)$ is a $2\pi/\omega_L$ periodic function the Fourier series whereof is amenable to the form

$$\tilde{D}_{r,s}(t) = \sum_{n \in \mathbb{Z}} e^{i \omega_L \, n \, t} D_{r,s,n} \tag{B2}$$

with $D_{r,n,s}$ defined by (7). The advantage of the Floquet representation is to couch the time dependence of the Dirac picture Hamiltonian into the form of a sum over purely oscillating exponentials as in the case of bipartite isolated systems.

In the weak coupling scaling limit, at leading order we consider transition occurring for non-vanishing matrix elements of (B1) satisfying the resonance condition

$$\eta_k - \eta_l = \epsilon_{r,0} - \epsilon_{s,0} + n \hbar \omega_L$$

where η_k , η_l are energy levels of the free electron Hamiltonian. These considerations [10] fix the form of the Lindblad operators (5).

Finally, to explain the Bose–Einstein distribution appearing in (11), we observe that the emission of $\hbar\omega$ energy from the qubit to the calorimeter occurs with rate

$$\mathcal{R}(\omega) \propto \frac{g^2}{N^2} \sum_{i,j} f_{T_e}(\eta_i) \left(1 - f_{T_e}(\eta_j)\right) \frac{\sin\left(\frac{\eta_i - \eta_j - \hbar\omega}{\hbar}t\right)}{\eta_i - \eta_j - \hbar\omega}$$
(B3)

where t is the duration of the interaction, η_i denotes the i-th electron energy level and

$$f_{T_e}(\eta) = \frac{1}{e^{(\eta - \mu)/(k_B T_e)} + 1}.$$
 (B4)

is the Fermi–Dirac distribution at temperature T_e . In the large N limit, we approximate the double sum over the electron energy levels with a double integral. The integrand is then amenable to further simplifications. The weak coupling scaling limit yields

$$\frac{\sin\left(\frac{\eta_i - \eta_j - \hbar\omega}{\hbar}t\right)}{\eta_i - \eta_j - \hbar\omega} \xrightarrow{t\uparrow\infty} \hbar \pi \,\delta\left(\eta_i - \eta_j - \hbar\omega\right)$$

Moreover, the low temperature limit permits to set the energy density of states to a constant value in the region where the integrand is sensibly different from zero [44]. Finally we can extend the range of integration to the full real axis. The upshot is

$$\mathcal{R}(\omega) \propto g^2 \int_{\mathbb{R}} dE \, f_{T_e}(E) \bigg(1 - f_{T_e}(E - \hbar \, \omega) \bigg)$$

We avail us of the identity

$$f_{T_e}(E)\left(1 - f_{T_e}(E - \hbar\omega)\right)$$

$$= \frac{e^{\hbar\omega/(K_B T_e)}}{e^{\hbar\omega/(K_B T_e)} - 1} \left(f_{T_e}(E - \hbar\omega) - f_{T_e}(E)\right)$$
(B5)

to couch the integral into the form

$$\mathcal{R}(\omega) \approx \frac{g^2 e^{\hbar \omega / (k_B T_e)}}{e^{\hbar \omega / (k_B T_e)} - 1} \int_{\mathbb{R}} dE \left(f(E - \hbar \omega) - f(E) \right)$$
(B6)

and upon noticing that

$$\frac{\mathrm{d}\mathcal{R}}{\mathrm{d}\omega}(\omega) \approx -\frac{g^2 \, e^{\hbar\omega/(k_B T_e)}}{e^{\hbar\omega/(k_B T_e)} - 1} \, \int_{\mathbb{R}} \mathrm{d}E \, \frac{1}{\hbar} \frac{\mathrm{d}}{\mathrm{d}E} f(E - \hbar \, \omega)$$

we finally get into

$$\mathcal{R}(\omega) \approx \frac{g^2 \, \hbar \, \omega \, e^{\hbar \omega / (k_B T_e)}}{e^{\hbar \omega / (k_B T_e)} - 1}$$

Appendix C: Electron-Phonon interaction

For reader convenience, we summarize here the calculation of the first two moments of the energy flux between the phonon and the electron reservoirs. We perform the calculation under the following hypotheses [15]

i The electron gas

$$H_e = \sum_k \eta_k \, c_k^{\dagger} \, c_k$$

is initially at equilibrium at a uniform temperature $T_e \ll T_F$ with T_F the Fermi temperature. The energy of an electron having wave-number k is

$$\eta_k = \frac{\hbar k^2}{2 m}, \qquad k = \|\mathbf{k}\|$$

ii The phonon gas

$$H_p = \sum_k \hbar \, \omega_k \, b_k^{\dagger} \, b_k$$

is initially at equilibrium with an uniform temperature $T_p \ll T_D$ with T_D the Debye temperature [32]. In this temperature limit, phonons obey a linear dispersion relation

$$\omega_k = v_s k$$

 v_s the speed of sound and $k = ||\mathbf{k}||$ for \mathbf{k} the phonon wavelength.

iii The interaction between the phonons and the electrons in the material is given by

$$H_{ep} = \kappa \sum_{\mathbf{k},\mathbf{q}} \omega_q^{1/2} \left(c_{\mathbf{k}}^{\dagger} c_{\mathbf{k}-\mathbf{q}} b_{\mathbf{q}} + c_{\mathbf{k}}^{\dagger} c_{\mathbf{k}-\mathbf{q}} b_{\mathbf{q}}^{\dagger} \right)$$
 (C1)

The sum in (C1) ranges over energies sufficiently close to the Fermi surface.

- iv Scattering processes with out-coming phonons with wave numbers in a different Brillouin zone than incoming ones, are negligible (no "umklapp" [32]).
- v The dimensions of the metal are much longer than the average phonon wavelength. This means that sums over wave numbers can be replaced by integrals over approximately constant density of states D for phonons and N for electrons.

Following [16] we evaluate the average heat current in terms of the current operator \mathfrak{J} defined by

$$J = \frac{\mathrm{d}}{\mathrm{d}t} \operatorname{Tr} \left(\frac{H_e - H_p}{2} \, \boldsymbol{\rho}_t \right) \equiv \operatorname{Tr}(\mathfrak{J} \, \boldsymbol{\rho}_t) \tag{C2}$$

Here ρ_t is the state operator of the phonon-electron system in Schrödinger's picture. The Liouville-von Neumann equation yields

$$\mathfrak{J} = -\frac{\imath \kappa}{2 \, \hbar} \sum_{k, \mathbf{q}} \omega_{\mathbf{q}}^{1/2} \, \Omega_{k, \mathbf{q}} \left(a_{\mathbf{k}}^{\dagger} \, a_{\mathbf{k} - \mathbf{q}} \, c_{\mathbf{q}} - a_{\mathbf{k} - \mathbf{q}}^{\dagger} \, a_{\mathbf{k}} \, c_{\mathbf{q}}^{\dagger} \right)$$

with $\Omega_{k,q} = \omega_q + \eta_k - \eta_{\|\mathbf{k} - \mathbf{q}\|}$. Turning to Dirac's picture and writing $\tilde{\mathfrak{J}}$ for heat current in said picture, within

leading order accuracy in the weak coupling limit [10] the average heat current

$$J = i \operatorname{Tr} \int_0^t \mathrm{d}s [\tilde{H}_{pe}(s), \tilde{\mathfrak{J}}(t)] \rho_0 + \text{h.o.t.}$$

is amenable [14, 15] to the difference $J = J_a - J_e$ of two terms physically corresponding to the absorption and the emission of one phonon by the electron gas. Under the aforementioned hypotheses **i-v**, the absorption term is [15]

$$J_a = C \int d^3q \, n_{T_p}(\omega_q) \left(n_{T_e}(\omega_q) + 1 \right) \hbar^2 \omega_q^2 \, I(\omega_q) (C3)$$

whilst emission is

$$J_e = C \int d^3q \left(n_{T_p}(\omega_q) + 1 \right) n_{T_e}(\omega_q) \, \hbar^2 \omega_q^2 \, I(\omega_q) (C4)$$

with

$$I(\omega_q) = \int d^3k \Big(f_{T_e}(\eta_{k-q}) - f_{T_e}(\eta_k) \Big) \, \delta(\eta_k - \eta_{\parallel \mathbf{k} - \mathbf{q} \parallel} - \hbar \omega_q) (C5)$$

In writing (C3), (C4) we defined $C = 2 \pi D N \kappa^2 \hbar^{-1}$ and we took advantage of the explicit form of the Fermi–Dirac (B4) and Bose–Einstein distributions

$$n_{T_p}(\omega_q) = \frac{1}{e^{\hbar \omega_q / (k_B T_p)} - 1}$$

and of the identity (B5). We also exploited the fact that the Dirac delta in (C5) fixes the difference $\eta_{\parallel \boldsymbol{k} - \boldsymbol{q} \parallel} - \eta_k = \omega_q$ to a \boldsymbol{k} independent value. The integral (C5) is most conveniently evaluated in polar coordinates

$$I(\omega_q) = 2\pi \int_0^\infty dk \, k^2 \int_{-1}^1 dz \, \iota(k, z; \omega_q) \, \delta\left(\hbar \, \omega_q + \frac{\omega_q \, k \, z}{m \, v_s} - \eta_q\right)$$

where z is the angle between k and q, and

$$\iota(k, z; \omega_q) = f_{T_e} \left(\eta_k + \eta_q - \frac{\omega_q k z}{m v_s} \right) - f_{T_e}(\eta_k)$$

Upon evaluating the integral over z we find

$$\begin{split} I(\omega_q) &= \\ \frac{2 \pi m^2 v_s}{\hbar^4 \omega_q} \int_{E_{min}}^{+\infty} \mathrm{d}E \left(f_{T_e}(E - \hbar \omega_q) - f_{T_e}(E) \right) \end{split}$$

having set $E = \frac{\hbar^2 |k|^2}{2m}$ and

$$E_{min} = \frac{\hbar^2}{2m} \left(\frac{\omega_q}{2 v_s} + \frac{v_s m}{\hbar} \right)^2$$

The remaining integrand is peaked around μ . Under our working hypotheses (see [14, 15]), the chemical potential satisfies $\mu \gg \frac{\hbar^2}{2m} (\frac{q}{2} + \frac{v_s m}{\hbar})^2$ allowing us to write

$$I(\omega_q) \approx \frac{2 \pi m^2 v_s}{\hbar^4 \omega_q} \int_{-\infty}^{+\infty} dE \left(f_{T_e}(E - \hbar \omega_q) - f_{T_e}(E) \right)$$

whence

$$I(\omega_q) pprox rac{2 \pi m^2 v_s}{\hbar^3}$$

We thus get into

$$J = J_a - J_e = \frac{2\pi m^2 C v_s}{\hbar^3} \int d^3 q \left(n_{T_p}(\omega_q) - n_{T_e}(\omega_q) \right) \omega_q^2 \quad (C6)$$

The remaining integral is the proportional to the difference between two averages with respect to the Bose–Einstein distribution. It can be evaluated by standard techniques see e.g. [32]. The final result is

$$J = \Sigma V \left(T_p^5 - T_e^5 \right) \tag{C7}$$

where V is the volume of the metal and [16]

$$\Sigma = \frac{12 \,\kappa^2 \,\zeta(5) \,m \,k_{\rm B}^5}{\pi \,k_{\rm F} \,v_{\rm s}^2 \,\hbar^6} \tag{C8}$$

with ζ the Riemann zeta functions an k_F the Fermi momentum. The definition of Σ hinges upon setting $D = V/(2\pi)^3$ for the phonon density of states

The evaluation of current correlation function

$$C_t = \operatorname{Tr} U_t^{\dagger} \mathfrak{J} U_t \mathfrak{J} \boldsymbol{\rho}_0$$

with

$$U_t = \exp\left(-i\frac{H_e + H_p + H_{pe}}{\hbar}t\right)$$

proceeds along the same lines as above. We refer to [16] for details. Within leading accuracy and at $T_e = T_p$ we get into

$$\int_{-\infty}^{\infty} dt \, \mathcal{C}_t = 10 \,\Sigma \, V \, k_B \, T_p^6. \tag{C9}$$

We use this result to weight Brownian fluctuations in the temperature process.

Appendix D: Master equation

In this Appendix we derive the master equation (18). We start by writing the probability (17) in the form

$$P_r(X,t) = \mathsf{E}\Big(|\langle e_r | \psi(t) \rangle|^2 \delta(\xi(t) - X)\Big) \tag{D1}$$

where $\mathsf{E}(.)$ is the average and $e_r = \phi_{r,0}(0)$. We find the master equation by evaluating

$$dP_r(X,t) = \mathsf{E} d\Big(|\langle e_r | \psi(t) \rangle|^2 \delta(\xi(t) - X)\Big) \tag{D2}$$

Let us call $f(\psi_t, \psi_t^*, \xi) = |\langle e_r | \psi \rangle|^2 \delta(\xi - X)$. The differential of f is

$$\begin{split} \mathrm{d}f(\psi,\psi^*,\xi) &\equiv \\ f(\psi + \mathrm{d}\psi,\psi^* + \mathrm{d}\psi^*,\xi + \mathrm{d}\xi) - f(\psi,\psi^*,\xi) &= \\ \sum_{p=1}^{\infty} \frac{(\mathrm{d}\xi)^{k_1} (\mathrm{d}\psi^*)^{k_2} (\mathrm{d}\psi)^{k_3}}{k_1! k_2! k_3!} \partial_{\xi}^{k_1} \partial_{\psi^*}^{k_2} \partial_{\psi}^{k_3} f(\psi,\psi^*,\xi) \\ p &= k_1 + k_2 + k_3 \end{split}$$

We then use (4) and (16) to express the differentials $\mathrm{d}\psi$, $\mathrm{d}\psi^*$ and $\mathrm{d}\xi$, in terms of the time differential $\mathrm{d}t$ and the increments $\mathrm{d}w$ and $\mathrm{d}\nu$ of Wiener and Poisson processes. The rules of stochastic calculus, see e.g. [45], impose $\mathrm{d}w^2(t) = t$, $\mathrm{d}w(t)\,\mathrm{d}\nu_{r,n}(t) = 0$ and $\mathrm{d}\nu_{r,n}(t)\,\mathrm{d}\nu_{r',n'}(t) = \delta_{r,r'}\delta_{n,n'}\,\mathrm{d}\nu_{r,n}(t)$. We thus get into the Itô-Poisson stochastic differential

$$df(\psi, \psi^*, \xi) = \mathcal{L}_{\xi}^{\dagger} f(\psi, \psi^*, \xi) dt + \frac{\sqrt{10\Sigma V k_B} T_p^3}{\gamma} \partial_{\xi} f(\psi, \psi^*, \xi) dw(t) - \frac{\imath}{\hbar} \Big(G(\psi) \partial_{\psi} - G^*(\psi) \partial_{\psi^*} \Big) f(\psi, \psi^*, \xi) dt + d_{jump} f(\psi, \psi^*, \xi)$$
(D3)

 \mathcal{L}^{\dagger} is the $\mathbb{L}^{(2)}$ adjoint of (19) with respect to the Lebesgue measure

$$\mathcal{L}_{\xi}^{\dagger} f = \frac{\sum V}{N \gamma} (T_p^5 - \xi^{5/2}) \partial_{\xi} f + \frac{10 \sum V k_B T_p^6}{2 N^2 \gamma^2} \partial_{\xi}^2 f$$

Furthermore we can couch

$$-\frac{i}{\hbar} \left(G(\psi) \partial_{\psi} - G^{*}(\psi) \partial_{\psi^{*}} \right) |\langle \mathbf{e}_{r} | \psi \rangle|^{2} \delta(\xi - X) =$$

$$\sum_{\substack{|s| \leq 1 \\ |n| \leq \mathcal{N}}} \Gamma(\omega_{s,n}, \xi) ||A_{s,n} \psi||^{2} |\langle \mathbf{e}_{r} | \psi \rangle|^{2} \delta(\xi - X)$$

$$-\sum_{\substack{|s| \leq 1 \\ |n| \leq \mathcal{N}}} \Gamma(\omega_{s,n}, \xi) \operatorname{Re} \langle \mathbf{e}_{r} | A_{s,n}^{\dagger} A_{s,n} | \psi \rangle \langle \psi | \mathbf{e}_{r} \rangle \delta(\xi - X)$$

into the form

$$-i \hbar \Big(G(\psi) \partial_{\psi} - G^{*}(\psi) \partial_{\psi^{*}} \Big) \| \langle \mathbf{e}_{r} | \psi \rangle \|^{2} \delta(\xi - X) =$$

$$\sum_{\substack{|s| \leq 1 \\ |n| \leq \mathcal{N}}} \Gamma(\omega_{s,n}, \xi) \| A_{s,n} \psi \|^{2} \langle \mathbf{e}_{r} | \psi \rangle |^{2} \delta(\xi - X) \, \mathrm{d}t$$

$$- \sum_{\substack{r' = 0, 1 \\ |n| \leq \mathcal{N}}} \mathcal{G}_{r',r,n}(\xi) \, \langle \mathbf{e}_{r} | \psi \rangle |^{2} \delta(\xi - X) \, \mathrm{d}t \qquad (D4)$$

having used (5), (7) to derive

$$\begin{split} & \sum_{|s| \le 1} \Gamma(\omega_{s,n}, \xi) \operatorname{Re}(\langle \boldsymbol{e}_r | A_{s,n}^{\dagger} A_{s,n} | \psi \rangle \langle \psi, \boldsymbol{e}_r \rangle) \\ & = \Gamma(\omega_{0,n}, \xi) |D_{1,1,n}|^2 \langle \boldsymbol{e}_r | \psi \rangle \\ & + \Big(\delta_{r,0} \Gamma(\omega_{1,n}, \xi) |D_{1,0,n}|^2 + \delta_{r,1} \Gamma(\omega_{-1,n}, \xi) |D_{0,1,n}|^2 \Big) \langle \boldsymbol{e}_r | \psi \rangle \end{split}$$

and the definition (21) for $\mathcal{G}_{r',r,n}(\xi)$. The last term on the right hand side of (D3) is purely due to jumps

$$d_{jump}f(\psi, \psi^*, \xi) = -\sum_{\substack{s=-1\\|n| \le \mathcal{N}}}^{1} d\nu_{s,n} f(\psi, \psi^*, \xi)$$
$$+ \sum_{\substack{|s| \le 1\\|n| \le \mathcal{N}}} d\nu_{s,n} f\left(\frac{(A_{s,n}\psi)}{\|A_{s,n}\psi\|}, \frac{(A_{s,n}\psi)^*}{\|A_{s,n}\psi\|}, \xi + \frac{\hbar\omega}{N\gamma}\right)$$

or more explicitly

$$d_{jump} f(\psi, \psi^*, \xi) =$$

$$- \sum_{\substack{s=-1\\|n| \le \mathcal{N}}}^{1} d\nu_{s,n} \langle e_r | \psi \rangle |^2 \delta(\xi - X) dt$$

$$+ \sum_{\substack{s=-1\\|n| \le \mathcal{N}}}^{1} d\nu_{s,n} \frac{|\langle e_r | A_{s,n} | \psi \rangle |^2}{\|A_{s,n} \psi\|^2} \delta\left(\xi + \frac{\hbar \omega_{s,n}}{N \gamma} - X\right) (D5)$$

Taking the expectation value of (D3) brings about several simplifications. To start with, the term proportional to the increment of the Wiener vanishes owing to the Itô prescription [45] whereas the identity

$$\mathsf{E}\Big(|\langle \boldsymbol{e}_r|\psi_t\rangle|^2\mathcal{L}_{\xi}\delta(\xi-X)\Big) = \mathcal{L}_X P_r(X,t)$$

holds in consequence of the properties of the Dirac- δ distribution. By (10), the expectation value of (D5) yields

$$\begin{split} & \mathsf{E}\Big(\mathrm{d}_{jump}f(\psi,\psi^*,\xi)\Big) = \\ & - \sum_{\substack{s=-1\\|n| \leq \mathcal{N}}}^1 \mathsf{E}\Big(\Gamma(\omega_{s,n},\xi)\,\|A_{s,n}\psi\|^2 \langle e_r|\psi\rangle|^2 \delta(\xi-X)\Big)\,\mathrm{d}t \\ & + \sum_{\substack{r'=0,1\\|n| \leq \mathcal{N}}}^{} \mathsf{E}\left(\mathcal{G}_{r,r',n}(\xi)\,\langle e_{r'}|\psi\rangle|^2 \delta\left(\xi + \frac{\hbar\,\omega_{r-r',n}}{N\,\gamma} - X\right)\right)\mathrm{d}t \end{split}$$

having also used (5) to evaluate

$$\begin{aligned} &|\langle e_r | A_{s,n} | \psi \rangle|^2 = \delta_{s,0} |D_{1,1,n}|^2 \, |\langle e_r | \psi \rangle|^2 \\ &+ (\delta_{s,1} \delta_{r,1} + \delta_{s,-1} \delta_{r,0}) |D_{r,r-s,n}|^2 |\langle e_{r-s} | \psi \rangle|^2 \end{aligned}$$

and the definition (21) of the rates of the master equation. If we contrast this last result with (D4) we notice that the first term on the right hand side of both expression mutually cancel. Gathering all non vanishing contributions, and recalling the definitions (20), (21) we obtain

$$\frac{\mathrm{d}}{\mathrm{d}t} P_r(X,t) = \mathcal{L}_X P_r(X,t)
+ \sum_{\substack{r'=0,1\\|n|\leq \mathcal{N}}} \mathcal{G}_{r,r',n} \left(X - \frac{\hbar \,\omega_{r-r',n}}{N \,\gamma} \right) P_{r'} \left(X - \frac{\hbar \,\omega_{r-r',n}}{N \,\gamma}, t \right)
- \sum_{\substack{r'=0,1\\|n|<\mathcal{N}}} \mathcal{G}_{r',r,n}(X) P_r(X,t)$$
(D6)

which is (18).

Appendix E: Temperature process

We analyze here the perturbative solution of (23) up to order $O(\varepsilon^2)$.

a. Order ε^0 The lowest order satisfies

$$\sum_{s=0}^{1} \left(\mathbb{G}_{r,s}^{(0)}(X) Q_s(X) - \mathbb{G}_{s,r}^{(0)}(X) Q_r(X) \right) = 0 \text{ (E1a)}$$

$$Q_0(X) + Q_1(X) = 1$$
(E1b)

It is helpful to represent the condition (E1a) in the matrix form

$$\mathbb{M}(X)\boldsymbol{Q}(X) = 0$$

where M is the two dimensional matrix

$$\mathbf{M}(X) = \begin{bmatrix} -\mathbf{G}_{1,0}^{(0)}(X) & \mathbf{G}_{0,1}^{(0)}(X) \\ \mathbf{G}_{1,0}^{(0)}(X) & -\mathbf{G}_{0,1}^{(0)}(X) \end{bmatrix}$$
(E2)

As required by probability conservation, columns of (E2) add up to zero. The solution of (E1a) is the thermal state for the qubit at temperature $T = \sqrt{X}$

$$Q_r(X) = \frac{\mathbb{G}_{r,1-r}^{(0)}(X)}{\mathbb{G}_{1,0}^{(0)}(X) + \mathbb{G}_{0,1}^{(0)}(X)} \qquad r = 0, 1$$
 (E3)

which in vector notation is (24).

b. Order ε The first order correction solves

$$\sum_{s=0}^{1} \mathbb{M}_{rs}(X) \bar{P}_{s}^{(1)}(X,t) = -\dot{F}^{(0)}(X,t) Q_{r}(X)$$

$$+ \sum_{s=0}^{1} \left(\mathcal{L}_{X}^{(1)} \delta_{rs} + \partial_{X} \mathbb{G}_{rs}^{(1)}(X) \right) Q_{s}(X) F^{(0)}(X,t) \quad (E4)$$

By Fredholm's alternative [17], linear non-homogeneous equations of generated by an Hilbert's expansion are solvable if the non-homogeneous term is orthogonal to the kernel of the adjoint \mathbb{M}^{\dagger} of the leading order linear operator \mathbb{M} [17].

The spectral analysis of M shows that the dual zero mode equation

$$\mathbf{M}^{\dagger} \mathbf{Z} = 0$$

yields (29). We choose the normalization of \boldsymbol{Z} such that (E1b) can be re-written as the scalar product

$$\langle \mathbf{Z} | \mathbf{Q} \rangle \equiv \sum_{r=0}^{1} Z_r Q_r(X) = 1$$
 (E5)

The quantity λ introduced in (31) is the non vanishing eigenvalue of M, M[†]. The corresponding left eigenvector is

$$\mathbb{M}^{\dagger}(X)\mathbf{Q}^{\perp}(X) = \lambda(X)\mathbf{Q}^{\perp}(X) \tag{E6a}$$

$$\boldsymbol{Q}^{\perp}(X) = \frac{1}{\lambda(X)} \begin{bmatrix} \mathbf{G}_{1,0}^{(0)} \\ -\mathbf{G}_{0,1}^{(0)} \end{bmatrix} = \mathbb{J}\boldsymbol{Q}$$
 (E6b)

with \mathbb{J} defined by (32), so that

$$\sum_{r=0}^{1} Q_r^{\perp}(X)Q_r(X) = \langle \mathbb{J} \mathbf{Q} | \mathbf{Q} \rangle = 0$$

as J is real antisymmetric. The right eigenvector is

$$\mathbb{M}(X)\boldsymbol{V}(X) = \lambda(X)\boldsymbol{V}(X) \tag{E7a}$$

$$V(X) = \begin{bmatrix} -1\\1 \end{bmatrix} = \mathbb{J} Z$$
 (E7b)

normalized so that

$$\sum_{r=0}^{1} Q_r^{\perp}(X) V_r(X) = 1$$

Finally we notice that for any X we can write the completeness relation in \mathbb{C}^2 of left and right eigenvectors of \mathbb{M} as

$$1 = |\mathbf{Q}\rangle\langle\mathbf{Z}| + |\mathbf{V}\rangle\langle\mathbf{Q}^{\perp}| \tag{E8}$$

Projecting (E4) onto the zero mode (29), yields the solvability condition

$$\dot{F}^{(0)}(X,t) = \mathcal{L}_X^{(1)} F^{(0)}(X,t) + \partial_X \jmath^{(1)}(X) F^{(0)}(X,t)$$
 (E9)

with $j^{(1)}$ respectively defined by (25) and (30a). This equation determines $F^{(0)}$. From the probabilistic point of view $F^{(0)}$ is within leading order approximation the probability density for the squared temperature X. From the geometric slant, $F^{(0)}$ is, within the same accuracy, the coordinate in the Q, V basis of the solution of (23):

$$F^{(0)} = \langle \boldsymbol{Z} | \boldsymbol{P}^{(0)} \rangle$$

The projection of (E4) onto (E6b) yields

$$\lambda \sum_{r=0}^{1} Q_{r}^{\perp} \bar{P}_{r}^{(1)} = \sum_{r,s=0}^{1} Q_{r}^{\perp} (\mathcal{L}_{X}^{(1)} \delta_{rs} + \partial_{X} \mathbb{G}_{rs}^{(1)}) Q_{s} F^{(0)}$$

This equation yields the component along V of

$$\bar{\mathbf{P}}^{(1)} = F^{(1)} \mathbf{Q} + F_V^{(1)} \mathbf{V}$$

where

$$F^{(1)} = \langle \boldsymbol{Z} | \boldsymbol{P}^{(1)} \rangle = \bar{P}_0^{(1)}(X, t) + \bar{P}_1^{(1)}(X, t)$$

$$F_V^{(1)} = \frac{\langle \boldsymbol{Q}^{\perp} | \boldsymbol{P}^{(1)} \rangle}{\lambda}$$

$$= \frac{1}{\lambda} \left\langle \boldsymbol{Q}^{\perp} | (\mathcal{L}_X^{(1)} \boldsymbol{Q}) F^{(0)} + \partial_X (\mathbb{G}^{(1)} \boldsymbol{Q} F^{(0)}) \right\rangle$$

c. Order ε^2 The second order equation is

$$\begin{split} &\sum_{s=0}^{1} \mathbb{M}_{rs} \bar{P}_{s}^{(2)} = -\partial_{t} \bar{P}_{r}^{(1)} + \mathcal{L}_{X}^{(1)} \bar{P}_{r}^{(1)} \\ &+ \sum_{s=0}^{1} \partial_{X} (\mathbb{G}_{rs}^{(1)} P_{s}^{(1)}) + \mathcal{L}_{X}^{(2)} Q_{r} F^{(0)} + \sum_{s=0}^{1} \partial_{X} (\mathbb{G}_{rs}^{(2)} Q_{s} F^{(0)}) \end{split}$$

The solvability condition is

$$\partial_t F^{(1)} = \mathcal{L}_X^{(1)} F^{(1)} + \mathcal{L}_X^{(2)} F^{(0)}$$

$$+ \sum_{r,s=0}^1 \left(\partial_X \mathbb{G}_{rs}^{(1)} P_s^{(1)} + \frac{1}{2} \partial_X^2 \mathbb{G}_{rs}^{(2)} Q_s F^{(0)} \right)$$

or equivalently in the scalar product notation

$$\partial_{t}F^{(1)} = \mathcal{L}_{X}^{(1)}F^{(1)} + \mathcal{L}_{X}^{(2)}F^{(0)} + \partial_{X}\langle \mathbf{Z}|\mathbb{G}^{(1)}\mathbf{Q}\rangle F^{(1)}$$

$$+ \partial_{X}\frac{\langle \mathbf{Z}|\mathbb{G}^{(1)}\mathbf{V}\rangle\langle \mathbf{Q}^{\perp}|(\mathcal{L}_{X}^{(1)}\mathbf{Q})\rangle}{\lambda} F^{(0)}$$

$$+ \partial_{X}\frac{\langle \mathbf{Z}|\mathbb{G}^{(1)}\mathbf{V}\rangle\langle \mathbf{Q}^{\perp}|\partial_{X}(\mathbb{G}^{(1)}\mathbf{Q}F^{(0)})\rangle}{\lambda}$$

$$+ \frac{1}{2}\partial_{X}^{2}\langle \mathbf{Z}|\mathbb{G}^{(2)}\mathbf{Q}\rangle F^{(0)}$$
(E11)

We get into

$$\partial_t F^{(1)} = \mathcal{L}_X^{(1)} F^{(1)} + \mathcal{L}_X^{(2)} F^{(0)}$$
$$-\partial_X \left(\sum_{i=1}^2 j^{(i)} F^{(i)} \right) + \frac{1}{2} \partial_X^2 \left(S F^{(0)} \right)$$
(E12)

where $j^{(1)}$ and $j^{(2)}$ are respectively specified by (30a), (30b) and the diffusion coefficient S is defined by equation (33) in the main text.

- d. Order $O(\varepsilon^2)$ accuracy approximation Let us now define $F(X,t) = F_0(X,t) + \varepsilon F_1(X,t)$ then summing equations (E9) and ε times (E12) reconstruct within $O(\varepsilon)$ accuracy the Fokker-Planck equation (26).
- e. Positivity of the diffusion coefficient By construction the matrix $\mathbb{G}^{(2)}$ has positive components. Hence

$$\Delta^{(1)}(X) > 0$$

because it is the sum of positive addends. To prove that

$$\Delta^{(2)}(X) > 0$$

we observe that the two dimensional matrix \mathbb{G}_1 has the form

$$\mathbb{G}^{(1)} = \begin{bmatrix} m_1 & m_2 \\ -m_3 & m_1 \end{bmatrix}$$

for $m_i \geq 0$ and i = 1, 2, 3. Hence

$$\Delta^{(2)}(X) = 2 \frac{\langle \boldsymbol{Z} | \mathbb{G}^{(1)} \mathbb{J} \boldsymbol{Z} \rangle \langle \boldsymbol{Q}^{\perp} | \mathbb{G}^{(1)} \mathbb{J}^{-1} \boldsymbol{Q}^{\perp} \rangle}{\lambda}$$
$$= 2 \frac{(\sum_{r=0}^{1} Z_r^2 m_r) (\sum_{s=0}^{1} (Q_s^{\perp})^2 m_s)}{|\lambda|} \ge 0$$

- [1] J. P. Pekola, P. Solinas, A. Shnirman, and D. V. Averin, New Journal of Physics 15, 115006 (2013),
- arXiv:1212.5808 [cond-mat.stat-mech].
- [2] M. Büttiker, Physical Review B **36**, 3548 (1987).

- [3] V. Bouchiat, D. Vion, P. Joyez, D. Esteve, and M. H. Devoret, Physica Scripta T76, 165 (1998).
- [4] D. R. Schmidt, C. S. Yung, and A. N. Cleland, Applied Physics Letters 83, 1002 (2003).
- [5] S. Gasparinetti, K. L. Viisanen, O.-P. Saira, T. Faivre, M. Arzeo, M. Meschke, and J. P. Pekola, Physical Review Applied 3, 014007 (2015), arXiv:1405.7568 [condmat.mes-hall].
- [6] K. L. Viisanen, S. Suomela, S. Gasparinetti, O.-P. Saira, J. Ankerhold, and J. P. Pekola, New Journal of Physics 17, 055014 (2015), arXiv:1412.7322 [cond-mat.stat-mech].
- [7] A. Kupiainen, P. Muratore-Ginanneschi, J. Pekola, and K. Schwieger, Physical Review E 94, 062127 (2016), arXiv:1606.02984 [quant-ph].
- [8] J. Dalibard, Y. Castin, and K. Mölmer, Physical Review Letters 68, 580 (1992).
- [9] H. Carmichael, An open systems approach to quantum optics: lectures presented at the Universit libre de Bruxelles, October 28 to November 4, 1991, Lecture Notes in Physics (Springer, 1993).
- [10] H.-P. Breuer and F. Petruccione, The Theory of Open Quantum Systems, reprint ed. (Oxford University Press, 2002) pp. XXII, 636.
- [11] T. L. van den Berg, F. Brange, and P. Samuelsson, New Journal of Physics 17, 075012 (2015), arXiv:1506.05674 [cond-mat.mes-hall].
- [12] E. Marinari and G. Parisi, Europhysics Letters 19, 451 (1992).
- [13] H.-P. Breuer and F. Petruccione, Physical Review A 55, 3101 (1997).
- [14] M. I. Kaganov, I. M. Lifshitz, and L. V. Tanatarov, JETP 4, 173 (1957).
- [15] F. C. Wellstood, C. Urbina, and J. Clarke, Physical Review B 49, 5942 (1994).
- [16] J. P. Pekola and B. Karimi, Journal of Low Temperature Physics, 1 (2018), arXiv:1711.01844 [cond-mat.mes-hall].
- [17] G. A. Pavliotis and A. M. Stuart, Multiscale methods: averaging and homogenization, Texts in applied mathematics, Vol. 53 (Springer, 2008) p. 307.
- [18] C. W. Gardiner, Stochastic Methods: an Handbook for the Natural and Social Sciences, 4th ed., Springer series in synergetics, Vol. 13 (Springer, 2009) pp. XVIII, 447.
- [19] A. J. Leggett, in Quantum Tunnelling in Condensed Media, Vol. 34 (North Holland, 1992).
- [20] M. H. Devoret, A. Wallraff, and J. M. Martinis, in Quantum Entanglement and Information Processing (Les Houches Session LXXIX), Lecture Notes of the Les Houches Summer School, Vol. 79, edited by J. Raimond, J. J. Dalibard, and D. Esteve (Elsevier, New York, 2003) p. 443485, arXiv:cond-mat/0411174 [cond-mat.mes-hall].
- [21] M. H. Devoret and R. J. Schoelkopf, Science 339, 1169 (2013).
- [22] J. Koch, T. M. Yu, J. Gambetta, A. A. Houck, D. I. Schuster, J. Majer, A. Blais, M. H. Devoret, S. M. Girvin, and R. J. Schoelkopf, Physical Review A 76, 042319 (2007), arXiv:cond-mat/0703002 [cond-mat.mes-hall].
- [23] F. Giazotto, T. T. Heikkilä, A. Luukanen, A. M. Savin, and J. P. Pekola, Review of Modern Physics 78, 217 (2006).
- [24] J. H. Shirley, Physical Review 138, B979 (1965).

- [25] Y. B. Zel'dovich, Journal of Experimental and Theoretical Physics 24, 1006 (1967).
- [26] H. Sambe, Physical Review A 7, 2203 (1973).
- [27] M. Grifoni and P. Hänggi, Physics Reports 304, 229 (1998).
- [28] M. Holthaus, Journal of Physics B: Atomic, Molecular and Optical Physics 49, 013001 (2015), arXiv:1510.09042 [quant-ph].
- [29] B. Donvil, Journal of Statistical Mechanics: Theory and Experiment. To appear (2018), arXiv:1706.05235 [quant-ph].
- [30] H. Fröhlich, Proceedings of the Royal Society A: Mathematical, Physical and Engineering Sciences 215, 291 (1952).
- [31] G. H. Mahan, Condensed Matter in a Nutshell (Princeton University Press, 2011) pp. XII, 592.
- [32] N. W. Ashcroft and D. Mermin, Solid State Physics, 1st ed. (Saunders College Publishing, Philadelphia, 1976) p. 848.
- [33] H. Pothier, S. Guéron, N. O. Birge, D. Esteve, and M. H. Devoret, Physical Review Letters 79, 34903493 (1997).
- [34] C. Wang, C. Axline, Y. Y. Gao, T. Brecht, L. Frunzio, M. H. Devoret, and R. J. Schoelkopf, Applied Physics Letters 107, 162601 (2015), arXiv:1509.01854 [quant-ph].
- [35] J. P. Pekola, P. Muratore-Ginanneschi, A. Kupiainen, and Y. M. Galperin, Physical Review E 94, 022123 (2016), arXiv:1605.05877 [cond-mat.mes-hall].
- [36] R. Blümel, A. Buchleitner, R. Graham, L. Sirko, U. Smilansky, and H. Walther, Physical Review A 44, 4521 (1991).
- [37] E. Geva, R. Kosloff, and J. L. Skinner, Journal of Chemical Physics 102, 8541 (1995).
- [38] P. Solinas, D. V. Averin, and J. P. Pekola, Physical Review B 87, 060508(R) (2013), arXiv:1206.5699 [quantph].
- [39] F. W. J. Hekking, A. O. Niskanen, and J. P. Pekola, Physical Review B 77, 033401 (2008).
- [40] N. Cottet, S. Jezouin, L. Bretheau, P. Campagne-Ibarcq, Q. Ficheux, J. Anders, A. Auffèves, R. Azouit, P. Rouchon, and B. Huard, Proceedings of the National Academy of Sciences 114, 7561 (2017), arXiv:1702.05161 [quant-ph].
- [41] Y. Masuyama, K. Funo, Y. Murashita, A. Noguchi, S. Kono, Y. Tabuchi, R. Yamazaki, M. Ueda, and Y. Nakamura, eprint (2017), arXiv:1709.00548 [quantph].
- [42] M. Partanen, K. Y. Tan, S. Masuda, J. Govenius, R. E. Lake, M. Jenei, L. Grönberg, J. Hassel, S. Simbierowicz, V. Vesterinen, J. Tuorila, T. Ala-Nissila, and M. Möttönen, eprint (2017), arXiv:1712.10256 [condmat.mes-hall].
- [43] A. Ronzani, B. Karimi, J. Senior, Y.-C. Chang, J. T. Peltonen, C. Chen, and J. P. Pekola, eprint (2018), 1801.09312.
- [44] G.-L. Ingold and Y. V. Nazarov, in Single Charge Tunneling, NATO ASI Series B, Vol. 294, edited by H. Grabert and M. H. Devoret (Plenum Press, New York, 1992) pp. 21–107, cond-mat/0508728.
- [45] K. Jacobs, Stochastic Processes for Physicists. Understanding Noisy Systems (Cambridge University Press, 2010) pp. XIII, 204.